EXPERIMENTAL AND MODELING STUDY OF THE OXIDATION OF XYLENES

F. BATTIN-LECLERC, R. BOUNACEUR, N. BELMEKKI and P.A. GLAUDE

Département de Chimie Physique des Réactions, UMR 7630 CNRS, INPL-ENSIC

1, rue Grandville, BP 451, 54001 NANCY Cedex - France

KEY-WORDS: Xylenes (compound index), Oxidation (subject index), Shock tube (subject index), Plug flow reactor (subject index), Ignition delay times (subject index), Modeling (subject index).

ABSTRACT

This paper describes an experimental and modeling study of the oxidation of the three isomers of xylene (ortho-, meta- and para-xylenes). For each compound, ignition delay times of hydrocarbon-oxygen-argon mixtures with fuel equivalence ratios from 0.5 to 2 were measured behind reflected shock waves for temperatures from 1330 to 1800 K and pressures from 6.7 to 9 bar. The results show a similar reactivity for the three isomers.

A detailed kinetic mechanism has been proposed, which reproduces our experimental results, as well as some literature data obtained in a plug flow reactor at 1155 K showing a clear difference of reactivity between the three isomers of xylene. The main reaction paths have been determined by sensitivity and flux analyses and have allowed the differences of reactivity to be explained.

INTRODUCTION

Aromatic compounds are present in significant amounts in gasolines (~35%) and diesel fuels (~30%) [1]. Nevertheless, detailed chemical kinetic models for the combustion and the oxidation of aromatic compounds are still scarce and mainly restricted to benzene [2-11] or toluene [12-24]. We have recently published a paper presenting an experimental and modeling study of the oxidation of toluene [24] that we have used as a basis for this work about the oxidation of xylenes.

Xylenes are important components of gasolines (up to 10 % for the sum of the three isomers), with high research octane numbers (117.5 for meta-xylene and 116.4 for para-xylene) close to that of toluene (120) [1]. The existing experimental studies concerning the reactions with oxygen of the three isomers of xylenes have been obtained in a flow reactor [25, 26] at ~1150 K, in a rapid compression machine [27, 28] between 600 and 900 K and in a single cylinder spark ignition engine [29]. The oxidation of meta and para-xylenes has also been studied in a jet-stirred reactor [30, 31] between 900 and 1300 K and that of para-xylene in a shock tube [30] between 1450 and 1760 K. Qualitative mechanisms explaining the experimental phenomena observed have been proposed [25, 28], but, up to now, only one detailed kinetic mechanism has been published in the case of para-xylene [30]. The purpose of this paper is to present new experimental data for the oxidation of ortho-, meta- and para-xylenes obtained in a shock tube from 1300 to 1820 K and pressures from 6.7 to 9 bar and to propose a mechanism able to model these experimental results, as well as literature data obtained in a flow reactor at ~1150 K [25, 26].

EXPERIMENTAL IGNITION DELAYS TIMES

As it is already described in detail in previous papers [11, 33, 34], we will just recall here the main features of this experimental device. The reaction (400 cm long, 7.8 cm i.d.) and the driver (90 cm long, 12.8 cm i.d.) parts of this stainless steel shock tube were

separated by two terphane diaphragms, which were ruptured by decreasing suddenly the pressure in the space separating them. The driver gas was helium. The incident and reflected shock velocities were measured by four piezo-electric pressure transducers located along the reaction section.

As in our previous work [11, 24, 33, 34], the temperature and the pressure of the test gas behind the incident and the reflected shock waves were derived from the value of the incident shock velocity by using ideal one-dimensional shock equations.

The onset of ignition was detected by OH radical emission at 306 nm through a quartz window with a photomultiplier fitted with a monochromator at the end of the reaction part. The last pressure transducer was located at the same place along the axis of the tube as the quartz window. The ignition delay time was defined as the time interval between the pressure rise measured by the last pressure transducer due to the arrival of the reflected shock wave and the rise of the optical signal by the photomultiplier up to 10% of its maximum value.

Oxygen (99.5% pure), argon and helium (both 99.995% pure) were supplied by Alphagaz - L'Air Liquide. Para-xylene (99 % pure) was provided by Merck-Schuchardt and ortho-xylene (98 % pure) and meta-xylene (97 % pure) by Sigma-Aldrich. Fresh reaction mixtures were manometrically prepared every day and mixed using a recirculation pump. Before each introduction of the reaction mixture (from 100 to 400 kPa), the reaction section was flushed with pure argon and evacuated (below 10⁻² kPa), in order that the residual gas was mainly argon. The study was performed under the following experimental conditions (after the reflected shock):

- ◆ Temperature (T) from 1330 to 1800 K.
- Pressure (P) from 6.7 to 9 bar.
- For each of the three isomers, mixtures (xylene : oxygen : argon : in molar percent) were (0.375:7.875:91.75), (0.375:3.937:95.687), (0.375:1.969:97.653) and (0.625:6.562:92.812), respectively, which correspond to three different equivalence ratios ($\Phi =$

0.5, 1 and 2) and to two different concentrations of xylene (0.375 % and 0.625 %) and lead to ignition delay times from 3 to $800 \, \mu s$.

Tables I to III and Figures 1 to 3 present the experimental results thus obtained.

TABLES I TO III - FIGURES 1 TO 3

The scatter of the results is larger than in the cases of benzene [11] or toluene [24]; that is probably due to the lower volatibility of xylenes (boiling points between 138 and 142 °C) compared to that of toluene (boiling point = 111°C) or benzene (boiling point = 80 °C) inducing then more condensation and absorption problems. For the twelve studied mixtures, ignition delay times (τ) decrease when temperature rises and varies exponentially vs. 1000/T. For each xylene, it is also shown that for a given T, ignition delay times increase with the equivalence ratio of the mixture for a given concentration of hydrocarbon, and slightly decrease with concentration. It is worth noting that in the case of toluene [24], ignition delay times notably increase when the concentration of hydrocarbon increases, while they decrease in the case of benzene [11].

FIGURE 4

Figure 4, shows that, under the same experimental conditions, the three isomers of xylenes have the samilar reactivity.

DESCRIPTION OF THE REACTION MECHANISMS

These three mechanisms, which are available on request, have been written in the CHEMKIN II [32] format and include three parts:

- A primary mechanism containing 53 reactions for ortho-xylene and para-xylene and 51 reactions for meta-xylene, in which only xylene and oxygen are considered as molecular reactants.
- ♦ A secondary mechanism including 163 reactions for ortho-xylene, 137 reactions for meta-xylene and 138 reactions for para-xylene, in which the reactants are the main

molecular products (apart toluene) formed by the primary mechanism. The primary and secondary mechanism for ortho-xylene includes then 216 reactions.

◆ The mechanisms for the oxidation of benzene [11] and toluene [24] connected to a C₀-C₆ reaction base, which is described in recent papers [33, 34].

As shown by Emdee et al. [25, 26], benzene and toluene are some important products of the oxidation of xylenes. As previously presented [11], the mechanism for the oxidation of benzene contains 135 reactions and includes the reactions of benzene and of cyclohexadienyl, phenyl, phenylperoxy, phenoxy, hydroxyphenoxy, cyclopentadienyl, cyclopentadienoxy and hydroxycyclopentadienyl free radicals, as well as the reactions of ortho-benzoquinone, phenol, cyclopentadiene, cyclopentadienone and vinylketene, which are the primary products yielded. The mechanism for the oxidation of toluene contains 193 reactions and includes the reactions of toluene and of benzyl, tolyl, peroxybenzyl (methylphenyl), alcoxybenzyl and cresoxy free radicals, as well as the reactions of benzyl hydroperoxyde, cresol, benzylalcohol, ethylbenzene, styrene and bibenzyl.

The C₀-C₆ reaction base was constructed from a review of the recent literature and is an extension of our previous C₀-C₂ reaction base [35, 33]. This C₀-C₂ reaction base includes the reactions of radicals or molecules including carbon, hydrogen and oxygen atoms and containing less than three carbon atoms. The kinetic data used in this base were taken from the literature and are mainly those proposed by Baulch *et al.* [36] and Tsang *et al.* [37]. The C₀-C₆ reaction base includes reactions involving C₃H₂, C₃H₃, C₃H₄ (allene and propyne), C₃H₅ (three isomers), C₃H₆, C₄H₂, C₄H₃ (2 isomers), C₄H₄, C₄H₅ (5 isomers), C₄H₆ (1,3-butadiene, 1,2-butadiene, methyl-cyclopropene, 1-butyne and 2-butyne), as well as the formation of benzene [33, 34]. Pressure-dependent rate constants follow the formalism proposed by Troe [38] and efficiency coefficients have been included. This reaction base was constructed in order to model experimental results obtained in a jet-stirred reactor for methane and ethane [35], profiles in laminar flames of methane, acetylene and 1,3-butadiene

[33] and shock tube auto-ignition delays for acetylene, propyne, allene, 1,3-butadiene [33], 1-butyne and 2-butyne [34].

Heats of formation, specific heats, and entropies of the molecules or radicals considered have been mainly calculated using software THERGAS [39], based on the group and bond additivity methods proposed by Benson [40], and stored as 14 polynomial coefficients, according to the CHEMKIN II formalism [32]. It must be kept in mind that the precision obtained by using group additivity methods to estimate heats of formation is around 2 kcal/mol for molecules and 4 kcal/mol for radicals [40]. Table IV presents, in the case of ortho-xylene the names, the formulae and the heats of formation of the 35 aromatic species which are not included in the mechanism for the oxidation of benzene [11] and toluene [24]. The heats of formation of the isomers involved in the mechanisms are very close whatever the ortho, meta or para position of the ring substituents, apart from xylylenes. Ortho and para-xyxylenes have been considered in their quinoid structure, which is the most stable; the formation of meta-xylylene which is in a triplet electronic ground state with a heat of formation, ΔH_f (298K) = 74 kcal/mol [41], has not been considered.

TABLE IV

The primary and secondary mechanisms for the oxidation of xylenes are presented in table V, as well as the references related to the kinetic data. For the shortness this table, a reaction common to the three isomers is written only once without specifying the type of isomer involved. The mechanism of a given isomer includes all the common reactions, as well as the reactions specific to this type of isomer. The rate parameters for the metatheses are not displayed as they are directly derived from the mechanism for toluene [24] or benzene [11].

TABLE V

Primary mechanism

The primary mechanism includes the reactions of xylene molecules and of methylbenzyl, methyltolyl, tolylmethoxyl and methylcresoxyl free radicals.

Unimolecular decompositions (1 and 2, numbers referring to Table V) of xylene molecules give either methylbenzyl radicals and H atoms or tolyl and methyl radicals. Reaction 1 is one of the few elementary steps involving xylenes which have been experimentally investigated. Da Costa et al. [42] have shown that the three isomers exhibit a very close reactivity for the decomposition giving H atoms and have proposed the rate expressions that we have used with a A-factor divided by two. For reaction 2, we have considered a rate constant four times higher than that used for the similar reaction in the case of toluene: the presence of two possible methyl groups would accounts for a factor 2, but a factor 4 leads to better agreement in simulations related to the shock tube, as reaction 2 is an influential reaction as shown further in the text. The ratio between the A-factors used for reactions 1 and 2 for xylene is then close to that used toluene. The addition of H-atoms to xylene molecules leads to the formation of toluene and methyl radicals (4), the addition of Oatoms gives H atoms and methylcresoxyl radicals (5) and the addition of OH radicals produces H-atoms and methylbenzyl alcohol (6). As in the case of toluene [24], an important part of the reactions of xylene molecules involves the formation of the resonance stabilized methylbenzyl radicals by unimolecular (1) and bimolecular (3) initiations and by metatheses with H-abstraction (7-23). The rate constants are directly deduced from those of the similar reactions in the case of toluene taking into account the number of abstractable H-atoms; this assumption has been proved correct in the case of the abstraction by H-atoms by a comparison with the experimental value proposed by Hippler et al. [49] $(A = 4x10^{14})$ and $Ea = 4x10^{14}$ $8.4 \text{ kcal/mol compared to A} = 4.8 \text{x} 10^{14} \text{ and Ea} = 8.4 \text{ kcal/mol with our assumption}$). We have also considered the formation of methyl tolyl radicals by abstraction of phenylic H-atoms (24-28), with rate constants deriving from those of the similar reactions in the case of benzene [11].

The reactions common to the three isomers of methylbenzyl radicals are directly derived from those of benzyl radicals: decomposition to form acetylene (29), reaction with oxygen molecules (31) and termination reactions with other radicals (34-39). By analogy with benzyl radicals, the decomposition (29) would lead to the formation of •C₅H₄CH₃ radicals, but Emdee et al. [26] proposed a fast rearrangement of this species to give •H atoms and benzene. As we consider here only a high temperature mechanism to model results above 1100 K, we have neglected the formation of methylperoxybenzyl radicals. The reaction of methylbenzyl radicals with oxygen molecules lead to tolylmethoxyl radicals and O-atoms. Methylbenzyl radicals can combine with OH, CH₃, HO₂ and themselves, to give methylbenzylalcohol, ethyltoluene, methylbenzylhydroperoxide and bi-methylbenzyl, respectively. The reactions with •O• atoms, which are important at high temperature, lead to tolyl radicals and formaldehyde molecules (32) or to •H atoms and tolualdehyde molecules (35). Ortho- and para-methylbenzyl radicals can also react by decomposition (30) or with oxygen molecules (32) to form xylylenes. The rate constants of the decomposition by breaking of a C-H bond are those measured by Fernandes et al. [43] and those for the reactions with oxygen is based on the value proposed by Emdee et al. [26] for para-xylene. The activation energy (13.7 kcal/mol) proposed by Emdee et al. is consistent with the enthalpy of reaction which is about 10 kcal/mol at 1000 K. The formations of dihydronaphthalene and methylindene proposed by Marinov et al. [44] by addition to acetylene molecules of ortho-methylbenzyl radicals and meta- or para-methylbenzyl radicals, respectively, have also been taken into account (33).

The reactions of methyl tolyl radicals (40-46) have been adapted from those proposed for phenyl radicals [11] and includes reactions with oxygen molecules to give •O• atoms and methyl cresoxyl radicals and termination steps with other radicals.

Tolylmethoxyl radicals can react with oxygen to give tolualdehyde and •HO₂ radicals (49), by termination with H-atoms to give methyl benzyl alcohol (50) or by beta-scissions. Two beta-scissions are possible, the first involving the breaking of a C-H bond (47) to give tolualdehyde and H-atoms and the second involving the breaking of a C-C bond (48) to form formaldehyde and methyl phenyl radicals. As in the case of toluene, we have used the same activation energy for both channels.

The reaction of methyl cresoxyl radicals are the same as for cresoxyl radicals, i.e. CO elimination (51-52) and combination with H-atoms yielding methylcresol (53).

Secondary mechanism

Apart from the additions of H-atoms, which lead to •CHO radicals and toluene (57) and to benzaldehyde and methyl radicals (58), the reactions of tolualdehyde molecules involve the formation by initiations and by H-abstraction of two resonance stabilized radicals: methylbenzoyl radicals (formed by reactions 54, 55, 59-74), which decompose to methyl phenyl radicals and carbon monoxide (91), and methoxybenzyl radicals (formed by reaction 56, 74-90), which react according to the main steps of benzyl radicals (reactions 92-98) and lead to the formation of phthaladehyde or benzaldehyde.

Methyl benzyl hydroperoxyde molecules can easily decompose by rupture of the O-OH bond (99) with the rate constant proposed for the decomposition of benzyl hydroperoxyde molecules [24].

Methyl cresol molecules can react by addition of H-atoms, to give methyl radicals and cresols (102), or by bimolecular initiations (100 and 101) and by H-abstraction (103-118 and 119-134) to lead to the formation of two resonance stabilized radicals, methylcresoxyl and methylhydroxybenzyl radicals, respectively. The reactions deriving from methylhydroxybenzyl radicals (135-147) are deduced from the major steps deriving from benzyl radicals.

Apart from the additions of H-atoms, which lead to CH₂OH radicals and toluene (149) or to methyl radicals and benzyl alcohol (150), the reactions of methylbenzylalcohol molecules involve the formation of the resonance stabilized tolylmethylhydroxyl radicals by bimolecular initiation (148) and by H-abstraction (151-166). The formation of the other possible radicals with a higher energy of formation has been neglected. Tolylmethylhydroxyl radicals can decompose to hydrogen atoms and tolualdehyde (167).

In the case of ethyltoluene molecules, the additions of H-atoms lead to C₂H₅ radicals and toluene (170) or to ethylbenzene and methyl radicals (171). Unimolecular (168), bimolecular initiation (169) and H-abstraction (172-187) involve the formation of the resonance stabilized tolylethyl radicals; the formation of the other possible radicals has been neglected, because they are not resonance stabilized. Tolylethyl radicals lead to the formation of methylstyrene by decompositions involving the breaking of a C-H bond (188) or by reaction with oxygen molecules (189) or combine with HO₂ radicals (190) to give hydroperoxide molecules, which quickly decompose.

In the case of bimethylbenzyl molecules, we have only considered the formation of the resonance stabilized ditolylethyl radicals by unimolecular (191) and bimolecular (192) initiation and by H-abstraction (193-208). Ditolylethyl radicals radicals can decompose to give hydrogen atoms and dimethylstilbene (209).

The reactions of xylylenes have not been much investigated previously. We consider that they can react with O-atoms to give methoxybenzyl radicals (212). Roth *et al.* [45] have studied the isomerization of o-xylylene to give benzocyclobutene (210) and proposed a rate constant that we have used. Benzocyclobutene leads to styrene (211) with a rate constant proposed by Tsang *et al.* [46].

Dihydronaphthalene leads to naphthalene through H-abstraction by H and O atoms and OH radicals (213-215) and beta-scission involving the breaking of a C-H bond (216).

COMPARISON BETWEEN COMPUTED AND EXPERIMENTAL RESULTS

Simulations were performed using the CHEMKIN II software [32]. We have tried to reproduce our experimental data obtained in a shock tube, but to extend the validity of the proposed mechanism, we have also attempted to model results of the literature obtained in a flow tube [25, 26].

Shock tubes

Computed results for our shock tube appear in figures 1 to 4. It is worth noting that the experimental OH emission at 306 nm is related to the electronically exited OH* population and is not directly proportional to OH radical concentration. Nevertheless, previous work [33] has shown a correct agreement between the shapes of the profiles of experimental emission and calculated OH concentration during the rise of the signal, which is the important part of the curve for the determination of ignition delays. Both experimentally and theoretically, the ignition delay is determined at 10% of the maximum OH peak. Simulations reproduce the systematic trends of the measurements, including variations in ignition delay times with temperature, equivalence ratio and concentration of hydrocarbon and that for the three isomers of xylenes. Simulations shown in fig. 4 reproduce well the fact that these three compounds have a very similar reactivity under these conditions.

Flow reactor

Emdee *et al.* [25, 26] have studied the oxidation of the three isomers of xylene in a flow reactor at ~1150 K, at atmospheric pressure, with nitrogen as bath gas, for an initial concentration of xylene from 1400 to 1700 ppm and for equivalence ratios from 0.47 to 1.7.

Figures 5 to 7 display comparisons between the experimental and computed mole fraction of reactants and main products for the three xylenes for stochiometric mixtures. These figures show that a globally correct agreement can be observed. The consumptions of

hydrocarbon and oxygen (fig. 5a, 6a, 7a) are correctly reproduced, even if that of meta-xylene is slightly underestimated. The formation of major products, tolualdehyde (fig. 5a, 6a, 7a), ethyl-toluene (fig. 5b, 6b, 7b), phthaldehyde (fig. 7b), methyl styrene (fig. 6b), toluene (fig. 5b, 6b, 7b), benzaldehyde (fig. 7b), benzene (fig. 5b, 6b), carbon monoxide (fig. 5a, 6a, 7a), methane (fig. 6b) and acetylene (fig. 7b) is also globally well captured by the simulations. In the case of ortho-xylene, the formation of styrene and naphthalene (fig. 5b), which is specific to this compound, is correctly simulated.

FIGURES 5-7

Figure 8 displays a comparison between the conversion of the three xylenes and shows that the proposed models correctly reproduce the difference of reactivity between these three compounds. Ortho-xylene is much more reactive than meta- and para-xylene, while para-xylene is slightly more reactive than meta-xylene. A comparison with the conversion of toluene computed under the same conditions as para-xylene shows that the monosubstituted compound is much less reactive for residence time below 40 ms and has a reactivity close to that of meta-xylene for larger residence times.

FIGURE 8

ANALYSIS OF THE MECHANISM AND DISCUSSION

The flow and sensitivity analyses presented hereafter have been performed with the three mechanisms described previously. The accuracy of conclusions derived from them can only reflect the accuracy of the proposed reaction channels and of the used thermodynamic and kinetic data.

Figures 9 and 10 present sensitivity and flow analyses, respectively, computed in a flow reactor at 1155 K. Sensitivity analyses have been performed to know the effect of a variation of a given rate constant on the mole fraction of carbon monoxide. A positive coefficient indicates that the related reaction has a promoting effect. Sensitivity analyses are

displayed for the three xylenes, but this flow analysis is only shown for ortho-xylene, as this isomer involves the highest numbers of reaction pathways including all those which are common to the three species. These analyses have been performed at the same residence time corresponding to a conversion of 36 % for ortho-xylene, 9.5% for meta-xylene and 18 % for para-xylene.

FIGURES 9-10

Figures 11 and 12 present sensitivity and flow analyses, respectively, computed in a shock tube. The analysis displayed in fig. 11 is for meta-xylene and shows the influence of the most sensitive reactions consuming xylene. Figure 11 presents also a comparison with toluene for a mixture with a close composition ($\Phi = 1$, 0.5% toluene compared to 0.625 % of xylene) and shows that this monosubstituted aromatic species is much less reactive than xylenes. The flux analysis displayed in fig. 12 has been computed for para-xylene at 1720 K.

FIGURES 11-12

Main reaction pathways of xylene molecules

Low temperature

At 1155 K, in flow reactor conditions, whatever the isomers, xylene molecules mainly react according to four types of reactions in a very similar way compared to toluene:

- Ipso-additions of H-atoms to give methyl radicals and toluene (reaction 4 in Table V,
 12 % of the consumption for ortho-xylene under the conditions of fig. 10),
- ♦ Abstractions of phenylic H-atoms mainly by OH radicals to give methyltolyl radicals (reactions 24, 13 % of the consumption for ortho-xylene), which mostly react with oxygen molecules to form methylcresoxy radicals,
- ◆ Ipso-additions of O-atoms to give H-atoms and methylcresoxy radicals (reaction 5, 13 % of the consumption for ortho-xylene), which mostly decompose to give carbon monoxide and benzene and methyl radicals or toluene and H-atoms,

♦ Abstractions of benzylic H-atoms mainly by H atoms and OH radicals to give methylbenzyl radicals (reactions 7 and 9, 60 % of the consumption for ortho-xylene).

Figure 9 shows that, at 1155 K, the ipso-additions of H-atoms have a slight inhibiting effect as they consume H-atoms to form the less reactive methyl radicals. The sensitivity on the formation of carbon monoxide of the ipso-additions of O-atoms (reaction 5) is probably enhanced by the fact that methylcresoxy radicals lead mainly to carbon monoxide through reactions 51 and 52. The abstractions of benzylic H-atoms reactions have a strong inhibiting effect as they lead to resonance stabilized methylbenzyl radicals, which react mainly by termination steps. To the contrary, the abstractions of phenylic H-atoms, which directly compete with the previous ones, have a strong promoting effect.

Initiation reactions (1, 2 or 3) are also present in the sensitivity analysis shown in fig. 9, even if their fluxes of consumption of xylene are negligible, apart from reaction (2) which accounts for 8% of the consumption of meta-xylene and strongly accelerates the oxidation of this species. Reaction (1) exhibits an important negative coefficient because the reverse termination step is dominant.

High temperature

At 1720 K, whatever the isomers, the flux analysis gives a much different picture: xylene molecules mainly react according to only three types of reactions:

- ◆ Ipso-additions of H-atoms to give methyl radicals and toluene (reaction 4, 6 % of the consumption for para-xylene under the conditions of fig. 12),
- ♦ Abstractions of benzylic H-atoms mainly by H atoms and OH radicals to give methylbenzyl radicals (reactions 7 and 9, 16 % of the consumption for para-xylene),
- Unimolecular initiation to give methyl radicals and tolyl radicals (reaction 2, 75 % of the consumption for para-xylene), which mainly react with oxygen molecules to give ultimately carbon monoxide and benzene.

Figure 11 displayed simulations obtained by dividing by 10 the rate constant of the unimolecular initiation (2) showing the strong promoting effect of this reaction at 1720 K. This figure displays also the effect of a division by 10 of the rate constant of the abstraction of benzylic H-atoms by H atoms (7) and OH radicals (9) enlightening the strong inhibiting effect of these reactions. The fact that the rate constant of the unimolecular initiation (1) is larger in the case of xylenes compared to toluene (a factor 6 at 1700K) mostly explains the lower reactivity of the monosubstituted aromatic compounds shown in fig. 11. While a study of the fast flow pyrolysis of p-xylene between 1200 and 1380 K [50] showed some importance of the H-abstraction between tolyl radicals and xylene, the flow rate of this reaction was found negligible under the conditions of fig. 10 and 12.

Reactions deriving from the formation of methylbenzyl radicals and explanation of the difference of reactivity between the three isomers

Low temperature

At 1155 K, in flow reactor conditions, as benzyl radicals, the three isomers of methylbenzyl radicals react mainly by termination steps with H-atoms (reaction –1), O-atoms (reaction 34, 35) and OH (reaction 36), methyl (reaction 38), and HO₂ (reaction 37) radicals. The termination reactions with H-atoms, OH and methyl radicals form, respectively, xylene, methyl benzylalcohol and ethyltoluene, which leads to methylstyrene, and have a slight inhibiting effect. A small fraction of the reaction with O-atoms leads to tolyl radicals (reaction 34), which react with oxygen molecules through a branching step to give methylphenoxy radicals and O-atoms. That explains the promoting effect of this reaction and the inhibiting one of the directly competing channel producing tolualdehyde and H-atoms (reaction 35). The termination steps with HO₂• radicals have a strong promoting effect as they form a hydroperoxide which almost immediately decomposes to give OH and tolylmethoxyl radicals (reaction 99). These last radicals in turn decompose to produce formaldehyde and

tolyl radicals (reaction 48) or H-atoms and tolualdehyde (reaction 47). Tolualdehyde can react by abstraction by OH radicals of either a benzylic H-atom (reaction 77) to lead to benzaldehyde and formaldehyde or to phthaldehyde or a aldehydic H-atom (reaction 61) to involve the formation of benzene and carbon monoxide.

In the case of meta-methylbenzyl radicals, these termination steps are the only possible reactions and that explains the very low reactivity of meta-xylene, especially as the consumption of H-atoms by the termination step with methylbenzyl radicals has a higher flow rate than that by branching step with oxygen molecules. In the case of ortho- and paramethylbenzyl radicals, the formation of xylylene by reaction with oxygen molecules (reaction 32) is possible and has an important flux (20 % of the consumption of xylene). This reaction increases the concentration of HO₂ radicals, which is more than 10 times larger in the case of ortho-and para-xylene than for the meta isomer in the same conditions. This step favors the formation of methylbenzylhydroperoxide and promotes the global reactivity of ortho-and para-xylene as shown in fig. 8.

In summary, the reactions of meta-xylene are very similar to that of toluene, which explains why both compounds have a close reactivity for residence times above 40 ms in a flow reactor, as shown in fig. 8. Nevertheless, as the reversible recombinations of benzyl radicals with themselves ($\Delta H_r(298K) = -64.1$ kcal/mol) are thermodynamically favoured compared to that of methylbenzyl radicals (reaction 39) ($\Delta H_r(298K) = -49.2$ kcal/mol), their fluxes are larger for toluene (13.5% of the consumption benzyl radicals under the same conditions as in fig. 10) than for xylenes (0.04% of the consumption methylbenzyl radicals for meta-xylene). That explains why the conversion of toluene is much lower for low residence times, before an equilibrium bibenzyl concentration is reached.

Ortho-xylylene is consumed for around 50 % by addition of H-atoms to give back methylbenzyl radicals (reaction –30) and for 50 % by isomerisation to give benzocyclobutene (reaction 210) and then styrene (reaction 211); while para-xylylene is 80% consumed by

addition of H-atoms to give back methylbenzyl radicals and only 20 % by reaction with O-atoms to give H-atoms and methoxybenzyl radicals (reaction 212). The consumption of H-atoms to give back the resonance stabilized methylbenzyl radicals decreases the global reactivity and the absence of possible concurrent isomerisation in the case of para-xylylene explains then why it is much less reactive than ortho-xylene as shown in fig. 8.

High temperature

At 1720 K, methylbenzyl radicals react mainly by termination steps with H-atoms (reaction –1) and with O-atoms to give tolualdehyde and H-atoms (reaction 35). The formation of para-xylylene under the conditions of figure 12 has a very small flux (2% of the consumption of xylene), which explains why there is no difference of reactivity in shock tube experiments, taking into account that the rate constants of the very sensitive initiation reaction (reaction 1) and abstractions of benzylic H-atoms (reactions 7 and 9) are the same whatever the isomer.

CONCLUSION

This paper presents new experimental results for the autoignition of the three isomers of xylene in a shock tube between 1300 to 1820 K, showing a similar reactivity for the three compounds. It also proposes a set of detailed mechanisms able to reproduce these data, but also previously published experiments in a flow reactor at 1155 K [25, 26] exhibiting important differences of reactivity between the three species. To our knowledge, it is the first attempt of a kinetic detailed modeling of the three isomers of this bisubstituted aromatic species.

The reactions of importance in these mechanisms have been determined by using flux and sensitivity analyses. That has allowed us to explain the differences of reactivity obtained between the three isomers of xylenes: the possible ways of formation and consumption of xylylenes are responsible of the important differences of reactivity observed in a flow reactor

at 1155 K, while the dominant importance of initiation reactions with the same rate constant encounters the fact that no difference is obtained in a shock tube between 1300 and 1800 K.

It is worth noting that these mechanisms are mostly based on reactions and rate constants guessed from analogies with toluene and benzene and should certainly be revisited when more experimental data are available. Future work could include the extension of the validity these mechanisms towards lower temperatures, i.e. below 1000 K, by considering the formation of peroxy radicals, in order to model the results obtained in a rapid compression machine [27, 28].

ACKNOWLEDGEMENT

This work has been supported by the European Commission by the contract EVG1-CT-2002-00072 SAFEKINEX.

BIBLIOGRAPHY

- Guibet, J.C. in Fuels&Engines, volumes 1 and 2, Publications de l'Institut Français du Pétrole, Editions Technip,1999.
- 2. Emdee, J.L; Brezinsky K.; Glassman, I. J Phys Chem 1992, 96, 2151-2161.
- 3. Lindstedt, R. P.; Skevis, G. Combust Flame 1994, 99, 551-561.
- 4. Zhang, H.Y.; Mc Kinnon, J.T. Combust Sci Technol 1995, 107, 261.
- 5. Tan, Y.; Frank, P. Symp Int Combust Proc 1996, 26, 677-684.
- 6. Shandross, R.A.; Longwell, J.P.; Howard, J.B. Proc Combust Inst 1996, 26, 711-719.
- 7. Richter, H.; Grieco, W.J.; Howard, J. Combust Flame 1999, 119, 1-22.
- 8. Alzueta, M.U.; Glarborg, P.; Dam-Johansen, K. Int J Chem Kin 2000, 32, 498-522.
- 9. Ristori, A.; Dagaut, P.; El Bakali, A.; Pengloan, G.; Cathonnet, M. Combust Sci Technol 2001, 167, 223-256.
- 10. Dupont, L.; El Bakali, A.; Pauwels, J.F.; Da Costa, I.; Meunier, P.; Richter, H. Combust Flame 2003 135, 171-183.
- 11. Da Costa, I.; Fournet, R.; Billaud, F.; Battin-Leclerc, F. Int J Chem Kin 2003, 35, 503-524.
- 12. Brezinsky, K.; Litzinger, T.A.; Glassman, I. Int J Chem Kin 1984, 16, 1053-1074.
- 13. Klotz S. D., Brezinsky, K.; Glassman, I. Proc Combust Inst 1998, 27, 337-344.
- 14. Dagaut, P.; Pengloan, G.; Ristori, A. Phys Chem Chem Phys 2002, 4, 1846-1854.
- 15. Sivaramakrishnan, R.; Tranter, R.S.; Brezinsky, K.; Durgam, S.; Vasudevan, H. Proc Combust Inst 2005, 30, 1165-1173
- 16. Burcat, A.; Snyder, C.; Brabbs, T. NASA TM-87312 (1986).
- 17. Pengloan, G. Ph. D. thesis, Université d'Orléans (2001).
- 18. Roubaud, A.; Minetti, R.; Sochet, L.R. Combust Flame 2000, 123, 535-541.
- 19. Hamins, A.; Seshadri, K. Combust Flame 1987, 68, 295-307.

- 20. Davis, S.G.; Wang, H.; Brezinsky, K.; Law C.K. Proc Combust Inst 1996, 26, 1025-1033.
- 21. Lindstedt, R.P.; Maurice, L.Q. Combust Sci Technol 1996, 120, 119-167.
- 22. Pitz, W.J.; Seiser, R.; Bozzelli, J.W.; I. Da Costa, I.; Fournet, R.; Billaud, F.; Battin-Leclerc, F.; Seshadri, K.; Westbrook, C.K. in Proceedings of the 2nd Joint Meeting of the U.S. Sections of the Combustion Institute, 2001.
- 23. Vasudevan, V.; Davidson, D.F., Hanson, R.K. Proc Combust Inst 2005, 30, 1155-1163.
- 24. Bounaceur, R.; Da Costa, I.; Fournet, R.; Billaud, F.; Battin-Leclerc, F. Int J Chem Kin 2005, 37, 25-49.
- 25. Emdee, J.L.; Brezinsky, K.; Glassman, I. Proc Combust Inst 1990, 23, 77-84.
- 26. Emdee, J.L.; Brezinsky, K.; Glassman, I. J Phys Chem 1991, 95, 1626-1635.
- 27. Roubaud, A.; Minetti, R.; Sochet, L.R. Combust Flame 2000, 121, 535-541.
- 28. Roubaud, A.; Lemaire, O.; Minetti, R.; Sochet, L.R. Combust Flame 2000, 123, 561-571.
- 29. Gregory, D.; Jackson, R.A.; Bennet., P.J., Combust Flame 1999, 118, 459-468.
- 30. Gail, S.; Dagaut, P. Combust Flame 2005, 141, 281-297.
- 31. Gail, S.; Dagaut, P. in Proceedings of the European Combustion meeting, Louvain-la-Neuve, Belgium, 3-6 April 2005.
- 32. Kee, R.J.; Rupley, F.M.; Miller, J.A. in Sandia Laboratories Report, S 89-8009B, 1993.
- 33. Fournet, R.; Baugé, J.C.; Battin-Leclerc, F. Int J Chem Kin 1999, 31, 361-379.
- 34. Belmekki, N.; Glaude, P.A.; I. Da Costa, I.; Fournet, R.; Battin-Leclerc, F. Int J Chem Kin 2002, 34, 172-183.
- 35. Barbé, P.; Battin-Leclerc, F.; Côme, G.M. J Chim Phys 1995, 92,1666-1692.
- 36. Baulch, D.L.; Cobos, C.J.; Cox, R.A.; Franck, P.; Hayman, G.D.; Just, Th.; Kerr, J.A.; Murrells, T.P.; Pilling, M.J.; Troe, J.; Walker, R.W.; Warnatz, J. Combust Flame 1994, 98, 59-79.

- 37. Tsang, W.; Hampson, R.F. J Phys Chem Ref Data 1986, 15, 1087-1279.
- 38. Troe, J. Ber Buns Phys Chem 1974, 78, 478-485.
- 39. Muller, C.; Michel, V.; Scacchi, G., Côme; G.M. J Chim Phys 1995, 92, 1154-1177.
- 40. Benson, S.W. in Thermochemical Kinetics, 2nd ed., John Wiley, New York, 1976.
- 41. Pollack, S.K.; Raine, B.C.; Hehre, W.J. J Am Chem Soc 1981, 103, 6308-6313.
- 42. Da Costa, I.; Eng, R.; Gebbert, A.; Hippler, H. Proc Combust Inst 2000, 28, 1537-1543.
- 43. Fernandes, R.X.; Gebert, A.; Hippler, H. Proc Combust Inst 2002, 29, 1337-1343.
- Marinov, N.M.; Pitz, W.J.; Westbrook, W.K.; Castaldi, M.J.; Senkan, S.M. Combust.
 Sci. And Tech. 1996, 116-117, 211-287.
- 45. Roth, W.R.; Scholz, B.P. Chem Ber 1981, 114, 3741-3750.
- 46. Tsang, W.; Cui, J.P. J Am Chem Soc 1990, 112 (5), 1665-1671.
- 47. Ingham, T.; Walker, R.W.; Woolford, R.E. Proc Combust Inst 1994, 25, 767-774.
- 48. Allara, D.L.; Shaw, R. J. Phys Chem Ref. Data 1980, 9, 523-559.
- 49. Hippler, H.; Seisel. S.; Troe, J. Proc Combust Inst 1994, 25, 875-882.
- 50. Errede, L.A.; DeMaria, F. J Phys Chem 1962, 66, 2664-2672.

FIGURE CAPTIONS

- Figure 1: **Auto-ignition delay times of ortho-xylene in a shock tube.** Semi-log plot of experimental (symbols) and computed (lines) ignition delay times as a function of temperature behind reflected shock wave (a) for different equivalence ratios at 0.375% of xylene and (b) for different hydrocarbon concentrations at $\Phi = 1$.
- Figure 2: **Auto-ignition delay times of meta-xylene in a shock tube.** Semi-log plot of experimental (symbols) and computed (lines) ignition delay times as a function of temperature behind reflected shock wave (a) for different equivalence ratios at 0.375 % of xylene and (b) for different hydrocarbon concentrations at $\Phi = 1$.
- Figure 3: Auto-ignition delay times of para-xylene in a shock tube. Semi-log plot of experimental (symbols) and computed (lines) ignition delay times as a function of temperature behind reflected shock wave (a) for different equivalence ratios at 0.375 % of xylene and (b) for different hydrocarbon concentrations at $\Phi = 1$.
- Figure 4: Comparisons between the ignition delay times of the three xylenes. Semi-log plot of experimental (symbols) and computed (lines) delay times as a function of temperature behind reflected shock wave at 0.375 % of xylene and $\Phi = 1$.
- Figure 5: Oxidation of o-xylene in a flow reactor at 1150 K, P= 1atm and Φ = 1.1, with an initial concentration of hydrocarbon of 1700 ppm [26]. Comparison between experimental (symbols) and computed (lines) species mole fractions versus residence time with simulated time -10 ms shifted.
- Figure 6: Oxidation of m-xylene in a flow reactor at 1155 K, P= 1atm and Φ = 1.0, with an initial concentration of hydrocarbon of 1580 ppm [26]. Comparison between experimental (symbols) and computed (lines) species mole fractions versus residence time with simulated time -20 ms shifted.

- Figure 7: Oxidation of p-xylene in a flow reactor at 1155 K, P= 1atm and Φ = 0.89, with an initial concentration of hydrocarbon of 1420 ppm [26]. Comparison between experimental (symbols) and computed (lines) species mole fractions versus residence time.
- Figure 8: Comparison between the conversions of the three xylenes and toluene in a flow reactor at 1155 K, P=1atm and Φ close to 1 [26].

Experimental (symbols) and computed (lines) conversions (only simulations for toluene) versus residence time under the same conditions as in fig. 5 to 7. Calculations have been performed for toluene under the same conditions as for para-xylene. The same time shifts as in fig. 5 and 6 have been used.

- Figure 9: Sensitivity analyses related to the mole fraction of CO in a flow reactor at 1155 K, P= 1atm, $\Phi = 1.1$ and a residence time of 0.02s. (for the clarity of the figure, only reactions of Table V, with an absolute value of the normalized sensitivity coefficient above 0.003 are shown).
- Figure 10: Flow analysis related to the oxidation of ortho-xylene in a flow reactor at 1155 K, P= 1atm, $\Phi = 1.1$ and a residence time of 0.02s. Products written in italics have not been experimentally observed [25].
- Figure 11: Sensitivity analyses in a shock tube for meta-xylene and comparison with toluene. Semi-log plot of experimental (symbols) and computed (lines) ignition delay times as a function of temperature behind the reflected shock wave at $\Phi = 1$. Mechanisms 2 and 3 have been obtained by dividing by 10 the rate constant of the initiation step (2) and that of the abstraction of benzylic H-atoms by H atoms (7) and OH radicals (9), respectively.

Figure 12: Flow analysis related to the oxidation of para-xylene in a shock tube at 1720 K, P=7.8 atm, $\Phi=1$ and a residence time of 9.5 μ s corresponding to the autoignition start.

 $\begin{tabular}{ll} TABLE\ I\ :\ Mixture\ compositions,\ shock\ conditions\ and\ ignition\ delay\ times\ for\ ortho-xylene \end{tabular}$

Compos	sition						Comp	osition					
(mole Percent)		\mathbf{P}_1	P	V	T	τ	-	(mole Percent)		P	V	T	τ
C_8H_{10}	O_2	(atm)	(atm)	(m/s)	(K)	(µs)	C_8H_{10}	O_2	(m/s)	(m/s)	(atm)	(K)	(s)
0.375 3	3.9375	0.257	7.75	801	1446	361	0.375	1.96875	0.213	7.00	826	1545	159.2
		0.268	8.12	802	1448	249			0.211	7.10	833	1566	84.5
Φ=	1	0.233	7.42	817	1495	120	Φ	= 2	0.228	7.76	836	1576	82
		0.245	8.00	824	1519	136			0.208	7.14	840	1589	71.3
		0.226	7.58	831	1542	95			0.220	7.72	847	1613	70.5
		0.229	7.76	835	1554	69.5			0.224	8.27	862	1666	32
		0.221	8.11	859	1634	20.7			0.193	7.23	866	1678	25
		0.216	8.13	457	1662	6.8			0.200	7.81	880	1727	11.3
		0.204	7.98	878	1702	4.8			0.184	7.68	901	1803	7.3
0.375	7.875	0.263	7.22	774	1329	617	0.625	6.5625	0.266	8.07	794	1380	367
		0.274	8.17	796	1397	116.7			0.257	7.99	802	1401	181.7
$\Phi = 0$).5	0.2341	7.26	807	1430	76.5	Φ	= 1	0.243	7.68	805	1410	175.8
		0.245	7.77	814	1451	92.5			0.229	7.23	806	1412	170
		0.230	7.35	815	1455	99.5			0.228	7.22	807	1416	189
		0.220	7.03	817	1457	62			0.232	7.37	808	1419	130.7
		0.223	7.33	823	1479	63.5			0.250	8.29	820	1455	179.3
		0.211	7.8	859	1597	6			0.210	7.02	821	1459	67.5
		0.217	8.26	868	1623	5.8			0.217	7.43	829	1483	84.7
									0.200	7.29	847	1541	17.5
									0.205	8.2	875	1631	9

Note: P_1 is the pressure of the mixture before the shock. V the speed of the incident wave. P and T are pressure and temperature behind the reflected shock wave. τ is the ignition delay time.

TABLE II: Mixture compositions, shock conditions and ignition delay times for meta-xylene

Composition	1					Comp	osition					
(mole Percent)	P_1	P	V	T	τ	(mole	Percent)	P_1	P	V	T	τ
C_8H_{10} O_2	(atm)	(atm)	(m/s)	(K)	(µs)	C_8H_{10}	O_2	(m/s)	(m/s)	(atm)	(K)	(s)
0.375 3.9375	0.246	7.26	795	1426	528	0.375	1.96875	0.250	7.33	794	1440	515
	0.274	8.17	799	1437	469			0.258	7.71	804	1470	480
$\Phi = 1$	0.263	7.89	799	1439	299	Φ	= 2	0.211	0.257	8.04	1501	273
	0.264	8.17	809	1469	288			0.250	8.08	822	1530	322
	0.228	7.06	809	1471	205.8			0.243	7.91	823	1535	249
	0.237	7.78	826	1524	71.5			0.2383	7.77	825	1540	180
	0.250	8.32	829	1537	91.5			0.2173	7.11	826	1543	207
	0.231	7.99	842	1575	61.5			0.237	8.21	843	1600	80.5
	0.238	8.76	860	1636	15.5			0.217	7.43	848	1619	68
	0.235	8.85	867	1663	17.5			0.189	6.65	849	1622	88
	0.212	8.07	870	1675	14			0.243	8.82	856	1647	66.7
	0.2032	7.76	872	1680	12.5			0.224	8.21	860	1658	48
								0.197	7.6	875	1712	24
0.375 7.875	0.270	8.06	797	1399	172.7	0.625	6.5625	0.270	7.74	780	1336	798
	0.249	7.45	798	1402	279			0.230	6.82	787	1359	407
$\Phi = 0.5$	0.232	7.27	811	1442	136	Φ	= 1	0.235	7.35	802	1401	308
	0.243	7.66	812	1444	104			0.250	7.82	804	1406	337
	0.257	8.1	813	1446	90.8			0.233	7.45	810	1425	161.7
	0.230	7.34	815	1453	86.7			0.213	7.04	819	1452	157.5
	0.233	7.58	821	1472	58			0.243	8.06	820	1455	167.5
	0.197	6.85	840	1533	15.5			0.263	8.76	821	1459	205.8
	0.204	7.11	841	1538	22			0.193	6.9	840	1519	70.5
	0.217	7.57	841	1538	22.7			0.210	7.46	842	1524	47.5
	0.224	8.2	856	1586	22.5			0.217	7.82	844	1531	60.5
	0.230	8.55	860	1600	10			0.199	7.22	847	1539	80
	0.197	7.93	885	1681	3.5			0.199	7.87	873	1623	18.0
								0.204	8.1	874	1626	18.5
								0.210	8.40	875	1631	17
								0.204	8.58	892	1685	6.5

Note: P_1 is the pressure of the mixture before the shock. V the speed of the incident wave. P and T are pressure and temperature behind the reflected shock wave. τ is the ignition delay time.

TABLE III: Mixture compositions, shock conditions and ignition delay times for para-xylene

Compo	osition						Comp	osition					
(mole P	Percent)	\mathbf{P}_1	P	V	T	τ	(mole	Percent)	P_1	P	V	T	τ
C ₈ H ₁₀	O_2	(atm)	(atm)	(m/s)	(K)	(µs)	C_8H_{10}	O_2	(m/s)	(m/s)	(atm)	(K)	(s)
0.375	3.9375	0.254	7.93	811	1476	136	0.375	1.96875	0.224	7.03	814	1503	258
		0.210	6.90	825	1522	94			0.200	6.39	818	1518	189
Φ=	= 1	0.228	7.47	825	1522	100.7	Φ	= 2	0.203	6.57	823	1533	148
		0.251	8.3	827	1529	93			0.237	7.9	831	1561	135.3
		0.253	8.56	835	1554	80			0.213	7.15	833	1566	137.3
		0.240	8.28	841	1572	64			0.226	7.62	835	1574	123.3
		0.243	8.61	848	1597	38			0.230	7.95	841	1595	77.7
		0.204	7.39	856	1622	21.5			0.218	7.61	845	1608	79.3
		0.245	8.92	857	1628	15			0.221	7.98	855	1641	50
		0.233	8.51	859	1634	18.5			0.195	7.08	857	1652	38.5
		0.201	7.54	865	1657	12.3			0.205	7.8	871	1697	16
		0.197	7.45	867	1663	10			0.197	7.65	877	1718	10
		0.197	7.84	883	1720	8.3							
0.375	7.875	0.251	8.01	815	1453	102	0.625	6.5625	0.257	7.24	776	1324	540
		0.225	7.36	823	1477	102			0.275	8.11	787	1359	343
$\Phi =$	0.5	0.217	7.2	826	1490	89.5	Φ	= 1	0.239	7.26	794	1381	164.2
		0.238	8.1	835	1517	81.3			0.230	7.42	812	1431	287
		0.201	7.02	841	1538	56			0.220	7.11	813	1435	112
		0.224	7.8	841	1538	48.5			0.239	7.87	818	1450	162.7
		0.217	7.89	853	1578	20.5			0.224	7.8	834	1500	62
		0.237	8.72	857	1592	14.3			0.196	6.97	840	1519	59
		0.210	7.88	863	1608	16			0.225	8.30	851	1554	21
									0.227	8.42	852	1557	23.5
									0.217	8.1	855	1564	27.5
									0.201	7.81	866	1601	11.3

Note: P_1 is the pressure of the mixture before the shock. V the speed of the incident wave. P and T are pressure and temperature behind the reflected shock wave. τ is the ignition delay time.

TABLE IV: Names, formulae and heats of formation for aromatic species involved in Table V. Apart from xylenes, xylylenes and methylbenzyl radicals, only the compounds related to ortho-xylene are presented. The heats of formation have been calculated by

software THERGAS [37] at 298 K in kcal.mol⁻¹.

software THERGAS	[37] at 270 K		101 •		ATI
Species	Structure	ΔH_f (298K)	Species	Structure	$\frac{\Delta H_f}{(298K)}$
o-xylene (CH ₃ C ₆ H ₄ CH ₃)	CH ₃	4.5	Benzocyclobutene (cCH ₂ CH ₂ C ₆ H ₄)	HC	14.2
$\begin{array}{c} \text{m-xylene} \\ (\text{CH}_3\text{C}_6\text{H}_4\text{CH}_3) \end{array}$	H ₃ C CH ₃	4.1	o-methylbenzyl $(CH_2C_6H_4CH_3)$	CH ₃	42.0
$\begin{array}{c} \text{p-xylene} \\ (\text{CH}_3\text{C}_6\text{H}_4\text{CH}_3) \end{array}$	H_3C — CH_3	4.2	m-methylbenzyl $(CH_2C_6H_4CH_3)$	CH ₃	41.6
Tolualdehyde (CH ₃ C ₆ H ₄ CHO)	CHO CH ₃	-16.2	p-methylbenzyl $(CH_2C_6H_4CH_3)$	H_3C — CH_2	41.8
Methyl benzyl hydropreroxide (CH ₃ C ₆ H ₄ CH ₂ OOH)	CH ₂ OOH CH ₃	-15.6	Methyl Cresoxyl (OC ₆ H ₃ (CH ₃) ₂)	CH ₃	-1.7
Methylcresol (HOC ₆ H ₃ (CH ₃) ₂)	HO CH ₃	-37.6	Methyl tolyl (CH ₃ C ₆ H ₃ CH ₃)	CH ₃	65.7
Methylbenzyl alcohol (CH ₃ C ₆ H ₄ CH ₂ OH)	CH ₂ OH CH ₃	-1.5	Tolyl Methoxyl (CH ₃ C ₆ H ₄ CH ₂ O)	CH ₂ O CH ₃	19.9
Ethyl toluene (CH ₃ C ₆ H ₄ CH ₂ CH ₃)	CH ₃ CCH ₃	-0.1	Methyl benzoyl (CH ₃ C ₆ H ₄ CO)	•CO CH₃	18.6
Methylstyrene (CH ₃ C ₆ H ₅ CH=CH ₂)	HC CH ₂ CH ₃	28.4	Methoxy benzyl (CH ₂ C ₆ H ₄ CHO)	CHO CH ₂	21.4
$\begin{array}{c} Bimethylbenzyl\\ (C_{16}H_{18})\end{array}$	CH ₃ H ₂ C H ₂ C H ₃ C	34.0	Benzaldehyde Methoxyl ($CH_2OC_6H_4CHO$)	CH ₂ O ◆	1.1
Mesitylene $(C_6H_3(CH_3)_3)$	CH ₃	-1.8	Methyl hydroxy benzyl (HOC ₆ H ₃ CH ₃ CH ₂)	OCH ₂ CH ₃	-0.1
$\begin{array}{c} Dihydronaphthalene \\ (C_{10}H_{10}) \end{array}$		33.2	Tolyl methyl hydroxyl (CH ₃ C ₆ H ₄ CHOH)	• CHOH CH ₃	1.9
Naphthalene $(C_{10}H_8)$		36.0	Hydroxy tolyl methoxyl (HOC ₆ H ₃ CH ₂ O)	CH ₂ O CH ₃	-22.9
o-xylylene (CH ₂ C ₆ H ₄ CH ₂)	CH ₂	53.0 ^a	Methyl hydroxy benzoyl (HOC ₆ H ₄ CH ₃ CO)	CO CH ₃	-24.2
$\begin{array}{c} p\text{-xylylene} \\ (CH_2C_6H_4CH_2) \end{array}$	H_2C \longrightarrow CH_2	50.1 ^a	Tolyl ethyl (CH ₃ C ₆ H ₄ CHCH ₃)	CH ₃ CH ₃	33.3
Phthaldehyde (CHOC ₆ H ₄ CHO)	СНО	-35.1	Ditolyl ethyl $(C_{16}H_{17})$	$\begin{array}{c} CH_3 \\ H_2 \\ C - CH - \\ H_3C \end{array}$	67.3
Dimethyl stilbene (CH ₃ C ₆ H ₄ CH=CHC ₆ H ₄ CH ₃)	$CH_3 \\ H \\ C \\ H_3C$	44.2	Naphthyl $(C_{10}H_9)$.	60.1
Hydroxy tolualdehyde (CH ₃ C ₆ H ₄ (OH)CHO)	CHO CH ₃	-59.0			

^a: Value taken from Pollack *et al.* [41].

TABLE V: Primary and secondary mechanism for the oxidation of xylenes

The rate constants are given at 1 atm (k=A T^n exp(- E_a/RT)) in cc, mol, s, kcal units. Reference numbers are given in brackets when they appear for the first time. This mechanism should be used together with the mechanism for the oxidation of benzene [11] and toluene [24]. When the type of isomer is not specified, the reaction considered in the mechanism for each of the three compounds.

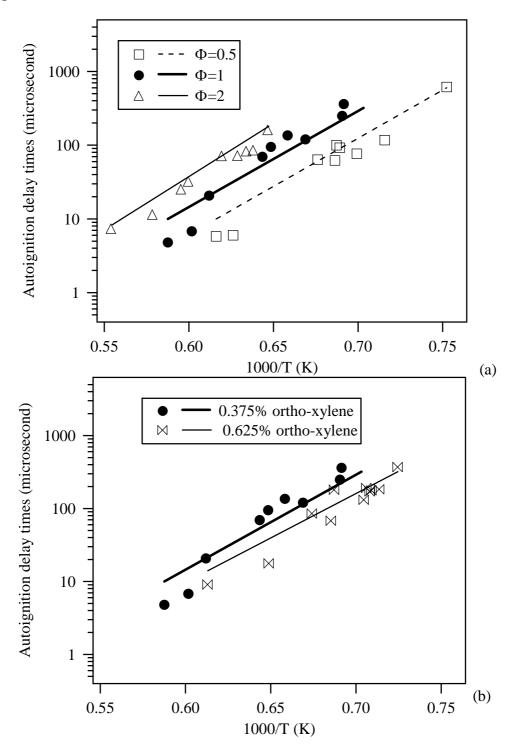
Reactions A E_a References Rxn No PRIMARY MECHANISM Reactions of xylene molecules Umimolecular inititiation $5.0x10^{15}$ 88.3 0.0 DACOSTA00[42] o-xylene=o-methylbenzyl+H (1)5.0x10¹⁵ 89.7 m-xylene=m-methylbenzyl+H 0.0 DACOSTA00[42] (1)5.0x10¹⁵ DACOSTA00[42]ª 89.0 p-xylene=p-methylbenzyl+H 0.0 (1)4.0x10¹⁷ xylene=C6H4CH3+CH3 0.0 97.0 estimated^b (2) Bimolecular initiation $4.2x10^{12}$ xylene+02=methylbenzyl+HO2 0.0 38.6 estimated° (3) additions 11.6x10¹³ 0.0 xylene+H=toluene+CH3 8.1 estimated^d (4) $1.7x10^{13}$ xylene+O=OC6H3(CH3)2+H 0.0 3.6 estimated^e (5) 1.3x10¹³ xylene+OH=HOC6H3(CH3)2+H 0.0 10.6 estimated^e (6) Metatheses Metatheses with abstraction of a methylbenzylic H-atom xylene+R=methylbenzyl+RH estimated^d (7-23)R is H, O, OH, HO2, CH3, C2H3, C3H5, C3H3, I-C4H5, nC4H5, cyclopentadienyl, phenyl, phenoxyl, benzyl, cresoxyl, tolyl, methylcresoxyl) Metatheses with abstraction of a phenylic H-atom xylene+R=methyltolyl+RH estimatedf (24-28)R is H, O, OH, HO2, CH3 **Reactions of methylbenzyl radicals** Decompositions by beta-scission $6.0x10^{13}$ 70.0 0.0 (29)methylbenzyl=>C6H6+H+C2H2 estimated^e 5.0x10¹⁵ FERNANDES02[43] o-methylbenzyl=o-xylylene+H 0.0 74.2 (30)5.0x10¹⁵ p-methylbenzyl=p-xylylene+H 0.0 70.6 FERNANDES02[43] (30) Reactions with oxygen molecules $6.3x10^{12}$ methylbenzyl+O2=CH3C6H4CH2O+O 0.0 40.0 estimated[®] (31)3.6x10¹³ o-methylbenzyl+O2=>o-xylylene+HO2 0.0 16.7 estimated (32)3.6x10¹³ (32) p-methylbenzyl+O2=>p-xylylene+HO2 13.7 EMDEE 91 [26] 0.0 Addition reactions $3.2x10^{11}$ o-methylbenzyl+C2H2=>C10H10+H 0.0 7.0 MARINOV96[44] (33) $3.2x10^{11}$ 7.0 m-methylbenzyl+C2H2=>methylindene+H 0.0 MARINOV96 (33)3.2x10¹¹ p-methylbenzyl+C2H2=>methylindene+H 0.0 7.0 MARINOV96 (33)Termination reactions $3.5x10^{13}$ 0.0 0.0 methylbenzyl+O=tolyl+HCHO estimated^e (34)1.0x10¹⁴ methylbenzyl+O=CH3C6H4CHO+H estimated^e 0.0 0.0 (35)2.0x10¹³ methylbenzyl+OH=CH3C6H4CH2OH 0.0 0.0 estimated[®] (36) $5.0x10^{12}$ methylbenzyl+HO2=CH3C6H4CH2OOH 0.0 $estimated^e$ 0.0 (37)6.1x10¹⁵ etC6H4CH3=methylbenzyl+CH3 0.0 75.1 estimated^e (38)2.5x10¹¹ (39) 2methylbenzyl=bimethylbenzyl 0.4 0.0 estimated^e Reactions of methyltolyl radicals Reactions with oxygen molecule $2.6x10^{13}$ methyltolyl+O2=OC6H4(CH3)2+O 0.0 6.1 estimated^e (40) Termination reactions methyltolyl+H=xylene 1.0x10¹⁴ 0.0 0.0 estimated^e (41)2.0x10¹³ methyltolyl+H=methylbenzyl+H 0.0 0.0 estimated^d (42)1.0x10¹⁴ methyltolyl+O=OC6H3(CH3)2 0.0 0.0 estimated^e (43)1.0x10¹³ methyltolyl+OH=HOC6H4(CH3)2 0.0 0.0 estimated (44)1.2x10⁶ methyltolyl+CH3=mesitylene 1.96 - 3.7estimated^e (45) $5.0x10^{12}$ methyltolyl+HO2=OC6H3(CH3)2+OH 0.0 0.0 estimated[®] (46)Reactions of tolylmethoxyl radicals Decomposition by beta-scission 2.0×10^{13} 0.0 27.5 CH3C6H4CH2O=H+CH3C6H4CHO estimated^e (47)

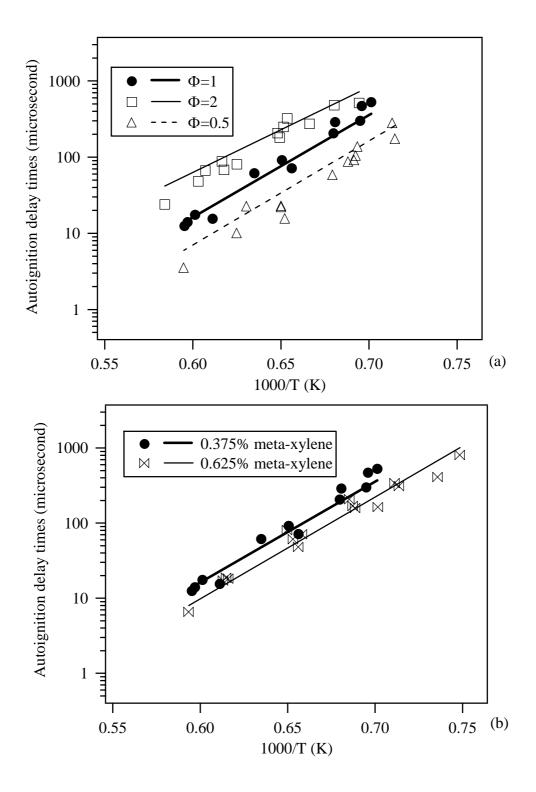
СН3С6Н4СН2О=С6Н4СН3+НСНО	$2.0x10^{13}$	0.0	27.5	estimated ^e	(48)
Reactions with oxygen CH3C6H4CHO	6.0x10 ¹⁰	0.0	1.6	estimated ^e	(49)
Termination reactions	0.0XI0	0.0	1.0	escimated	(49)
СН3С6Н4СН2О+Н=СН3С6Н4СН2ОН	$1.0x10^{14}$	0.0	0.0	${\sf estimated}^{\scriptscriptstyle h}$	(50)
Reactions of methylcresoxyl radicals					
CO elimination with rearrangement	11				
OC6H3(CH3)2=H+toluene+CO	3.0×10^{11}	0.0	43.8	estimated ^e	(51)
OC6H3(CH3)2=CH3+benzene+CO Termination reactions	3.0×10^{11}	0.0	43.8	estimated ^e	(52)
OC6H3(CH3)2+H=HOC6H3(CH3)2	1.0×10^{14}	0.0	0.0	estimated ^e	(53)
SECONDARY MECHANISM	1.02110	0.0	0.0	esermacea	(33)
Reactions of tolualdehyde molecules and de CH3C6H4CH0=CH3C6H4CO+H	4.0x10 ¹⁵	0.0	83.7	estimated ^e	(54)
CH3C6H4CH0+O2=CH3C6H4CO+HO2	7.0×10^{11}	0.0	39.5	estimated ^c	(55)
CH3C6H4CH0+O2=CH2C6H4CH0+HO2	$2.1x10^{12}$	0.0	41.0	estimated ^c	(56)
CH3C6H4CH0+H=toluene+CHO	5.8×10^{13}	0.0	8.1	estimated ^e	(57)
CH3C6H4CH0+H=C6H5CHO+CH3	$5.8x10^{13}$	0.0	8.1	${\sf estimated}^{\tt i}$	(58)
CH3C6H4CH0+R=CH3C6H4C0+RH				estimated ^e	(59-74)
CH3C6H4CH0+R=CH2C6H4CH0+RH				estimated ⁱ	(75-90)
R is H, O, OH, HO2, CH3, C2H5, C3H5				cyclopentadier	ıyl,
<pre>phenoxyl, benzyl, cresoxyl, methylk CH3C6H4C0=C6H4CH3+CO</pre>	4.0×10^{14}	4 (CH3	29.5	e	(01)
CH2C6H4CH0+O2=CH2OC6H4CHO+O	4.0x10 6.3x10 ¹²	0.0	40.0	estimated ^e estimated ⁱ	(91) (92)
CH2C6H4CHO+H= CH3C6H4CHO	1.0×10^{14}	0.0	0.0	estimated estimated	(93)
CH2C6H4CHO+HO2=CH2OC6H4CHO+OH	5.0×10^{12}	0.0	0.0	estimated ⁱ	(94)
CH2C6H4CHO+CH3=C6H5CHO+C2H4	$5.0x10^{12}$	0.0	0.0	estimated ⁱ	(95)
CH2OC6H4CHO=>H+C6H4 (CHO) 2	2.0×10^{13}	0.0	27.5	estimated ⁱ	(96)
CH2OC6H4CHO=C6H5CHO+HCO	$2.0x10^{13}$	0.0	27.5	${\sf estimated}^{i}$	(97)
CH2OC6H4CHO+O2=>OOH+C6H4 (CHO) 2	$6.0 \text{x} 10^{10}$	0.0	1.6	${\sf estimated}^{ ext{i}}$	(98)
Reactions of methylbenzyl hydropreroxyde	molecules				
C6H5CH2OOH=C6H5CH2O+OH	$1.5x10^{16}$	0.0	42.0	estimated ^e	(99)
Reactions of methylcresol molecules and de				_	
HOC6H3(CH3)2+O2=OC6H3(CH3)2+HO2	1.0×10^{13}	0.0	38.9	${\sf estimated}^{\sf c}$	
1100(113 / 0113) 2 . 02 - 1100(11301130113 . 1102	(100) 2.1x10 ¹²	0.0	20 7	estimated°	
НОС6Н3 (СН3) 2+О2=НОС6Н3СН3СН2+НО2	(101)	0.0	39.7	estimated	
HOC6H3(CH3)2+H=HOC6H4CH3+CH3	5.8×10^{13}	0.0	8.1	estimated ^e	
11000115 (0110 / 2 - 11 1100011 10115 - 0115	(102)	0.0	0.1	0201	
HOC6H3 (CH3)2+R=OC6H3(CH3)2+RH				estimated ^e	(103-118)
HOC6H3 (CH3)2+R=HOC6H3CH3CH2+RH				estimated ^d	(119-134)
R is H, O, OH, HO2, CH3, C2H5, C3H5	5, C3H3, i-C	4H5, 1	nC4H5,	cyclopentadier	ıyl,
phenoxyl, benzyl, cresoxyl, methylk HOC6H3CH3CH2+O2=HOC6H3CH3CH2O+O	oenzyl, OC6H 6.3x10 ¹²	4(CH3 0.0		estimated ⁱ	
HOCONSCH2CH2+OZ=HOCONSCH3CH2O+O	(135)	0.0	40.0	estimated	
HOC6H3CH3CH2+H=HOC6H3 (CH3)2	1.0×10^{14}	0.0	0.0	$estimated^{i}$	
1100011501150112:11 11000115(0115)2	(136)	0.0	•••	0201000	
HOC6H3CH3CH2+HO2=HOC6H3CH3CH2O+OH	5.0x10 ¹²	0.0	0.0	${\sf estimated}^{\sf i}$	
	(137)				
HOC6H3CH3CH2+CH3=HOC6H4CH3+C2H4	$5.0x10^{12}$	0.0	0.0	${\sf estimated}^{ ext{i}}$	
	(138)				
HOC6H3CH3CH2O=H+HOC6H3CH3CHO	2.0×10^{13}	0.0	27.5	estimated ⁱ	
HOC6H3CH3CH2O=OC6H4CH3+HCHO	(139) 2.0×10^{13}	0.0	27.5	estimated ⁱ	
noconscnscnzo=ocon4cns+ncno	(140)	0.0	27.5	estimated	
HOC6H3CH3CH2O+O2=HO2+HOC6H3CH3CHO	6.0x10 ¹⁰	0.0	1.6	estimated ⁱ	
	(141)				
HOC6H3CH3CHO+R=HOC6H3CH3CO+RH	$4.0x10^{13}$	0.0	3.2	${ t estimated}^{ t i}$	(142-146)
R is H, O, OH, HO2, CH3	1.4			۔	
HOC6H3CH3CO=OC6H4CH3+CO	4.0×10^{14}	0.0	29.5	${\sf estimated}^{\sf d}$	
	(147)				
Reactions of methylbenzylalcohol molecule	s and derived r				
СН3С6Н4СН2ОН+О2=НО2+СН3С6Н4СНОН	1.4x10 ¹²	0.0	34.0	${\sf estimated}^{\circ}$	
CH3C6H4CH2OH+H=toluene+CH2OH	(148) 5.8x10 ¹³	0.0	8.1	estimated ^e	
CII3COII4CII2OII+II-COLUEIIE+CRZOR	(149)	0.0	0.1	CSCIMALEU	
СН3С6Н4СН2ОН+Н=СН3+С6Н5СН2ОН	5.8×10^{13}	0.0	8.1	estimated ⁱ	
	J.OXIU	0.0			
	(150)	0.0	0.1	CDCIMACCA	
CH3C6H4CH2OH+R=RH+CH3C6H4CHOH	(150)			${\sf estimated}^{\sf e}$	(151-166)
	(150) 5, СЗНЗ, i-С	4H5, 1	nC4H5,	${\sf estimated}^{\sf e}$	

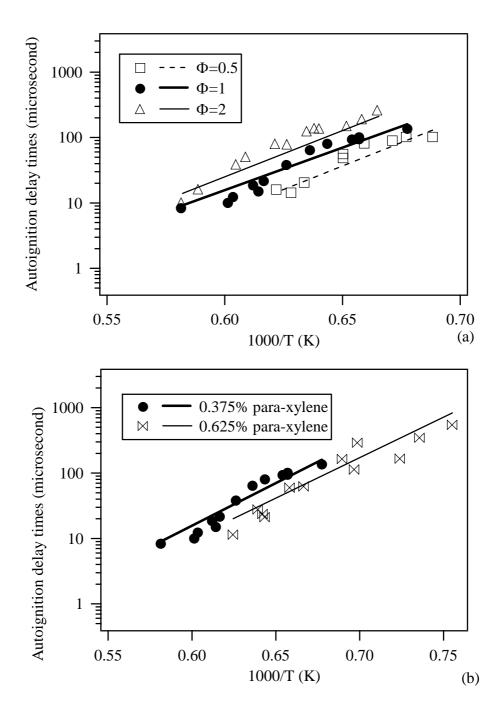
```
2.0x10^{14}
CH3C6H4CHOH=CH3C6H4CHO+H
                                                           0.0
                                                                  23.3
                                                                          estimated<sup>e</sup>
                                             (167)
Reactions of ethyltoluene molecules and derived radicals
etC6H4CH3=CH3CHC6H4CH3+H
                                                4.3x10<sup>1</sup>
                                                           0.0
                                                                  83.6
                                                                          estimated<sup>e</sup>
                                             (168)
                                                1.4x10^{12}
etC6H4CH3+O2=CH3CHC6H4CH3+HO2
                                                           0.0
                                                                  34.0
                                                                          estimated°
                                             (169)
                                                5.8x10^{13}
                                                           0.0
                                                                          estimated e
etC6H4CH3+H=toluene+C2H5
                                                                  8.1
                                             (170)
                                                5.8x10^{13}
                                                           0.0
                                                                  8.1
                                                                          estimated<sup>e</sup>
etC6H4CH3+H=etC6H5+CH3
                                             (171)
                                                                          estimated<sup>e</sup>
                                                                                             (172-187)
etC6H4CH3+R=CH3CHC6H4CH3+RH
R is H, O, OH, HO2, CH3, C2H5, C3H5, C3H3, i-C4H5, nC4H5,
                                                                         cyclopentadienyl,
phenoxyl, benzyl, cresoxyl, methylbenzyl, OC6H4(CH3)2
                                                3.1x10^{13}
                                                           0.0
                                                                          estimated<sup>e</sup>
CH3CHC6H4CH3=H+methylstyrene
                                             (188)
                                                7.0 \times 10^{11}
CH3CHC6H4CH3+O2=HO2+methylstyrene
                                                           0.0
                                                                  15.0
                                                                          estimated<sup>e</sup>
                                             (189)
                                                5.0x10^{12}
CH3CHC6H4CH3+HO2=OH+CH3C6H4CHO+CH3
                                                           0.0
                                                                  0.0
                                                                          estimated<sup>e</sup>
                                             (190)
Reactions of bimethylbenzyl molecules and derived radicals
                                                1.0x10^{14}
                                                                          estimated<sup>e</sup>
Bimethylbenzyl=C16H17+H
                                                           0.0
                                                                  83.0
                                             191)
                                                2.8x10<sup>12</sup>
bimethylbenzyl+O2=C16H17+HO2
                                                           0.0
                                                                  35.0
                                                                          estimated<sup>e</sup>
                                             (192)
bimethylbenzyl+R=C16H17+RH
                                                                          estimated<sup>e</sup>
                                                                                             (193 - 208)
R is H, O, OH, HO2, CH3, C2H5, C3H5, C3H3, i-C4H5, nC4H5, cyclopentadienyl,
phenoxyl, benzyl, cresoxyl, methylbenzyl, OC6H4(CH3)2
                                                7.1 \times 10^{14}
                                                          0.0
C16H17=dimethylstilbene+H
                                                                          estimated<sup>e</sup>
                                             (209)
Reactions of xylylene molecules and derived compounds (only for ortho- or para-xylene)
                                                2.1x10^{1}
o-xylylene=benzocyclobutene
                                                           0.0
                                                                  26.8
                                                                          ROTH81[45]
                                                                                                   (210)
                                               1.2x10<sup>15</sup>
                                                                  74.3
benzocyclobutene=styrene
                                                           0.0
                                                                          TSANG90[46]
                                                                                                   (211)
                                                6.0 \times 10^8
o-xylylene+O=o-CH2C6H4CHO+H
                                                           1.45 0.9
                                                                                                   (212)
                                                                          estimated<sup>1</sup>
p-xylylene+O=o-CH2C6H4CHO+H
                                                6.0 \times 10^8
                                                           1.45 0.9
                                                                          estimated<sup>j</sup>
                                                                                                   (212)
Reactions of dihydronaphthalene molecules and derived compounds (only for ortho-xylene)
C10H10+OH=C10H9+H2O
                                               5.0x10°
                                                            2.0 0.0
                                                                          MARINOV96
                                                                                                   (213)
C10H10+H=C10H9+H2
                                               2.0x10<sup>5</sup>
                                                            2.5 2.5
                                                                                                   (214)
                                                                          MARTNOV96
                                               7.0x10<sup>11</sup>
C10H10+O=C10H9+OH
                                                            0.7 6.0
                                                                          MARINOV96
                                                                                                   (215)
                                               5.0x10^{14}
naphthalene+H=C10H9
                                                            0.0 5.0
                                                                          MARINOV96
                                                                                                   (216)
```

- a: The A factor has been divided by 2.
- b: Rate constant taken equal to that proposed for toluene [24] multiplied by 4.
- c: The rate constant of this bimolecular initiation with oxygen molecule has been calculated as proposed by Ingham *et al* [47]: A is taken equal to n x 7x10¹¹ cm³.mol⁻¹s⁻¹, where n is the number of benzylic hydrogen atoms abstractable, and the activation energy to the reaction enthalpy.
- d: Rate constant taken equal to that of the similar reaction in the mechanism of the oxidation of toluene [24] multiplied by 2 to take into account the number of abstractable H-atoms or of methyl groups.
- e: Rate constant taken equal to that of the similar reaction in the mechanism of the oxidation of toluene [24].
- f: Rate constant taken equal to that proposed for benzene [11] multiplied by 2.
- g: Rate constant deduced from that of the similar reaction in the case of p-xylene and the difference in enthalpies of formation between the ortho and para isomers of xylylene [41].
- h: Rate constant taken equal to that of the recombination of •H atoms with alkyl radicals as proposed by Allara et al. [48].
- i: Rate constant taken equal to that of the similar reaction in the case of toluene or benzyl radicals and derived radicals [24].
- j: Rate constant taken equal to that of the similar reaction in the case of 1,3-butadiene [33].

Figure 1







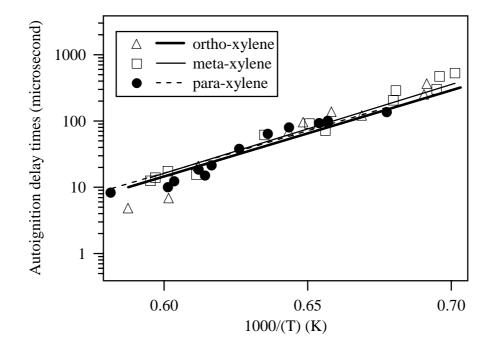


Figure 5

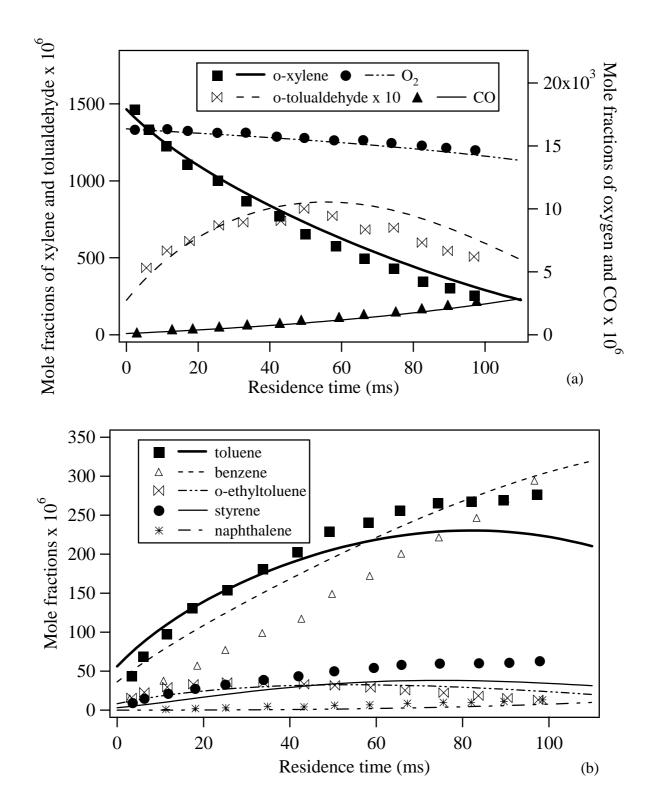


Figure 6

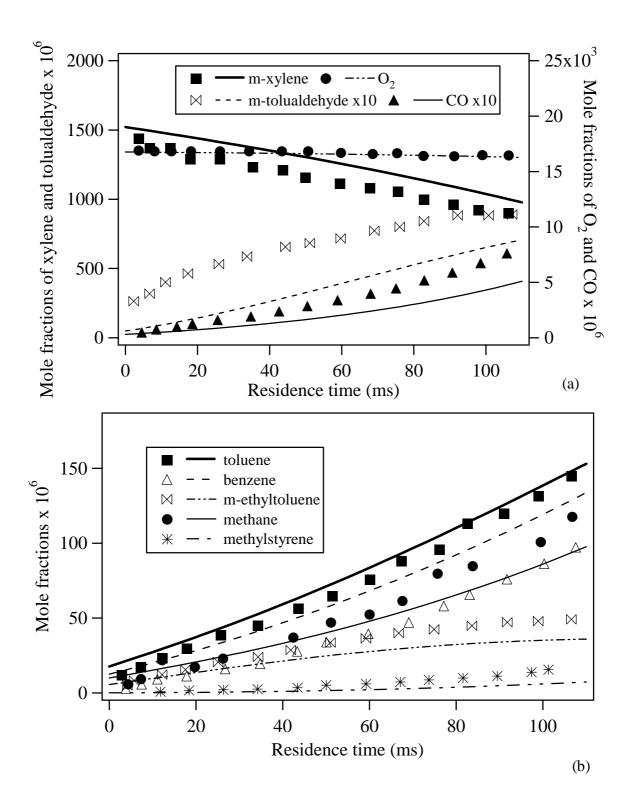


Figure 7

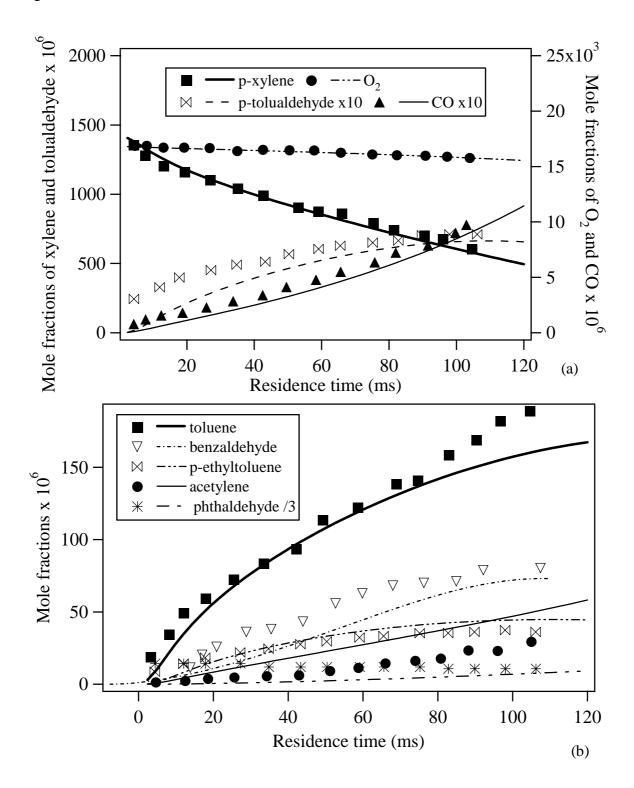


Figure 8

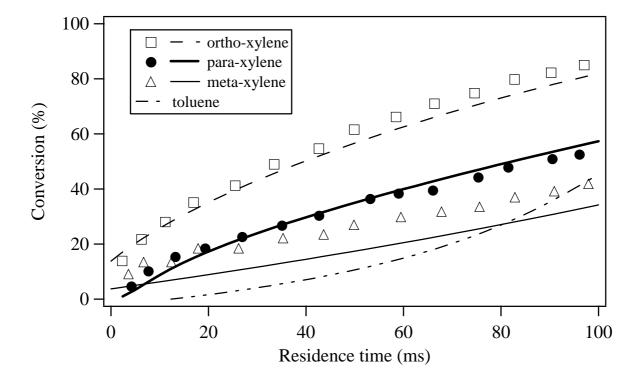


Figure 9

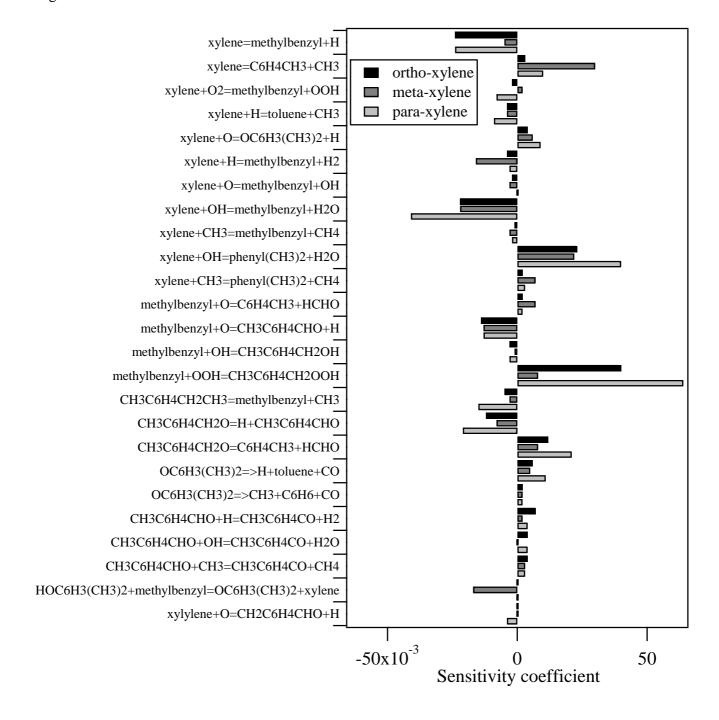


Figure 10

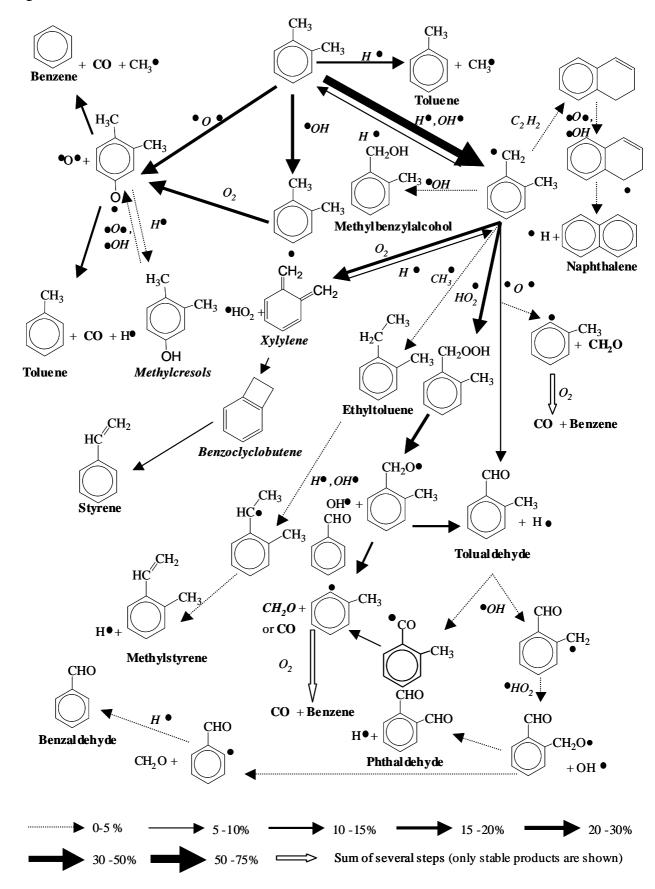


Figure 11

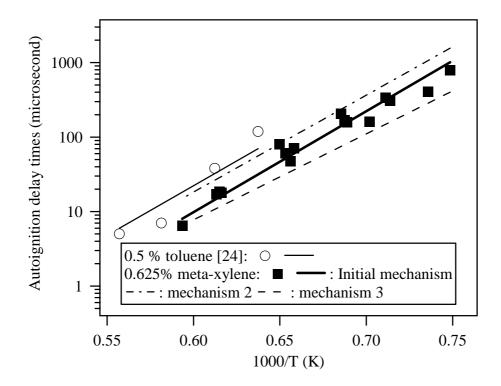


Figure 12

