

Exploring the chiral singularities of two color lattice QCD at strong coupling

Fu-Jiun Jiang*

Box 90305, Duke University, Durham NC 27708, USA E-mail: fjjiang@phy.duke.edu

We use a modified directed path algorithm to study the finite temperature chiral singularities of two color lattice QCD with staggered fermions at strong coupling. Our lattice calculations are done at a fixed finite temperature in the broken phase with a variety of different quark masses. We find that to the lowest order, the behavior of our observables, namely the condensates and the decay constants are all consistent with the predictions of the low energy effective theory of our model. We further notice that in order to see consistency, the quark masses used in our lattice calculations need to be quite small than typically used.

XXIVth International Symposium on Lattice Field Theory July 23-28, 2006 Tucson, Arizona, USA

*Speaker.

1. INTRODUCTION

To study the chiral singularities in lattice QCD is a challenge due to a variety of technical difficulties, for example, the lack of algorithms which work efficiently for the simulations with realistic pion mass and the logarithmic nature of the chiral singularities. Because of these difficulties, today most lattice simulations are performed using large quark masses and the results are then extrapolated to the physical regime by using chiral perturbation theory (*ChPT*). However, some attempts to connect lattice QCD with the predictions from *ChPT* do not give clear answers [1, 2, 3, 4, 5]. Given the difficulties described above in understanding the chiral singularities of realistic QCD simulations, we focus on a simpler toy model, namely the two color lattice QCD at strong couplings. Further, since it is easier to detect power-like singularities as compared to logarithmic ones, we have done our lattice calculations at a fixed finite temperature in the broken phase. In order to study the finite temperature singularities of the model, we have developed an efficient algorithm based on the directed path algorithm [6]. With this algorithm, the singularities of our model can be studied quantitatively and the results will be present in the following..

2. The Model and the Symmetries

The lattice action of two color lattice QCD (2CLQCD) model at zero baryon density which we have studied is given by

$$S = -\sum_{x,\alpha} r_{\alpha} \eta_{\alpha}(x) \left[\overline{\chi}(x) U_{\alpha}(x) \chi(x+\hat{\alpha}) - \overline{\chi}(x+\hat{\alpha}) U_{\alpha}^{\dagger}(x) \chi(x) + m \overline{\chi} \chi(x) \right]. \tag{2.1}$$

Here m is the quark mass and the quark fields $\overline{\chi}(x)$ and $\chi(x)$ are two components vector fields with Grassmann variables. The gauge fields $U_{\alpha}(x)$ are elements of SU(2) group and live on the links between x and $x + \hat{\alpha}$ where $\alpha = t, 1, 2, 3$. The factor $r_{\alpha} = 1$ for $\alpha = 1, 2, 3$ and $r_t = 1/a_t$. By choosing an $L_t \times L^d$ lattice (periodic in all directions) we can study thermodynamics in the $L \to \infty$ limit at a fixed L_t by defining $T = 1/(a_t)^2$ as the parameter that represents the temperature of the model. The absence of the gauge action shows that we are in the strong gauge coupling limit. A detailed discussion of the symmetries of 2CLQCD can be found in [7, 8]. Here we only review them briefly. When m = 0 our model has a U(2) global symmetry. In particular, this U(2) global symmetry contains a $U_B(1)$ baryon number symmetry and a $U_C(1)$ chrial symmetry. At low temperature, the U(2) global symmetry is spontaneously broken down to $U_B(1)$ which leads to the existence of three massless Goldstone particles. In the presence of non-zero quark masses, only the baryon number symmetry $U_B(1)$ survives and remains unbroken¹. Further, once massive quarks are present, the three Goldstone particles acquire masses. One we call "pion" and the other two, which are degenerate in mass are called "diquark baryons".

3. Dimer Representation of the Model

One of the computational advantages of the strong coupling limit is that in this limit it is possible to rewrite the partition function as a sum over configurations containing gauge invariant objects,

¹This $U_B(1)$ baryon number symmetry will survive until the chemical potential μ is switched on and reachs a critical value μ_C .

namely monomers, dimers and baryons [9, 10]. A simple calculation shows that the partition function Z of the model can be rewritten as:

$$Z = \sum_{\{K\}} \prod_{x} \sum_{i} \frac{m^{n_x}}{n_x!} (\frac{1}{2})^{[k_{i \neq t}(x) + |b_{i \neq t}(x)|]} T^{[k_t(x) + |b_t(x)|]}.$$
(3.1)

where the variables $n_x = 0, 1, 2$, $k_l(x) = 0, 1, 2$, $b_l(x) = 1, 0, -1$, l = t, 1, 2, 3 associated with each lattice site x are defined as the number of monomers, dimer bonds and oriented baryon bonds connecting lattice sites x and $x + \hat{l}$ respectively. Further, the baryon bonds always form isolated self-avoiding closed loops and each lattice site x in the remaining configuration without baryon loops satisfies the constraint: $\sum_l k_l(x) + n_x = 2$. Note that the partition function in (3.1) is positive definite, hence a Monte-Carlo algorithm can in principle be designed to study this system. The algorithms used in our lattice simulations is an extension of the directed path algorithm discovered in [6]. We refer readers to [11] and do not provide the details of this algorithm here.

4. Observables

A variety of observables can be measured with our algorithm. We will focus on the following: (1) The chiral two point function and the chiral susceptibility χ_C which are given by $G_C(z,z') = \left\langle \bar{\chi}(z)\chi(z)\bar{\chi}(z')\chi(z') \right\rangle$ and $\chi_C \equiv \sum_{z'} G_C(z,z')$. (2) The diquark two point function which is given by $G_B(z,z') = \left\langle \chi_1(z)\chi_2(z)\bar{\chi}_2(z')\bar{\chi}_1(z') \right\rangle$. (3) The helicity modulus associated with the U(1) chiral symmetry $Y_C \equiv \frac{1}{3V_s}\sum_{\mu=1,2,3} \left\langle (\sum_x A_\mu(x))^2 \right\rangle$ where $A_\mu(x) = \varepsilon(x) \left[|b_\mu(x)| + k_\mu(x) \right]$ and $V_s = L^3$. (4) The helicity modulus associated with the U(1) baryon number symmetry $Y_B \equiv \frac{1}{3V_s}\sum_{\mu=1,2,3} \left\langle (\sum_x B_\mu(x))^2 \right\rangle$ where $B_\mu(x) = \left[b_\mu(x) \right]$.

In addition to these observables, the correlation lengths M_{π} and M_B associated with the chiral and diquark two point functions are also measured by calculating the temporal and spatial decays of the related two point functions respectively.

5. Results

5.1 The Low Energy Effective Theory of the Model

In order to study the finite temperature chiral singularities of the model, we have done extensive lattice simulations at a fixed finite temperature in the broken phase with a variety of different quark masses m. Further, since from our lattice calculations in the chiral limit, we found that the transition temperature $T_C \sim 2.9285$ [11], hence we focus on the chiral singularities at T = 2.9, a temperature which is below and close to T_C .

Before describing the details of our lattice results, we review the low energy effective theory of the model. For small quark masses, it is possible to argue that the effective action S_h of the model

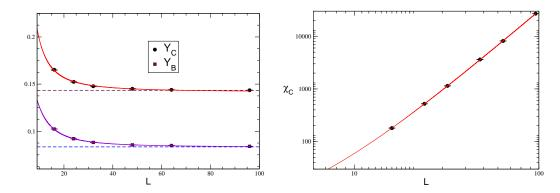


Figure 1: (Left) This figure shows Y_C and Y_B as a function of box size L. The solid lines are the fits of Y_C and Y_B to formula (5.2). These fits shows that $F_{\pi}^2 = 0.1434(8)$, $F_B^2 = 0.1251(7)$. (Right) This figure shows χ_C as a function of box size L. The Σ can be computed by fitting χ_C to formula (5.3) (solid line) and is given by $\Sigma = 0.4146(8)$.

is given by:

$$S_h = \int d^3x \left\{ \frac{F_B^2}{2} (\partial_\mu \vec{S}) \cdot (\partial_\mu \vec{S}) + \frac{F_\pi^2}{2} (\partial_\mu \vec{u}) \cdot (\partial_\mu \vec{u}) - \Sigma \vec{S} \otimes \vec{u} \cdot \vec{h} \right\}. \tag{5.1}$$

where \vec{S} is an unit 3-vector, \vec{u} is an unit 2-vector and \vec{h} is given by $\vec{h} = 2m(1,0,0) \otimes (1,0)$. The F_{π}^2 , F_B^2 and Σ are the low energy constants of the effective theory ². Further, these low energy constants can be computated from our lattice calculations in the massless theory. For example, F_{π}^2 and F_B^2 can be calculated by fitting Y_C and Y_B to their finite size scaling (FSS) formulae respectively [11]:

$$Y_C = F_{\pi}^2 + a'L^{-1} + a''L^{-2},$$

$$Y_B = \frac{2}{3}F_B^2 + b'L^{-1} + b''L^{-2}.$$
(5.2)

where a', a'', b' and b'' are some constants. Further, using the extrapolated F_{π}^2 and F_B^2 , Σ can be obtained from the FSS formula of χ_c :

$$\chi_C = L^3 \frac{\Sigma^2}{6} \left[1 + \frac{\beta_1}{L} \left(\frac{1}{F_\pi^2} + \frac{2}{F_B^2} \right) \right] + a_1 L.$$
 (5.3)

where a_1 is some constant depending on the low energy constants of the theory. By this method, at T=2.9, we found that $F_{\pi}^2=0.1434(8)$, $F_B^2=0.1251(7)$ and $\Sigma=0.4146(8)$ (Fig.1). All the χ^2/DOF of fits in above and the following discussions are less than 1. On the other hand, these low energy constants can also be computed from our lattice simulations with massive quarks by performing the chiral extrapolation in the appropriate regime. In the following, we will discuss this procedure of chiral extrapolations in detail.

5.2 The Pion Decay Constant

In the regime where the condition $LM_{\pi} \gg 1$ is satisfied (M_{π} is the pion mass), one would expect that the observables such as the pion decay cosntant and condensate satisfy the expansion [13, 14]:

$$\langle O \rangle = a_0 + b_0 x + c_0 x^2 + d_0 x^3 + O(x^4).$$
 (5.4)

²In the following, we will call F_{π} the pion decay constant and Σ the condensate

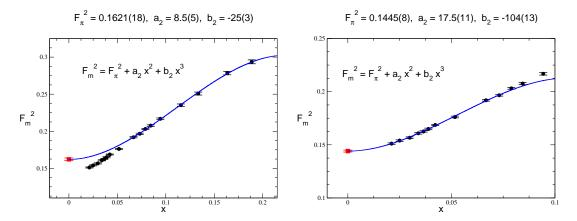


Figure 2: (Left) This figure shows F_m^2 as a function of x. The solid line is the fit of F_m^2 with $0.06672 \le x \le 0.1887$ to the formula described in the text. This fit shows that $F_\pi^2 = 0.1621(18)$ which is not consistent with our ε regime lattice calculations. (Right) The fit of F_m^2 with $0.0211 \le x \le 0.0731$ shows $F_\pi^2 = 0.1445(8)$ which matchs nicely with the prediction. The most left data points (red squares) in both figures are the extrapolated results described in the text and are added to both figures by hands.

where x is a dimensionless parameter and is given by $x=\frac{\sqrt{2\Sigma m}}{4\pi F_n^3}$, a_0 is the same observable obtained from the calculations with zero mass (see above) and \sqrt{m} is the power-like singularity arising due to the infrared pion physics [12]. Further, from the effective lagrangian given by (5.1), one can argue that the coefficient b in (5.4) vanishes for the pion decay constant [13, 14]. Indeed, in the presence of massive quarks with mass m, if the pion decay constant F_m^2 is extrapolated by $F_m^2 = \lim_{L \to \infty} Y_C$, then we found that the x-dependent prediction $F_\pi^2 + c_1 x^2 + d_1 x^3$ of the pion decay constant is captured nicely by these extrapolated F_m^2 . However, if we focus only on these F_m^2 with $0.06672 \le x \le 0.1887$, then the fit shows that $F_\pi^2 = 0.1621(18)$ (left figure in Fig.2) which is obviously not consistent with $F_\pi^2 = 0.1434(8)$ from our lattice calculations with massless quarks. On the other hand, if we restrict ourselves to the F_m^2 with $0.0211 \le x \le 0.0731$, then the same analysis shows that $F_\pi^2 = 0.1445(8)$ (right figure in Fig.2) which agrees nicely with its predicted value. If we fit F_m^2 to $F_\pi^2 + b_1 x + c_1 x^2 + d_1 x^3$ with $0.0211 \le x \le 0.0731$. Then the fit shows that $F_\pi^2 = 0.1413(48)$ and $b_1 = 0.24(35)$. Again both of them are consistent with the predictions $F_\pi^2 = 0.1434(8)$ and $b_1 = 0$

5.3 The Condensate

In terms of the dimensionless parameter x, the condensate Σ_m obtained from our lattice simulations with massive quarks, is given by $\Sigma_m^2 = a_2 + b_2 x + O(x^2)$. Further, it can be shown that $a_2 = \Sigma^2$ and $b_2 = -(\frac{\sqrt{2\Sigma}}{4\pi F_\pi^3})^{-1}(\frac{2\Sigma^2}{F_\pi^2}G_\pi(0) + \frac{4\Sigma^2}{F_B^2}G_B(0))$, where $G_i(0) = \frac{-1}{4\pi}\sqrt{\frac{2\Sigma}{F_i^2}}$ [14]. Using the F_π^2 , F_B^2 and Σ calculated in the massless theory, a_2 and b_2 are given by $a_2 = 0.1719(10)$ and $b_2 = 1.19(9)$ respectively. Again this prediction is captured nicely with the extrapolated Σ_m^2 which is obtained through $\Sigma_m^2 = \lim_{L \to \infty} \chi_C/L^3$ if we include data at small x. However, as what has been already shown in the case of pion decay constant, the fitting results obtained from Σ_m^2 with larger x dose not show a consistent result (left figure in Fig.3). Only with the Σ_m^2 from the smaller x regime, the fit would show a satisfactory result, namely a_2 and b_2 calculated from the fit match nicely with our predictions (right figure in Fig.3).

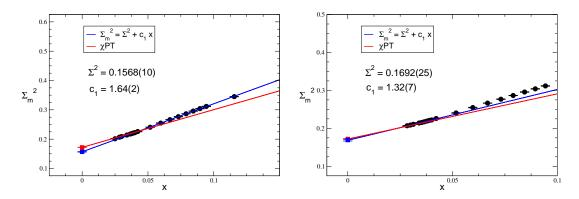


Figure 3: (Left) This figure shows Σ_m^2 as a function of x. The blue solid line is the fit described in the text with $0.05168 \le x \le 0.1156$ and the red solid line is the prediction of χ PT. The fit indicates $\Sigma^2 = a_2 = 0.1568(10)$ and $b_2 = 1.64(2)$. Neither of them match our predictions. (Right) The fit of Σ_m^2 with $0.02497 \le x \le 0.05168$ shows $\Sigma^2 = 0.1692(25)$ and $b_2 = 1.32(7)$ both of which match nicely with the predictions. Again, the blue solid line is the fit described in the text and the red solid line is the prediction of χ PT. In both figures, the data points at m = 0 are obtained from the ε regime calculations (red squares) and the extrapolation results (blue squares). They are added to the figures by hands.

6. Discussion and Conclusions

We have used an efficient algorithm to study the chiral singularities of a two color lattice QCD model at a fixed finite temperature and have succeeded in understanding the low energy physics of the model in terms of a effective theory with a few low energy constants. In particular we found that the relation $\lim_{L\to\infty}\lim_{m\to 0}O=\lim_{m\to 0}\lim_{L\to\infty}O$ is satisfied, where O is either the pion decay constant or the condensate. However in order to see consistency, small quark masses are needed. In addition to the pion decay constant and the condensate, we also have studied the pion and diquark masses which will be discussed elsewhere.

This work is done in collaboration with Shailesh Chandrasekharan and we thank Prof. T. Mehen, Prof. R. Springer, Prof. U.-J. Wiese and Dr. B. Tiburzi for helpful comments. This work was supported in part by the Department of Energy (DOE) grant DE-FG-02-05ER41368.

References

- [1] I. Montvay, arXiv:hep-lat/0301013.
- [2] C. Bernard et. al., Nucl. Phys. B. (Proc. Suppl.) 119, 170 (2003).
- [3] Y. Chen et. al., Phys. Rev. D 70, 034502 (2004).
- [4] UKQCD Collaboration: C. McNeile and C. Michael, JHEP 0501 (2005) 011.
- [5] Martin Gurtler et. al., PoS LAT2005 (2005) 077.
- [6] D. H. Adams and S. Chandrasekharan, Nucl. Phys. B **662**, 220 (2003).
- [7] S. Hands, J. B. Kogut, M. P. Lombardo and S. E. Morrison, Nucl. Phys. B 558, 327 (1999).
- [8] Y. Nishida, K. Fukushima and T. Hatsuda, Phys. Rept. 398, 281 (2004).
- [9] P. Rossi and U. Wolff, Nucl. Phys. B **248**, 105 (1984).

- [10] J. U. Klatke and K. H. Mutter, Nucl. Phys. B 342, 764 (1990).
- [11] S. Chandrasekharan and F. J. Jiang, Phys. Rev. D 74, 014506 (2006).
- [12] D. J. Wallace and R. K. P. Zia, Phys. Rev. B 12, 5340 (1975).
- [13] P. Hasenfratz and H. Leutwyler, Nucl. Phys. B **343**, 241 (1990).
- [14] Brian Tiburzi, private communication.