Article UK APAP R-matrix electron-impact excitation cross-sections for modelling laboratory and astrophysical plasma

G. Del Zanna^{1,2} and G. Liang³ and J. Mao⁴ and N.R. Badnell⁵

- ¹ Department of Applied Mathematics and Theoretical Physics, Centre for Mathematical Sciences, University of Cambridge, Wilberforce Road, Cambridge CB3 0WA, UK
- ² School of Physics & Astronomy, University of Leicester, Leicester LE1 7RH, UK
- ³ Key Laboratory of Optical Astronomy, National Astronomical Observatories, Chinese Academy of Sciences, Beijing 100101, China ⁴ Department of Astronomy, Tsinghua University, Beijing 100084, China ⁵ Department of Physics, University of Strathclyde, Glasgow G4 0NG, UK
- * Correspondence: gd232@cam.ac.uk

Received: ; Accepted: ; Published: date

Abstract: Systematic R-matrix calculations of electron-impact excitation for ions of astrophysical interest have been performed since 2007 for many iso-electronic sequences as part of the UK Atomic Process for Astrophysical Plasma (APAP) network. Rate coefficients for Maxwellian electron distributions have been provided and used extensively in the literature and many databases for astrophysics. Here, we provide averaged collision strengths to be used to model plasma where electrons are non-Maxwellian, which often occur in laboratory and astrophysical plasma. We also provide for many ions new Maxwellian-averaged collision strengths which include important corrections to the published values. The H- and He-like atomic data were recently made available in Mao+(2022). Here, we provide data for ions of the Li-, Be-, B-, C-, N-, O-, Ne-, Na-, and Mg-like sequences.

Keywords: A&M databases; data assessment; plasma modeling codes

1. Introduction

Most analyses of astrophysical plasma emission rely on accurate atomic data and models. A large original contribution in terms of theory, codes, and production of a variety of atomic data for astrophysical applications started in the 1950's at University College London by a group of atomic physicists led by Prof. Mike Seaton FRS. The group became very large and joined forces with a the group led by Prof. Phil Burke FRS at QUB, to provide over a few decades a large set of codes. Perhaps the most well-known ones are the Opacity Project (OP), to calculate opacities, see [1] and the Iron Project (IP), see e.g. [2]. The Iron Project was mainly tasked to calculate radiative data and cross-sections for electron-impact excitation (EIE) of iron ions using close-coupling calculations with the *R*-matrix method. Later on, the Iron Project codes were further improved and were used to calculate atomic data for other elements of astrophysical importance.

Nigel Badnell (NRB) provided many contributions to these codes [cf. 3]. He also developed since the 1980's a general-purpose non-relativistic atomic structure program AUTOSTRUCTURE [4] which has been used worldwide to calculate photoionization cross-sections, radiative and dielectronic recombination rates, and became the standard program to calculate the wavefunctions and radiative data for the IP work.

During the early 2000s NRB started to contribute to a series of Iron Project papers to calculate EIE cross-sections, see e.g. [5,6], and formed the UK APAP collaboration, which originally included P.J. Storey, G. Del Zanna and H.E. Mason. With funding from PPARC/STFC for astrophysical applications, the UK APAP team produced a vast amount of EIE and radiative data. Aside from specific work on

complex iron and nickel ions [see the review in 7], the bulk of the work over the years was to calculate data for the main isoelectronic sequences. An earlier review was given in [8].

NRB kept at Strathclyde¹ the main repository of all the OP and IP codes and the main atomic data, which are still used in virtually all modelling codes for laboratory and astrophysical plasma worldwide. The EIE and associated radiative data were provided in a compact format for easy inclusion in ADAS², *adf*04. As a set of EIE cross-sections for a single ion typically require 5-30 Gb of disk space, Maxwellian-averaged rates over a range of temperatures have been provided.

Over the years, work on assessing the data produced by the UK APAP team and benchmarking against laboratory and astrophysical spectra for inclusion in the CHIANTI database³ by GDZ [e.g. 9,10] identified a few errors for some of the ions. Such errors were corrected before inclusion in the CHIANTI database but the data on the UK APAP website were not updated. We describe below these issues and provide the corrected data.

However, the main aim of the present work is to provide bin-averaged cross-sections for all the data we could rescue. They will be fundamentally important for analysing emission from non-thermal plasma. It is well known that in most laboratory plasma the electron distribution is not Maxwellian, even in relatively stable plasma such as those produced by Electron Beam Ion Traps. It is also well known that the rate coefficients for any distribution could be recovered in principle, if that could be approximated by a sum of Maxwellians. On the other hand, it is also well known from kinetic theory that such an assumption is often not valid [cf. 11].

Within solar physics, it is well known that during flares electrons are strongly non-thermal, see e.g. the review by [12]. Recently, evidence that this generally occurs in quiescent solar active regions has also been found [cf. 13,14]. The possibility that non-thermal electrons are present even in planetary nebulae has been discussed in the literature [see, e.g. 15,16], but clearly there will be astrophysical plasma where electrons are non thermal. In the following sections we briefly review the methods and the atomic data. We then draw the conclusions.

2. Methods

AUTOSTRUCTURE has been used to get target wavefunctions using radial wavefunctions calculated in a scaled Thomas-Fermi-Dirac statistical model potential with a set of variational scaling parameters and a configuration-interaction (CI) expansion. The wavefunctions were used to the scattering calculations but also to provide separatedly a set of consistent radiative data. The EIE scattering calculations discussed here were large-scale, using the *R*-matrix codes combined with the intermediate coupling frame transformation (ICFT) method, described by Griffin *et al.* [17]. The close-coupling (CC) expansion is typically the same as the CI one of the structure calculation. The ICFT method first calculates the electron-impact excitation in pure *LS*-coupling and then transforms into a relativistic coupling scheme via the algebraic transformation of the unphysical scattering or reactance matrices.

As a consequence, the ICFT method is much faster than the Breit-Pauli *R*-matrix (BPRM) method [18], the B-spline *R*-matrix (BSR) code [see, e.g. 19], or the Dirac atomic *R*-matrix code DARC, originally developed by P. H. Norrington and I. P. Grant [see, e.g. 20]. Differences in the results obtained from these codes have been reported in the literature. However, comparisons of similar-size calculations for the same ion with the BSR, ICFT, and DARC as e.g. carried out by [21,22] found good agreement for the main transitions. Significant differences were found for weaker transitions and for those to the higher states. Such differences were mainly due to the structure description and correlation effects, rather than due to the different treatment of the relativistic effects in the three codes, as discussed e.g. in [8].

¹ http://www.apap-network.org/codes.html

² www.adas.ac.uk

³ www.chiantidatabase.org

The electron collisional excitation rate coefficient for a Maxwellian electron velocity distribution with an electron temperature T_e in Kelvin is:

$$C_{ij} = \frac{8.63 \times 10^{-6}}{T_{\rm e}^{1/2}} \frac{Y_{i,j}(T_{\rm e})}{g_i} \exp\left(-\Delta E_{i,j}/kT_{\rm e}\right) \quad [{\rm cm}^3 \,{\rm s}^{-1}] \tag{1}$$

where $\Delta E_{i,j} = E_j - E_i$, the energy difference between the lower and upper states *i* and *j*, *k* is Boltzmann's constant, g_i is the statistical weight of the initial level, and $Y_{i,j}(T_e)$ is the dimensionless thermally-averaged collision strength (or effective collision strength):

$$Y_{i,j}(T_e) = \int_0^\infty \Omega_{i,j} \exp\left(-\frac{E_j}{kT_e}\right) d\left(\frac{E_j}{kT_e}\right) \quad , \tag{2}$$

where E_j is the energy of the scattered electron relative to the final energy state of the ion, and $\Omega_{i,j}(E)$ is the dimensionless collision strength.

The collision strengths are normally calculated with a fine grid of incoming electron energy at lower energies, and a coarser grid otherwise, for a total of typically several thousands of bins. AUTOSTRUCTURE has also been used to calculate the high-energy limits for the collision strengths, following [23] and [24]. These limits are added to the collision strengths to form an OMEGA file. The FORTRAN program *adasexj*.*f* is then used to calculate the effective collision strengths Y over a range of temperatures. The collision strengths are extended to high energies by interpolation using the high-energy limits in the [25] scaled domain before integration. These high-energy limits, the effective collision strengths Y and the radiative data have been provided in the compact *adf04* format.

The OMEGA file for each ion typically occupies 5-30 Gb of disk space in a binary compressed form, hence makes it hard to publish. NRB developed and modified over the years the program *adasexj.f* to read the large collision strength files and integral-average them over a number of bins, so they could be published.

We provide, together with the attached data, the last public version 3.17 (22 Oct 2019) of *adasexj.f* which we used. The program produces a *adf04_om* file if the collision strengths are binned or an *adf04* for the effective collision strengths Y. After various tests, it was decided when binning to keep the number of energies to a relatively small value of 101 bins, which however reproduces relatively accurately the rates for thermal electrons. The same program can be used to calculate the effective collision strengths Y for a few non-thermal distributions and produce them in *adf04* format. As an input, the program can take either a full-resolution collision strength file or the bin-averaged. Details are found in the header of the file.

We have run the *adasexj.f* program on the full-resolution collision strength files and cross-checked if we obtained the same effective collision strengths Y as those we published for a sample of ions. Occasionally, the program encounters for extremely weak transitions some negative values so it sets them to zeroes. *adasexj* has been modified considerably by NRB over the years, and different versions can produce slightly different effective collision strengths Y. The main changes over the years are related to how the collision strengths are extrapolated to zero energy and to the high-energy limits, hence typically affect the low and high-temperature values.

The *adf04* file output of *adasexj.f* contains the *A*-values for the main transitions, as well as the limit points. For the final production of the *adf04* files, we normally run AUTOSTRUCTURE and calulate all the *A*-values, also for the weak forbidden transitions, up to at least a third order multipole. If users are interested to add these *A*-values to the new *adf04* files, they can use the program *adf04mrgr.f*. However, we advise the users to search the literature to find more accurate *A*-values, especially for the ground configurations, as is usually done for inclusion in the CHIANTI database. In fact, in most cases the *A*-values calculated by AUTOSTRUCTURE for the forbidden lines are not very accurate. Sometimes the published *A*-values have been calculated using experimental energies and in those cases they are generally accurate.

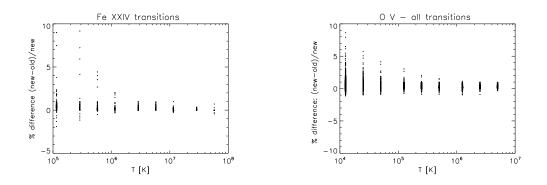


Figure 1. Percentage difference between the present effective collision strengths Y (new) and the older ones for Li-like iron (left) and Be-like oxygen (right).

3. Atomic data

3.1. H-like and He-like ions

The earlier *R*-matrix calculations by [26] which included all the transitions among the 49 levels up to 1s 5*l* were superseded by the larger calculations described by [27] where CI and CC expansions of all the configurations up to n = 6 were included (36 states for the H-like ions and 71 for the He-like ions). The [27] calculations included radiation damping which is an important effect for H- and He-like ions, as discussed e.g. in [28,29]. The effective collision strengths Y as well as the bin-averaged collision strengths have been made available via ZENODO⁴.

As a side issue, we note that [30] showed that excitation rates to levels higher than n = 5 can be estimated more accurately with extrapolation procedures, rather than with actual calculations.

3.2. Li-like ions

[31] used the radiation- and Auger-damped ICFT *R*-matrix approach to calculate EIE of all Li-like ions from Be⁺ to Kr³³⁺. The targets included 204 close-coupling (CC) levels, with valence electrons up to n = 5 and core-electron excitations up to n = 4.

During the assessment for CHIANTI v.8 [32], small inconsistencies were found for a few ions between the highest temperature effective collision strengths Y and their high-temperature limits. These were caused by a mistaken repetition of the last few collision strengths. The data were corrected by GL. Some of the corrected ions were included by GDZ in CHIANTI v.8. Here, we provide the bin-averaged collision strengths for the outer shell calculations. The entire dataset was processed with the corrected OMEGA files. We found that the differences between the corrected effective collision strengths Y and those reprocessed for Fe are within 1–2 percent, see Figure 1 (left). Therefore, we provide the the older but corrected values, together with the bin-averaged collision strengths for the 33 ions in this sequence.

3.3. Be-like ions

Following the earlier work on Mg IX [33] and Fe XXIII [34], the ICFT *R*-matrix method was used by [35] to calculate EIE rates for all the ions between B⁺ and Zn²⁶⁺ in the sequence. CI and CC expansions of atomic states up to nl = 7d were included, for a total of 238 fine-structure levels.

⁴ https://doi.org/10.5281/zenodo.7226828

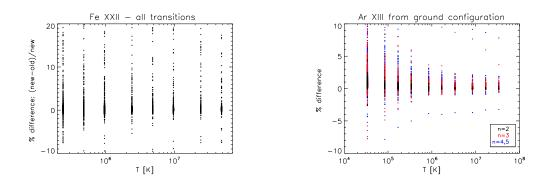


Figure 2. Left: percentage difference between the present effective collision strengths Y and the published ones (corrected for the level ordering) for B-like iron. Right: the same comparison with the published C-like argon.

The entire dataset was processed and a few tests indicate close agreement (within a few percent) with the published effective collision strengths Y, as shown in Figure 1 (right), so we only provide the bin-averaged collision strengths.

3.4. B-like ions

The EIE rates for the boron-like ions from C^+ to Kr^{31+} were calculated by [36] using the ICFT *R*-matrix method. 204 close-coupling levels were included in the target, following the Fe XX ion model of [37].

During the assessment for CHIANTI v.8 [32], errors in the published data were found. The 2s $2p^2 S_{1/2}$, ${}^2P_{1/2}$ levels (No. 8,9) were inverted by mistake (as the experimental and theoretical energies had different orderings), hence the collision strengths and *A*-values for transitions to/from these levels were incorrect. The data for these transitions were recalculated by GL and a few ions were included in CHIANTI by GDZ.

However, tests showed significant discrepancies in the effective collision strengths as shown in Figure 2 (left) for B-like iron. Therefore, the entire dataset of 31 ions was reprocessed with the corrected OMEGA files and the thermally-averaged collision strengths made available, together with the bin-averaged ones.

3.5. C-like

Following the previous study of C-like Fe XXI by [38], *R*-matrix ICFT calculations of C-like ions from N II to Kr XXXI (i.e., N⁺ to Kr³⁰⁺) were reported in [39]. A total of 590 fine-structure levels (282 terms) were included in the configuration-interaction target expansion and close-coupling collision expansion for all the ions. These levels arise from 27 configurations $2l^3nl'$ with n = 2 - 4, l = 0 - 1, and l' = 0 - 3 plus the 3 configurations $2s^22p5l$ with l = 0 - 2. A supplementary package can be found at Zenodo⁵. This package includes the inputs for the AUTOSTRUCTURE and *R*-matrix ICFT calculations, as well as the effective collision strengths Y.

The entire dataset of 29 ions was processed, and differences with the published data was found. We found that the published data were processed with an older version, $adasexj_2.11$.f. As Figure 2 (right) shows, the differences are only of a few percent for the transitions within the n = 3 states, but become significant for those to the higher levels. We have therefore recalculated the effective collision strengths Y for all the ions, and provide those, together with the bin-averaged collision strengths.

⁵ http://doi.org/10.5281/zenodo.3579183

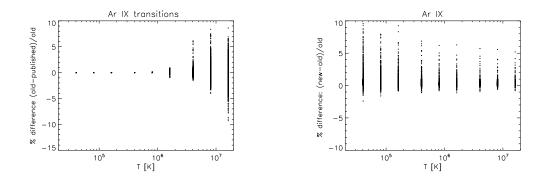


Figure 3. Left: percentage difference between the corrected effective collision strengths Y and the published ones for Ne-like argon. Right: percentage difference between the present values and the corrected ones.

3.6. N-like ions

Following the earlier calculations for Fe XX by [40], which included all the main levels up to n = 4, [41] provided a larger ICFT calculation involving CI and CC expansions of 27 configurations containing up to 3 promotions from the ground configuration $2s^22p^3$, up to n = 5, giving rise to 725 fine-structure states. All the N-like ions from N⁺ to Zn²³⁺ were calculated. A supplementary package available at Zenodo⁶ includes the effective collision strengths Y in *adf*04 format.

The entire dataset was processed and a few tests indicate exact agreement with the published values, so we only provide the bin-averaged collision strengths.

3.7. O-like ions

Following an earlier calculation for Fe XIX by [42], where the target included 342 close-coupling levels up to n = 4, *R*-matrix ICFT calculations for all the O-like ions from Ne²⁺ to Zn²²⁺ were reported in [43]. The CI and CC expansions included a total of 630 fine-structure levels arising from 27 configurations containing up to 3 promotions from the ground configuration $2s^22p^4$, up to n = 5. A supplementary package available at Zenodo⁷ includes the input files of the *R*-matrix calculations and the effective collision strengths Y in *adf04* format.

The entire dataset was processed and a few tests indicate exact agreement with the published values, so we only provide the bin-averaged collision strengths.

3.8. Ne-like ions

[44] calculated with the ICFT *R*-matrix method the EIE effective collision strengths Y for all the ions from Na⁺ to Kr²⁶⁺. The target included 209 levels, up to outer-shell promotions to n = 7.

As shown by [45], the discrepancies in astrophysical observations for the important Fe XVII X-ray lines were finally resolved whe considering solar flares and either the [44] or the Breit-Pauli *R*-matrix calculations by [46].

As in the case of the Li-like ions mentioned above, some of the collision strengths were affected by the error in the high-temperature values. The data were corrected by GL for Mg III, P VI, Mn XVI, Si V, S VII, Ar IX, and Ni XIX were included in CHIANTI v.8 [32]. Fe XVII and Kr XXVII were also affected and were fixed. As shown in Figure 3 (left), the problem was at temperatures much higher than those where ions are formed.

⁶ https://doi.org/10.5281/zenodo.4047076

⁷ https://doi.org/10.5281/zenodo.5103521

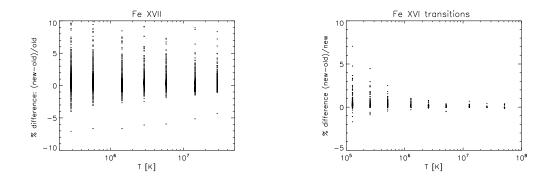


Figure 4. Percentage difference between the corrected effective collision strengths Y and the published ones for Ne-like (left) and Na-like (right) iron.

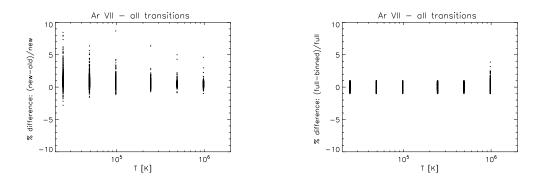


Figure 5. Left: percentage difference between the present effective collision strengths Y and the published ones for Mg-like argon. Right: percentage difference between the present values and those obtained from the bin-averaged cross-sections.

Figure 3 (right) shows the difference between the present effective collision strengths Y and those that were corrected by the high-*T* mistake. We also found that the data not affected by the high-*T* problem were processed with the older *adasexj_2.11.f* version, with significant differences, see Figure 4 (left).

The entire dataset was reprocessed and both collision strengths and thermally-averaged ones for all the 26 ions are provided.

3.9. Na-like ions

[47] calculated with the ICFT *R*-matrix method the EIE effective collision strengths Y for all the Na-like ions from Mg⁺ to Kr²⁵⁺. The close-coupling expansion included configurations up to n = 6. Inner-shell excitation data with the ICFT *R*-matrix method with both Auger and radiation damping included were produced by [48].

We are providing the bin-averaged collision strengths for the outer shell calculations. We found relatively small differences between the present and the published effective collision strengths Y, as shown in Figure 4 (right). Therefore, we only provide the collision strengths for the 25 ions in this sequence.

3.10. Mg-like ions

[49] described ICFT *R*-matrix calculations for all the Mg-like ions from Al⁺ to Zn¹⁸⁺. The target included a total of 283 fine-structure levels in both the CI target and CC collision expansions, from the configurations $1s^2 2s^2p^6 3\{s, p, d\} nl$ with n = 4, 5, and l = 0 - 4.

The entire dataset was processed and a few tests indicate differences with the published effective collision strengths Y, see Figure 5 (left). We have therefore recalculated all the thermally-averaged collision strengths, and provide them together with the bin-averaged values for all 24 ions in this sequence.

Finally, in Figure 5 (right) we show that the differences between the effective collision strengths Y obtained from the full OMEGA and those from the bin-averaged collision strengths are of the order of one/two percent for the temperatures of interest.

4. Conclusions

The UK APAP calculations described here are only part of the work carried out over the years under the supervision of Nigel Badnell. They have substantially improved on previous work for all isoelectronic sequences, where in most cases only some *R*-matrix calculations for a few ions were previous available, and interpolated data or data of poorer quality was available.

Much of the data described here have already been included in various databases and modelling codes to study laboratory and astrophysical plasma. The present work fixes several mistakes, provides effective collision strengths Y that have been fixed either during the present work or previously. It also provides a comprehensive set of cross-sections to be used for modelling non-thermal plasma. If possible, we endeavor to process more data and make them available.

The full dataset and associated codes is available on ZENODO (DOI: 10.5281/zenodo.14946145) at https://zenodo.org/records/14946146

Ad astra, Nigel

Author Contributions: the original work to run the calculations described here was carried out by G. Liang, J. Mao and L. Fernández-Menchero, under the supervision of Nigel Badnell and the UK APAP team. The work to rescue the data and process them was carried out over a period of six months by GDZ. This work is dedicated to the memory of Nigel Badnell. He was keen to make the present data available. Original draft: GDZ. All authors have agreed to the published version of the manuscript.

Funding: the present work by GDZ was unfunded. However, GDZ acknowledges support from STFC (UK) via the consolidated grant to the atomic astrophysics group (AAG) at DAMTP, University of Cambridge (ST/T000481/1). The APAP (formerly known as UK Rmax) work was funded by PPARC/STFC (UK) over the past years through the University of Strathclyde grants, with NRB as PI (1999–2002: PPA/G/S/1997/00783; 2004–2007: PPA/G/S/2003/0005;2008–2011:PP/E001254/1; 2012–2015: ST/J000892/1; 2018-2021: ST/R000743/1) and with various PPARC/STFC grants to partially fund GDZ since 2012.

Acknowledgments: We would like to thank the University of Strathclyde for the support and in particular Timothy Briggs for maintaining the hardware used by the UK APAP team over the years and helping in finding the disks where the original work was carried out and the data stored.

Conflicts of Interest: The authors declare no conflicts of interest.

References

- Seaton, M.J. Atomic data for opacity calculations. I. General description. *Journal of Physics B Atomic Molecular Physics* 1987, 20, 6363–6378. doi:10.1088/0022-3700/20/23/026.
- 2. Hummer, D.G.; Berrington, K.A.; Eissner, W.; Pradhan, A.K.; Saraph, H.E.; Tully, J.A. Atomic data from the IRON project. I. Goals and methods. *A&A* **1993**, *279*, 298–309.
- 3. Badnell, N.R. A perturbative approach to the coupled outer-region equations for the electron-impact excitation of neutral atoms. *Journal of Physics B Atomic Molecular Physics* **1999**, *32*, 5583–5591. doi:10.1088/0953-4075/32/23/312.
- 4. Badnell, N.R. A Breit-Pauli distorted wave implementation for AUTOSTRUCTURE. *Comput. Phys. Commun.* **2011**, *182*, 1528–1535. doi:10.1016/j.cpc.2011.03.023.
- Chidichimo, M.C.; Badnell, N.R.; Tully, J.A. Atomic data from the IRON Project. LII. Electron excitation of Ni⁺²⁴. A&A 2003, 401, 1177–1183. doi:10.1051/0004-6361:20030131.

- 6. Chidichimo, M.C.; Del Zanna, G.; Mason, H.E.; Badnell, N.R.; Tully, J.A.; Berrington, K.A. Atomic data from the IRON Project = 2, 3, 4 configurations. LVI. Electron excitation of Be-like Fe XXIII for the n = 2,3,4 configurations. *A&A* **2005**, 430, 331–341. doi:10.1051/0004-6361:20041358.
- Del Zanna, G.; Mason, H.E. Solar UV and X-ray spectral diagnostics. *Living Reviews in Solar Physics* 2018, 15, 5. doi:10.1007/s41116-018-0015-3.
- Badnell, N.R.; Del Zanna, G.; Fernández-Menchero, L.; Giunta, A.S.; Liang, G.Y.; Mason, H.E.; Storey, P.J. Atomic processes for astrophysical plasmas. *Journal of Physics B Atomic Molecular Physics* 2016, 49, 094001. doi:10.1088/0953-4075/49/9/094001.
- 9. Del Zanna, G.; Dere, K.P.; Young, P.R.; Landi, E.; Mason, H.E. CHIANTI An atomic database for emission lines. Version 8. *A&A* 2015, *582*, A56. doi:10.1051/0004-6361/201526827.
- 10. Del Zanna, G.; Dere, K.P.; Young, P.R.; Landi, E. CHIANTI—An Atomic Database for Emission Lines. XVI. Version 10, Further Extensions. *ApJ* **2021**, *909*, 38. doi:10.3847/1538-4357/abd8ce.
- 11. Ljepojevic, N.N.; Burgess, A. Calculation of the electron velocity distribution function in a plasma slab with large temperature and density gradients. *Proceedings of the Royal Society of London Series A* **1990**, 428, 71–111. doi:10.1098/rspa.1990.0026.
- Dudík, J.; Dzifčáková, E.; Meyer-Vernet, N.; Del Zanna, G.; Young, P.R.; Giunta, A.; Sylwester, B.; Sylwester, J.; Oka, M.; Mason, H.E. Nonequilibrium Processes in the Solar Corona, Transition Region, Flares, and Solar Wind (Invited Review). *Sol. Phys.* 2017, 292, 100. doi:10.1007/s11207-017-1125-0.
- Lörinčík, J.; Dudík, J.; Del Zanna, G.; Dzifčáková, E.; Mason, H.E. Plasma Diagnostics from Active Region and Quiet-Sun Spectra Observed by Hinode/EIS: Quantifying the Departures from a Maxwellian Distribution. *ApJ* 2020, *893*, 34. doi:10.3847/1538-4357/ab8010.
- 14. Del Zanna, G.; Polito, V.; Dudík, J.; Testa, P.; Mason, H.E.; Dzifčáková, E. Diagnostics of Non-Maxwellian Electron Distributions in Solar Active Regions from Fe XII Lines Observed by the Hinode Extreme Ultraviolet Imaging Spectrometer and Interface Region Imaging Spectrograph. *ApJ* **2022**, *930*, 61. doi:10.3847/1538-4357/ac6174.
- Nicholls, D.C.; Dopita, M.A.; Sutherland, R.S. Resolving the Electron Temperature Discrepancies in H II Regions and Planetary Nebulae: κ-distributed Electrons. *ApJ* 2012, 752, 148. doi:10.1088/0004-637X/752/2/148.
- 16. Storey, P.J.; Sochi, T. Effective collision strengths for excitation and de-excitation of nebular [O III] optical and infrared lines with κ distributed electron energies. *MNRAS* **2015**, 449, 2974–2979. doi:10.1093/mnras/stv484.
- Griffin, D.C.; Badnell, N.R.; Pindzola, M.S. *R*-matrix electron-impact excitation cross sections in intermediate coupling: an MQDT transformation approach. *Journal of Physics B Atomic Molecular Physics* 1998, *31*, 3713–3727.
- 18. Berrington, K.A.; Eissner, W.B.; Norrington, P.H. RMATRX1: Belfast atomic R-matrix codes. *Computer Physics Communications* **1995**, *92*, 290–420.
- 19. Zatsarinny, O. BSR: B-spline atomic R-matrix codes. *Computer Physics Communications* **2006**, 174, 273–356. doi:10.1016/j.cpc.2005.10.006.
- 20. Norrington, P.H.; Grant, I.P. Electron scattering from Ne II using the relativistic R-matrix method. *Journal* of *Physics B Atomic Molecular Physics* **1981**, *14*, L261–L267. doi:10.1088/0022-3700/14/7/006.
- Fernández-Menchero, L.; Zatsarinny, O.; Bartschat, K. Electron impact excitation of N³⁺ using the B-spline R-matrix method: importance of the target structure description and the size of the close-coupling expansion. *Journal of Physics B Atomic Molecular Physics* 2017, *50*, 065203. doi:10.1088/1361-6455/aa5fc4.
- 22. Del Zanna, G.; Fernández-Menchero, L.; Badnell, N.R. Uncertainties on atomic data. A case study: N IV. *MNRAS* **2019**, *484*, 4754–4759. doi:10.1093/mnras/stz206.
- 23. Burgess, A.; Chidichimo, M.C.; Tully, J.A. High-energy Born collision strengths for optically forbidden transitions . *Journal of Physics B Atomic Molecular Physics* **1997**, *30*, 33–57.
- Chidichimo, M.C.; Badnell, N.R.; Tully, J.A. Atomic data from the IRON Project. LII. Electron excitation of Ni⁺²⁴. A&A 2003, 401, 1177–1183.
- 25. Burgess, A.; Tully, J.A. On the Analysis of Collision Strengths and Rate Coefficients. *A&A* 1992, 254, 436–+.
- 26. Whiteford, A.D.; Badnell, N.R.; Ballance, C.P.; O'Mullane, M.G.; Summers, H.P.; Thomas, A.L. A radiation-damped R-matrix approach to the electron-impact excitation of helium-like ions for diagnostic

application to fusion and astrophysical plasmas. *Journal of Physics B Atomic Molecular Physics* 2001, 34, 3179–3191. doi:10.1088/0953-4075/34/15/320.

- 27. Mao, J.; Del Zanna, G.; Gu, L.; Zhang, C.Y.; Badnell, N.R. R-matrix Electron-impact Excitation Data for the H- and He-like Ions with Z = 6-30. *ApJS* **2022**, *263*, 35. doi:10.3847/1538-4365/ac9c57.
- Gorczyca, T.W.; Badnell, N.R. LETTER TO THE EDITOR: Radiation damping in highly charged ions: an R-matrix approach. *Journal of Physics B Atomic Molecular Physics* 1996, 29, L283–L290. doi:10.1088/0953-4075/29/7/007.
- 29. Griffin, D.C.; Ballance, C.P. Relativistic radiatively damped R-matrix calculations of the electron-impact excitation of helium-like iron and krypton. *Journal of Physics B Atomic Molecular Physics* **2009**, *42*, 235201. doi:10.1088/0953-4075/42/23/235201.
- 30. Fernández-Menchero, L.; Del Zanna, G.; Badnell, N.R. Scaling of collision strengths for highly-excited states of ions of the H- and He-like sequences. *A&A* **2016**, *592*, A135. doi:10.1051/0004-6361/201628484.
- 31. Liang, G.Y.; Badnell, N.R. R-matrix electron-impact excitation data for the Li-like iso-electronic sequence including Auger and radiation damping. *A&A* **2011**, *528*, A69. doi:10.1051/0004-6361/201016417.
- 32. Del Zanna, G.; Dere, K.P.; Young, P.R.; Landi, E.; Mason, H.E. CHIANTI An atomic database for emission lines. Version 8. *A&A* 2015, *582*, A56. doi:10.1051/0004-6361/201526827.
- 33. Del Zanna, G.; Rozum, I.; Badnell, N. Electron-impact excitation of Be-like Mg. *A&A* **2008**, *487*, 1203–1208. doi:10.1051/0004-6361:200809998.
- 34. Chidichimo, M.C.; Del Zanna, G.; Mason, H.E.; et al.. Atomic Data from the IRON Project LVI. Electron excitation of Be-like Fe XXIII. *A&A* **2005**, *430*, 331.
- 35. Fernández-Menchero, L.; Del Zanna, G.; Badnell, N.R. R-matrix electron-impact excitation data for the Be-like iso-electronic sequence. *A&A* **2014**, *566*, A104. doi:10.1051/0004-6361/201423864.
- 36. Liang, G.Y.; Badnell, N.R.; Zhao, G. R-matrix electron-impact excitation data for the B-like iso-electronic sequence. *A&A* **2012**, 547, A87. doi:10.1051/0004-6361/201220277.
- Badnell, N.R.; Griffin, D.C.; Mitnik, D.M. Electron-impact excitation of Fe²¹⁺, including n = 4 levels. *Journal of Physics B Atomic Molecular Physics* 2001, 34, 5071–5085.
- 38. Fernández-Menchero, L.; Giunta, A.S.; Del Zanna, G.; Badnell, N.R. Importance of the completeness of the configuration interaction and close coupling expansions in R-matrix calculations for highly charged ions: electron-impact excitation of Fe²⁰⁺. *Journal of Physics B Atomic Molecular Physics* 2016, 49, 085203. doi:10.1088/0953-4075/49/8/085203.
- 39. Mao, J.; Badnell, N.R.; Del Zanna, G. R-matrix electron-impact excitation data for the C-like iso-electronic sequence. *A&A* **2020**, *634*, A7. doi:10.1051/0004-6361/201936931.
- 40. Witthoeft, M.C.; Whiteford, A.D.; Badnell, N.R. R-matrix electron-impact excitation calculations along the F-like iso-electronic sequence. *Journal of Physics B Atomic Molecular Physics* **2007**, *40*, 2969–2993. doi:10.1088/0953-4075/40/15/001.
- 41. Mao, J.; Badnell, N.R.; Del Zanna, G. R-matrix electron-impact excitation data for the N-like iso-electronic sequence. *A&A* **2020**, *643*, A95. doi:10.1051/0004-6361/202039195.
- 42. Butler, K.; Badnell, N.R. Atomic data from the IRON project. LXVI. Electron impact excitation of Fe¹⁸⁺. *A&A* **2008**, *489*, 1369–1376. doi:10.1051/0004-6361:200810197.
- 43. Mao, J.; Badnell, N.R.; Del Zanna, G. R-matrix electron-impact excitation data for the O-like iso-electronic sequence. *A&A* **2021**, 653, A81. doi:10.1051/0004-6361/202141464.
- 44. Liang, G.Y.; Badnell, N.R. R-matrix electron-impact excitation data for the Ne-like iso-electronic sequence. *A&A* **2010**, *518*, A64. doi:10.1051/0004-6361/201014170.
- 45. Del Zanna, G. Benchmarking atomic data for astrophysics: Fe XVII X-ray lines. *A&A* 2011, 536, A59. doi:10.1051/0004-6361/201117287.
- Loch, S.D.; Pindzola, M.S.; Ballance, C.P.; Griffin, D.C. The effects of radiative cascades on the x-ray diagnostic lines of Fe¹⁶⁺. *Journal of Physics B Atomic Molecular Physics* 2006, 39, 85–104. doi:10.1088/0953-4075/39/1/009.
- 47. Liang, G.Y.; Whiteford, A.D.; Badnell, N.R. R-matrix electron-impact excitation data for the Na-like iso-electronic sequence. *A&A* 2009, *500*, 1263–1269. doi:10.1051/0004-6361/200911866.
- Liang, G.Y.; Whiteford, A.D.; Badnell, N.R. R-matrix inner-shell electron-impact excitation of the Na-like iso-electronic sequence. *Journal of Physics B Atomic Molecular Physics* 2009, 42, 225002. doi:10.1088/0953-4075/42/22/225002.

49. Fernández-Menchero, L.; Del Zanna, G.; Badnell, N.R. R-matrix electron-impact excitation data for the Mg-like iso-electronic sequence. *A&A* **2014**, *572*, A115. doi:10.1051/0004-6361/201424849.