# Trusted Mamba Contrastive Network for Multi-View Clustering

Jian Zhu<sup>1,3,†</sup>, Xin Zou<sup>2,†</sup>, Lei Liu<sup>1,\*</sup>, Zhangmin Huang<sup>3</sup>, Ying Zhang<sup>3</sup>, Chang Tang<sup>2</sup>, Li-Rong Dai<sup>1</sup>

<sup>1</sup>University of Science and Technology of China, {liulei13, lrdai}@ustc.edu.cn

<sup>2</sup>China University of Geosciences, {zouxin, tangchang}@cug.edu.cn

<sup>3</sup>Zhejiang Lab, {qijian.zhu, zmhuang, yingzhang}@zhejianglab.com

Abstract-Multi-view clustering can partition data samples into their categories by learning a consensus representation in an unsupervised way and has received more and more attention in recent years. However, there is an untrusted fusion problem. The reasons for this problem are as follows: 1) The current methods ignore the presence of noise or redundant information in the view; 2) The similarity of contrastive learning comes from the same sample rather than the same cluster in deep multi-view clustering. It causes multi-view fusion in the wrong direction. This paper proposes a novel multi-view clustering network to address this problem, termed as Trusted Mamba Contrastive Network (TMCN). Specifically, we present a new Trusted Mamba Fusion Network (TMFN), which achieves a trusted fusion of multi-view data through a selective mechanism. Moreover, we align the fused representation and the view-specific representation using the Average-similarity Contrastive Learning (AsCL) module. AsCL increases the similarity of view presentation from the same cluster, not merely from the same sample. Extensive experiments show that the proposed method achieves state-of-the-art results in deep multi-view clustering tasks.

Index Terms-Multi-view clustering, Multi-view fusion

## I. INTRODUCTION

With the rapid growth of digitization, data is collected from various views. For instance, autonomous driving systems integrate data from multiple cameras to make decisions [1]. The term "multi-view data" refers to an object that is represented from multiple perspectives [2]. Multi-view clustering (MVC) [3]–[6] seeks to fuse these diverse views to identify meaningful groupings unsupervised, making it crucial to data mining [7]–[10]. However, this remains a challenging problem.

In natural language processing tasks, deep learning has demonstrated outstanding effectiveness in data representation [11]–[17]. Similarly, deep clustering has also seen significant advancements [18]–[23]. These methods leverage a viewspecific encoder network to generate effective embeddings, which are then combined from all views for deep clustering. To mitigate the impact of view-specific information on clustering, several alignment networks have been proposed. For instance, some approaches utilize KL divergence to align the label or representation distributions across multiple views [24]. However, the fact that different views of a sample may belong to different categories presents a significant challenge to deep clustering. To address this, certain methods employ contrastive learning to align representations from various views.

Even though these methods have made substantial progress in addressing the MVC challenge, the issue of untrusted fusion persists. This problem arises for several reasons: 1) A view or multiple views of a sample may contain excessive noise or redundant data. Generating a reliable representation from multiple views is challenging because nearly all deep MVC methods (e.g., CoMVC [22], DSIMVC [25], DIMVC [26]) rely on simple fusion techniques, such as weighted-sum fusion or concatenation of all views. 2) At the sample level, alignment methods based on contrastive learning (e.g., MFLVC [23], DSIMVC [25]) typically differentiate between positive and negative pairs. However, this approach may conflict with the clustering objective, which requires that representations within the same cluster be similar. The contrastive learning loss can cause the fused representation to drift in the wrong direction, leading to untrusted fusion. These factors ultimately reduce the performance of multi-view clustering.

We propose a Trusted Mamba Contrastive Network (TMCN) for clustering to address the aforementioned issues. Inspired by the outstanding features of the Mamba network [27], TMCN leverages a selection mechanism to learn trusted representations from multi-view data. Additionally, to overcome clustering challenges, we enhance the similarity of view representations from the same cluster in contrastive learning, rather than focusing solely on the same sample. To achieve trusted fusion, we first use an autoencoder model to obtain view-specific representations that effectively reconstruct the original data. We then introduce a Trusted Mamba Fusion Network (TMFN) to perform reliable fusion of the multiview data. Finally, we propose Average-similarity Contrastive Learning (AsCL) to enhance the similarity of view representations within the same cluster, rather than limiting it to the same sample. Our main contributions are summarized as follows:

- We propose TMFN for deep multi-view clustering, which implements multi-view trusted fusion through the filtration capabilities of the Mamba selection mechanism. To the best of our knowledge, we are the first to utilize the selection mechanism for multi-view trusted fusion.
- Moreover, we introduce AsCL scheme to enhance intracluster view-specific representation similarity, in contrast to previous approaches that treat different views of an instance as positive samples, to facilitate trusted fusion.
- Experimental results demonstrate that our proposed

<sup>†</sup> Contributed equally to this work.

<sup>\*</sup> Corresponding author.

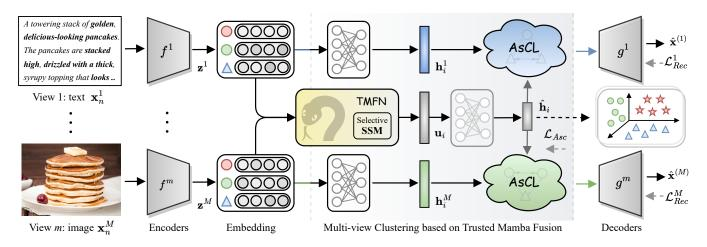


Fig. 1. Overall Framework of TMCN. The framework consists of TMFN and AsCL. TMFN segments the one-dimensional feature vector of each view into sequence vectors, followed by a trusted fusion of multi-view features via a selective mechanism of the Mamba network. In contrast, AsCL is introduced to enhance the similarity of view representations within the same cluster, rather than merely focusing on the similarity at the individual sample level. It further improves the trusted fusion of multi-view data.

TMCN achieves state-of-the-art performance in deep multi-view clustering tasks on various datasets.

## II. THE PROPOSED METHODOLOGY

We propose an innovative TMCN, which aims to solve untrusted fusion of multi-view data. The proposed TMCN is shown in Fig. 1. It mainly consists of three components: 1) Multi-view Data Reconstruction, 2) Trusted Mamba Fusion Network, and 3) Average-similarity Contrastive Learning. The multi-view data, which includes N samples with M views, is denoted as  $\{\mathbf{X}^m = \{x_1^m; ...; x_N^m\} \in \mathbb{R}^{N \times D_m}\}_{m=1}^M$ , where  $D_m$ is the feature dimension in the m-th view.

#### A. Multi-view Data Reconstruction

We use Autoencoder [28], [29] to extract individual view features. It has two parts: an encoder and a decoder. The encoder function is denoted by  $f^m$  for the *m*-th view. The encoder generates the low-dimensional embedding as follows:

$$z_i^m = f^m\left(x_i^m\right),\tag{1}$$

where  $z_i^m \in \mathbb{R}^{d_m}$  is the embedding of the *i*-th sample from the *m*-th view  $x_i^m$ .  $d_m$  is the dimension of the feature.

Using the data representation  $z_i^m$ , the decoder reconstructs the sample. Let  $g^m$  denote the decoder function. In the decoder component,  $z_i^m$  is decoded to provide the reconstructed sample  $\hat{x}_i^m$ :

$$\hat{x}_i^m = g^m \left( z_i^m \right). \tag{2}$$

Let  $\mathcal{L}_{Rec}$  represent the reconstruction loss, N denotes the number of samples. The following formula is used to calculate the reconstruction loss

$$\mathcal{L}_{\text{Rec}} = \sum_{m=1}^{M} \left\| X^m - \hat{X}^m \right\|_2^2$$
  
=  $\sum_{m=1}^{M} \sum_{i=1}^{N} \|x_i^m - g^m(z_i^m)\|_2^2.$  (3)

## B. Trusted Mamba Fusion Network

We propose TMFN to implement the trusted fusion of multiview data. It consists of three modules: Fine-grained Network, Mamba Network, and Convert Network.

**Fine-grained Network.** We first transform the onedimensional feature vector of each view-specific sample into a detailed sequence vector, as follows:

$$e_i^m = rea^1(z_i^m), e_i^m \in \mathbb{R}^{l \times d},\tag{4}$$

where l represents the length of the sequence vector, and d represents the dimension of the sequence vector. rea is the operation of fine-grained segmentation of sequences. The sequence vectors of each view will be concatenated together to form a global sequence vector as follows:

$$e_i = cat(e_i^1, e_i^2 \dots, e_i^M), e_i \in \mathbb{R}^{Ml \times d}.$$
(5)

**Mamba Network.** We employ Mamba's selection mechanism for the trusted fusion of multi-view data. The network consists of two distinct branches as follows:

$$p_i = mlp^1(e_i), \quad q_i = mlp^2(e_i) \quad (p_i, q_i \in \mathbb{R}^{Ml \times d'}), \quad (6)$$

where mlp represents multi-layer perceptron networks. Here, we use MLP to upscale the original sequence vector  $e_i$ . d' represents the dimension of the sequence vector after expansion  $(d' = d * \alpha)$ .  $\alpha$  represents the coefficient of expansion.

$$p'_{i} = rea^{3}(conv1d(rea^{2}(p_{i}))), p'_{i} \in \mathbb{R}^{d \times Ml}, \qquad (7)$$

where conv1d denotes a one-dimensional convolutional neural network. The selection mechanism is formulated as follows:

$$h_{k} = \overline{\mathbf{A}}h_{k-1} + \overline{\mathbf{B}}p_{i,k}^{\prime},$$
  

$$p_{i,k}^{\diamond} = \mathbf{C}h_{k} + \mathbf{D}p_{i,k}^{\prime\prime}.$$
(8)

where  $p_i^{''} = silu(p_i')$ , silu represents a gating activation function,  $\overline{\mathbf{A}}$ ,  $\overline{\mathbf{B}}$ ,  $\mathbf{C}$ , and  $\mathbf{D}$  are discretized parameters of Selective State Space Model. The selective mechanism is

achieved by designing  $\overline{\mathbf{B}}$  and  $\mathbf{C}$  matrices related to the input  $p_{i,k}^{''}$ . This is essentially a gating mechanism that filters redundant information, thereby attaining trusted fusion. The gating mechanism can effectively solve the problems of noise and redundant information in multi-view fusion as follows:

$$a_{i} = p_{i}^{\diamond} * silu(q_{i}), a_{i} \in \mathbb{R}^{Ml \times d'}, \qquad (9)$$

where \* represents the dot product, which multiplies the corresponding elements of the matrices of two branches. Then, we reduce the dimensionality of  $a_i$  by  $a'_i = mlp^3(a_i)$ .

**Convert Network.** Further, we employ a convert network to transform a fused sequence vector into a one-dimensional feature vector, as follows:

$$u_i = rea^4(a'_i), u_i \in \mathbb{R}^{Mld}.$$
 (10)

## C. Average-similarity Contrastive Learning

This paper develops AsCL to solve the conflict problem in Contrastive Learning of deep multi-view clustering. We first calculate the similarity matrix of individual views for all samples as follows:

$$S_{ij}^m = \cos\left(z_i^m, z_j^m\right),\tag{11}$$

where cos is the function of cosine similarity. Then summing up the similarity matrices of all views and taking the average, we obtain

$$S_{ij} = \frac{1}{M} \sum_{m=1}^{M} S_{ij}^{m}.$$
 (12)

AsCL unifies the dimensions of each view feature and the fused feature as follows:

$$\hat{h}_i = m l p^4(a_i''),$$
 (13)

where the dimensionality of  $a_i^{''}$  is reduced by the mlp network. We use the mlp network to reduce dimensionality on each view feature  $z_i^m$  in the same way,

$$h_i^m = m l p^{5,m}(z_i^m). (14)$$

The cosine distance is also utilized to calculate the similarity between fused presentation  $\hat{h}_i$  and view-specific presentation  $h_i^m$ :

$$C\left(\hat{h}_{i}, h_{i}^{m}\right) = \cos(\hat{h}_{i}, h_{i}^{m}).$$
(15)

The loss of Average-similarity Contrastive Learning is determined by the following:

$$\mathcal{L}_{Asc} = -\frac{1}{2N} \sum_{i=1}^{N} \sum_{m=1}^{M} \log \frac{e^{C(\hat{h}_{i}, h_{i}^{m})/\tau}}{\sum_{j=1}^{N} e^{(1-S_{ij}) C(\hat{h}_{i}, h_{j}^{m})/\tau} - e^{1/\tau}},$$
(16)

where  $\tau$  represents the temperature coefficient. In Eq. (12),  $S_{ij}$  is calculated. The C  $(\hat{h}_i, h_j^m)$  in this equation increases with decreased  $S_{ij}$  value. Stated differently, when the structural relationship  $S_{ij}$  between the *i*-th and *j*-th samples is low (i.e., they do not belong to the same cluster), their corresponding representations are inconsistent. Conversely, if the relationship is strong (indicating they are from the same cluster), their

TABLE I Description of the multi-view datasets.

Datasets	Samples	Views	Clusters	View dimensions
Hdigit	10000	2	10	[784, 256]
Cifar100	50000	3	100	[512,2048, 1024]
Prokaryotic	551	3	4	[438, 3, 393]
Wiki	2866	2	10	[128, 10]

associated representations are consistent, leading to improved clustering results. The total loss is calculated as follows:

$$\mathcal{L} = \mathcal{L}_{\text{Rec}} + \lambda \mathcal{L}_{\text{Asc}}.$$
 (17)

#### D. Clustering module

To achieve the clustering results for all samples, we use the k-means algorithm for the clustering module [30]–[32]. In particular, the factorization of the learned fused representation  $\widehat{\mathbf{H}}$  is as follows:

$$\min_{\mathbf{U},\mathbf{V}} \|\widehat{\mathbf{H}} - \mathbf{U}\mathbf{V}\|^2, \widehat{\mathbf{H}} = \{\widehat{h}_1, ..., \widehat{h}_N\},$$
(18)  
s.t.  $\mathbf{U}\mathbf{1} = \mathbf{1}, \mathbf{U} \ge \mathbf{0},$ 

where  $\mathbf{U} \in \mathbb{R}^{N \times k}$  is matrix of cluster indicators;  $\mathbf{V} \in \mathbb{R}^{k \times d''}$  serves as the clustering center matrix.

## **III. EXPERIMENTS**

## A. Experimental Settings

We evaluate the proposed TMCN on four public multi-view datasets with different scales (see Table I). For the evaluation metrics, three metrics, including accuracy (ACC), normalized mutual information (NMI), and Purity (PUR).

**Compared methods.** To evaluate the effectiveness of the proposed method, we compare the TMCN with Five stateof-the-art clustering methods, which are all deep methods (including DEMVC [21], SiMVC [22], CoMVC [22], MFLVC [23] and GCFAggMVC [30]).

## B. Experimental comparative results

The comparative results with five methods by three evaluation metrics (ACC, NMI, PUR) on four benchmark datasets are presented as Table II. The results show that the proposed TMCN is overall better than all the compared multiview clustering methods by a large margin. Specifically, we obtain the following observations: We compare five deep multi-view clustering methods (DEMVC, SiMVC, CoMVC, MFLVC, and GCFAggMVC) with the proposed method. On the Cifar100 dataset, our method outperforms the second-best method CoMVC by 32 percentage points in ACC. Similarly, on Prokaryotic, our proposed method performs better than the DEMVC method by 11 percentage points in terms of ACC metrics. Our proposed method also outperforms the baseline methods significantly in both NMI and PUR metrics. The main reasons for these superior results come from two aspects: the TMFN module and the AsCL module.

 TABLE II

 Clustering result comparison for different datasets. The best results are bolded, and the second-best results are underlined.

Datasets		Hdigit			Cifar100		1	Prokaryoti	c		Wiki	
Metrics	ACC	NMI	PUR	ACC	NMI	PUR	ACC	NMI	PUR	ACC	NMI	PUR
DEMVC [21]	0.3738	0.3255	0.4816	0.5048	0.8343	0.5177	0.5245	0.3079	0.6969	0.2544	0.2409	0.3126
SiMVC [22]	0.7854	0.6705	0.7854	0.5795	0.9225	0.5869	0.5009	0.1945	0.6098	0.2174	0.0703	0.2216
CoMVC [22]	0.9032	0.8713	0.9032	0.6569	<u>0.9345</u>	<u>0.6570</u>	0.4138	0.1883	0.6697	0.2694	0.2624	0.2903
MFLVC [23]	0.9257	0.8396	0.9257	0.1342	0.0070	0.1364	0.4301	0.2216	0.5989	0.3838	0.2961	0.2165
GCFAggMVC [30]	0.9730	0.9274	<u>0.9730</u>	0.4370	0.7718	0.4783	0.4701	0.1708	0.5771	0.1284	0.0058	0.1574
TMCN (Ours)	0.9756	0.9341	0.9756	0.9853	0.9973	0.9897	0.6715	0.4076	0.8094	0.5691	0.5529	0.6354

## C. Ablation Study

We conducted an ablation study to evaluate each component of the proposed model.

TABLE III Ablation study on diverse datasets.

Datasets	Method	ACC	NMI	PUR
Hdigit	No-TMFN	0.9432	0.8985	0.9432
	No-AsCL	0.8764	0.7585	0.8764
	TMCN	0.9756	0.9341	0.9756
Cifar100	No-TMFN	0.9010	0.9811	0.9292
	No-AsCL	0.9582	0.9921	0.9695
	TMCN	0.9853	0.9973	0.9897
Prokaryotic	No-TMFN	0.5771	0.3934	0.7915
	No-AsCL	0.6134	0.3544	0.7623
	TMCN	0.6715	0.4076	0.8094
Wikipedia	No-TMFN	0.5049	0.5021	0.5666
	No-AsCL	0.5478	0.5354	0.6151
	TMCN	0.5691	0.5529	0.6354

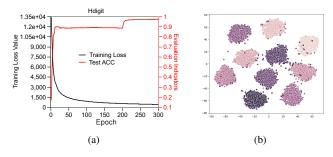


Fig. 2. The convergence analysis and visualization analysis on Hdigit.

Effectiveness of TMFN module. The fused representation is set to Z, which is the concatenation of all view-specific representations. The network is represented as "No-TMFN". Table III illustrates that, in the ACC term, the results of No-TMFN are 3.24, 8.43, 9.44, and 6.42 percent less than those of our method. The concatenated representation Z is not conducive to clustering since it contains much noise information. The TMFN thoroughly explores the selective mechanism of the Mamba network, effectively mitigating the disruptive effects of noise and redundancy across diverse views. The results demonstrate that the TMFN module significantly improves multi-view clustering performance.

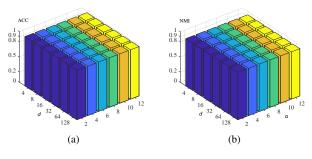


Fig. 3. The parameter analysis on Hdigit.

**Validity of AsCL module.** According to Table III, the results of No-AsCL are lower than those of the TMCN method by 9.92, 2.71, 5.81, and 2.13 percent in ACC term. Our fused representation of multiple views is improved by the similarity of view presentation from the same cluster, rather than simply the same sample. AsCL can effectively alleviate the conflict of samples of the same cluster in contrastive learning. Therefore, it enhances the performance of deep multi-view clustering.

## D. Convergence, Visualization, and Parameter Analysis.

To verify the convergence, we plot the objective values and evaluation metric values through iterations in Figure 2. It can be observed that the objective value monotonically decreases until convergence. The value of ACC first increases gradually with iteration and then fluctuates in a narrow range. These results all confirm the convergence of TMCN. In addition, to further verify the effectiveness of the proposed TMCN, we visualize fused representations after convergence by the t-SNE method [33] in Figure 2. Figure 3 shows the clustering results of the proposed TMCN are insensitive to both d and  $\alpha$  in the range 4 to 128, and the range 2 to 12, respectively.

## **IV. CONCLUSION AND FUTURE WORK**

This study introduces the TMCN framework, designed to facilitate trusted fusion for multi-view clustering. The TMFN module, which leverages the selective mechanism of the Mamba network, is proposed for the multi-view trusted fusion. Additionally, AsCL module is crafted to rectify the inconsistency in the representation space among samples within clusters, further enhancing trusted fusion. Experimental results conclusively demonstrate the exceptional performance of TMCN over state-of-the-art methods in clustering tasks.

## REFERENCES

- L. Chen, P. Wu, K. Chitta, B. Jaeger, A. Geiger, and H. Li, "End-to-end autonomous driving: Challenges and frontiers," *IEEE Transactions on Pattern Analysis and Machine Intelligence*, 2024.
- [2] X. Zou, C. Tang, X. Zheng, Z. Li, X. He, S. An, and X. Liu, "Dpnet: Dynamic poly-attention network for trustworthy multi-modal classification," in *Proceedings of the 31st ACM International Conference* on Multimedia, 2023, pp. 3550–3559.
- [3] G. Chao, S. Sun, and J. Bi, "A survey on multiview clustering," *IEEE transactions on artificial intelligence*, vol. 2, no. 2, pp. 146–168, 2021.
- [4] X. Zou, C. Tang, X. Zheng, K. Sun, W. Zhang, and D. Ding, "Inclusivity induced adaptive graph learning for multi-view clustering," *Knowledge-Based Systems*, vol. 267, p. 110424, 2023.
- [5] Y. Xiao, D. Yang, J. Li, X. Zou, H. Zhou, and C. Tang, "Dual alignment feature embedding network for multi-omics data clustering," *Knowledge-Based Systems*, p. 112774, 2024.
- [6] W. Yang, M. Wang, C. Tang, X. Zheng, X. Liu, and K. He, "Trustworthy multi-view clustering via alternating generative adversarial representation learning and fusion," *Information Fusion*, vol. 107, p. 102323, 2024.
- [7] Y. Dang, M. Gao, Y. Yan, X. Zou, Y. Gu, A. Liu, and X. Hu, "Exploring response uncertainty in mllms: An empirical evaluation under misleading scenarios," arXiv preprint arXiv:2411.02708, 2024.
- [8] X. He, C. Tang, X. Zou, and W. Zhang, "Multispectral object detection via cross-modal conflict-aware learning," in *Proceedings of the 31st* ACM International Conference on Multimedia, 2023, pp. 1465–1474.
- [9] K. Xu, M. Wang, X. Zou, J. Liu, A. Wei, J. Chen, and C. Tang, "Hstrans: Homogeneous substructures transformer for predicting frequencies of drug-side effects," *Neural Networks*, vol. 181, p. 106779, 2025.
- [10] X. Zou, X. He, X. Zheng, W. Zhang, J. Chen, and C. Tang, "Dai-net: Dual adaptive interaction network for coordinated medication recommendation," *IEEE Journal of Biomedical and Health Informatics*, 2024.
- [11] X. Zou, C. Tang, W. Zhang, K. Sun, and L. Jiang, "Hierarchical attention learning for multimodal classification," in 2023 IEEE International Conference on Multimedia and Expo (ICME). IEEE, 2023, pp. 936– 941.
- [12] J. Zhu, X. Ruan, Y. Cheng, Z. Huang, Y. Cui, and L. Zeng, "Deep metric multi-view hashing for multimedia retrieval," in 2023 IEEE International Conference on Multimedia and Expo (ICME), 2023, pp. 1955–1960.
- [13] J. Zhu, P. Hu, B. Li, and Y. Zhou, "Fast metric multi-view hashing for multimedia retrieval," *Information Fusion*, vol. 103, p. 102130, 2024.
- [14] J. Zhu, Y. Cui, Z. Huang, X. Li, L. Liu, L. Zeng, and L.-R. Dai, "Adaptive confidence multi-view hashing for multimedia retrieval," in ICASSP 2024 - 2024 IEEE International Conference on Acoustics, Speech and Signal Processing (ICASSP), 2024, pp. 7900–7904.
- [15] J. Zhu, W. Cheng, Y. Cui, C. Tang, Y. Dai, Y. Li, and L. Zeng, "Central similarity multi-view hashing for multimedia retrieval," in *Web and Big Data*. Springer Nature Singapore, 2024, pp. 486–500.
- [16] X. Zou, Y. Wang, Y. Yan, S. Huang, K. Zheng, J. Chen, C. Tang, and X. Hu, "Look twice before you answer: Memory-space visual retracing for hallucination mitigation in multimodal large language models," *arXiv* preprint arXiv:2410.03577, 2024.

- [17] J. Zhu, Z. Huang, L. Liu, C. Tang, and L.-R. Dai, "Boosted curriculum multi-view hashing for multimedia retrieval," *IEEE Signal Processing Letters*, vol. 31, pp. 2065–2069, 2024.
  [18] G. Du, L. Zhou, Y. Yang, K. Lü, and L. Wang, "Deep multiple auto-
- [18] G. Du, L. Zhou, Y. Yang, K. Lü, and L. Wang, "Deep multiple autoencoder-based multi-view clustering," *Data Science and Engineering*, vol. 6, no. 3, pp. 323–338, 2021.
- [19] M. Abavisani and V. M. Patel, "Deep multimodal subspace clustering networks," *IEEE Journal of Selected Topics in Signal Processing*, vol. 12, no. 6, pp. 1601–1614, 2018.
- [20] R. Zhou and Y.-D. Shen, "End-to-end adversarial-attention network for multi-modal clustering," in *Proceedings of the IEEE/CVF conference on computer vision and pattern recognition*, 2020, pp. 14619–14628.
- [21] J. Xu, Y. Ren, G. Li, L. Pan, C. Zhu, and Z. Xu, "Deep embedded multiview clustering with collaborative training," *Information Sciences*, vol. 573, pp. 279–290, 2021.
- [22] D. J. Trosten, S. Lokse, R. Jenssen, and M. Kampffmeyer, "Reconsidering representation alignment for multi-view clustering," in *Proceedings* of the IEEE/CVF Conference on Computer Vision and Pattern Recognition, 2021, pp. 1255–1265.
- [23] J. Xu, H. Tang, Y. Ren, L. Peng, X. Zhu, and L. He, "Multi-level feature learning for contrastive multi-view clustering," in *Proceedings of the IEEE/CVF Conference on Computer Vision and Pattern Recognition*, 2022, pp. 16051–16060.
- [24] J. R. Hershey and P. A. Olsen, "Approximating the kullback leibler divergence between gaussian mixture models," in 2007 IEEE International Conference on Acoustics, Speech and Signal Processing-ICASSP'07, vol. 4. IEEE, 2007, pp. IV–317.
- [25] H. Tang and Y. Liu, "Deep safe incomplete multi-view clustering: Theorem and algorithm," in *Proceedings of the 39th International Conference on Machine Learning*, 2022, pp. 162:21 090–21 110.
- [26] J. Xu, C. Li, Y. Ren, L. Peng, Y. Mo, X. Shi, and X. Zhu, "Deep incomplete multi-view clustering via mining cluster complementarity," in *Thirty-Six AAAI conference on artificial intelligence*, 2022, pp. 8761– 8769.
- [27] A. Gu and T. Dao, "Mamba: Linear-time sequence modeling with selective state spaces," *CoRR*, vol. abs/2312.00752, 2023.
- [28] J. Song, H. Zhang, X. Li, L. Gao, M. Wang, and R. Hong, "Selfsupervised video hashing with hierarchical binary auto-encoder," *IEEE Transactions on Image Processing*, vol. 27, no. 7, pp. 3210–3221, 2018.
- [29] G. E. Hinton and R. R. Salakhutdinov, "Reducing the dimensionality of data with neural networks," *science*, vol. 313, no. 5786, pp. 504–507, 2006.
- [30] W. Yan, Y. Zhang, C. Lv, C. Tang, G. Yue, L. Liao, and W. Lin, "Gcfagg: Global and cross-view feature aggregation for multi-view clustering," in *Proceedings of the IEEE/CVF Conference on Computer Vision and Pattern Recognition (CVPR)*, June 2023, pp. 19863–19872.
- [31] D. J. MacKay, D. J. Mac Kay et al., Information theory, inference and learning algorithms. Cambridge university press, 2003.
- [32] C. Bauckhage, "K-means clustering is matrix factorization," arXiv preprint arXiv:1512.07548, 2015.
- [33] L. Van der Maaten and G. Hinton, "Visualizing data using t-sne." Journal of machine learning research, vol. 9, no. 11, 2008.