# Adaptive Methods through the Lens of SDEs: Theoretical Insights on the Role of Noise

Enea Monzio Compagnoni<sup>1</sup>, Tianlin Liu<sup>1</sup>, Rustem Islamov<sup>1</sup>, Frank Norbert Proske<sup>2</sup>, Antonio Orvieto<sup>3,4,5</sup>, and Aurelien Lucchi<sup>1</sup>

<sup>1</sup>University of Basel, Switzerland <sup>2</sup>University of Oslo, Norway <sup>3</sup>Max Planck Institute for Intelligent Systems, Germany <sup>4</sup>ELLIS Institute Tübingen, Germany <sup>5</sup>Tübingen AI Center, Germany

#### Abstract

Despite the vast empirical evidence supporting the efficacy of adaptive optimization methods in deep learning, their theoretical understanding is far from complete. This work introduces novel SDEs for commonly used adaptive optimizers: SignSGD, RMSprop(W), and Adam(W). These SDEs offer a quantitatively accurate description of these optimizers and help illuminate an intricate relationship between adaptivity, gradient noise, and curvature. Our novel analysis of SignSGD highlights a noteworthy and precise contrast to SGD in terms of convergence speed, stationary distribution, and robustness to heavy-tail noise. We extend this analysis to AdamW and RMSpropW, for which we observe that the role of noise is much more complex. Crucially, we support our theoretical analysis with experimental evidence by verifying our insights: this includes numerically integrating our SDEs using Euler-Maruyama discretization on various neural network architectures such as MLPs, CNNs, ResNets, and Transformers. Our SDEs accurately track the behavior of the respective optimizers, especially when compared to previous SDEs derived for Adam and RMSprop. We believe our approach can provide valuable insights into best training practices and novel scaling rules.

# 1 Introduction

Adaptive optimizers lay the foundation for effective training of modern deep learning models. These methods are typically employed to optimize an objective function expressed as a sum of losses across N individual data points:  $\min_{x \in \mathbb{R}^d} [f(x) := \frac{1}{N} \sum_{i=1}^N f_i(x)]$ , where  $f, f_i : \mathbb{R}^d \to \mathbb{R}, i = 1, ..., N$ . Due to the practical difficulties of selecting the learning rate of stochastic gradient descent, adaptive methods have grown in popularity over the past decade. At a high level, these optimizers adjust the learning rate for each parameter based on the historical gradients. Popular optimizers that belong to this family are RMSprop [Tieleman and Hinton, 2012], Adam [Kingma and Ba, 2015], SignSGD [Bernstein et al., 2018], AdamW [Loshchilov and Hutter, 2019], and many other variants. SignSGD is often used for compressing gradients in distributed machine learning [Karimireddy et al., 2019a], but it also has gained popularity due to its connection to RMSprop and Adam [Balles and Hennig, 2018]. The latter algorithms have emerged as the standard methods for training modern large language models, partly because of enhancements in signal propagation [Noci et al., 2022].

Although adaptive methods are widely favored in practice, their theoretical foundations remain enigmatic. Recent research has illuminated some of their advantages: Zhang et al. [2020b] demonstrated how gradient clipping addresses heavy-tailed gradient noise, Pan and Li [2022] related the success of Adam over SGD to sharpness, and Yang et al. [2024] showed that adaptive methods are

more resilient to poor learning rate tuning than SGD. At the same time, many optimization studies focus on worst-case convergence rates: These rates (e.g., Défossez et al. [2022]) are valuable, yet they provide an incomplete depiction of algorithm behavior, showing no quantifiable advantage over standard SGD. One particular aspect still lacking clarity is the precise role of noise in the algorithm trajectory.

Our investigation aims to study how gradient noise influences the dynamics of adaptive optimizers and how it impacts their asymptotic behaviors in terms of expected loss and stationary distribution. In particular, we want to understand which algorithms are more resilient to high (possibly heavy-tailed) gradient noise levels. To do this, we rely on stochastic differential equations (SDEs) which have become popular in the literature to study the behavior of optimization algorithms [Li et al., 2017, Jastrzebski et al., 2018]. These continuous-time models unlock powerful tools from Itô calculus, enabling us to establish convergence bounds, determine stationary distributions, unveil implicit regularization, and elucidate the intricate interplay between landscape and noise. Notably, SDEs facilitate direct comparisons between optimizers by explicitly illustrating how each hyperparameter and certain landscape features influence their dynamics [Orvieto and Lucchi, 2019, Malladi et al., 2022, Compagnoni et al., 2024].

We begin by analyzing SignSGD, showing how the ratio between the gradient and the level of gradient noise affects its dynamics and elucidating the impact of noise at convergence. After examining the case where the gradient noise has an infinite variance, we extend our analysis to Adam and RMSprop with decoupled weight decay [Loshchilov and Hutter, 2019] – i.e. AdamW and RMSpropW: for both, we refine batch size scaling rules and compare the role of noise to SignSGD. Our analysis provides some theoretical grounding for the resilience of these adaptive methods to high noise levels. Importantly, we highlight that Adam and RMSprop are byproducts of our analysis and that our novel SDEs are derived under much weaker and more realistic assumptions than those in the literature [Malladi et al., 2022].

#### **Contributions.** We identify our key contributions as follows:

- 1. We derive the first SDE for SignSGD under very general assumptions: We show that SignSGD exhibits three different phases of the dynamics and characterize the loss behavior in these phases, including the stationary distribution and asymptotic loss value;
- 2. We prove that for SignSGD, noise inversely affects the convergence rate of both the loss and the iterates. Differently, it has a linear impact on the asymptotic expected loss and the asymptotic variance of the iterates. This is in contrast to SGD, where noise does not influence the convergence speed, but it has a quadratic effect on the loss and variance of the iterates. Finally, we show that, even if the noise has infinite variance, SignSGD is resilient: its performance is only marginally impacted. In the same conditions, SGD diverges;
- 3. We derive new, improved, SDEs for AdamW and RMSpropW and use them to (i) show a novel batch size scaling rule and (ii) inspect the stationary distribution and stationary loss value in convex quadratics. In particular, we dive into the properties of weight decay: while for vanilla Adam and RMSprop the effect of noise at convergence mimics SignSGD, something different happens in AdamW and RMSpropW Due to an intricate interaction between noise, curvature, and regularization, decoupled weight decay plays a crucial stabilization role at high noise levels near the minimizer;
- 4. We empirically verify every theoretical insight we derive. Importantly, we integrate our SDEs with Euler-Maruyama to confirm that our SDEs faithfully track their respective optimizers. We do so on an MLP, a CNN, a ResNet, and a Transformer. For RMSprop and Adam, our SDEs exhibit superior modeling power than the SDEs already in the literature. We emphasize that while our results rely on certain regularity assumptions for loss functions and gradient noise, their applicability extends beyond these. For example, we validate our novel scaling rule for AdamW on a Pythia-like 160M LLM [Biderman et al., 2023] trained on 2.5B tokens from the SlimPajama dataset [Soboleva et al., 2023].

# 2 Related work

SDE approximations and applications. [Li et al., 2017] introduced a formal theoretical framework aimed at deriving SDEs that effectively model the inherent stochastic nature of optimizers. Ever since, SDEs have found several applications in the field of machine learning, for instance in connection with stochastic optimal control to select the stepsize [Li et al., 2017, 2019] and batch size [Zhao et al., 2022], the derivation of convergence bounds and stationary distributions [Compagnoni et al., 2023, 2024], implicit regularization [Smith et al., 2021], and scaling rules [Jastrzebski et al., 2018]. Previous work by Malladi et al. [2022] has already made strides in deriving SDE models for RMSprop and Adam, albeit under certain restrictive assumptions. They establish a scaling rule which they assert remains valid throughout the entirety of the dynamics. Unfortunately, their derivation is based on the approach of Jastrzebski et al. [2018] which is problematic in the general case (See Appendix E for a detailed discussion). Additionally, we demonstrate that the SDEs derived in Malladi et al. [2022] are only accurate around minima, indicating that their scaling rule is not globally valid. [Zhou et al., 2020a] also claimed to have derived a Lévy SDE for Adam. Unfortunately, the quality of their SDE approximation does not come with theoretical guarantees: Their SDE has random coefficients, an approach which is theoretically sound in very limited settings [Kohatsu-Higa et al., 1997, Bishop and Del Moral, 2019. Xie et al. [2022] modeled AdamW with an SDE and used it to disentangle the effects of learning rate adaptivity and momentum on saddle-point escaping and flat minima selection: Unfortunately, their SDE is not derived within any formal framework and therefore does not come with formal approximation guarantees. Finally, Zhou et al. [2024] informally presented an SDE for (only) the parameters of AdamW: this is achieved under strong assumptions and various approximations, some of which are hard to motivate formally.

Influence of noise on convergence. Several empirical papers demonstrate that adaptive algorithms adjust better to the noise during training. Specifically, [Zhang et al., 2020b] noticed a consistent gap in the performance of SGD and Adam on language models and connected that phenomenon with heavy-tailed noise distributions. [Pascanu et al., 2013] suggests using gradient clipping to deal with heavy tail noise, and consequently several follow-up works analyzed clipped SGD under heavy-tailed noise [Zhang et al., 2020a, Mai and Johansson, 2021, Puchkin et al., 2024]. Kunstner et al. [2024] present thorough numerical experiments illustrating that a significant contributor to heavy-tailed noise during language model training is class imbalance, where certain words occur much more frequently than others. They demonstrate that adaptive optimization methods such as Adam and SignSGD can better adapt to such class imbalances. However, the theoretical understanding of the influence of noise in the context of adaptive algorithms is much more limited. The first convergence results on Adam and RMSprop were derived under bounded stochastic gradients assumption [De et al., 2018, Zaheer et al., 2018, Chen et al., 2019, Défossez et al., 2022]. Later, this noise model was relaxed to weak growth condition [Zhang et al., 2022, Wang et al., 2022 and its coordinate-wise version [Hong and Lin, 2023, Wang et al., 2024] and sub-gaussian noise [Li et al., 2023a]. SignSGD and its momentum version Signum were originally studied as a method for compressed communication [Bernstein et al., 2018] under bounded variance assumption, but with a requirement of large batches. Several works provided counterexamples where SignSGD fails to converge if stochastic and full gradients are not correlated enough [Karimireddy et al., 2019b, Safaryan and Richtarik, 2021]. In the case of AdamW, [Zhou et al., 2022, 2024] provided convergence guarantees under restrictive assumptions such as bounded gradient and bounded noise. All aforementioned results only show that SignSGD, Adam, and RMSprop at least do not perform worse than vanilla SGD. None of them studied how noise affects the dynamics of the algorithm: In this work, we attempt to close this gap.

# 3 Formal statements & insights: the SDEs

This section provides the general formulations of the SDEs of SignSGD (Theorem 3.2) and AdamW (Theorem 3.12). Due to the technical nature of the analysis, we refer the reader to the appendix for the complete formal statements and proofs and only provide a sketch of the proof of key results.

**Assumptions and notation.** In this section, we collect most of the notation and assumptions used in the paper. All our analysis take place on a filtered probability space  $(\Omega, \mathcal{F}, \{\mathcal{F}_t\}_{t>0}, \mathbb{P})$ . The batches  $\gamma$  are of size  $B \geq 1$  and modeled as i.i.d. random variables uniformly distributed on  $\{1,\ldots,N\}$ . We assume that the stochastic gradient  $\nabla f_{\gamma}(x):=\frac{1}{B}\sum_{i\in\gamma}\nabla(f_i(x))$  can be decomposed as  $\nabla f(x) + Z(x)$ , where  $\nabla f(x)$  is the full gradient and Z(x) is the batch noise. We assume that  $\mathbb{E}[Z(x)] = 0$  and unless we study the cases where the gradient variance is unbounded, we write  $Cov(Z(x)) = \Sigma(x)$  (we omit the size of the batch  $\gamma$  unless relevant) s.t.  $\sqrt{\Sigma(x)}$  is bounded, Lipschitz, satisfies affine growth, and together with its derivatives, it grows at most polynomially fast (Definition 2.5 in Malladi et al. [2022]). Importantly, we assume that Z(x) has a bounded and smooth probability density function whose derivatives are all integrable: A common assumption in the literature is for Z(x) to be Gaussian [Ahn et al., 2012, Chen et al., 2014, Mandt et al., 2016, Stephan et al., 2017, Zhu et al., 2019b, Wu et al., 2020, Xie et al., 2021, while our assumption allows for heavy-tailed distributions such as the Student's t. Specifically, Li et al. [2017], Mertikopoulos and Staudigl [2018], Raginsky and Bouvrie [2012], Zhu et al. [2019a], Mandt et al. [2016], Ahn et al. [2012], Jastrzebski et al. [2018] use a Gaussian noise with constant covariance matrix to model batch noise. To derive the stationary distribution around an optimum, we approximate the loss function with a quadratic convex function  $f(x) = \frac{1}{2}x^{T}Hx$  as commonly done in the literature [Ge et al., 2015, Levy, 2016, Jin et al., 2017, Poggio et al., 2017, Mandt et al., 2017, Compagnoni et al., 2023. Finally,  $\eta > 0$ is the step size, the  $\beta$ s refer to momentum parameters,  $\theta > 0$  is the (decoupled) L<sup>2</sup>-regularization parameter,  $\epsilon > 0$  is a scalar used for numerical stability, and  $W_t$  indicates a Brownian motion.

The following definition formalizes the idea that an SDE can be a "good model" to describe an optimizer. It is drawn from the field of numerical analysis of SDEs (see Mil'shtein [1986]) and it quantifies the disparity between the discrete and the continuous processes.

**Definition 3.1** (Weak Approximation). A continuous-time stochastic process  $\{X_t\}_{t\in[0,T]}$  is an order  $\alpha$  weak approximation (or  $\alpha$ -order SDE) of a discrete stochastic process  $\{x_k\}_{k=0}^{\lfloor T/\eta\rfloor}$  if for every polynomial growth function g, there exists a positive constant C, independent of the stepsize  $\eta$ , such that  $\max_{k=0,\ldots,\lfloor T/\eta\rfloor} |\mathbb{E}g(x_k) - \mathbb{E}g(X_{k\eta})| \leq C\eta^{\alpha}$ .

## 3.1 SignSGD SDE

In this section, we derive an SDE model for SignSGD, which we believe to be a novel addition to the existing literature. This derivation will reveal the unique manner in which noise influences the dynamics of SignSGD. First, we recall the update equation of SignSGD:

$$x_{k+1} = x_k - \eta \operatorname{sign}\left(\nabla f_{\gamma_k}(x_k)\right). \tag{1}$$

The following theorem derives a formal continuous-time model for SignSGD.

**Theorem 3.2** (Informal Statement of Theorem C.16). Under sufficient regularity conditions, the solution of the following SDE is an order 1 weak approximation of the discrete update of SignSGD:

$$dX_t = -(1 - 2\mathbb{P}(\nabla f_{\gamma}(X_t) < 0))dt + \sqrt{\eta}\sqrt{\bar{\Sigma}(X_t)}dW_t,$$
(2)

where  $\bar{\Sigma}(x)$  is the noise covariance  $\bar{\Sigma}(x) = \mathbb{E}[\xi_{\gamma}(x)\xi_{\gamma}(x)^{\top}]$ , and  $\xi_{\gamma}(x) := \operatorname{sign}(\nabla f_{\gamma}(x)) - 1 + 2\mathbb{P}(\nabla f_{\gamma}(x) < 0)$  is the noise of  $\operatorname{sign}(\nabla f_{\gamma}(x))$ .

*Proof idea.* One needs to prove that the first and second moments of the increments of the discretization of the SDE match those of SignSGD up to an error of order  $\mathcal{O}(\eta)$  and  $\mathcal{O}(\eta^2)$ , respectively.

For didactic reasons, we next present a corollary of Theorem 3.2 that provides a more interpretable SDE. To do so, we model the batch noise with a Gaussian distribution with constant covariance matrix,<sup>2</sup> which is a common approach in the literature [Li et al., 2017, Mertikopoulos and Staudigl, 2018, Raginsky and Bouvrie, 2012, Zhu et al., 2019a, Mandt et al., 2016, Ahn et al., 2012, Jastrzebski et al., 2018]. Figure 1 shows the empirical validation of this model for various neural network classes: All details are presented in Appendix F.

<sup>&</sup>lt;sup>1</sup>See Jastrzebski et al. [2018] for the justification why this might be the case.

<sup>&</sup>lt;sup>2</sup>See Section C.5 for more realistic noise structures.

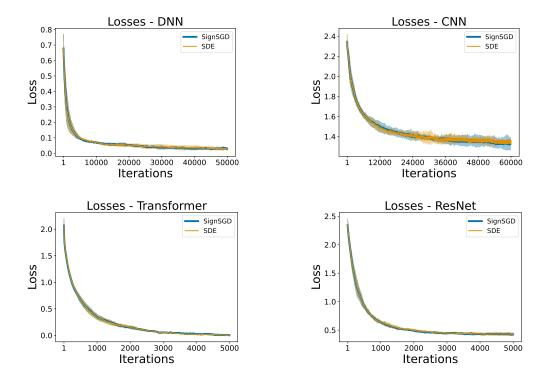


Figure 1: Comparison of SignSGD and its SDE in terms of f(x): Our SDE successfully tracks the dynamics of SignSGD on several architectures, datasets, and hyperparameters: DNN on the Breast Cancer dataset (Top-Left); CNN on MNIST (Top-Right); Transformer on MNIST (Bottom-Left); ResNet on CIFAR-10 (Bottom-Right).

Corollary 3.3 (Informal Statement of Corollary C.19). Under the assumptions of Theorem 3.2, and that the stochastic gradient is  $\nabla f_{\gamma}(x) = \nabla f(x) + Z$  such that  $Z \sim \mathcal{N}(0, \Sigma)$ ,  $\Sigma = \text{diag}(\sigma_1^2, \dots, \sigma_d^2)$ , the following SDE provides a 1 weak approximation of the discrete update of SignSGD

$$dX_t = -Erf\left(\frac{\Sigma^{-\frac{1}{2}}\nabla f(X_t)}{\sqrt{2}}\right)dt + \sqrt{\eta}\sqrt{I_d - \operatorname{diag}\left(Erf\left(\frac{\Sigma^{-\frac{1}{2}}\nabla f(X_t)}{\sqrt{2}}\right)\right)^2}dW_t,\tag{3}$$

where the error function  $Erf(x) := \frac{2}{\sqrt{\pi}} \int_0^x e^{-t^2} dt$  and the square are applied component-wise.

While Eq. 3 may appear intricate at first glance, it becomes apparent upon closer inspection that the properties of the  $\mathrm{Erf}(\cdot)$  function enable a detailed exploration of the dynamics of SignSGD. In particular, we demonstrate that the dynamics of SignSGD can be categorized into three distinct phases. The top-left of Figure 2 empirically verifies this result on a convex quadratic function.

**Lemma 3.4.** Under the assumptions of Coroll. 3.3,  $Y_t := \frac{\sum^{-\frac{1}{2}} \nabla f(X_t)}{\sqrt{2}}$ ,  $|\cdot|$  applied element-wise, and some constants<sup>3</sup>  $m \in \mathbb{R}^+$ ,  $\mathbf{q}^+ \in \mathbb{R}^d$ ,  $\mathbf{q}^- \in \mathbb{R}^d$ , the dynamics of SignSGD exhibits three **phases**:

1. **Phase 1:** If  $|Y_t| > \frac{3}{2}$ , the SDE coincides with the ODE of SignGD:

$$dX_t = -\operatorname{sign}(\nabla f(X_t))dt; \tag{4}$$

2. **Phase 2:** If  $1 < |Y_t| < \frac{3}{2}$ :

(a) 
$$-mY_t - \mathbf{q}^+ \le \frac{d\mathbb{E}[X_t]}{dt} \le -mY_t - \mathbf{q}^-;$$

(b) For any 
$$a > 0$$
,  $\mathbb{P}\left[\|X_t - \mathbb{E}[X_t]\|_2^2 > a\right] \le \frac{\eta}{a} \left(d - \|mY_t + \mathbf{q}^-\|_2^2\right)$ ;

3. **Phase 3:** If  $|Y_t| < 1$ , the SDE is

$$dX_t = -\sqrt{\frac{2}{\pi}} \Sigma^{-\frac{1}{2}} \nabla f(X_t) dt + \sqrt{\eta} \sqrt{I_d - \frac{2}{\pi} \operatorname{diag} \left( \Sigma^{-\frac{1}{2}} \nabla f(X_t) \right)^2} dW_t.$$
 (5)

<sup>&</sup>lt;sup>3</sup>See Lemma C.21 for their definitions

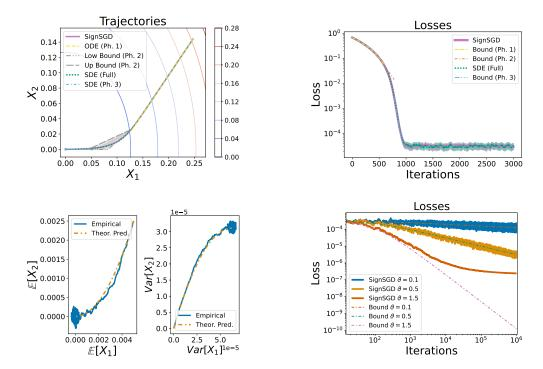


Figure 2: **Phases of SignSGD**: The ODE of Phase 1 and SDE of Phase 3 overlap with the "Full" SDE as per **Lemma 3.4**. In Phase 2, the dynamics satisfies the prescribed bounds (Top-Left); **Phases of the Loss**: The bounds derived in **Lemma 3.5** for the loss during the different phases correctly track the loss evolution (Top-Right); The **dynamics of the moments** of  $X_t$  predicted in **Lemma 3.7** track the empirical ones (Bottom-Left); If the **schedulers** satisfy the condition in **Lemma 3.9**, the loss decays to 0 as prescribed. If not, the loss does not converge to 0 (Bottom-Right). For each figure,  $f(x) = \frac{x^{\top} Hx}{2}$  for H = diag(1, 2),  $\eta = 0.001$ , and  $\Sigma = \sigma^2 I_2$  where  $\sigma = 0.1$ .

Remark: For ease of reading, we will informally refer to the gradient  $\nabla f(x)$  as the "signal" and to  $\Sigma$  as the "noise". Then, Lemma 3.4 tells us that the behavior of SignSGD depends on the size of the "signal-to-noise" ratio. In particular, the SDE itself shows that in Phase 3, the inverse of the scale of the noise  $\Sigma^{-\frac{1}{2}}$  premultiplies  $\nabla f(x)$ , affecting the rate of descent. This is not the case for SGD where  $\Sigma$  only influences the diffusion term.<sup>4</sup> To better understand the role of the noise, we study how it affects the dynamics of the loss on strongly convex functions and compare it with SGD.

**Lemma 3.5.** Let f be  $\mu$ -strongly convex,  $Tr(\nabla^2 f(x)) \leq \mathcal{L}_{\tau}$ ,  $\sigma_{max}^2$  be the maximum eigenvalue of  $\Sigma$ , and  $S_t := f(X_t) - f(X_*)$ . Then, during

- 1. **Phase 1**,  $S_t \leq \frac{1}{4} \left( \sqrt{\mu}t 2\sqrt{S_0} \right)^2$ , so SignSGD stays in this phase for at most  $t_* = 2\sqrt{\frac{S_0}{\mu}}$ ;
- 2. **Phase 2** as  $\Delta := \left(\frac{m}{\sqrt{2}\sigma_{max}} + \frac{\eta\mu m^2}{4\sigma_{max}^2}\right)$ :

$$\mathbb{E}[S_t] \le S_0 e^{-2\mu\Delta t} + \frac{\eta}{2} \frac{\left(\mathcal{L}_\tau - \mu d\hat{q}^2\right)}{2\mu\Delta} \left(1 - e^{-2\mu\Delta t}\right); \tag{6}$$

3. Phase 3 as  $\Delta := \left(\sqrt{\frac{2}{\pi}} \frac{1}{\sigma_{max}} + \frac{\eta}{\pi} \frac{\mu}{\sigma_{max}^2}\right)$ :

$$\mathbb{E}[S_t] \le S_0 e^{-2\mu\Delta t} + \frac{\eta}{2} \frac{\mathcal{L}_\tau}{2\mu\Delta} \left( 1 - e^{-2\mu\Delta t} \right). \tag{7}$$

*Proof idea.* For each **Phase**, we use the respective SDE of SignSGD from Lemma 3.4 to derive the SDE of  $S_t$  via Itô's lemma. Then, we take its expectation to obtain the ODE of  $\mathbb{E}[S_t]$  and leverage the assumptions to establish a bound.

<sup>&</sup>lt;sup>4</sup>The SDE of SGD is  $dX_t = -\nabla f(X_t)dt + \sqrt{\eta} \Sigma^{\frac{1}{2}} dW_t$ .

As per Eq. 4, during Phase 1 SignSGD behaves like SignGD: Lemma 3.5 shows that, consistently with the analysis of SignGD in [Ma et al., 2022], such a strong decrease in the loss value explains the fast initial convergence of the optimizer as well as of RMSprop and Adam. In this phase, the loss undergoes a decrease which ensures the emergence of Phase 2 which in turn triggers that of Phase 3 which is characterized by an exponential decay to an asymptotic loss level: As a practical example, we verify the dynamics of the expected loss around a minimum in the top-right of Figure 2.

**Lemma 3.6.** For SGD, the expected loss satisfies:  $\mathbb{E}[S_t] \leq S_0 e^{-2\mu t} + \frac{\eta}{2} \frac{\mathcal{L}_{\tau} \sigma_{max}^2}{2\mu} \left(1 - e^{-2\mu t}\right)$ .

**Remark:** The two key observations are that:

- 1. Both in Phase 2 and Phase 3, the noise level  $\sigma_{\text{max}}$  inversely affects the exponential convergence speed, while this trend is not observed with SGD;
- 2. The asymptotic loss of SignSGD is (almost) linear in  $\sigma_{\max}$  while that of SGD is quadratic. Indeed, the asymptotic value of  $\mathbb{E}[S_t]$  in Phase 3 scales with  $\frac{1}{\Delta} = \frac{\pi \sigma_{\max}}{\sqrt{2\pi} + \frac{\eta \mu}{\sigma_{\max}}}$ : when the noise  $\sigma_{\max}$  dominates the learning rate  $\eta$  and/or the minimum eigenvalue  $\mu$  of the Hessian, or in general when  $\frac{\eta \mu}{\sigma_{\max}} \sim 0$ , we can conclude that the scaling is (almost) linear in  $\sigma_{\max}$ .

Additionally, we characterize the stationary distribution of SignSGD around a minimum. To do this, we study the behavior of SignSGD on a quadratic loss function, which is a common approach in the literature [Ge et al., 2015, Levy, 2016, Jin et al., 2017, Poggio et al., 2017, Mandt et al., 2017, Compagnoni et al., 2023]. Empirical validation is provided in the bottom-left of Figure 2.

**Lemma 3.7.** Let  $H = \operatorname{diag}(\lambda_1, \dots, \lambda_d)$  and  $M_t := e^{-2\left(\sqrt{\frac{2}{\pi}} \Sigma^{-\frac{1}{2}} H + \frac{\eta}{\pi} \Sigma^{-1} H^2\right)t}$ . Then,

1. 
$$\mathbb{E}[X_t] = e^{-\sqrt{\frac{2}{\pi}}\Sigma^{-\frac{1}{2}}Ht}X_0;$$

2. 
$$Cov[X_t] = \left(M_t - e^{-2\sqrt{\frac{2}{\pi}}\Sigma^{-\frac{1}{2}}Ht}\right)X_0^2 + \frac{\eta}{2}\left(\sqrt{\frac{2}{\pi}}I_d + \frac{\eta}{\pi}H\Sigma^{-\frac{1}{2}}\right)^{-1}H^{-1}\Sigma^{\frac{1}{2}}(I_d - M_t).$$

Therefore, we have that the stationary distribution of SignSGD is:

$$(\mathbb{E}[X_{\infty}], Cov[X_{\infty}]) = \left(0, \frac{\eta}{2} \left(\sqrt{\frac{2}{\pi}}I_d + \frac{\eta}{\pi}H\Sigma^{-\frac{1}{2}}\right)^{-1}H^{-1}\Sigma^{\frac{1}{2}}\right).$$

Proof idea. For the  $\mathbb{E}[X_t]$ , we take the expected value of the SDE of Phase 3 from Lemma 3.4 and integrate the resulting ODE. For  $Cov[X_t]$ , we derive the SDE of  $X_tX_t^{\top}$  via Itô's lemma, take the expectation, and integrate the resulting ODE. Then, we subtract  $\mathbb{E}[X_t]\mathbb{E}[X_t]^{\top}$ .

**Lemma 3.8.** Under the same assumptions as Lemma 3.7, the stationary distribution for SGD is:

$$\mathbb{E}\left[X_{t}\right] = e^{-Ht}X_{0} \overset{t \to \infty}{\to} 0 \quad and \quad Cov\left[X_{t}\right] = \frac{\eta}{2}H^{-1}\Sigma\left(I_{d} - e^{-2Ht}\right) \overset{t \to \infty}{\to} \frac{\eta}{2}H^{-1}\Sigma.$$

As we observed above, the noise inversely affects the convergence rate of the iterates of SignSGD while it does not impact that of SGD. Additionally, while both covariance matrices essentially scale inversely to the Hessian, that of SignSGD scales with  $\Sigma^{\frac{1}{2}}$  while that of SGD scales with  $\Sigma$ .

We conclude this section by presenting a condition on the step size scheduler that ensures the asymptotic convergence of the expected loss to 0 in Phase 3. For general schedulers, we characterize precisely the speed of convergence and the factors influencing it. Empirical validation is provided in the bottom-right of Figure 2 for a convex quadratic as we use  $\eta_t^{\vartheta} = \frac{1}{(t+1)^{\vartheta}}$  for  $\vartheta \in \{\frac{1}{10}, \frac{1}{2}, \frac{3}{2}\}$ .

**Lemma 3.9.** Under the assumptions of Lemma 3.5, any step size scheduler  $\eta_t$  such that

$$\int_{0}^{\infty} \eta_{s} ds = \infty \ and \ \lim_{t \to \infty} \eta_{t} = 0 \implies \mathbb{E}[f(X_{t}) - f(X_{*})] \stackrel{t \to \infty}{\to} \lesssim \frac{\mathcal{L}_{\tau} \sigma_{max}}{4\mu} \sqrt{\frac{\pi}{2}} \eta_{t} \stackrel{t \to \infty}{\to} 0. \tag{8}$$

**Remark:** Under the same conditions, SGD satisfies  $\mathbb{E}[f(X_t) - f(X_*)] \stackrel{t \to \infty}{\to} \lesssim \frac{\mathcal{L}_\tau \sigma_{\max}^2}{4\mu} \eta_t \stackrel{t \to \infty}{\to} 0.$ 

Conclusion: As noted in Bernstein et al. [2018], the "signal-to-noise" ratio is key in determining the dynamics of SignSGD. Our SDEs help clarify the mechanisms underlying the dynamics of SignSGD: we show that the effect of noise is radically different from SGD: 1) It affects the rate of convergence of the iterates, of the covariance of the iterates, and of the expected loss; 2) The asymptotic loss value and covariance of the iterates scale in  $\Sigma^{\frac{1}{2}}$  while for SGD it does so in  $\Sigma$ . On the one hand, low levels of noise will ensure a faster and steadier loss decrease close to minima for SignSGD than for SGD. On the other, SGD will converge to much lower loss values. A symmetric argument holds for high levels of noise, which suggests that SignSGD is more resilient to high levels of noise.

#### 3.1.1 Heavy-tailed noise

Interestingly, we can also replicate the efforts above when the noise Z(x) is heavy-tailed as it is distributed according to a Student's t distribution. Notably, we derive the SDE when the noise has infinite variance and show how little marginal effect this has on the dynamics of SignSGD.

**Lemma 3.10.** Under the assumptions of Corollary 3.3 but the noise on the gradients  $Z \sim t_{\nu}(0, I_d)$  where  $\nu \in \mathbb{Z}^+$ : The following SDE is a 1 weak approximation of the discrete update of SignSGD

$$dX_t = -2\Xi \left( \Sigma^{-\frac{1}{2}} \nabla f(X_t) \right) dt + \sqrt{\eta} \sqrt{I_d - 4 \operatorname{diag} \left( \Xi \left( \Sigma^{-\frac{1}{2}} \nabla f(X_t) \right) \right)^2} dW_t, \tag{9}$$

where  $\Xi(x)$  is defined as  $\Xi(x) := x \frac{\Gamma(\frac{\nu+1}{2})}{\sqrt{\pi\nu}\Gamma(\frac{\nu}{2})} {}_2F_1\left(\frac{1}{2}, \frac{\nu+1}{2}; \frac{3}{2}; -\frac{x^2}{\nu}\right)$ ,  $\Gamma$  is the gamma function, and  ${}_2F_1$  is the hypergeometric function. Above, the  $\Xi(x)$  and the square are applied component-wise.

The following result shows the dynamics of SignSGD when Z(x) has infinite variance.

**Corollary 3.11.** Under the assumptions of Lemma 3.10 and  $\nu = 2$ , the dynamics in Phase 3 is:

$$dX_t = -\sqrt{\frac{1}{2}} \Sigma^{-\frac{1}{2}} \nabla f(X_t) dt + \sqrt{\eta} \sqrt{I_d - \frac{1}{2} \operatorname{diag} \left(\Sigma^{-\frac{1}{2}} \nabla f(X_t)\right)^2} dW_t.$$
 (10)

Conclusion: We observe that the dynamics of SignSGD when the noise is Gaussian (Eq. 5) w.r.t. when it is heavy-tailed with unbounded variance (Eq. 10) are very similar: By comparing the constants  $(\sqrt{1/2} \text{ and } \sqrt{2/\pi})$  in front of the drift terms  $\Sigma^{-\frac{1}{2}}\nabla f(X_t)$ , they are only  $\sim 10\%$  apart, and the diffusion coefficients are comparable. Not only do we once more showcase the resilience of SignSGD to high levels of noise, but in alignment with [Zhang et al., 2020b], we provide theoretical support to the success of Adam in such a scenario where SGD would diverge.

All the results derived above can be extended to this setting.

#### 3.2 AdamW SDE

In the last subsection, we showcased how SDEs can serve as powerful tools to understand the dynamics of the simplest among coordinate-wise adaptive methods: SignSGD. Here, we extend the discussion to Adam with *decoupled* weight decay, i.e. AdamW:

$$v_{k+1} = \beta_2 v_k + (1 - \beta_2) \left( \nabla f_{\gamma_k}(x_k) \right)^2, \quad m_{k+1} = \beta_1 m_k + (1 - \beta_1) \nabla f_{\gamma_k}(x_k),$$

$$x_{k+1} = x_k - \eta \frac{\hat{m}_{k+1}}{\sqrt{\hat{v}_{k+1}} + \epsilon} - \eta \theta x_k, \quad \hat{m}_k = \frac{m_k}{1 - \beta_1^k}, \quad \hat{v}_k = \frac{v_k}{1 - \beta_2^k}, \tag{11}$$

which, of course, covers Adam, RMSprop, and RMSpropW depending on the values of  $\theta$  and  $\beta_1$ .

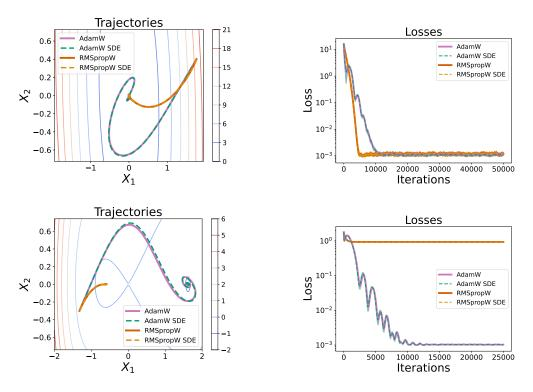


Figure 3: The two images at the top compare the SDEs of AdamW and RMSpropW with the respective optimizers in terms of trajectories and f(x) for a convex quadratic function while the other two provide a comparison for an embedded saddle. In all cases, we observe good agreements.

The following result proves the SDE of AdamW which we validate in Figure 3 for two simple landscapes and in Figure 4 for a Transformer and a ResNet.

**Theorem 3.12** (Informal Statement of Theorem C.52). Under sufficient regularity conditions,  $\rho_1 = \mathcal{O}(\eta^{-\zeta})$  s.t.  $\zeta \in (0,1)$ , and  $\rho_2 = \mathcal{O}(1)$ , the order 1 weak approximation of AdamW is:

$$dX_{t} = -\frac{\sqrt{\iota_{2}(t)}}{\iota_{1}(t)} P_{t}^{-1} (M_{t} + \eta \rho_{1} (\nabla f(X_{t}) - M_{t})) dt - \theta X_{t} dt$$
(12)

$$dM_{t} = \rho_{1} \left( \nabla f \left( X_{t} \right) - M_{t} \right) dt + \sqrt{\eta} \rho_{1} \sqrt{\Sigma \left( X_{t} \right)} dW_{t}$$
(13)

$$dV_t = \rho_2 \left( (\nabla f(X_t))^2 + \operatorname{diag} \left( \Sigma \left( X_t \right) \right) - V_t \right) dt, \tag{14}$$

where 
$$\beta_i = 1 - \eta \rho_i \sim 1$$
,  $\iota_i(t) = 1 - e^{-\rho_i t}$ ,  $t > t_0$ , and  $P_t = \operatorname{diag} \sqrt{V_t} + \epsilon \sqrt{\iota_2(t)} I_d$ .

 $M_t$  and  $V_t$  are the exponential moving averages of the gradient and the squared gradient, respectively.  $P_t^{-1}$  acts as an adaptive preconditioner, scaling the parameter updates  $X_t$  based on the accumulated squared gradients in  $V_t$ . While  $M_t$  is the momentum term and captures the history of gradients to smooth out the updates,  $\eta \rho_1 \left( \nabla f \left( X_t \right) - M_t \right)$  adjusts  $M_t$  towards the current gradient, ensuring responsiveness to recent changes. Finally  $-\theta X_t dt$  applies regularization by shrinking the parameters.

We highlight that in contrast to Remark 4.3 of Malladi et al. [2022], which suggests that an SDE for Adam is only viable if  $\sigma \gg \|\nabla f(x)\|$  and  $\sigma \sim \frac{1}{\eta}$ , our derivation that does not need these assumptions: See Remark C.45 for a deeper discussion, the implications, and the experimental comparisons.

The following result demonstrates how the asymptotic expected loss of AdamW scales with the noise level. Notably, it introduces the first scaling rule for AdamW, extending the one proposed for Adam in [Malladi et al., 2022] to include weight decay scaling. It is crucial to understand that, unlike the typical approach in the literature (see [Jastrzebski et al., 2018, Malladi et al., 2022]), our objective in deriving these rules is not to maintain the dynamics of the optimizers or the SDE unchanged. Instead, our goal is to offer a practical strategy for adjusting hyperparameters (e.g., from  $\eta$  to  $\tilde{\eta}$ ) to

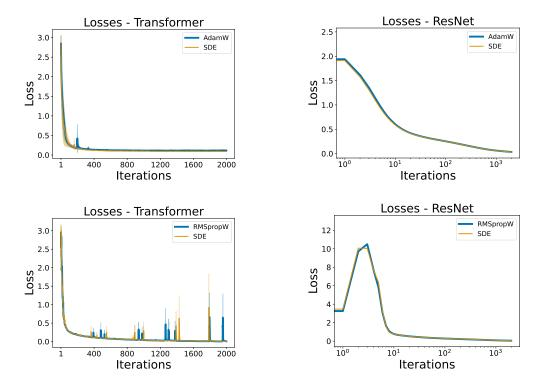


Figure 4: The two images at the top represent the comparison between AdamW and its SDE in terms of f(x). The two at the bottom do the same for RMSpropW. In both cases, the first is a Transformer on MNIST and the second a ResNet on CIFAR-10: Our SDEs match the respective optimizers.

retain certain performance metrics or optimizer properties as the batch size increases (e.g., from B to  $\tilde{B}$ ). Therefore, in our upcoming analysis, we aim to derive scaling rules that *preserve* specific relevant aspects of the dynamics, such as the convergence bound on the loss or the speed. See Appendix E for a more detailed discussion motivating our approach.

**Lemma 3.13.** If f is  $\mu$ -strongly convex and L-smooth,  $Tr(\nabla^2 f(x)) \leq \mathcal{L}_{\tau}$ ,  $\Sigma(x) = \sigma^2 I_d$ , and  $(\nabla f(x))^2 = \mathcal{O}(\eta)$ ,  $\tilde{\eta} = \kappa \eta$ ,  $\tilde{B} = B\delta$ , and  $\tilde{\rho}_i = \alpha_i \rho_i$ , and  $\tilde{\theta} = \xi \theta$ , AdamW satisfies

$$\mathbb{E}[f(X_t) - f(X_*)] \stackrel{t \to \infty}{\leq} \frac{\eta \mathcal{L}_{\tau} \sigma L}{2} \frac{\kappa}{2\mu \sqrt{B\delta} L + \sigma \xi \theta(L + \mu)}.$$
 (15)

We derive the novel scaling rule by 1) Preserving the upper bound, which requires that  $\kappa = \sqrt{\delta}$  and  $\xi = \kappa$ ; 2) Preserving the relative speed of  $M_t$ ,  $V_t$  and  $X_t$ , which requires that  $\tilde{\beta}_i = 1 - \kappa^2 (1 - \beta_i)$ .

The top-left of Figure 5 shows the empirical verification of the predicted loss value and scaling rule on a convex quadratic function. Consistently with Lemma 3.13, such a value is bounded w.r.t.  $\sigma$ , meaning that the loss of AdamW does not diverge to infinity even if there is an infinite level of gradient noise: See the bottom-right of Figure 6 for an experimental validation. Interestingly, the asymptotic loss value is not influenced by the choice of  $\beta_i$ : We argue that  $\beta_i$  do not impact the asymptotic level of the loss, but rather drive the selection of the basin and speed at which AdamW converges to it — The bottom-left of Figure 5 exemplifies this on a simple non-convex landscape. We also extend the verification of our scaling rule to the LLM setting – See Appendix F.8.

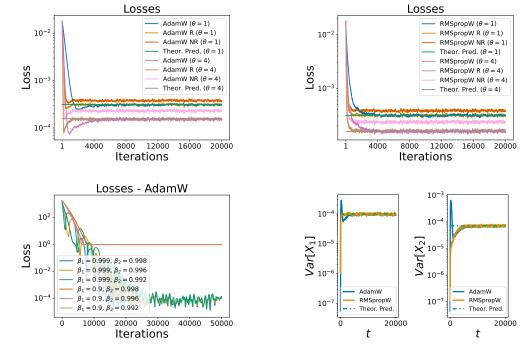


Figure 5: The loss predicted in Lemma 3.13 matches the experimental results on a convex quadratic function. AdamW is run with regularization parameter  $\theta=1$ . AdamW (AdamW Rescaled) is run as we apply the scaling rule with  $\kappa=2$ . AdamW NR (AdamW Not Rescaled) is run as we apply the scaling rule with  $\kappa=2$  on all hyperparameters but  $\theta$ , which is left unchanged: Our scaling rule holds, and failing to rescale  $\theta$  leads the optimizer not to preserve the asymptotic loss level. The same happens for  $\theta=4$  (Top-Left); The same for RMSpropW (Top-Right); For AdamW,  $\beta_1$  and  $\beta_2$  influence which basin will attract the dynamics and how fast this will converge, but not the asymptotic loss level inside the basin (Bottom-Left). For both AdamW and RMSpropW, the variance at convergence predicted in Lemma 3.14 matches the experimental results (Bottom-Right).

Interestingly, the fact that the weight decay is decoupled is key to determining the dependency of the asymptotic loss of AdamW w.r.t. the noise level  $\sigma$ . While the asymptotic loss of AdamW is upper-bounded in  $\sigma$ , the same does not hold if we use Adam on the  $L^2$ -regularized loss  $f(x) + \frac{\theta ||x||_2^2}{2}$ . Under the same assumptions of Lemma 3.13, the dynamics of Adam on  $f(x) + \frac{\theta ||x||_2^2}{2}$  implies that

$$\mathbb{E}[f(X_t) - f(X_*)] \stackrel{t \to \infty}{\leq} \frac{\eta \mathcal{L}_{\tau} \sigma}{2} \frac{L}{2\mu L + \theta(L + \mu)},\tag{16}$$

meaning that the asymptotic loss level grows linearly in  $\sigma$ : See Fig. 14 for empirical validation.

We conclude this section with the stationary distribution of AdamW around a minimum which we empirically validate on the bottom-right of Figure 5.

**Lemma 3.14.** If  $\Sigma(x) = \Sigma$ , the stationary distribution of AdamW is

$$\left(\mathbb{E}[X_{\infty}],Cov[X_{\infty}]\right) = \left(0,\frac{\eta}{2}\left(I_d + \theta H^{-1}\Sigma^{\frac{1}{2}}\right)^{-1}H^{-1}\Sigma^{\frac{1}{2}}\right).$$

**RMSpropW.** We derived the analogous results for RMSprop(W) and we reported them in Appendix C.7: importantly, we validate the SDE in Fig. 3 for two simple landscapes and in Fig. 4 for a Transformer and a ResNet. The results regarding the asymptotic loss level and stationary distributions are validated in the top-right and bottom-right of Fig. 5 for a convex quadratic function.

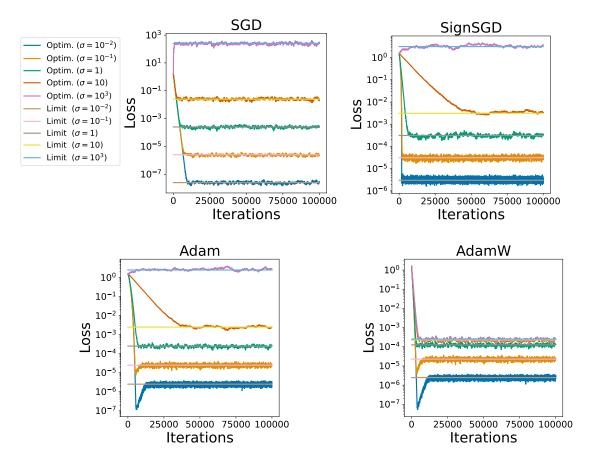


Figure 6: For SGD (Top-Left), SignSGD (Top-Right), Adam (Bottom-Left), and AdamW (Bottom-Right): For each *optimizer*, we plot the loss value on a convex quadratic and compare its asymptotic value with the *limits* predicted by our theory. As we take  $\Sigma = \sigma^2 I_d$ , we confirm that the loss of SGD scales quadratically in  $\sigma$  (Lemma 3.6), and linearly for SignSGD (Lemma 3.5) and Adam (Lemma 3.13 with  $\theta = 0$ ). For AdamW, the maximum asymptotic loss value is bounded in  $\sigma$  (Lemma 3.13 with  $\theta > 0$ ). In accordance with the experiments, our theory predicts that adaptive methods are more resilient to noise.

Conclusion: While for both SignSGD and Adam the asymptotic loss value and the covariance of the iterates scale linearly with  $\Sigma^{\frac{1}{2}}$ , we observe for AdamW this is more intricate: The interaction between curvature, noise, and regularization implies that these two quantities are upper-bounded in  $\Sigma^{\frac{1}{2}}$  and increasing  $\Sigma$  to infinity does not lead to their explosion: decoupled weight decay plays a crucial stabilization role at high noise levels near the minimizer — See Figure 6 for a comparison across optimizers. Finally, we argue that  $\beta_i$  play a key role in selecting the basin and the convergence speed to the asymptotic loss value rather than impacting the loss value itself.

# 4 Experiments: SDE validation

The point of our experiments is to validate the theoretical results derived from the SDEs. Therefore, we first show that our SDEs faithfully represent the dynamics of their respective optimizers. To do so, we integrate the SDEs with Euler-Maruyama (Algorithm 1): This is particularly challenging and expensive as one needs to calculate the full gradients of the DNNs at each iteration.<sup>5</sup> Ours is the first set of validation experiments on various architectures and datasets: An MLP on the Breast Cancer dataset, a CNN and a Transformer on MNIST, and a ResNet on CIFAR-10. Details in Appendix F.

<sup>&</sup>lt;sup>5</sup>Many papers derive SDEs to model optimizers, but most lack validation. Some use toy landscapes, while only Paquette et al. [2021], Compagnoni et al. [2023] validate on simple DNNs. See Appendix A for details.

# 5 Conclusion

We derived the first formal SDE for SignSGD, enabling us to demonstrate its dynamics traversing three discernible phases. We characterize how the "signal-to-noise" ratio drives the dynamics of the loss in each of these phases, and we derive the asymptotic value of the loss function, as well as the stationary distribution. Regarding the role of noise, we draw a straightforward comparison with SGD. For SignSGD, the noise level  $\sqrt{\Sigma}$  has an inverse linear effect on the convergence speed of the loss and the iterates. However, it linearly affects the asymptotic expected loss and the asymptotic variance of the iterates. In contrast, for SGD, noise does not influence the convergence speed but has a quadratic impact on the loss level and variance. We also examine the scenario where the noise has infinite variance and demonstrate the resilience of SignSGD, showing that its performance is only marginally affected. Finally, we generalize the analysis to include AdamW and RMSpropW. Specifically, we leverage our novel SDEs to derive the asymptotic value of the loss function, their stationary distribution on a convex quadratic, and a novel scaling rule. The key insight is that, similarly to SignSGD, the loss level and covariance matrix of the iterates of Adam and RMSprop scale linearly in the noise level  $\Sigma^{\frac{1}{2}}$ . For AdamW and RMSpropW, the complex interaction of noise, curvature, and regularization implies that these two quantities are bounded in terms of  $\Sigma^{\frac{1}{2}}$ , showing that decoupled weight decay plays a crucial stabilization role at high noise levels near the minimizer. Interestingly, the SDEs for Adam and RMSprop are straightforward corollary of our general results and were derived under much less restrictive and more realistic assumptions than those in the literature. Finally, we thoroughly validate all our theoretical results: We compare the dynamics of the various optimizers with the respective SDEs and find good agreement on simple landscapes and deep neural networks. For Adam and RMSprop, our SDEs track them better than those derived in [Malladi et al., 2022].

**Future work.** We believe our results can be extended to other optimizers commonly used in practice such as Signum, AdaGrad, AdaMax, and Nadam. Additionally, inspired by the insights from our SDE analysis, there is potential for designing new optimization algorithms that combine and preserve the strengths of existing methods while mitigating their weaknesses. For example, developing hybrid optimizers that adaptively switch between different strategies based on the training phase or current state of the optimization process could offer superior performance.

# 6 Acknowledgments

Enea Monzio Compagnoni, Rustem Islamov, and Aurelien Lucchi acknowledge the financial support of the Swiss National Foundation, SNF grant No 207392. Tianlin Liu acknowledges the financial support of the European Research Council Starting Grant 852821—SWING. Antonio Orvieto acknowledges the financial support of the Hector Foundation. Frank Norbert Proske acknowledges the financial support of the Norwegian Research Council (project No 274410) and MSCA4Ukraine (project No 101101923).

# References

- Sungjin Ahn, Anoop Korattikara, and Max Welling. Bayesian posterior sampling via stochastic gradient fisher scoring. arXiv preprint arXiv:1206.6380, 2012. (Cited on pages 4, 26, and 30)
- Jing An, Jianfeng Lu, and Lexing Ying. Stochastic modified equations for the asynchronous stochastic gradient descent. *Information and Inference: A Journal of the IMA*, 9(4):851–873, 2020. (Cited on pages 22 and 26)
- Stefan Ankirchner and Stefan Perko. A comparison of continuous-time approximations to stochastic gradient descent. *Journal of Machine Learning Research*, 25(13):1–55, 2024. (Cited on page 22)
- Imen Ayadi and Gabriel Turinici. Stochastic runge-kutta methods and adaptive sgd-g2 stochastic gradient descent. In 2020 25th International Conference on Pattern Recognition (ICPR), pages 8220–8227. IEEE, 2021. (Cited on page 22)
- Lukas Balles and Philipp Hennig. Dissecting adam: The sign, magnitude and variance of stochastic gradients. In *International Conference on Machine Learning*, pages 404–413. PMLR, 2018. (Cited on page 1)
- Anas Barakat and Pascal Bianchi. Convergence and dynamical behavior of the adam algorithm for nonconvex stochastic optimization. SIAM Journal on Optimization, 31(1):244–274, 2021. (Cited on page 53)
- Martino Bardi and Hicham Kouhkouh. Deep relaxation of controlled stochastic gradient descent via singular perturbations. arXiv preprint arXiv:2209.05564, 2022. (Cited on page 22)
- Aritz Bercher, Lukas Gonon, Arnulf Jentzen, and Diyora Salimova. Weak error analysis for stochastic gradient descent optimization algorithms. arXiv preprint arXiv:2007.02723, 2020. (Cited on page 22)
- Jeremy Bernstein, Yu-Xiang Wang, Kamyar Azizzadenesheli, and Animashree Anandkumar. signSGD: Compressed optimisation for non-convex problems. In *Proceedings of the 35th International Conference on Machine Learning*, 2018. (Cited on pages 1, 3, and 8)
- Stella Biderman, Hailey Schoelkopf, Quentin Anthony, Herbie Bradley, Kyle O'Brien, Eric Hallahan, Mohammad Aflah Khan, Shivanshu Purohit, USVSN Sai Prashanth, Edward Raff, Aviya Skowron, Lintang Sutawika, and Oskar Van Der Wal. Pythia: a suite for analyzing large language models across training and scaling. In *Proceedings of the 40th International Conference on Machine Learning*, ICML'23. JMLR.org, 2023. (Cited on pages 2 and 64)
- Adrian N Bishop and Pierre Del Moral. Stability properties of systems of linear stochastic differential equations with random coefficients. SIAM Journal on Control and Optimization, 57(2):1023–1042, 2019. (Cited on page 3)
- Sebastian Bock and Martin Georg Weiß. Local convergence of adaptive gradient descent optimizers. arXiv preprint arXiv:2102.09804, 2021. (Cited on page 45)
- James Bradbury, Roy Frostig, Peter Hawkins, Matthew James Johnson, Chris Leary, Dougal Maclaurin, George Necula, Adam Paszke, Jake VanderPlas, Skye Wanderman-Milne, and Qiao Zhang. JAX: composable transformations of Python+NumPy programs, 2018. URL http://github.com/google/jax. (Cited on page 59)
- Peng Chen, Jianya Lu, and Lihu Xu. Approximation to stochastic variance reduced gradient langevin dynamics by stochastic delay differential equations. Applied Mathematics & Optimization, 85(2): 15, 2022. (Cited on page 22)
- Tianqi Chen, Emily Fox, and Carlos Guestrin. Stochastic gradient hamiltonian monte carlo. In *International conference on machine learning*, pages 1683–1691. PMLR, 2014. (Cited on pages 4, 26, and 30)

- Xiangyi Chen, Sijia Liu, Ruoyu Sun, and Mingyi Hong. On the convergence of a class of adam-type algorithms for non-convex optimization. In *International Conference on Learning Representations*, 2019. URL https://openreview.net/forum?id=H1x-x309tm. (Cited on page 3)
- Enea Monzio Compagnoni, Luca Biggio, Antonio Orvieto, Frank Norbert Proske, Hans Kersting, and Aurelien Lucchi. An sde for modeling sam: Theory and insights. In *International Conference on Machine Learning*, pages 25209–25253. PMLR, 2023. (Cited on pages 3, 4, 7, 12, 22, and 26)
- Enea Monzio Compagnoni, Antonio Orvieto, Hans Kersting, Frank Proske, and Aurelien Lucchi. Sdes for minimax optimization. In *International Conference on Artificial Intelligence and Statistics*, pages 4834–4842. PMLR, 2024. (Cited on pages 2, 3, and 26)
- Zhuo-Xu Cui, Qibin Fan, and Cui Jia. Momentum methods for stochastic optimization over time-varying directed networks. *Signal Processing*, 174:107614, 2020. (Cited on pages 22 and 26)
- Marc Dambrine, Ch Dossal, Bénédicte Puig, and Aude Rondepierre. Stochastic differential equations for modeling first order optimization methods. *SIAM Journal on Optimization*, 34(2):1402–1426, 2024. (Cited on page 22)
- Soham De, Anirbit Mukherjee, and Enayat Ullah. Convergence guarantees for rmsprop and adam in non-convex optimization and an empirical comparison to nesterov acceleration. arXiv preprint arXiv:1807.06766, 2018. (Cited on page 3)
- Alexandre Défossez, Leon Bottou, Francis Bach, and Nicolas Usunier. A simple convergence proof of adam and adagrad. *Transactions on Machine Learning Research*, 2022. ISSN 2835-8856. (Cited on pages 2, 3, 26, and 45)
- Pierre Del Moral and Angele Niclas. A taylor expansion of the square root matrix function. *Journal* of Mathematical Analysis and Applications, 465(1):259–266, 2018. (Cited on pages 27 and 30)
- Li Deng. The mnist database of handwritten digit images for machine learning research. *IEEE Signal Processing Magazine*, 29(6):141–142, 2012. (Cited on page 59)
- Alexey Dosovitskiy, Lucas Beyer, Alexander Kolesnikov, Dirk Weissenborn, Xiaohua Zhai, Thomas Unterthiner, Mostafa Dehghani, Matthias Minderer, Georg Heigold, Sylvain Gelly, Jakob Uszkoreit, and Neil Houlsby. An image is worth 16x16 words: Transformers for image recognition at scale. In *International Conference on Learning Representations*, 2021. (Cited on page 59)
- Dheeru Dua and Casey Graff. UCI machine learning repository, 2017. URL http://archive.ics.uci.edu/ml. (Cited on page 59)
- Xavier Fontaine, Valentin De Bortoli, and Alain Durmus. Convergence rates and approximation results for sgd and its continuous-time counterpart. In *Conference on Learning Theory*, pages 1965–2058. PMLR, 2021. (Cited on page 22)
- Rong Ge, Furong Huang, Chi Jin, and Yang Yuan. Escaping from saddle points—online stochastic gradient for tensor decomposition. In *Conference on Learning Theory*, pages 797–842, 2015. (Cited on pages 4 and 7)
- Benjamin Gess, Sebastian Kassing, and Vitalii Konarovskyi. Stochastic modified flows, mean-field limits and dynamics of stochastic gradient descent. *Journal of Machine Learning Research*, 25 (30):1–27, 2024. (Cited on page 22)
- Haotian Gu, Xin Guo, and Xinyu Li. Adversarial training for gradient descent: Analysis through its continuous-time approximation. arXiv preprint arXiv:2105.08037, 2021. (Cited on page 22)
- Zhishuai Guo, Yi Xu, Wotao Yin, Rong Jin, and Tianbao Yang. A novel convergence analysis for algorithms of the adam family. arXiv preprint arXiv:2112.03459, 2021. (Cited on pages 26 and 45)
- Charles R. Harris, K. Jarrod Millman, Stéfan J. van der Walt, Ralf Gommers, Pauli Virtanen, David Cournapeau, Eric Wieser, Julian Taylor, Sebastian Berg, Nathaniel J. Smith, Robert Kern, Matti

- Picus, Stephan Hoyer, Marten H. van Kerkwijk, Matthew Brett, Allan Haldane, Jaime Fernández del Río, Mark Wiebe, Pearu Peterson, Pierre Gérard-Marchant, Kevin Sheppard, Tyler Reddy, Warren Weckesser, Hameer Abbasi, Christoph Gohlke, and Travis E. Oliphant. Array programming with NumPy. *Nature*, 585(7825):357–362, September 2020. doi: 10.1038/s41586-020-2649-2. URL https://doi.org/10.1038/s41586-020-2649-2. (Cited on page 59)
- Desmond J Higham. An algorithmic introduction to numerical simulation of stochastic differential equations. SIAM review, 43(3):525–546, 2001. (Cited on page 23)
- Yusu Hong and Junhong Lin. High probability convergence of adam under unbounded gradients and affine variance noise. arXiv preprint arXiv:2311.02000, 2023. (Cited on page 3)
- Wenqing Hu, Chris Junchi Li, and Xiang Zhou. On the global convergence of continuous–time stochastic heavy–ball method for nonconvex optimization. In 2019 IEEE International Conference on Big Data (Big Data), pages 94–104. IEEE, 2019. (Cited on pages 22 and 26)
- Feihu Huang, Junyi Li, and Heng Huang. Super-adam: faster and universal framework of adaptive gradients. Advances in Neural Information Processing Systems, 34:9074–9085, 2021. (Cited on pages 26 and 45)
- Nobuyuki Ikeda and Shinzo Watanabe. Stochastic differential equations and diffusion processes. Elsevier, 2014. (Cited on page 30)
- Stanisław Jastrzebski, Zachary Kenton, Devansh Arpit, Nicolas Ballas, Asja Fischer, Yoshua Bengio, and Amos Storkey. Three factors influencing minima in sgd. *ICANN 2018*, 2018. (Cited on pages 2, 3, 4, 9, 26, 30, 57, and 58)
- Chi Jin, Rong Ge, Praneeth Netrapalli, Sham M Kakade, and Michael I Jordan. How to escape saddle points efficiently. In *International Conference on Machine Learning*, pages 1724–1732. PMLR, 2017. (Cited on pages 4 and 7)
- Ioannis Karatzas and Steven Shreve. Brownian motion and stochastic calculus, volume 113. springer, 2014. (Cited on page 58)
- Sai Praneeth Karimireddy, Quentin Rebjock, Sebastian Stich, and Martin Jaggi. Error feedback fixes signsgd and other gradient compression schemes. In *International Conference on Machine Learning*, pages 3252–3261. PMLR, 2019a. (Cited on page 1)
- Sai Praneeth Karimireddy, Quentin Rebjock, Sebastian Stich, and Martin Jaggi. Error feedback fixes SignSGD and other gradient compression schemes. In *Proceedings of the 36th International Conference on Machine Learning*, 2019b. (Cited on page 3)
- Diederik P. Kingma and Jimmy Ba. Adam: A method for stochastic optimization. In *International Conference on Learning Representations*, 2015. (Cited on page 1)
- Arturo Kohatsu-Higa, Jorge A León, and David Nualart. Stochastic differential equations with random coefficients. *Bernoulli*, pages 233–245, 1997. (Cited on page 3)
- Alex Krizhevsky, Geoffrey Hinton, et al. Learning multiple layers of features from tiny images. *Toronto, ON, Canada*, 2009. (Cited on page 59)
- Daniel Kunin, Javier Sagastuy-Brena, Lauren Gillespie, Eshed Margalit, Hidenori Tanaka, Surya Ganguli, and Daniel LK Yamins. The limiting dynamics of sgd: Modified loss, phase-space oscillations, and anomalous diffusion. *Neural Computation*, 36(1):151–174, 2023. (Cited on page 22)
- Frederik Kunstner, Robin Yadav, Alan Milligan, Mark Schmidt, and Alberto Bietti. Heavy-tailed class imbalance and why adam outperforms gradient descent on language models. arXiv preprint arXiv:2402.19449, 2024. (Cited on page 3)
- Alberto Lanconelli and Christopher SA Lauria. A note on diffusion limits for stochastic gradient descent. arXiv preprint arXiv:2210.11257, 2022. (Cited on page 22)

- Kfir Y Levy. The power of normalization: Faster evasion of saddle points. arXiv preprint arXiv:1611.04831, 2016. (Cited on pages 4 and 7)
- Haochuan Li, Alexander Rakhlin, and Ali Jadbabaie. Convergence of adam under relaxed assumptions. In *Thirty-seventh Conference on Neural Information Processing Systems*, 2023a. (Cited on page 3)
- Lei Li and Yuliang Wang. On uniform-in-time diffusion approximation for stochastic gradient descent. arXiv preprint arXiv:2207.04922, 2022. (Cited on page 22)
- Qianxiao Li, Cheng Tai, and E Weinan. Stochastic modified equations and adaptive stochastic gradient algorithms. In *International Conference on Machine Learning*, pages 2101–2110. PMLR, 2017. (Cited on pages 2, 3, 4, 22, 25, 26, 29, and 57)
- Qianxiao Li, Cheng Tai, and E Weinan. Stochastic modified equations and dynamics of stochastic gradient algorithms i: Mathematical foundations. *The Journal of Machine Learning Research*, 20 (1):1474–1520, 2019. (Cited on pages 3, 22, 26, 33, and 45)
- Zhiyuan Li, Sadhika Malladi, and Sanjeev Arora. On the validity of modeling SGD with stochastic differential equations (SDEs). In A. Beygelzimer, Y. Dauphin, P. Liang, and J. Wortman Vaughan, editors, *Advances in Neural Information Processing Systems*, 2021. (Cited on pages 22 and 29)
- Zhiyuan Li, Yi Wang, and Zhiren Wang. Fast equilibrium of sgd in generic situations. In *The Twelfth International Conference on Learning Representations*, 2023b. (Cited on page 22)
- Tianyi Liu, Zhehui Chen, Enlu Zhou, and Tuo Zhao. A diffusion approximation theory of momentum stochastic gradient descent in nonconvex optimization. Stochastic Systems, 2021. (Cited on page 22)
- Ilya Loshchilov and Frank Hutter. Decoupled weight decay regularization. In *International Conference on Learning Representations*, 2019. URL https://openreview.net/forum?id=Bkg6RiCqY7. (Cited on pages 1 and 2)
- Liangchen Luo, Yuanhao Xiong, and Yan Liu. Adaptive gradient methods with dynamic bound of learning rate. In *International Conference on Learning Representations*, 2019. (Cited on pages 26 and 45)
- Chao Ma, Lei Wu, and E Weinan. A qualitative study of the dynamic behavior for adaptive gradient algorithms. In *Mathematical and Scientific Machine Learning*, pages 671–692. PMLR, 2022. (Cited on page 7)
- Vien V Mai and Mikael Johansson. Stability and convergence of stochastic gradient clipping: Beyond lipschitz continuity and smoothness. In *International Conference on Machine Learning*, 2021. (Cited on page 3)
- Sadhika Malladi, Kaifeng Lyu, Abhishek Panigrahi, and Sanjeev Arora. On the SDEs and scaling rules for adaptive gradient algorithms. In *Advances in Neural Information Processing Systems*, 2022. (Cited on pages 2, 3, 4, 9, 13, 22, 26, 43, 44, 49, 50, 51, 55, 56, 58, 60, 61, 63, 64, and 65)
- Stephan Mandt, Matthew Hoffman, and David Blei. A variational analysis of stochastic gradient algorithms. In *International conference on machine learning*, pages 354–363. PMLR, 2016. (Cited on pages 4, 26, and 30)
- Stephan Mandt, Matthew D Hoffman, and David M Blei. Stochastic gradient descent as approximate bayesian inference. *JMLR 2017*, 2017. (Cited on pages 4 and 7)
- Xuerong Mao. Stochastic differential equations and applications. Elsevier, 2007. (Cited on pages 23 and 24)
- Rodrigo Maulen-Soto, Jalal Fadili, Hedy Attouch, and Peter Ochs. Stochastic inertial dynamics via time scaling and averaging. arXiv preprint arXiv:2403.16775, 2024. (Cited on page 22)

- Rodrigo Ignacio Maulén Soto. A continuous-time model of stochastic gradient descent: convergence rates and complexities under lojasiewicz inequality. *Universidad de Chile*, 2021. (Cited on pages 22 and 26)
- Panayotis Mertikopoulos and Mathias Staudigl. On the convergence of gradient-like flows with noisy gradient input. SIAM Journal on Optimization, 28(1):163–197, 2018. (Cited on page 4)
- Grigorii Noikhovich Milstein. Numerical integration of stochastic differential equations, volume 313. Springer Science & Business Media, 2013. (Cited on page 23)
- GN Mil'shtein. Weak approximation of solutions of systems of stochastic differential equations. Theory of Probability & Its Applications, 30(4):750–766, 1986. (Cited on pages 4, 29, and 56)
- Lorenzo Noci, Sotiris Anagnostidis, Luca Biggio, Antonio Orvieto, Sidak Pal Singh, and Aurelien Lucchi. Signal propagation in transformers: Theoretical perspectives and the role of rank collapse. *Advances in Neural Information Processing Systems*, 35:27198–27211, 2022. (Cited on page 1)
- Bernt Øksendal. When is a stochastic integral a time change of a diffusion? *Journal of theoretical probability*, 3(2):207–226, 1990. (Cited on page 23)
- Antonio Orvieto and Aurelien Lucchi. Continuous-time models for stochastic optimization algorithms. Advances in Neural Information Processing Systems, 32, 2019. (Cited on page 2)
- Yan Pan and Yuanzhi Li. Toward understanding why adam converges faster than SGD for transformers. In *OPT 2022: Optimization for Machine Learning (NeurIPS 2022 Workshop)*, 2022. URL https://openreview.net/forum?id=Sf1NlV2r6P0. (Cited on page 1)
- Courtney Paquette, Kiwon Lee, Fabian Pedregosa, and Elliot Paquette. Sgd in the large: Average-case analysis, asymptotics, and stepsize criticality. In *Conference on Learning Theory*, pages 3548–3626. PMLR, 2021. (Cited on pages 12 and 22)
- Elliot Paquette, Courtney Paquette, Lechao Xiao, and Jeffrey Pennington. 4+ 3 phases of compute-optimal neural scaling laws. arXiv preprint arXiv:2405.15074, 2024. (Cited on page 42)
- Razvan Pascanu, Tomas Mikolov, and Yoshua Bengio. On the difficulty of training recurrent neural networks. In *International conference on machine learning*, 2013. (Cited on page 3)
- F. Pedregosa, G. Varoquaux, A. Gramfort, V. Michel, B. Thirion, O. Grisel, M. Blondel, P. Prettenhofer, R. Weiss, V. Dubourg, J. Vanderplas, A. Passos, D. Cournapeau, M. Brucher, M. Perrot, and E. Duchesnay. Scikit-learn: Machine learning in Python. *Journal of Machine Learning Research*, 12:2825–2830, 2011. (Cited on page 59)
- Tomaso Poggio, Kenji Kawaguchi, Qianli Liao, Brando Miranda, Lorenzo Rosasco, Xavier Boix, Jack Hidary, and Hrushikesh Mhaskar. Theory of deep learning iii: explaining the non-overfitting puzzle. arXiv preprint arXiv:1801.00173, 2017. (Cited on pages 4 and 7)
- Nikita Puchkin, Eduard Gorbunov, Nickolay Kutuzov, and Alexander Gasnikov. Breaking the heavy-tailed noise barrier in stochastic optimization problems. In *International Conference on Artificial Intelligence and Statistics*, 2024. (Cited on page 3)
- Maxim Raginsky and Jake Bouvrie. Continuous-time stochastic mirror descent on a network: Variance reduction, consensus, convergence. In 2012 IEEE 51st IEEE Conference on Decision and Control (CDC), pages 6793–6800. IEEE, 2012. (Cited on page 4)
- Sashank J. Reddi, Satyen Kale, and Sanjiv Kumar. On the convergence of adam and beyond. In *International Conference on Learning Representations*, 2018. (Cited on page 45)
- Mher Safaryan and Peter Richtarik. Stochastic sign descent methods: New algorithms and better theory. In *Proceedings of the 38th International Conference on Machine Learning*, 2021. (Cited on page 3)

- Naichen Shi and Dawei Li. Rmsprop converges with proper hyperparameter. In *International* conference on learning representation, 2021. (Cited on pages 26 and 45)
- Samuel L. Smith, Benoit Dherin, David G. T. Barrett, and Soham De. On the origin of implicit regularization in stochastic gradient descent. ArXiv, abs/2101.12176, 2021. (Cited on page 3)
- Daria Soboleva, Faisal Al-Khateeb, Robert Myers, Jacob R Steeves, Joel Hestness, and Nolan Dey. SlimPajama: A 627B token cleaned and deduplicated version of RedPajama, 2023. (Cited on page 2)
- Rodrigo Maulen Soto, Jalal Fadili, and Hedy Attouch. An sde perspective on stochastic convex optimization. arXiv preprint arXiv:2207.02750, 2022. (Cited on page 22)
- Mandt Stephan, Matthew D Hoffman, David M Blei, et al. Stochastic gradient descent as approximate bayesian inference. *Journal of Machine Learning Research*, 18(134):1–35, 2017. (Cited on pages 4, 26, and 30)
- Liqun Su and Vincent KN Lau. Accelerated federated learning over wireless fading channels with adaptive stochastic momentum. *IEEE Internet of Things Journal*, 2023. (Cited on page 22)
- Jianhui Sun, Ying Yang, Guangxu Xun, and Aidong Zhang. Scheduling hyperparameters to improve generalization: From centralized sgd to asynchronous sgd. *ACM Transactions on Knowledge Discovery from Data*, 17(2):1–37, 2023. (Cited on page 22)
- Tijmen Tieleman and Geoffrey Hinton. Lecture 6.5-rmsprop: Divide the gradient by a running average of its recent magnitude., 2012. URL https://www.cs.toronto.edu/~tijmen/csc321/slides/lecture\_slides\_lec6.pdf. (Cited on page 1)
- Guido Van Rossum and Fred L. Drake. *Python 3 Reference Manual*. CreateSpace, Scotts Valley, CA, 2009. ISBN 1441412697. (Cited on page 59)
- Bohan Wang, Yushun Zhang, Huishuai Zhang, Qi Meng, Zhi-Ming Ma, Tie-Yan Liu, and Wei Chen. Provable adaptivity in adam. arXiv preprint arXiv:2208.09900, 2022. (Cited on page 3)
- Bohan Wang, Jingwen Fu, Huishuai Zhang, Nanning Zheng, and Wei Chen. Closing the gap between the upper bound and lower bound of adam's iteration complexity. *Advances in Neural Information Processing Systems*, 36, 2024. (Cited on page 3)
- Yazhen Wang and Shang Wu. Asymptotic analysis via stochastic differential equations of gradient descent algorithms in statistical and computational paradigms. *Journal of machine learning research*, 21(199):1–103, 2020. (Cited on page 22)
- Ziqiao Wang and Yongyi Mao. Two facets of sde under an information-theoretic lens: Generalization of sgd via training trajectories and via terminal states. arXiv preprint arXiv:2211.10691, 2022. (Cited on pages 22 and 26)
- Stephan Wojtowytsch. Stochastic gradient descent with noise of machine learning type part ii: Continuous time analysis. *Journal of Nonlinear Science*, 34(1):16, 2024. (Cited on page 40)
- Henry Wolkowicz and George PH Styan. Bounds for eigenvalues using traces. *Linear algebra and its applications*, 29:471–506, 1980. (Cited on page 28)
- Jingfeng Wu, Wenqing Hu, Haoyi Xiong, Jun Huan, Vladimir Braverman, and Zhanxing Zhu. On the noisy gradient descent that generalizes as sgd. In *International Conference on Machine Learning*, pages 10367–10376. PMLR, 2020. (Cited on pages 4, 26, and 30)
- Lei Wu, Mingze Wang, and Weijie Su. The alignment property of sgd noise and how it helps select flat minima: A stability analysis. *Advances in Neural Information Processing Systems*, 35: 4680–4693, 2022. (Cited on page 41)
- Zeke Xie, Li Yuan, Zhanxing Zhu, and Masashi Sugiyama. Positive-negative momentum: Manipulating stochastic gradient noise to improve generalization. In *Proceedings of the 38th International*

- Conference on Machine Learning, volume 139 of Proceedings of Machine Learning Research, pages 11448–11458. PMLR, 18–24 Jul 2021. (Cited on pages 4, 26, and 30)
- Zeke Xie, Xinrui Wang, Huishuai Zhang, Issei Sato, and Masashi Sugiyama. Adaptive inertia: Disentangling the effects of adaptive learning rate and momentum. In *International conference on machine learning*, pages 24430–24459. PMLR, 2022. (Cited on page 3)
- Junchi Yang, Xiang Li, Ilyas Fatkhullin, and Niao He. Two sides of one coin: the limits of untuned sgd and the power of adaptive methods. *Advances in Neural Information Processing Systems*, 36, 2024. (Cited on page 1)
- Manzil Zaheer, Sashank Reddi, Devendra Sachan, Satyen Kale, and Sanjiv Kumar. Adaptive methods for nonconvex optimization. *Advances in neural information processing systems*, 31, 2018. (Cited on page 3)
- Jingzhao Zhang, Tianxing He, Suvrit Sra, and Ali Jadbabaie. Why gradient clipping accelerates training: A theoretical justification for adaptivity. In *International Conference on Learning Representations*, 2020a. (Cited on page 3)
- Jingzhao Zhang, Sai Praneeth Karimireddy, Andreas Veit, Seungyeon Kim, Sashank Reddi, Sanjiv Kumar, and Suvrit Sra. Why are adaptive methods good for attention models? *Advances in Neural Information Processing Systems*, 2020b. (Cited on pages 1, 3, and 8)
- Yushun Zhang, Congliang Chen, Naichen Shi, Ruoyu Sun, and Zhi-Quan Luo. Adam can converge without any modification on update rules. Advances in neural information processing systems, 2022. (Cited on page 3)
- Zhongwang Zhang, Yuqing Li, Tao Luo, and Zhi-Qin John Xu. Stochastic modified equations and dynamics of dropout algorithm. arXiv preprint arXiv:2305.15850, 2023. (Cited on page 22)
- Jim Zhao, Aurelien Lucchi, Frank Norbert Proske, Antonio Orvieto, and Hans Kersting. Batch size selection by stochastic optimal control. In *Has it Trained Yet? NeurIPS 2022 Workshop*, 2022. (Cited on page 3)
- Pan Zhou, Jiashi Feng, Chao Ma, Caiming Xiong, Steven Chu Hong Hoi, et al. Towards theoretically understanding why sgd generalizes better than adam in deep learning. *Advances in Neural Information Processing Systems*, 33:21285–21296, 2020a. (Cited on page 3)
- Pan Zhou, Xingyu Xie, and YAN Shuicheng. Win: Weight-decay-integrated nesterov acceleration for adaptive gradient algorithms. In *The Eleventh International Conference on Learning Representations*, 2022. (Cited on page 3)
- Pan Zhou, Xingyu Xie, Zhouchen Lin, and Shuicheng Yan. Towards understanding convergence and generalization of adamw. *IEEE Transactions on Pattern Analysis and Machine Intelligence*, 2024. (Cited on page 3)
- Xiang Zhou, Huizhuo Yuan, Chris Junchi Li, and Qingyun Sun. Stochastic modified equations for continuous limit of stochastic admm. arXiv preprint arXiv:2003.03532, 2020b. (Cited on page 22)
- Yuhua Zhu and Lexing Ying. A sharp convergence rate for a model equation of the asynchronous stochastic gradient descent. *Communications in Mathematical Sciences*, 2021. (Cited on pages 22 and 26)
- Zhanxing Zhu, Jingfeng Wu, Bing Yu, Lei Wu, and Jinwen Ma. The anisotropic noise in stochastic gradient descent: Its behavior of escaping from sharp minima and regularization effects. *ICML* 2019, 2019a. (Cited on page 4)
- Zhanxing Zhu, Jingfeng Wu, Bing Yu, Lei Wu, and Jinwen Ma. The anisotropic noise in stochastic gradient descent: Its behavior of escaping from sharp minima and regularization effects. *ICML*, 2019b. (Cited on pages 4, 26, and 30)

Liu Ziyin, Kangqiao Liu, Takashi Mori, and Masahito Ueda. Strength of minibatch noise in sgd. arXiv preprint arXiv:2102.05375, 2021. (Cited on page 40)

# A Additional related works

In this section, we list some papers that derived or used SDEs to model optimizers. In particular, we focus on the aspect of empirically verifying the validity of such SDEs in the sense that they indeed track the respective optimizers. We divide these into three categories: Those that did not carry out any type of validation, those that did it on simple landscapes (quadratic functions et similia), and those that did small experiments on neural networks.

None of the following papers carried out any experimental validation of the approximating power of the SDEs they derived. Many of them did not even validate the insights derived from the SDEs: [Liu et al., 2021, Hu et al., 2019, Bercher et al., 2020, Zhu and Ying, 2021, Cui et al., 2020, Maulén Soto, 2021, Wang and Wu, 2020, Lanconelli and Lauria, 2022, Ayadi and Turinici, 2021, Soto et al., 2022, Li and Wang, 2022, Wang and Mao, 2022, Bardi and Kouhkouh, 2022, Chen et al., 2022, Kunin et al., 2023, Zhang et al., 2023, Sun et al., 2023, Li et al., 2023b, Gess et al., 2024, Dambrine et al., 2024, Maulen-Soto et al., 2024].

The following ones carried out validation experiments on artificial landscapes, e.g. quadratic or quartic function, or easy regression tasks: [Li et al., 2017, 2019, Zhou et al., 2020b, An et al., 2020, Fontaine et al., 2021, Gu et al., 2021, Su and Lau, 2023, Ankirchner and Perko, 2024].

The following papers carried out some experiments which include neural networks: [Paquette et al., 2021, Compagnoni et al., 2023]. In particular, they both simulate the SDEs with a numerical integrator and compare them with the respective optimizers: The first validates the SDE on a shallow MLP while the second does so on a shallow and a deep MLP. Regarding [Li et al., 2021, Malladi et al., 2022], they do not validate their SDEs: Rather, their approach conceptually proceeds as follows:

- 1. Derive an SDE for an optimizer which we now dub "Optimizer A";
- 2. Notice that simulating the SDE is too expensive;
- 3. Define another discrete-time algorithm called SVAG which also has the same SDE as "Optimizer A". Importantly, SVAG does not numerically integrate the SDE as it does not even require access to it: It does not need access neither to the drift nor to the diffusion term;
- 4. Simulate SVAG and show that it tracks "Optimizer A" successfully;
- 5. Conclude that the SDE is a good approximation for "Optimizer A".

However, they never validated that the SDE is a good approximation for "Optimizer A" or for SVAG either. With the same logic, they could have done the following:

- 1. Derive an SDE for "Optimizer A";
- 2. Notice that simulating the SDE is too expensive;
- 3. Define another discrete-time algorithm called "Optimizer B" which coincides with "Optimizer A" and thus of course shares the same SDE;
- 4. Simulate "Optimizer B" and show that it tracks "Optimizer A" perfectly, as they are the same optimizer by definition;
- 5. Conclude that the SDE is a good approximation for "Optimizer A".

In particular, the only fact they prove is that SVAG is a discrete-time optimizer that shares the same SDE as "Optimizer A" because it describes a discrete trajectory that is a 1st-order approximation of the SDE of "Optimizer A", but NOT that the SDE they derived is THE SDE. One cannot conclude that the SDE derived for "Optimizer A" is a good model for "Optimizer A" by simply comparing two algorithms "Optimizer A" and "Optimizer B" that share the same SDE. Otherwise, simply comparing an optimizer "Optimizer A" with itself would do the trick. An SDE's empirical validation

can only occur if the SDE is simulated with a numerical integrator that requires access to the drift and diffusion terms [Higham, 2001, Milstein, 2013].

# B Stochastic calculus

In this section, we summarize some important results in the analysis of Stochastic Differential Equations Mao [2007], Øksendal [1990]. The notation and the results in this section will be used extensively in all proofs in this paper. We assume the reader to have some familiarity with Brownian motion and with the definition of stochastic integral (Ch. 1.4 and 1.5 in Mao [2007]).

#### B.1 Itô's Lemma

We start with some notation: Let  $(\Omega, \mathcal{F}, \{\mathcal{F}_t\}_{t\geq 0}, \mathbb{P})$  be a filtered probability space. We say that an event  $E \in \mathcal{F}$  holds almost surely (a.s.) in this space if  $\mathbb{P}(E) = 1$ . We call  $\mathcal{L}^p([a, b], \mathbb{R}^d)$ , with p > 0, the family of  $\mathbb{R}^d$ -valued  $\mathcal{F}_t$ -adapted processes  $\{f_t\}_{a\leq t\leq b}$  such that

$$\int_{a}^{b} \|f_t\|^p dt \le \infty.$$

Moreover, we denote by  $\mathcal{M}^p([a,b],\mathbb{R}^d)$ , with p>0, the family of  $\mathbb{R}^d$ -valued processes  $\{f_t\}_{a\leq t\leq b}$  in  $\mathcal{L}([a,b],\mathbb{R}^d)$  such that  $\mathbb{E}\left[\int_a^b \|f_t\|^p dt\right] \leq \infty$ . We will write  $h\in \mathcal{L}^p\left(\mathbb{R}_+,\mathbb{R}^d\right)$ , with p>0, if  $h\in \mathcal{L}^p\left([0,T],\mathbb{R}^d\right)$  for every T>0. Similar definitions hold for matrix-valued functions using the Frobenius norm  $\|A\|:=\sqrt{\sum_{ij}|A_{ij}|^2}$ .

Let  $W = \{W_t\}_{t\geq 0}$  be a one-dimensional Brownian motion defined on our probability space and let  $X = \{X_t\}_{t\geq 0}$  be an  $\mathcal{F}_t$ -adapted process taking values on  $\mathbb{R}^d$ .

**Definition B.1.** Let the *drift* be  $b \in \mathcal{L}^1(\mathbb{R}_+, \mathbb{R}^d)$  and the diffusion term be  $\sigma \in \mathcal{L}^2(\mathbb{R}_+, \mathbb{R}^{d \times m})$ .  $X_t$  is an Itô process if it takes the form

$$X_t = x_0 + \int_0^t b_s ds + \int_0^t \sigma_s dW_s.$$

We shall say that  $X_t$  has the stochastic differential

$$dX_t = b_t dt + \sigma_t dW_t. (17)$$

**Theorem B.2** (Itô's Lemma). Let  $X_t$  be an Itô process with stochastic differential  $dX_t = b_t dt + \sigma_t dW_t$ . Let f(x,t) be twice continuously differentiable in x and continuously differentiable in t, taking values in  $\mathbb{R}$ . Then  $f(X_t,t)$  is again an Itô process with stochastic differential

$$df(X_t, t) = \partial_t f(X_t, t) dt + \langle \nabla f(X_t, t), b_t \rangle dt + \frac{1}{2} Tr \left( \sigma_t \sigma_t^\top \nabla^2 f(X_t, t) \right) dt + \langle \nabla f(X_t, t), \sigma_t \rangle dW_t.$$
 (18)

#### **B.2** Stochastic Differential Equations

Stochastic Differential Equations (SDEs) are equations of the form

$$dX_t = b(X_t, t)dt + \sigma(X_t, t)dW_t.$$

First of all, we need to define what it means for a stochastic process  $X = \{X_t\}_{t\geq 0}$  with values in  $\mathbb{R}^d$  to solve an SDE.

**Definition B.3.** Let  $X_t$  be as above with deterministic initial condition  $X_0 = x_0$ . Assume  $b: \mathbb{R}^d \times [0,T] \to \mathbb{R}^d$  and  $\sigma: \mathbb{R}^d \times [0,T] \to \mathbb{R}^{d \times m}$  are Borel measurable;  $X_t$  is called a solution to the corresponding SDE if

- 1.  $X_t$  is continuous and  $\mathcal{F}_t$ -adapted;
- 2.  $b \in \mathcal{L}^1([0,T], \mathbb{R}^d);$
- 3.  $\sigma \in \mathcal{L}^2([0,T], \mathbb{R}^{d \times m});$
- 4. For every  $t \in [0, T]$

$$X_t = x_0 + \int_0^t b(X_s, s)ds + \int_0^t \sigma(X_s, s)dW(s) \quad a.s.$$

Moreover, the solution  $X_t$  is said to be unique if any other solution  $X_t^*$  is such that

$$\mathbb{P}\left\{X_t = X_t^{\star}, \text{ for all } 0 \leq t \leq T\right\} = 1.$$

Notice that since the solution to an SDE is an Itô process, we can use Itô's Lemma. The following theorem gives a sufficient condition on b and  $\sigma$  for the existence of a solution to the corresponding SDE.

**Theorem B.4.** Assume that there exist two positive constants  $\bar{K}$  and K such that

1. (Global Lipschitz condition) for all  $x, y \in \mathbb{R}^d$  and  $t \in [0, T]$ 

$$\max\{\|b(x,t) - b(y,t)\|^2, \|\sigma(x,t) - \sigma(y,t)\|^2\} \le \bar{K}\|x - y\|^2;$$

2. (Linear growth condition) for all  $x \in \mathbb{R}^d$  and  $t \in [0,T]$ 

$$\max\{\|b(x,t)\|^2, \|\sigma(x,t)\|^2\} \le K(1+\|x\|^2).$$

Then, there exists a unique solution  $X_t$  to the corresponding SDE, and  $X_t \in \mathcal{M}^2([0,T],\mathbb{R}^d)$ .

**Numerical approximation.** Often, SDEs are solved numerically. The simplest algorithm to provide a sample path  $(\hat{x}_k)_{k\geq 0}$  for  $X_t$ , so that  $X_{k\Delta t} \cong \hat{x}_k$  for some small  $\Delta t$  and for all  $k\Delta t \leq M$  is called Euler-Maruyama (Algorithm 1). For more details on this integration method and its approximation properties, the reader can check Mao [2007].

#### Algorithm 1 Euler-Maruyama Integration Method for SDEs

```
input The drift b, the volatility \sigma, and the initial condition x_0.
```

Fix a stepsize  $\Delta t$ ;

Initialize  $\hat{x}_0 = x_0$ ;

k = 0;

while  $k \leq \left| \frac{T}{\Delta t} \right|$  do

Sample some d-dimensional Gaussian noise  $Z_k \sim \mathcal{N}(0, I_d)$ ;

Compute  $\hat{x}_{k+1} = \hat{x}_k + \Delta t \ b(\hat{x}_k, k\Delta t) + \sqrt{\Delta t} \ \sigma(\hat{x}_k, k\Delta t) Z_k$ ;

k = k + 1;

end while

**output** The approximated sample path  $(\hat{x}_k)_{0 \le k \le \lfloor \frac{T}{\Delta t} \rfloor}$ .

# C Theoretical framework - Weak Approximation

In this section, we introduce the theoretical framework used in the paper, together with its assumptions and notations.

First of all, many proofs will use Taylor expansions in powers of  $\eta$ . For ease of notation, we introduce the shorthand that whenever we write  $\mathcal{O}(\eta^{\alpha})$ , we mean that there exists a function  $K(x) \in G$  such that the error terms are bounded by  $K(x)\eta^{\alpha}$ . For example, we write

$$b(x+\eta) = b_0(x) + \eta b_1(x) + \mathcal{O}\left(\eta^2\right)$$

to mean: there exists  $K \in G$  such that

$$|b(x+\eta) - b_0(x) - \eta b_1(x)| \le K(x)\eta^2.$$

Additionally, we introduce the following shorthand:

- A multi-index is  $\alpha = (\alpha_1, \alpha_2, \dots, \alpha_n)$  such that  $\alpha_i \in \{0, 1, 2, \dots\}$ ;
- $|\alpha| := \alpha_1 + \alpha_2 + \cdots + \alpha_n;$
- $\alpha! := \alpha_1! \alpha_2! \cdots \alpha_n!$ ;
- For  $x = (x_1, x_2, \dots, x_n) \in \mathbb{R}^n$ , we define  $x^{\alpha} := x_1^{\alpha_1} x_2^{\alpha_2} \cdots x_n^{\alpha_n}$ ;
- For a multi-index  $\beta$ ,  $\partial_{\beta}^{|\beta|} f(x) := \frac{\partial^{|\beta|}}{\partial_{x_1}^{\beta_1} \partial_{x_2}^{\beta_2} \cdots \partial_{x_n}^{\beta_n}} f(x)$ ;
- We also denote the partial derivative with respect to  $x_i$  by  $\partial_{e_i}$ .

**Definition C.1** (G Set). Let G denote the set of continuous functions  $\mathbb{R}^d \to \mathbb{R}$  of at most polynomial growth, i.e.  $g \in G$  if there exists positive integers  $\nu_1, \nu_2 > 0$  such that  $|g(x)| \leq \nu_1 \left(1 + |x|^{2\nu_2}\right)$ , for all  $x \in \mathbb{R}^d$ .

**Definition C.2**  $(C_b^k(\mathbb{R}^n,\mathbb{R}))$ .  $C_b^k(\mathbb{R}^n,\mathbb{R})$  denotes the space of functions whose k-th derivatives are bounded.

The next results are inspired by Theorem 1 of Li et al. [2017] and are derived under some regularity assumption on the function f.

#### C.1 Assumptions

In general, we assume some regularity in the loss function.

**Assumption C.3.** Assume that the following conditions on  $f, f_i \in \mathcal{C}_b^8(\mathbb{R}^n, \mathbb{R})$ , and their gradients are satisfied:

•  $\nabla f$ ,  $\nabla f_i$  satisfy a Lipschitz condition: there exists L > 0 such that

$$|\nabla f(u) - \nabla f(v)| + \sum_{i=1}^{n} |\nabla f_i(u) - \nabla f_i(v)| \le L|u - v|;$$

- $f, f_i$  and its partial derivatives up to order 7 belong to G;
- $\nabla f, \nabla f_i$  satisfy a growth condition: there exists M > 0 such that

$$|\nabla f(x)| + \sum_{i=1}^{n} |\nabla f_i(x)| \le M(1+|x|).$$

Regarding the gradient noise, each optimizer has its mild assumptions which are weaker or in line with the literature.

#### SignSGD.

- 1. The gradient noise Z(x) admits a strictly positive density function  $g_x$  for all x and require that  $g: \mathbb{R}^n \times \mathbb{R}^n \to [0, \infty)$  s.t.  $(x, y) \mapsto g_x(y)$  is in  $C^8(\mathbb{R}^n \times \mathbb{R}^n)$  such that all partial derivatives of g up to order 8 are integrable with respect to y and s.t. their  $L^1$ -norms are uniformly bounded in x. This assumption covers Gaussian and Student's t, thus being more general than the literature. Indeed, the Gaussianity of the noise is commonly assumed: Among others, see Ahn et al. [2012], Chen et al. [2014], Mandt et al. [2016], Stephan et al. [2017], Zhu et al. [2019b], Wu et al. [2020], Xie et al. [2021], while Jastrzebski et al. [2018] offers an intuitive justification as well;
- 2. For all compact sets K

$$\sup_{x \in K} |g(x, \cdot)| \in L^1(\mathbb{R}^n),$$

which of course covers the Gaussian case, thus being more general than the literature.

3. The functions in Eq. 20 to be in G, which, as we show below, covers Gaussian and Student's t, thus being more general than the literature.

### Adam(W) and RMSprop(W).

- 1. In line with Malladi et al. [2022], we assume that  $\sqrt{\Sigma}(x)$  is: In G together with its derivatives, Lipschitz, bounded, and satisfy Affine Growth;
- 2. The term  $(\nabla f(x))^2$  to be Lipschitz and of affine growth, which is a consequence of assuming bounded gradients as often done in the literature on the convergence of RMSprop and Adam: Among many, see [Luo et al., 2019, Défossez et al., 2022, Guo et al., 2021, Huang et al., 2021] together with the discussion in Section 2.1 of Shi and Li [2021].

**Remark.** All the assumptions above are in line with or more general than those commonly found in the literature. In line with Remark 11 of the seminal paper Li et al. [2019], we observe that while some of these assumptions might seem strong, loss functions in applications have inward pointing gradients for sufficiently large x. Therefore, we could simply modify the loss to satisfy the assumptions above.

Regarding the drift and diffusion coefficients, we highlight that many papers in the literature following this framework do not check for their regularity before applying the approximation theorems Hu et al. [2019], An et al. [2020], Zhu and Ying [2021], Cui et al. [2020], Maulén Soto [2021], Wang and Mao [2022], Compagnoni et al. [2023, 2024], Li et al. [2017]. At first sight, it would seem that not even the seminal paper Li et al. [2019] checks these conditions carefully. However, a deeper investigation shows that they are restricting their analysis to compact sets to leverage the regularity and convergence properties of mollifiers: The assumption regarding the compactness of the domain is not highlighted nor assumed in any part of the paper. Therefore, we conclude that, willingly or not, most papers implicitly make these assumptions.

### C.2 Technical Results

In this subsection, we provide some results that will be instrumental in the derivation of the SDEs.

**Lemma C.4.** Assume the existence of a probability density  $g_x$  of the gradient noise Z(x) for all x and require that  $g: \mathbb{R}^n \times \mathbb{R}^n \to [0, \infty)$ ;  $(x, y) \mapsto g_x(y)$  is in  $C^8(\mathbb{R}^n \times \mathbb{R}^n)$  such that all partial derivatives of g up to order g are integrable with respect to g and such that their g-norms are uniformly bounded in g. Further, let  $g \in C^8(\mathbb{R}^n)$  and  $g \in \mathbb{R}^n \to \mathbb{R}$  be a bounded Borel measurable function. Define the function g by

$$k(x) = \mathbb{E}\left[h(\nabla f_{\gamma}(x))\right].$$

Then there exists a version  $\hat{k}$  of k with  $\hat{k} \in C_b^7(\mathbb{R}^n)$ .

*Proof.* Let  $\varphi$  be smooth and compactly supported. Then for all multi indices  $\beta$  with  $|\beta| \leq 8$ , substitution, Fubini's theorem, and integration by parts imply that

$$\int_{\mathbb{R}^{n}} k(x) \partial_{\beta}^{|\beta|} \varphi(x) dx = \int_{\mathbb{R}^{n}} \mathbb{E} \left[ h(\nabla f_{\gamma}(x)) \right] \partial_{\beta}^{|\beta|} \varphi(x) dx$$

$$= \int_{\mathbb{R}^{n}} \int_{\mathbb{R}^{n}} h(y) g_{x}(y - \nabla f(x)) dy \partial_{\beta}^{|\beta|} \varphi(x) dx$$

$$= (-1)^{|\beta|} \int_{\mathbb{R}^{n}} \int_{\mathbb{R}^{n}} h(y) \partial_{\beta}^{|\beta|} (g_{x}(y - \nabla f(x))) dy \varphi(x) dx.$$

So

$$\int_{\mathbb{R}^n} h(y) \partial_{\beta}^{|\beta|} (g_x(y - \nabla f(x))) dy$$

is a weak derivative  $\partial_{\beta}^{|\beta|}k$  of k on any bounded open set. For compact sets K we obtain that

$$\int_{K} \left| \int_{\mathbb{R}^{n}} h(y) \partial_{\beta}^{|\beta|} (g_{x}(y - \nabla f(x))) dy \right|^{p} dx$$

$$\leq \|h\|_{\infty}^{p} \lambda^{n}(K) \left( \sup_{x \in \mathbb{R}^{n}} \int_{\mathbb{R}^{n}} \left| \partial_{\beta}^{|\beta|} (g_{x}(y - \nabla f(x))) \right| dy \right)^{p} < \infty$$

for all  $p \geq 2$  because of our assumptions on g and f and substitution ( $\lambda^n$  Lebesgue measure). So it follows from Sobolev embeddings with respect to Hölder spaces that for all bounded and open sets  $\Omega$  there exists a version  $\hat{k}$  of k such that  $\hat{k} \in C^7(\Omega)$ . The latter version can be extended to  $\Omega = \mathbb{R}^n$ , which we also denote by  $\hat{k}$ . Since  $\partial_{\beta}^{|\beta|} k$  is bounded for  $|\beta| \leq 8$ , we conclude that  $\hat{k} \in C_b^7(\mathbb{R}^n)$ .  $\square$ 

#### **Lemma C.5.** Assuming that for all compact sets K

$$\sup_{x \in K} |g(x, \cdot)| \in L^1(\mathbb{R}^n),$$

and the positivity of the density functions, we have that for m = 1, ..., 7 that

$$\left\| \partial_{j_1} \dots \partial_{j_m} A^{1/2}(x) \right\| \le C l_m(x), \tag{19}$$

where the function  $l_m(x)$  is defined as

$$l_{m}(x) := \sum_{r=0}^{m-1} \left( \frac{1}{m(x) + s(x)(n-1)^{1/2}} \left( 1 + \frac{2s(x)(n-1)^{1/2}}{m(x) - s(x)(n-1)^{-1/2}} \right) \right)^{-(r+1/2)} \times \max_{|\beta| \le m} \left\| \partial_{\beta}^{|\beta|} A(x) \right\|^{r+1}.$$
(20)

*Proof.* To prove this, we need the fact that the Fréchet derivatives of the square root function  $\varphi$  can be represented as follows (see Theorem 1.1 in Del Moral and Niclas [2018]):

$$\nabla \varphi(A)[H] = \int_0^\infty e^{-t\varphi(A)} H e^{-t\varphi(A)} dt,$$

and higher derivatives of order  $m \geq 2$  are given by

$$\nabla^{m}\varphi(A)[H,\ldots,H] = -\nabla\varphi(A) \left[ \sum_{p+q=m-2} \frac{m!}{(p+1)!(q+1)!} (\nabla^{p+1}\varphi(A)[H,\ldots,H]) \times (\nabla^{q+1}\varphi(A)[H,\ldots,H]) \right]$$

$$\times (\nabla^{q+1}\varphi(A)[H,\ldots,H])$$
(21)

for all  $A \in \mathbb{S}$  and symmetric  $n \times n$  matrices H. Moreover, we have the following estimate for  $m \geq 0$ :

$$\|\nabla^{m+1}\varphi(A)\| \le (\sqrt{n})^m (m+1)! C_m 2^{-2(m+1)} \lambda_{\min}(A)^{-(m+1/2)},\tag{22}$$

where  $\lambda_{\min}(A) > 0$  is the smallest eigenvalue of A and  $C_m := \frac{1}{m+1} \binom{2m}{m}$ .

We find that  $\partial_l A^{1/2}(x) = \nabla \varphi(A(x))[\partial_l A(x)]$  and

$$\partial_j \partial_l A^{1/2}(x) = \nabla^2 \varphi(A(x)) [\partial_j A(x), \partial_l A(x)] + \nabla \varphi(A(x)) [\partial_j \partial_l A(x)].$$

Thus, it follows from Eq. (22) that

$$\left\| \partial_l A^{1/2}(x) \right\| \le C \lambda_{\min}(A(x))^{-1/2} \left\| \partial_l A(x) \right\|,$$

and

$$\|\partial_{j}\partial_{l}A^{1/2}(x)\| \leq C_{1}\lambda_{\min}(A(x))^{-(1+1/2)} \|\partial_{j}A(x)\| \|\partial_{l}A(x)\| + C_{2}\lambda_{\min}(A(x))^{-1/2} \|\partial_{j}\partial_{l}A(x)\|.$$

More generally, for m = 1, ..., 7,

$$\left\| \partial_{j_1} \dots \partial_{j_m} A^{1/2}(x) \right\| \leq C_m \left\{ \sum_{r=0}^{m-1} \lambda_{\min}(A(x))^{-(r+1/2)} \times \max_{|\beta| \leq m} \left\| \partial_{\beta}^{|\beta|} A(x) \right\|^{r+1} \right\}.$$

$$(23)$$

Let us now provide a lower bound for  $\lambda_{\min}(A(x))$  in terms of tr(A(x)) and  $tr((A(x))^2)$ . Define

$$s^{2}(x) = n^{-1} \left( tr((A(x))^{2}) - \frac{(tr(A(x)))^{2}}{n} \right), \quad m(x) = \frac{tr(A(x))}{n}.$$

Then, from Corollary 2.1, Corollary 2.2, and Theorem 2.1 in Wolkowicz and Styan [1980], we obtain

$$\begin{split} \frac{1}{\lambda_{\min}(A(x))} & \leq & \frac{1}{\lambda_{\max}(A(x))} \left( 1 + \frac{2s(x)(n-1)^{1/2}}{m(x) - s(x)(n-1)^{-1/2}} \right) \\ & \leq & \frac{1}{m(x) + s(x)(n-1)^{1/2}} \left( 1 + \frac{2s(x)(n-1)^{1/2}}{m(x) - s(x)(n-1)^{-1/2}} \right). \end{split}$$

Therefore, from Eq. (23), we have for m = 1, ..., 7 that

$$\left\| \partial_{j_1} \dots \partial_{j_m} A^{1/2}(x) \right\| \le C l_m(x), \tag{24}$$

where the function  $l_m(x)$  is defined as

$$l_{m}(x) := \sum_{r=0}^{m-1} \left( \frac{1}{m(x) + s(x)(n-1)^{1/2}} \left( 1 + \frac{2s(x)(n-1)^{1/2}}{m(x) - s(x)(n-1)^{-1/2}} \right) \right)^{-(r+1/2)} \times \max_{|\beta| \le m} \left\| \partial_{\beta}^{|\beta|} A(x) \right\|^{r+1}.$$
(25)

The following results are key to guarantee that an SDE is a weak approximation of an optimizer.

**Lemma C.6** (Lemma 1 Li et al. [2017]). Let  $0 < \eta < 1$ . Consider a stochastic process  $X_t, t \geq 0$  satisfying the SDE

$$dX_{t} = b(X_{t}) dt + \sqrt{\eta} \sigma(X_{t}) dW_{t}$$

with  $X_0 = x \in \mathbb{R}^d$  and  $b, \sigma$  together with their derivatives belong to G. Define the one-step difference  $\Delta = X_{\eta} - x$ , and indicate the i-th component of  $\Delta$  with  $\Delta_i$ . Then we have

1. 
$$\mathbb{E}\Delta_i = b_i \eta + \frac{1}{2} \left[ \sum_{j=1}^d b_j \partial_{e_j} b_i \right] \eta^2 + \mathcal{O}\left(\eta^3\right) \quad \forall i = 1, \dots, d;$$

2. 
$$\mathbb{E}\Delta_i \Delta_j = \left[b_i b_j + \sigma \sigma_{(ij)}^T\right] \eta^2 + \mathcal{O}\left(\eta^3\right) \quad \forall i, j = 1, \dots, d;$$

3. 
$$\mathbb{E}\prod_{j=1}^s \Delta_{(i_j)} = \mathcal{O}\left(\eta^3\right)$$
 for all  $s \geq 3, i_j = 1, \dots, d$ .

All functions above are evaluated at x.

**Theorem C.7** (Theorem 2 and Lemma 5, Mil'shtein [1986]). Let Assumption C.3 hold and let us define  $\Delta = x_1 - x$  to be the increment in the discrete-time algorithm, and indicate the i-th component of  $\bar{\Delta}$  with  $\bar{\Delta}_i$ . If in addition there exists  $K_1, K_2, K_3, K_4 \in G$  so that

1.  $|\mathbb{E}\Delta_i - \mathbb{E}\bar{\Delta}_i| \leq K_1(x)\eta^2$ ,  $\forall i = 1, ..., d$ ;

2.  $|\mathbb{E}\Delta_i\Delta_j - \mathbb{E}\bar{\Delta}_i\bar{\Delta}_j| \leq K_2(x)\eta^2$ ,  $\forall i, j = 1, ..., d$ ;

1. 
$$|\mathbb{E}\Delta_i - \mathbb{E}\bar{\Delta}_i| \leq K_1(x)\eta^2, \quad \forall i = 1, \dots, d;$$

2. 
$$\left| \mathbb{E} \Delta_i \Delta_j - \mathbb{E} \bar{\Delta}_i \bar{\Delta}_j \right| \le K_2(x) \eta^2, \quad \forall i, j = 1, \dots, d,$$

3. 
$$\left| \mathbb{E} \prod_{j=1}^s \Delta_{i_j} - \mathbb{E} \prod_{j=1}^s \bar{\Delta}_{i_j} \right| \le K_3(x)\eta^2, \quad \forall s \ge 3, \quad \forall i_j \in \{1, \dots, d\};$$

4. 
$$\mathbb{E}\prod_{j=1}^{3} |\bar{\Delta}_{i_j}| \leq K_4(x)\eta^2$$
,  $\forall i_j \in \{1,\ldots,d\}$ .

Then, there exists a constant C so that for all k = 0, 1, ..., N we have

$$|\mathbb{E}g(X_{k\eta}) - \mathbb{E}g(x_k)| \le C\eta.$$

#### C.3Limitations

Modeling of discrete-time algorithms using SDEs relies on Assumption C.3. As noted by Li et al. [2021], the approximation can fail when the stepsize  $\eta$  is large or if certain conditions on  $\nabla f$  and the noise covariance matrix are not met. Although these issues can be addressed by increasing the order of the weak approximation, we believe that the primary purpose of SDEs is to serve as simplification tools that enhance our intuition: We would not benefit significantly from added complexity.

#### C.4Formal derivation - SignSGD

In this subsection, we provide the first formal derivation of an SDE model for SignSGD. Let us consider the stochastic process  $X_t \in \mathbb{R}^d$  defined as the solution of

$$dX_t = -(1 - 2\mathbb{P}(\nabla f_{\gamma}(X_t) < 0))dt + \sqrt{\eta}\sqrt{\bar{\Sigma}(X_t)}dW_t,$$
(26)

where

$$\bar{\Sigma}(x) = \mathbb{E}[\xi_{\gamma}(x)\xi_{\gamma}(x)^{\top}], \tag{27}$$

and  $\xi_{\gamma}(x) := \operatorname{sign}(\nabla f_{\gamma}(x)) - 1 + 2\mathbb{P}(\nabla f_{\gamma}(x) < 0)$  the noise in the sample  $\operatorname{sign}(\nabla f_{\gamma}(x))$ . The following theorem guarantees that such a process is a 1-order SDE of the discrete-time algorithm of SignSGD

$$x_{k+1} = x_k - \eta \operatorname{sign} \left( f_{\gamma_k}(x_k) \right), \tag{28}$$

with  $x_0 \in \mathbb{R}^d$ ,  $\eta \in \mathbb{R}^{>0}$  is the step size, the mini-batches  $\{\gamma_k\}$  are modelled as i.i.d. random variables uniformly distributed on  $\{1, \dots, N\}$ , and of size  $B \ge 1$ .

Before proceeding, we ensure that the SDE admits a unique solution and that its coefficients are sufficiently regular.

**Lemma C.8.** The drift term  $b(x) := -(1 - 2\mathbb{P}(\nabla f_{\gamma}(x) < 0))$  is Lipschitz, satisfies affine growth, and belongs to the space G together with its derivatives.

Proof. Since we are assuming that the gradient noise has a smooth and bounded probability density function,<sup>6</sup> the drift can be rewritten in terms of the CDF  $F_Z(x)$  of the noise as  $b(x) := 2F_Z(-\nabla f(x)) - 1$ , whose derivative is  $-2F_Z'(-\nabla f(x))\nabla^2 f(x)$ . Since the density function and the Hessian of f are bounded, we conclude that the derivative is bounded. Therefore, the drift is Lipschitz and as regular as  $\nabla f$ , meaning that each entry is in G, together with its derivatives. Finally, since it is bounded, it has affine growth.

**Lemma C.9.** The diffusion coefficient  $\sqrt{\overline{\Sigma}}$  satisfies the affine growth condition.

*Proof.* Since it is bounded, the result follows immediately.

**Lemma C.10.** Let us assume the same assumptions as Lemma C.4. Additionally, assume that

$$\sup_{x \in K} |g(x, \cdot)| \in L^1(\mathbb{R}^n)$$

for all compact sets K. Then the entries of  $\overline{\Sigma}$  in Eq. 27 are in  $C_b^7(\mathbb{R}^n)$ .

*Proof.* By the definition of  $\overline{\Sigma}$  in terms of the sign-function and dominated convergence, from the additional assumption on g, it follows that  $\overline{\Sigma}$  is continuous. So Lemma C.4 entails that the entries of  $\overline{\Sigma}$  are in  $C_b^7(\mathbb{R}^n)$ .

Lemma C.11. Under the assumption that

$$g(x,y) > 0, (29)$$

the covariance matrix  $\overline{\Sigma}$  is positive definite.

*Proof.* For  $y = (y_1, \ldots, y_n)^T$ , observe that

$$\left(\overline{\Sigma}(x)y,y\right) = \sum_{i,j=1}^{n} y_{i} \mathbb{E}\left[\xi_{\gamma}^{i}(x)\xi_{\gamma}^{j}(x)\right] y_{j} = \mathbb{E}\left[\left(\sum_{i=1}^{n} \xi_{\gamma}^{i}(x)y_{i}\right)^{2}\right].$$

Using the definition of  $\xi_{\gamma}$  and the positivity of the density g, we can argue by contradiction and see that for  $y \neq 0$ , the right-hand side of the equation must be strictly greater than zero for all x. Therefore,  $\overline{\Sigma}(x) \in \mathbb{S}$  for all x, where  $\mathbb{S}$  denotes the open set of positive definite matrices in the space of symmetric  $n \times n$  matrices.

Corollary C.12. Since  $\overline{\Sigma}$  is positive definite and its entries are in  $C_b^7(\mathbb{R}^n)$ ,  $\sqrt{\overline{\Sigma}}$  is Lipschitz.

Proof. The function

$$\varphi: \mathbb{S} \to \mathbb{S}, \quad A \mapsto \sqrt{A}$$

has Fréchet derivatives of any order on  $\mathbb{S}$  (see e.g. Del Moral and Niclas [2018]). Therefore,  $\overline{\Sigma}^{1/2} \in C^7(\mathbb{R}^n)$ , and since  $\overline{\Sigma} \in C_b^7(\mathbb{R}^n)$ ,  $\overline{\Sigma}^{1/2}$  is Lipschitz continuous (see Proposition 6.2 in Ikeda and Watanabe [2014]).

**Proposition C.13.** Assume the conditions of Lemma C.5 and assume that the functions  $l_m(x)$  for m = 1, ..., 7 in Eq. (20) are of polynomial growth. Then  $\overline{\Sigma}^{1/2} \in G$  together with its derivatives.

<sup>&</sup>lt;sup>6</sup>This is commonly assumed in the literature. Among others, Ahn et al. [2012], Chen et al. [2014], Mandt et al. [2016], Stephan et al. [2017], Zhu et al. [2019b], Wu et al. [2020], Xie et al. [2021] assume that it is Gaussian, while Jastrzebski et al. [2018] offers an intuitive justification.

Corollary C.14. If the noise  $Z(x) \sim \mathcal{N}(0,\Sigma)$  or  $Z(x) \sim t_{\nu}(0,\Sigma)$ , then  $\overline{\Sigma}^{1/2} \in G$  together with its derivatives.

*Proof.* With the definition of  $\Xi(x)$  given in Lemma 3.10, the function  $K(x) := \sqrt{1-4\Xi(x)^2}$  is in G together with its derivative: It is easy to verify that all the derivatives of K(x) are bounded even in the case  $\nu=1$ , which is the most pathological one. Therefore,  $\sqrt{\Sigma}(x)$  is in G together with its derivatives.

Remark C.15. Based on the above results, we have that under mild assumptions on the noise structures (see Sec. C.1) that cover and generalize the well-accepted Gaussianity, e.g. covering Student's t as well, the SDE of SignSGD admits a unique solution and its coefficients are regular enough to apply Lemma C.6 and Thm. C.7.

**Theorem C.16** (Stochastic modified equations). Let  $0 < \eta < 1, T > 0$  and set  $N = |T/\eta|$ . Let  $x_k \in \mathbb{R}^d$ ,  $0 \le k \le N$  denote a sequence of SignSGD iterations defined by Eq. 28. Consider the stochastic process  $X_t$  defined in Eq. 26 and fix some test function  $g \in G$  and suppose that g and its partial derivatives up to order 6 belong to G.

Then, under Assumption C.3, there exists a constant C>0 independent of  $\eta$  such that for all  $k = 0, 1, \ldots, N$ , we have

$$|\mathbb{E}g(X_{k\eta}) - \mathbb{E}g(x_k)| \le C\eta.$$

That is, the SDE 26 is an order 1 weak approximation of the SignSGD iterations 28.

**Lemma C.17.** Under the assumptions of Theorem C.16, let  $0 < \eta < 1$  and consider  $x_k, k \ge 0$ satisfying the SignSGD iterations

$$x_{k+1} = x_k - \eta \operatorname{sign}(\nabla f_{\gamma_k}(x_k))$$

with  $x_0 \in \mathbb{R}^d$ . From the definition the one-step difference  $\bar{\Delta} = x_1 - x$ , then we have

- 1.  $\mathbb{E}\bar{\Delta}_i = -(1 2\mathbb{P}(\partial_i f_{\gamma} < 0)) \eta \quad \forall i = 1, \dots, d;$
- 2.  $\mathbb{E}\bar{\Delta}_{i}\bar{\Delta}_{j} = ((1 2\mathbb{P}(\partial_{i}f_{\gamma} < 0))(1 2\mathbb{P}(\partial_{j}f_{\gamma} < 0)) + \bar{\Sigma}_{(ij)})\eta^{2} \quad \forall i, j = 1, ..., d;$ 3.  $\mathbb{E}\prod_{j=1}^{s}\bar{\Delta}_{i_{j}} = \mathcal{O}(\eta^{3}) \quad \forall s \geq 3, \quad i_{j} \in \{1, ..., d\}.$

All the functions above are evaluated at x.

Proof of Lemma C.17. First of all, we have that by definition

$$\mathbb{E}\left[x_1^i - x^i\right] = -\eta \mathbb{E}\left[\operatorname{sign}\left(\partial_i f_{\gamma}(x)\right)\right],\tag{30}$$

which implies

$$\mathbb{E}\bar{\Delta}_i = -\left(1 - 2\mathbb{P}\left(\partial_i f_{\gamma}(x) < 0\right)\right)\eta \quad \forall i = 1, \dots, d.$$
(31)

Second, we have that by definition

$$\mathbb{E}\left[\left(x_{1}-x\right)\left(x_{1}-x\right)^{\top}\right] = \mathbb{E}\left[\left(x_{1}-x\right)\right] \mathbb{E}\left[\left(x_{1}-x\right)^{\top}\right] + \tag{32}$$

$$\mathbb{E}\Big[\left(\operatorname{sign}\left(\nabla f_{\gamma}(x)\right) - 1 + 2\mathbb{P}\left(\nabla f_{\gamma}(x) < 0\right)\right)$$
(33)

$$\left(\operatorname{sign}\left(\nabla f_{\gamma}(x)\right) - 1 + 2\mathbb{P}\left(\nabla f_{\gamma}(x) < 0\right)\right)^{\top} \right] \eta^{2},\tag{34}$$

which implies that

$$\mathbb{E}\bar{\Delta}_i\bar{\Delta}_j = (1 - 2\mathbb{P}\left(\partial_i f_\gamma < 0\right))\left(1 - 2\mathbb{P}\left(\partial_i f_\gamma < 0\right)\right)\eta^2 + \bar{\Sigma}_{(ij)}\eta^2 \quad \forall i, j = 1, \dots, d. \tag{35}$$

Finally, by definition

$$\mathbb{E}\prod_{i=1}^{s}\bar{\Delta}_{i_{j}} = \mathcal{O}\left(\eta^{3}\right) \quad \forall s \geq 3, \quad i_{j} \in \{1, \dots, d\},\tag{36}$$

which concludes our proof.

*Proof of Theorem C.16.* To prove this result, all we need to do is check the conditions in Theorem C.7. As we apply Lemma C.6, we make the following choices:

- $b(x) = -(1 2\mathbb{P}(\nabla f_{\gamma}(x) < 0));$
- $\sigma(x) = \sqrt{\bar{\Sigma}(x)}$ .

First of all, we notice that  $\forall i = 1, \dots, d$ , it holds that

- $\mathbb{E}\bar{\Delta}_i \stackrel{\text{1. Lemma C.17}}{=} (1 2\mathbb{P}\left(\partial_i f_{\gamma}(x) < 0\right)) \eta;$
- $\mathbb{E}\Delta_i \stackrel{\text{1. Lemma C.6}}{=} (1 2\mathbb{P}\left(\partial_i f_{\gamma}(x) < 0\right)) \eta + \mathcal{O}\left(\eta^2\right).$

Therefore, we have that for some  $K_1(x) \in G$ ,

$$|\mathbb{E}\Delta_i - \mathbb{E}\bar{\Delta}_i| \le K_1(x)\eta^2, \quad \forall i = 1, \dots, d.$$
 (37)

Additionally, we notice that  $\forall i, j = 1, \dots, d$ , it holds that

- $\mathbb{E}\bar{\Delta}_i\bar{\Delta}_j \stackrel{\text{2. Lemma C.17}}{=} \left(1 2\mathbb{P}\left(\partial_i f_{\gamma}(x) < 0\right)\right) \left(1 2\mathbb{P}\left(\partial_j f_{\gamma}(x) < 0\right)\right) \eta^2 + \bar{\Sigma}_{(ij)}(x)\eta^2;$
- $\mathbb{E}\Delta_i\Delta_j \stackrel{\text{2. Lemma C.6}}{=} \left( \left(1 2\mathbb{P}\left(\partial_i f_{\gamma}(x) < 0\right)\right) \left(1 2\mathbb{P}\left(\partial_j f_{\gamma}(x) < 0\right)\right) + \bar{\Sigma}_{(ij)}(x) \right) \eta^2 + \mathcal{O}\left(\eta^3\right).$

Therefore, we have that for some  $K_2(x) \in G$ ,

$$\left| \mathbb{E}\Delta_i \Delta_j - \mathbb{E}\bar{\Delta}_i \bar{\Delta}_j \right| \le K_2(x)\eta^2, \quad \forall i, j = 1, \dots, d.$$
 (38)

Additionally, we notice that  $\forall s \geq 3, \forall i_j \in \{1, \dots, d\}$ , it holds that

- $\mathbb{E}\prod_{j=1}^{s} \bar{\Delta}_{i_j} \stackrel{\text{3. Lemma C.17}}{=} \mathcal{O}\left(\eta^3\right);$
- $\mathbb{E}\prod_{i=1}^{s} \Delta_{i_i} \stackrel{\text{3. Lemma C.6}}{=} \mathcal{O}(\eta^3).$

Therefore, we have that for some  $K_3(x) \in G$ ,

$$\left| \mathbb{E} \prod_{j=1}^{s} \Delta_{i_j} - \mathbb{E} \prod_{j=1}^{s} \bar{\Delta}_{i_j} \right| \le K_3(x)\eta^2. \tag{39}$$

Additionally, for some  $K_4(x) \in G$ ,  $\forall i_j \in \{1, ..., d\}$ ,

$$\mathbb{E} \prod_{j=1}^{3} \left| \bar{\Delta}_{(i_j)} \right|^{3. \text{ Lemma C.17}} \leq K_4(x) \eta^2. \tag{40}$$

Remark C.18. Remembering Remark C.15, and thanks to Eq. 37, Eq. 38, Eq. 39, and Eq. 40, the thesis follows from Lemma C.6 and Thm. C.7.

In all the following results, the reader will notice that all the drifts, diffusion terms, and noise assumptions are selected to guarantee that the SDE we derived for SignSGD is indeed a 1 weak approximation for SignSGD even without the mollification argument used in Li et al. [2019] to handle the regularity issues.

Corollary C.19. Let us take the same assumptions of Theorem C.16, and that the stochastic gradient is  $\nabla f_{\gamma}(x) = \nabla f(x) + Z$  such that  $Z \sim \mathcal{N}(0, \Sigma)$  that does not depend on x. Then, the following SDE provides a 1 weak approximation of the discrete update of SignSGD

$$dX_t = -Erf\left(\frac{\Sigma^{-\frac{1}{2}}\nabla f(X_t)}{\sqrt{2}}\right)dt + \sqrt{\eta}\sqrt{I_d - \operatorname{diag}\left(Erf\left(\frac{\Sigma^{-\frac{1}{2}}\nabla f(X_t)}{\sqrt{2}}\right)\right)^2}dW_t, \tag{41}$$

where the error function Erf(x) and the square are applied component-wise, and  $\Sigma = \operatorname{diag}(\sigma_1^2, \dots, \sigma_d^2)$ .

Proof of Corollary C.19. First of all, we observe that

$$1 - 2\mathbb{P}\left(\nabla f_{\gamma}(x) < 0\right) = 1 - 2\mathbb{P}\left(\nabla f(x) + \Sigma^{\frac{1}{2}} Z < 0\right) = 1 - 2\Phi\left(-\Sigma^{-\frac{1}{2}} \nabla f(x)\right),\tag{42}$$

where  $\Phi$  is the cumulative distribution function of the standardized normal distribution. Remembering that

$$\Phi(x) = \frac{1}{2} \left( 1 + \operatorname{Erf}\left(\frac{x}{\sqrt{2}}\right) \right), \tag{43}$$

we have that

$$1 - 2\mathbb{P}\left(\nabla f_{\gamma}(x) < 0\right) = 1 - 2\frac{1}{2}\left(1 + \operatorname{Erf}\left(-\frac{\Sigma^{-\frac{1}{2}}\nabla f(x)}{\sqrt{2}}\right)\right) = \operatorname{Erf}\left(\frac{\Sigma^{-\frac{1}{2}}\nabla f(x)}{\sqrt{2}}\right). \tag{44}$$

Similarly, one can prove that  $\bar{\Sigma}$  defined in 27 becomes

$$\bar{\Sigma} = I_d - \operatorname{diag}\left(\operatorname{Erf}\left(\frac{\Sigma^{-\frac{1}{2}}\nabla f(X_t)}{\sqrt{2}}\right)\right)^2. \tag{45}$$

Corollary C.20. Let us take the same assumptions of Theorem C.16, and that the stochastic gradient is  $\nabla f_{\gamma}(x) = \nabla f(x) + \sqrt{\Sigma} Z$  such that  $Z \sim t_{\nu}(0, I_d)$  that does not depend on x and  $\nu$  is a positive integer number. Then, the following SDE provides a 1 weak approximation of the discrete update of SignSGD

$$dX_t = -2\Xi \left( \Sigma^{-\frac{1}{2}} \nabla f(X_t) \right) dt + \sqrt{\eta} \sqrt{I_d - 4 \operatorname{diag} \left( \Xi \left( \Sigma^{-\frac{1}{2}} \nabla f(X_t) \right) \right)^2} dW_t, \tag{46}$$

where  $\Xi(x)$  is defined as

$$\Xi(x) := x \frac{\Gamma\left(\frac{\nu+1}{2}\right)}{\sqrt{\pi\nu}\Gamma\left(\frac{\nu}{2}\right)} {}_{2}F_{1}\left(\frac{1}{2}, \frac{\nu+1}{2}; \frac{3}{2}; -\frac{x^{2}}{\nu}\right),\tag{47}$$

and  ${}_2F_1\left(a,b;c;x\right)$  is the hypergeometric function. Above, function  $\Xi(x)$  and the square are applied component-wise, and  $\Sigma = \mathrm{diag}\left(\sigma_1^2,\cdots,\sigma_d^2\right)$ .

*Proof.* First of all, we observe that

$$1 - 2\mathbb{P}\left(\nabla f_{\gamma}(x) < 0\right) = 1 - 2\mathbb{P}\left(\nabla f(x) + \Sigma^{\frac{1}{2}} Z < 0\right) = 1 - 2F_{\nu}\left(-\Sigma^{-\frac{1}{2}} \nabla f(x)\right),\tag{48}$$

where  $F_{\nu}(x)$  is the cumulative function of a t distribution with  $\nu$  degrees of freedom. Remembering that

$$F_{\nu}(x) = \frac{1}{2} + \Xi_{\nu}(x),$$
 (49)

we have that

$$1 - 2\mathbb{P}\left(\nabla f_{\gamma}(x) < 0\right) = 1 - 2\left(\frac{1}{2} + \Xi_{\nu}\left(-\Sigma^{-\frac{1}{2}}\nabla f(x)\right)\right) = 2\Xi_{\nu}\left(\Sigma^{-\frac{1}{2}}\nabla f(x)\right). \tag{50}$$

Similarly, one can prove that  $\overline{\Sigma}$  becomes

$$\bar{\Sigma} = I_d - 4\operatorname{diag}\left(\Xi_{\nu}\left(\Sigma^{-\frac{1}{2}}\nabla f(X_t)\right)\right)^2. \tag{51}$$

**Lemma C.21.** Under the assumptions of Corollary C.19 and signal-to-noise ratio  $Y_t := \frac{\Sigma^{-\frac{1}{2}}\nabla f(X_t)}{\sqrt{2}}$ . Let m and  $q_1$  are the slope and intercept of the line secant to the graph of Erf(x) between the points (1, Erf(1)) and  $(\frac{3}{2}, Erf(\frac{3}{2}))$ , while  $q_2$  is the intercept of the line tangent to the graph of Erf(x) and slope m,  $(\mathbf{q}^+)_i := \begin{cases} q_2 & \text{if } \partial_i f(x) > 0 \\ -q_1 & \text{if } \partial_i f(x) < 0 \end{cases}$ ,  $(\mathbf{q}^-)_i := \begin{cases} q_1 & \text{if } \partial_i f(x) > 0 \\ -q_2 & \text{if } \partial_i f(x) < 0 \end{cases}$ , and  $\hat{q} := \max(q_1, q_2)$ . Then, the dynamics of SignSGD exhibits three **phases**:

1. **Phase 1:** If  $|Y_t| > \frac{3}{2}$ , the SDE coincides with the ODE of SignGD:

$$dX_t = -\operatorname{sign}(\nabla f(X_t))dt; \tag{52}$$

2. **Phase 2:** If  $1 < |Y_t| < \frac{3}{2}$ :

(a) 
$$mY_t + \mathbf{q}^- \le \frac{d\mathbb{E}[X_t]}{dt} \le mY_t + \mathbf{q}^+;$$

(b) 
$$\mathbb{P}\left[\|X_t - \mathbb{E}[X_t]\|_2^2 > a\right] \leq \frac{\eta}{a} \left(d - \|mY_t + \mathbf{q}^-\|_2^2\right);$$

3. **Phase 3:** If  $|Y_t| < 1$ , the SDE is

$$dX_t = -\sqrt{\frac{2}{\pi}} \Sigma^{-\frac{1}{2}} \nabla f(X_t) dt + \sqrt{\eta} \sqrt{I_d - \frac{2}{\pi} \operatorname{diag} \left( \Sigma^{-\frac{1}{2}} \nabla f(X_t) \right)^2} dW_t.$$
 (53)

*Proof of Lemma C.21.* Exploiting the regularity of the Erf function, we approximate the SDE in Eq. 41 in three different regions:

1. **Phase 1:** If  $|x| > \frac{3}{2}$ ,  $\operatorname{Erf}(x) \sim \operatorname{sign}(x)$ . Therefore, if  $\left| \frac{\Sigma^{-\frac{1}{2}} \nabla f(X_t)}{\sqrt{2}} \right| > \frac{3}{2}$ ,

(a) 
$$\operatorname{Erf}\left(\frac{\Sigma^{-\frac{1}{2}}\nabla f(X_t)}{\sqrt{2}}\right) \sim \operatorname{sign}\left(\frac{\Sigma^{-\frac{1}{2}}\nabla f(X_t)}{\sqrt{2}}\right) = \operatorname{sign}\left(\nabla f(X_t)\right);$$

(b) 
$$\operatorname{Erf}\left(\frac{\Sigma^{-\frac{1}{2}}\nabla f(X_t)}{\sqrt{2}}\right)^2 \sim \operatorname{sign}\left(\frac{\Sigma^{-\frac{1}{2}}\nabla f(X_t)}{\sqrt{2}}\right)^2 = (1,\dots,1).$$

Therefore,

$$dX_{t} = -\operatorname{Erf}\left(\frac{\Sigma^{-\frac{1}{2}}\nabla f(X_{t})}{\sqrt{2}}\right)dt + \sqrt{\eta}\sqrt{I_{d} - \operatorname{diag}\left(\operatorname{Erf}\left(\frac{\Sigma^{-\frac{1}{2}}\nabla f(X_{t})}{\sqrt{2}}\right)\right)^{2}}dW_{t}$$

$$\sim -\operatorname{sign}(\nabla f(X_{t})); \tag{54}$$

2. Phase 2: Let m and  $q_1$  are the slope and intercept of the line secant to the graph of  $\operatorname{Erf}(x)$  between the points  $(1,\operatorname{Erf}(1))$  and  $(\frac{3}{2},\operatorname{Erf}(\frac{3}{2}))$ , while  $q_2$  is the intercept of the line tangent to the graph of  $\operatorname{Erf}(x)$  and slope m. If  $1 < x < \frac{3}{2}$ , we have that

$$mx + q_1 < \text{Erf}(x) < mx + q_2. \tag{55}$$

Analogously, if  $-\frac{3}{2} < x < -1$ 

$$mx - q_2 < \operatorname{Erf}(x) < mx - q_1. \tag{56}$$

Therefore, we have that if  $1 < \left| \frac{\Sigma^{-\frac{1}{2}} \nabla f(X_t)}{\sqrt{2}} \right| < \frac{3}{2}$ , then

(a)

$$\frac{m}{\sqrt{2}} \Sigma^{-\frac{1}{2}} \nabla f(X_t) + \mathbf{q}^- < \operatorname{Erf}\left(\frac{\Sigma^{-\frac{1}{2}} \nabla f(X_t)}{\sqrt{2}}\right) < \frac{m}{\sqrt{2}} \Sigma^{-\frac{1}{2}} \nabla f(X_t) + \mathbf{q}^+, \tag{57}$$

where

$$(\mathbf{q}^+)_i := \begin{cases} q_2 & \text{if } \partial_i f(x) > 0\\ -q_1 & \text{if } \partial_i f(x) < 0 \end{cases}, \tag{58}$$

and

$$(\mathbf{q}^{-})_{i} := \begin{cases} q_{1} & \text{if } \partial_{i} f(x) > 0\\ -q_{2} & \text{if } \partial_{i} f(x) < 0 \end{cases}, \tag{59}$$

Therefore,

$$-\frac{m}{\sqrt{2}} \Sigma^{-\frac{1}{2}} \nabla f(X_t) - \mathbf{q}^+ \le \frac{d\mathbb{E}\left[X_t\right]}{dt} \le -\frac{m}{\sqrt{2}} \Sigma^{-\frac{1}{2}} \nabla f(X_t) - \mathbf{q}^-; \tag{60}$$

(b) Similar to the above,

$$\left(\frac{m}{\sqrt{2}}\Sigma^{-\frac{1}{2}}\nabla f(X_t) + \mathbf{q}^{-}\right)^{2} \leq \operatorname{Erf}\left(\frac{\Sigma^{-\frac{1}{2}}\nabla f(X_t)}{\sqrt{2}}\right)^{2} \leq \left(\frac{m}{\sqrt{2}}\Sigma^{-\frac{1}{2}}\nabla f(X_t) + \mathbf{q}^{+}\right)^{2}.$$

Therefore,

$$\mathbb{P}\left[\|X_{t} - \mathbb{E}\left[X_{t}\right]\|_{2}^{2} > a\right] \leq \mathbb{P}\left[\exists i \text{ s.t. } |X_{t}^{i} - \mathbb{E}\left[X_{t}^{i}\right]|^{2} > a\right] \\
\leq \sum_{i} \mathbb{P}\left[|X_{t}^{i} - \mathbb{E}\left[X_{t}^{i}\right]| > \sqrt{a}\right] \tag{61}$$

$$\leq \frac{\eta}{a} \sum_{i} \left( 1 - \operatorname{Erf}\left(\frac{\sum_{i}^{-\frac{1}{2}} \partial_{i} f(X_{t})}{\sqrt{2}}\right)^{2} \right)$$
 (62)

$$<\frac{\eta}{a}\left(d-\|\frac{m}{\sqrt{2}}\Sigma^{-\frac{1}{2}}\nabla f(X_t)+\mathbf{q}^-\|_2^2\right).$$
 (63)

3. Phase 3: If |x| < 1,  $\operatorname{Erf}(x) \sim \frac{2}{\sqrt{\pi}}x$ . Therefore, if  $\left|\frac{\Sigma^{-\frac{1}{2}}\nabla f(X_t)}{\sqrt{2}}\right| < 1$ ,

(a) 
$$\operatorname{Erf}\left(\frac{\Sigma^{-\frac{1}{2}}\nabla f(X_t)}{\sqrt{2}}\right) \sim \sqrt{\frac{2}{\pi}}\Sigma^{-\frac{1}{2}}\nabla f(X_t);$$

(b) 
$$\left(\operatorname{Erf}\left(\frac{\Sigma^{-\frac{1}{2}}\nabla f(X_t)}{\sqrt{2}}\right)\right)^2 \sim \frac{2}{\pi}\left(\Sigma^{-\frac{1}{2}}\nabla f(X_t)\right)^2$$
.

Therefore,

$$dX_{t} = -\operatorname{Erf}\left(\frac{\Sigma^{-\frac{1}{2}}\nabla f(X_{t})}{\sqrt{2}}\right)dt + \sqrt{\eta}\sqrt{I_{d} - \operatorname{diag}\left(\operatorname{Erf}\left(\frac{\Sigma^{-\frac{1}{2}}\nabla f(X_{t})}{\sqrt{2}}\right)\right)^{2}}dW_{t}$$

$$\sim -\sqrt{\frac{2}{\pi}}\Sigma^{-\frac{1}{2}}\nabla f(X_{t})dt + \sqrt{\eta}\sqrt{I_{d} - \frac{2}{\pi}\operatorname{diag}\left(\Sigma^{-\frac{1}{2}}\nabla f(X_{t})\right)^{2}}dW_{t}.$$
(64)

**Lemma C.22** (Dynamics of Expected Loss). Let f be  $\mu$ -strongly convex,  $Tr(\nabla^2 f(x)) \leq \mathcal{L}_{\tau}$ , and  $S_t := f(X_t) - f(X_*)$ . Then, during

1. Phase 1, the dynamics will stop before  $t_* = 2\sqrt{\frac{S_0}{\mu}}$  because  $S_t \leq \frac{1}{4} \left(\sqrt{\mu}t - 2\sqrt{S_0}\right)^2$ ;

2. Phase 2 with 
$$\Delta := \left(\frac{m}{\sqrt{2}\sigma_{max}} + \frac{\eta\mu m^2}{4\sigma_{max}^2}\right)$$
:  $\mathbb{E}[S_t] \leq S_0 e^{-2\mu\Delta t} + \frac{\eta}{2} \frac{\left(\mathcal{L}_{\tau} - \mu d\hat{q}^2\right)}{2\mu\Delta} \left(1 - e^{-2\mu\Delta t}\right)$ ;

3. Phase 3 with 
$$\Delta := \left(\sqrt{\frac{2}{\pi}} \frac{1}{\sigma_{max}} + \frac{\eta}{\pi} \frac{\mu}{\sigma_{max}^2}\right)$$
:  $\mathbb{E}[S_t] \leq S_0 e^{-2\mu\Delta t} + \frac{\eta}{2} \frac{\mathcal{L}_{\tau}}{2\mu\Delta} \left(1 - e^{-2\mu\Delta t}\right)$ .

*Proof of Lemma C.22.* We prove each point by leveraging the shape of the law of  $X_t$  derived in Lemma C.21:

#### 1. Phase 1:

$$d(f(X_t) - f(X_t)) = -\nabla f(X_t) \operatorname{sign}(\nabla f(X_t)) dt = -\|\nabla f(X_t)\|_1 dt \le -\|\nabla f(X_t)\|_2 dt$$
 (65)

Since f is  $\mu - PL$ , we have that  $-\|\nabla f(X_t)\|_2^2 < -2\mu(f(X_t) - f(X_*))$ , which implies that

$$f(X_t) - f(X_*) \le \frac{1}{4} \left( \sqrt{\mu}t - 2\sqrt{f(X_0) - f(X_*)} \right)^2,$$
 (66)

meaning that the dynamics will stop before  $t_* = 2\sqrt{\frac{f(X_0) - f(X_*)}{\mu}}$ ;

2. **Phase 2:** By applying the Itô Lemma to  $f(X_t) - f(X_*)$  and that

$$\frac{m}{\sqrt{2}} \Sigma^{-\frac{1}{2}} \nabla f(X_t) + \mathbf{q}^- < \operatorname{Erf}\left(\frac{\Sigma^{-\frac{1}{2}} \nabla f(X_t)}{\sqrt{2}}\right) < \frac{m}{\sqrt{2}} \Sigma^{-\frac{1}{2}} \nabla f(X_t) + \mathbf{q}^+, \tag{67}$$

we have that if  $\hat{q} := \max(q_1, q_2)$ ,

$$d(f(X_t) - f(X_*)) \le -\left(\frac{m}{\sqrt{2}} \Sigma^{-\frac{1}{2}} \nabla f(X_t) + \mathbf{q}^{-}\right)^{\top} \nabla f(X_t) dt + \mathcal{O}(\text{Noise})$$
(68)

$$+ \frac{\eta}{2} \operatorname{Tr} \left[ \nabla^2 f(X_t) \left( I_d - \operatorname{diag} \left( \frac{m}{\sqrt{2}} \Sigma^{-\frac{1}{2}} \nabla f(X_t) + \mathbf{q}^{-} \right)^2 \right) \right] dt \qquad (69)$$

$$\leq -\frac{m}{\sqrt{2}} \frac{1}{\sigma_{\max}} \|\nabla f(X_t)\|_2^2 dt - \hat{q} \|\nabla f(X_t)\|_1 dt + \frac{\eta \mathcal{L}_\tau}{2} dt \tag{70}$$

$$-\frac{\eta\mu}{2} \|\frac{m}{\sqrt{2}} \Sigma^{-\frac{1}{2}} \nabla f(X_t) + \mathbf{q}^-\|_2^2 dt + \mathcal{O}(\text{Noise})$$
 (71)

$$\leq -\frac{m}{\sqrt{2}} \frac{1}{\sigma_{\max}} \|\nabla f(X_t)\|_2^2 dt - \hat{q} \|\nabla f(X_t)\|_1 dt + \frac{\eta \mathcal{L}_\tau}{2} dt$$
 (72)

$$-\frac{\eta \mu m^2}{4\sigma_{\max}^2} \|\nabla f(X_t)\|_2^2 dt - \frac{\eta \mu d\hat{q}^2}{2} dt - \frac{\sqrt{2}m\hat{q}}{\sigma_{\max}} \|\nabla f(X_t)\|_1 dt$$
 (73)

$$+\mathcal{O}(\text{Noise})$$
 (74)

$$\leq -2\mu \left(\frac{m}{\sqrt{2}\sigma_{\max}} + \frac{\eta\mu m^2}{4\sigma_{\max}^2}\right) (f(X_t) - f(X_*))dt \tag{75}$$

$$+\frac{\eta}{2}\left(\mathcal{L}_{\tau} - \mu d\hat{q}^2\right)dt + \mathcal{O}(\text{Noise}),\tag{76}$$

which implies that if  $k := 2\mu \left( \frac{m}{\sqrt{2}\sigma_{\max}} + \frac{\eta \mu m^2}{4\sigma_{\max}^2} \right)$ ,

$$\mathbb{E}[f(X_t) - f(X_*)] \le (f(X_0) - f(X_*))e^{-kt} + \frac{\eta \left(\mathcal{L}_\tau - \mu d\hat{q}^2\right)}{2k} \left(1 - e^{-kt}\right). \tag{77}$$

3. **Phase 3:** By applying the Itô Lemma to  $f(X_t) - f(X_*)$ , we have that:

$$d(f(X_t) - f(X_*)) = -\sqrt{\frac{2}{\pi}} \nabla f(X_t)^{\top} \Sigma^{-\frac{1}{2}} \nabla f(X_t) dt + \mathcal{O}(\text{Noise})$$
(78)

$$+ \frac{\eta}{2} \operatorname{Tr} \left( \left( I_d - \frac{2}{\pi} \operatorname{diag} \left( \Sigma^{-\frac{1}{2}} \nabla f(X_t) \right)^2 \right) \nabla^2 f(X_t) \right) dt \tag{79}$$

$$\leq -\sqrt{\frac{2}{\pi}} \frac{1}{\sigma_{\text{max}}} \|\nabla f(X_t)\|_2^2 dt + \mathcal{O}(\text{Noise})$$
(80)

$$+ \frac{\eta}{2} \operatorname{Tr}\left(\nabla^2 f(X_t)\right) dt - \frac{\eta}{\pi} \frac{\mu}{\sigma_{\max}^2} \|\nabla f(X_t)\|_2^2 dt \tag{81}$$

$$\leq -\left(\sqrt{\frac{2}{\pi}}\frac{1}{\sigma_{\max}} + \frac{\eta}{\pi}\frac{\mu}{\sigma_{\max}^2}\right) \|\nabla f(X_t)\|_2^2 dt \tag{82}$$

$$+\frac{\eta}{2}Tr(\nabla^2 f(X_t))dt + \mathcal{O}(\text{Noise})$$
(83)

Since f is  $\mu$ -Strongly Convex, f is also  $\mu$ -PL. Therefore, we have

$$d(f(X_t) - f(X_*)) \le -2\mu \left(\sqrt{\frac{2}{\pi}} \frac{1}{\sigma_{\max}} + \frac{\eta}{\pi} \frac{\mu}{\sigma_{\max}^2}\right) (f(X_t) - f(X_*))dt$$
 (84)

$$+\frac{\eta}{2}Tr(\nabla^2 f(X_t))dt + \mathcal{O}(\text{Noise}). \tag{85}$$

Therefore,

$$d\mathbb{E}[f(X_t) - f(X_*)] \le -2\mu \left(\sqrt{\frac{2}{\pi}} \frac{1}{\sigma_{\max}} + \frac{\eta}{\pi} \frac{\mu}{\sigma_{\max}^2}\right) \left(\mathbb{E}[f(X_t) - f(X_*)]\right) dt + \frac{\eta}{2} \mathcal{L}_{\tau} dt, \tag{86}$$

which implies that if  $k := 2\mu \left( \sqrt{\frac{2}{\pi}} \frac{1}{\sigma_{\text{max}}} + \frac{\eta}{\pi} \frac{\mu}{\sigma_{\text{max}}^2} \right)$ ,

$$\mathbb{E}[f(X_t) - f(X_*)] \le (f(X_0) - f(X_*))e^{-kt} + \frac{\eta \mathcal{L}_\tau}{2k} \left(1 - e^{-kt}\right). \tag{87}$$

We can weaken the regularity of f from  $\mu$ -strongly convex to  $\mu$ -PL: This results in less tight bounds as expected.

**Lemma C.23** (Dynamics of Expected Loss). Let f be  $\mu$ -PL, L-smooth, and  $S_t := f(X_t) - f(X_*)$ . Then, during

- 1. Phase 1, the dynamics will stop before  $t_* = 2\sqrt{\frac{S_0}{\mu}}$  because  $S_t \leq \frac{1}{4} \left(\sqrt{\mu}t 2\sqrt{S_0}\right)^2$ ;
- 2. Phase 2 with  $\Delta := \frac{m}{\sqrt{2}\sigma_{max}}$ :  $\mathbb{E}[S_t] \leq S_0 e^{-2\mu\Delta t} + \frac{\eta Ld}{4\mu\Delta} (1 e^{-2\mu\Delta t})$ ;
- 3. Phase 3 with  $\Delta := \sqrt{\frac{2}{\pi}} \frac{1}{\sigma_{max}}$ :  $\mathbb{E}[S_t] \leq S_0 e^{-2\mu\Delta t} + \frac{\eta L d}{4\mu\Delta} \left(1 e^{-2\mu\Delta t}\right)$ .

Proof of Lemma C.22. We prove each point by leveraging the shape of the law of  $X_t$  derived in Lemma C.21:

#### 1. **Phase 1:**

$$d(f(X_t) - f(X_t)) = -\nabla f(X_t) \operatorname{sign}(\nabla f(X_t)) dt = -\|\nabla f(X_t)\|_1 dt \le -\|\nabla f(X_t)\|_2 dt.$$
 (88)

Since f is  $\mu - PL$ , we have that  $-\|\nabla f(X_t)\|_2^2 < -2\mu(f(X_t) - f(X_*))$ , which implies that

$$f(X_t) - f(X_*) \le \frac{1}{4} \left( \sqrt{\mu}t - 2\sqrt{f(X_0) - f(X_*)} \right)^2,$$
 (89)

meaning that the dynamics will stop before  $t_* = 2\sqrt{\frac{f(X_0) - f(X_*)}{\mu}}$ ;

2. **Phase 2:** By applying the Itô Lemma to  $f(X_t) - f(X_*)$  and that

$$\frac{m}{\sqrt{2}} \Sigma^{-\frac{1}{2}} \nabla f(X_t) + \mathbf{q}^- < \operatorname{Erf}\left(\frac{\Sigma^{-\frac{1}{2}} \nabla f(X_t)}{\sqrt{2}}\right) < \frac{m}{\sqrt{2}} \Sigma^{-\frac{1}{2}} \nabla f(X_t) + \mathbf{q}^+, \tag{90}$$

we have that if  $\hat{q} := \max(q_1, q_2)$ ,

$$d(f(X_t) - f(X_*)) \le -\left(\frac{m}{\sqrt{2}}\Sigma^{-\frac{1}{2}}\nabla f(X_t) + \mathbf{q}^{-}\right)^{\top}\nabla f(X_t)dt + \mathcal{O}(\text{Noise})$$
(91)

$$+ \frac{\eta}{2} \operatorname{Tr} \left[ \nabla^2 f(X_t) \left( I_d - \operatorname{diag} \left( \frac{m}{\sqrt{2}} \Sigma^{-\frac{1}{2}} \nabla f(X_t) + \mathbf{q}^- \right)^2 \right) \right] dt \qquad (92)$$

$$\leq -\frac{m}{\sqrt{2}} \frac{1}{\sigma_{\max}} \|\nabla f(X_t)\|_2^2 dt - \hat{q} \|\nabla f(X_t)\|_1 dt + \frac{\eta L d}{2} dt \tag{93}$$

$$\leq -2\mu \frac{m}{\sqrt{2}\sigma_{\text{max}}} (f(X_t) - f(X_*))dt + \frac{\eta Ld}{2}dt + \mathcal{O}(\text{Noise}), \tag{94}$$

which implies that if  $\Delta := \frac{m}{\sqrt{2}\sigma_{\max}}$ ,

$$\mathbb{E}[f(X_t) - f(X_*)] \le (f(X_0) - f(X_*))e^{-2\mu\Delta t} + \frac{\eta Ld}{4\mu\Delta} \left(1 - e^{-2\mu\Delta t}\right). \tag{95}$$

3. Phase 3: By applying the Itô Lemma to  $f(X_t) - f(X_*)$ , we have that:

$$d(f(X_t) - f(X_*)) = -\sqrt{\frac{2}{\pi}} \nabla f(X_t)^{\top} \Sigma^{-\frac{1}{2}} \nabla f(X_t) dt + \mathcal{O}(\text{Noise}) + \frac{\eta L d}{2} dt$$
 (96)

$$\leq -\sqrt{\frac{2}{\pi}} \frac{1}{\sigma_{\text{max}}} \|\nabla f(X_t)\|_2^2 dt + \mathcal{O}(\text{Noise}) + \frac{\eta L d}{2} dt$$
 (97)

Since f is  $\mu$ -PL, we have

$$d(f(X_t) - f(X_*)) \le -2\mu\sqrt{\frac{2}{\pi}} \frac{1}{\sigma_{\text{max}}} (f(X_t) - f(X_*))dt + \frac{\eta L d}{2} dt + \mathcal{O}(\text{Noise}).$$
 (98)

Therefore, for  $\Delta := \sqrt{\frac{2}{\pi}} \frac{1}{\sigma_{\text{max}}}$ ,

$$\mathbb{E}[f(X_t) - f(X_*)] \le (f(X_0) - f(X_*))e^{-2\mu\Delta t} + \frac{\eta Ld}{4\mu\Delta} \left(1 - e^{-2\mu\Delta t}\right). \tag{99}$$

We can weaken the regularity of f from  $\mu$ -PL to L-Smooth: Of course, we can only bound the expected norm of the gradient.

**Lemma C.24.** Under the assumptions of Lemma 3.5, for any step size scheduler  $\eta_t$  such that

$$\int_{0}^{\infty} \eta_{s} ds = \infty \text{ and } \lim_{t \to \infty} \eta_{t} = 0 \implies \mathbb{E}[f(X_{t}) - f(X_{*})] \stackrel{t \to \infty}{\to} 0.$$
 (100)

*Proof of Lemma C.24.* For any scheduler  $\eta_k$  used in

$$x_{k+1} = x_k - \eta \eta_k \operatorname{sign} \left( f_{\gamma_k}(x_k) \right), \tag{101}$$

the SDE of Phase 3 is

$$dX_t = -\sqrt{\frac{2}{\pi}} \Sigma^{-\frac{1}{2}} \nabla f(X_t) \eta_t dt + \sqrt{\eta} \eta_t \sqrt{I_d - \frac{2}{\pi} \operatorname{diag} \left( \Sigma^{-\frac{1}{2}} \nabla f(X_t) \right)^2} dW_t.$$
 (102)

Therefore, analogously to the calculations in Lemma C.22, we have that

$$\mathbb{E}[f(X_t) - f(X_*)] \le \frac{f(X_0) - f(X_*) + \frac{\eta \mathcal{L}_\tau}{2} \int_0^t e^{2\mu \int_0^s \left(\sqrt{\frac{2}{\pi}} \frac{1}{\sigma_{\max}} \eta_l + \frac{\eta}{\pi} \frac{\mu}{\sigma_{\max}^2} \eta_l^2\right) dl} \eta_s^2 ds}{e^{2\mu \int_0^t \left(\sqrt{\frac{2}{\pi}} \frac{1}{\sigma_{\max}} \eta_s + \frac{\eta}{\pi} \frac{\mu}{\sigma_{\max}^2} \eta_s^2\right) ds}}.$$
 (103)

Therefore, using l'Hôpital's rule we have that

$$\int_0^\infty \eta_s ds = \infty \text{ and } \lim_{t \to \infty} \eta_t = 0 \implies \mathbb{E}[f(X_t) - f(X_*)] \stackrel{t \to \infty}{\to} 0.$$
 (104)

**Lemma C.25.** Let  $H = \text{diag}(\lambda_1, \dots, \lambda_d)$  and  $M_t := e^{-2\left(\sqrt{\frac{2}{\pi}} \Sigma^{-\frac{1}{2}} H + \frac{\eta}{\pi} \Sigma^{-1} H^2\right)t}$ . Then,

1. 
$$\mathbb{E}[X_t] = e^{-\sqrt{\frac{2}{\pi}}\Sigma^{-\frac{1}{2}}Ht}X_0;$$

2. 
$$Var\left[X_{t}\right] = \left(M_{t} - e^{-2\sqrt{\frac{2}{\pi}}\Sigma^{-\frac{1}{2}}Ht}\right)X_{0}^{2} + \frac{\eta}{2}\left(\sqrt{\frac{2}{\pi}}I_{d} + \frac{\eta}{\pi}H\Sigma^{-\frac{1}{2}}\right)^{-1}H^{-1}\Sigma^{\frac{1}{2}}\left(I_{d} - M_{t}\right).$$

*Proof of Lemma C.25.* The proof is banal: The expected value derivation leverages the martingale property of the Brownian motion while that of the variance uses the Ito Isomerty.  $\Box$ 

**Lemma C.26.** Let  $H = \operatorname{diag}(\lambda_1, \dots, \lambda_d)$ . Then,  $\mathbb{E}\left[\frac{X_t^\top H X_t}{2}\right]$  is equal to

$$\sum_{i=1}^{d} \frac{\lambda_i (X_0^i)^2}{2} e^{-2\lambda_i \left(\sqrt{\frac{2}{\pi}} \frac{1}{\sigma_i} + \frac{\lambda_i \eta}{\pi \sigma_i^2}\right) t} + \frac{\eta}{4 \left(\sqrt{\frac{2}{\pi}} \frac{1}{\sigma_i} + \frac{\lambda_i \eta}{\pi \sigma_i^2}\right)} \left(1 - e^{-2\lambda_i \left(\sqrt{\frac{2}{\pi}} \frac{1}{\sigma_i} + \frac{\lambda_i \eta}{\pi \sigma_i^2}\right) t}\right). \tag{105}$$

*Proof of Lemma C.26.* Since the matrix H is diagonal, we focus on a single component. We apply the Ito Lemma to  $\frac{\lambda_i(X_i^t)^2}{2}$ :

$$d\left(\frac{\lambda_i(X_t^i)^2}{2}\right) = -2\sqrt{\frac{2}{\pi}}\frac{\lambda_i}{\sigma_i}\frac{\lambda_i(X_t^i)^2}{2}dt + \frac{\eta\lambda_i}{2}dt - \frac{2\lambda_i^2\eta}{\pi\sigma_i^2}\frac{\lambda_i(X_t^i)^2}{2}dt + \mathcal{O}(\text{Noise}), \tag{106}$$

which implies that

$$\mathbb{E}\left[\frac{\lambda_i(X_t^i)^2}{2}\right] = \frac{\lambda_i(X_0^i)^2}{2}e^{-2\left(\sqrt{\frac{2}{\pi}}\frac{\lambda_i}{\sigma_i} + \frac{\lambda_i^2\eta}{\pi\sigma_i^2}\right)t} + \frac{\eta}{4\left(\sqrt{\frac{2}{\pi}}\frac{1}{\sigma_i} + \frac{\lambda_i\eta}{\pi\sigma_i^2}\right)}\left(1 - e^{-2\left(\sqrt{\frac{2}{\pi}}\frac{\lambda_i}{\sigma_i} + \frac{\lambda_i^2\eta}{\pi\sigma_i^2}\right)t}\right). \tag{107}$$

Therefore,

$$\mathbb{E}\left[\frac{X_t^{\top} H X_t}{2}\right] = \sum_{i=1}^d \frac{\lambda_i (X_0^i)^2}{2} e^{-2\lambda_i \left(\sqrt{\frac{2}{\pi}} \frac{1}{\sigma_i} + \frac{\lambda_i \eta}{\pi \sigma_i^2}\right) t} + \frac{\eta}{4\left(\sqrt{\frac{2}{\pi}} \frac{1}{\sigma_i} + \frac{\lambda_i \eta}{\pi \sigma_i^2}\right)} \left(1 - e^{-2\lambda_i \left(\sqrt{\frac{2}{\pi}} \frac{1}{\sigma_i} + \frac{\lambda_i \eta}{\pi \sigma_i^2}\right) t}\right). \tag{108}$$

**Lemma C.27.** Under the assumptions of Corollary C.20, where  $\nabla f_{\gamma}(x) = \nabla f(x) + \sqrt{\Sigma}Z$ , we have that the dynamics of SignSGD in **Phase 3** is:

$$dX_t = -\sqrt{\frac{1}{2}} \Sigma^{-\frac{1}{2}} \nabla f(X_t) dt + \sqrt{\eta} \sqrt{I_d - \frac{1}{2} \operatorname{diag} \left(\Sigma^{-\frac{1}{2}} \nabla f(X_t)\right)^2} dW_t.$$
 (109)

Proof of lemma C.27. We apply Eq. 46 with  $\nu=2$  and linearly approximate  $\Xi(x)$  as |x|<1, where  $2\Xi(x)\sim \frac{x}{\sqrt{2}}$ .

## C.5 Alternative Noise Assumptions

In this subsection, we report the consequences of assuming different noise structures. We do not provide the proofs as they mimic those of Corollary C.19 and Lemma C.21. We validate our results in Figure 7.

Assumption from [Ziyin et al., 2021]. As per Eq. (16) in Corollary 2 of [Ziyin et al., 2021], we take  $\Sigma := \sigma^2 f(x_*) \nabla^2 f(x_*)$ , where we added the constant  $\sigma^2$  as a parameter to control the scale of the noise and  $f(x_*) > 0$ . Under this assumption, we have that for  $Y_t := \frac{\nabla^2 f(x_*)^{-\frac{1}{2}} \nabla f(X_t)}{\sqrt{2\nabla f(x_*)} \sigma}$  and  $\mathcal{S}_d(X_t) := \mathbb{E}_{\gamma}[(\operatorname{sign}(\nabla f_{\gamma}(X_t))(\operatorname{sign}(\nabla f_{\gamma}(X_t))^{\top}], \operatorname{Corollary C.19}$  becomes:

$$dX_t = -\operatorname{Erf}(Y_t) dt + \sqrt{\eta} \sqrt{S_d(X_t) - \operatorname{Erf}(Y_t) \operatorname{Erf}(Y_t)^{\top}} dW_t.$$
(110)

As a consequence, Lemma C.21 becomes:

**Lemma C.28.** Let f be  $\mu$ -strongly convex,  $Tr(\nabla^2 f(x)) \leq \mathcal{L}_{\tau}$ ,  $\lambda_{max}$  be the largest eigenvalue of  $\nabla^2 f(x_*)$ , and  $S_t := f(X_t) - f(x_*)$ . Then, during

1. Phase 1, the loss will reach 0 before  $t_* = 2\sqrt{\frac{S_0}{\mu}}$  because  $S_t \leq \frac{1}{4} \left(\sqrt{\mu}t - 2\sqrt{S_0}\right)^2$ ;

2. Phase 2 with 
$$\Delta := \left(\frac{m}{\sqrt{2f(x_*)}\sigma_{max}\sqrt{\lambda_{max}}} + \frac{\eta\mu m^2}{4f(x_*)\sigma_{max}^2\lambda_{max}}\right)$$
:  $\mathbb{E}[S_t] \leq S_0 e^{-2\mu\Delta t} + \frac{\eta}{2} \frac{\left(\mathcal{L}_{\tau} - \mu d\hat{q}^2\right)}{2\mu\Delta} \left(1 - e^{-2\mu\Delta t}\right)$ ;

$$3. \ \ Phase \ 3 \ with \ \Delta := \left(\sqrt{\frac{2}{\pi}} \frac{1}{\sqrt{f(x_*)}\sigma_{max}\sqrt{\lambda_{max}}} + \frac{\eta}{\pi} \frac{\mu}{f(x_*)\sigma_{max}^2\lambda_{max}}\right) \colon \mathbb{E}[S_t] \leq S_0 e^{-2\mu\Delta t} + \frac{\eta}{2} \frac{\mathcal{L}_\tau}{2\mu\Delta} \left(1 - e^{-2\mu\Delta t}\right).$$

Assumption from [Wojtowytsch, 2024]. [Wojtowytsch, 2024] discusses two possible assumptions on  $\Sigma$ :  $\|\Sigma(x)\| \leq Cf(x)$  and  $\|\Sigma(x)\| \leq Cf(x)$   $[1+|x|^2]$ . As Section 2.4, they ultimately use  $\Sigma = Cf(x)I_d$ . Therefore, we take  $\Sigma := \sigma^2 f(x)I_d$ , where we changed the constant to  $\sigma^2$  to maintain consistency with the rest of our paper. Under this assumption, we have that for  $Y_t := \frac{\nabla f(X_t)}{\sqrt{2f(x)}\sigma}$ , Corollary C.19 becomes:

$$dX_t = -\operatorname{Erf}(Y_t) dt + \sqrt{\eta} \sqrt{I_d - \operatorname{diag}(\operatorname{Erf}(Y_t))^2} dW_t.$$
(111)

As a consequence, Lemma C.21 becomes:

**Lemma C.29.** Let f be  $\mu$ -strongly convex,  $Tr(\nabla^2 f(x)) \leq \mathcal{L}_{\tau}$ , and  $S_t := f(X_t) - f(X_*)$ . Then, during

- 1. Phase 1, the loss will reach 0 before  $t_* = 2\sqrt{\frac{S_0}{\mu}}$  because  $S_t \leq \frac{1}{4} \left(\sqrt{\mu}t 2\sqrt{S_0}\right)^2$ ;
- 2. Phase 2 with  $\beta := \frac{\eta}{2} \left( \mathcal{L}_{\tau} \mu d\hat{q}^2 \frac{m^2 \mu^2}{\sigma^2} \right)$  and  $\alpha := \frac{\sqrt{2}m\mu}{\sigma}$ ,

$$\mathbb{E}[S_t] \le \frac{\beta^2 \left( \mathcal{W}\left( \frac{(\beta + \sqrt{S_0}\alpha)}{\beta} \exp\left( -\frac{\alpha^2 t - 2\sqrt{S_0}\alpha}{2\beta} - 1 \right) \right) + 1 \right)^2}{\alpha^2} \xrightarrow{t \to \infty} \frac{\beta^2}{\alpha^2}; \tag{112}$$

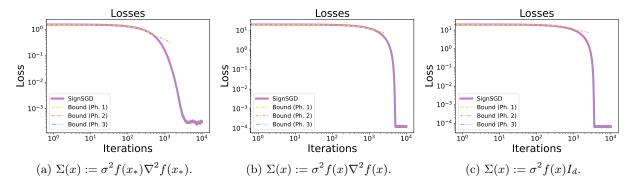


Figure 7: Empirical validation of the bounds for SignSGD derived for the noise structure:  $\Sigma(x) := \sigma^2 f(x_*) \nabla^2 f(x_*)$  (left),  $\Sigma(x) := \sigma^2 f(x) \nabla^2 f(x)$  (center),  $\Sigma(x) := \sigma^2 f(x) I_d$  (right). Each empirical validation has been carried out on strongly convex quadratic loss functions. The experiments are averaged over 500 runs.

3. Phase 3 with 
$$\beta := \eta \left( \frac{\mathcal{L}_{\tau}}{2} - \frac{2\mu^2}{\pi \sigma^2} \right)$$
 and  $\alpha := 2\sqrt{\frac{2}{\pi}} \frac{\mu}{\sigma}$ ,
$$\mathbb{E}[S_t] \le \frac{\beta^2 \left( \mathcal{W} \left( \frac{(\beta + \sqrt{S_0}\alpha)}{\beta} \exp\left( -\frac{\alpha^2 t - 2\sqrt{S_0}\alpha}{2\beta} - 1 \right) \right) + 1 \right)^2}{\alpha^2} \overset{t \to \infty}{\to} \frac{\beta^2}{\alpha^2}, \tag{113}$$

where W is the Lambert W function.

Assumption from [Wu et al., 2022]. [Wu et al., 2022] proposes a novel structure of  $\Sigma$  as being aligned with the Fisher Information Matrix and proportional to the loss function. Consistently with this, we take  $\Sigma := \sigma^2 f(x) \nabla^2 f(x)$ , where we changed the constants to  $\sigma^2$  to maintain consistency with the rest of our paper. Under this assumption, we have that for  $Y_t := \frac{(\nabla^2 f(X_t))^{-\frac{1}{2}} \nabla f(X_t)}{\sqrt{2\nabla f(x)}\sigma}$  and  $\mathcal{S}_d(X_t) := \mathbb{E}_{\gamma}[(\operatorname{sign}(\nabla f_{\gamma}(X_t))(\operatorname{sign}(\nabla f_{\gamma}(X_t))^{\top}], \operatorname{Corollary C.19}$  becomes:

$$dX_t = -\operatorname{Erf}(Y_t) dt + \sqrt{\eta} \sqrt{S_d(X_t) - \operatorname{Erf}(Y_t) \operatorname{Erf}(Y_t)^{\top}} dW_t.$$
(114)

As a consequence, Lemma C.21 becomes:

**Lemma C.30.** Let f be  $\mu$ -strongly convex, L-smooth,  $Tr(\nabla^2 f(x)) \leq \mathcal{L}_{\tau}$ , and  $S_t := f(X_t) - f(X_*)$ . Then, during

- 1. Phase 1, the loss will reach 0 before  $t_* = 2\sqrt{\frac{S_0}{\mu}}$  because  $S_t \leq \frac{1}{4} \left(\sqrt{\mu}t 2\sqrt{S_0}\right)^2$ ;
- 2. Phase 2 with  $\beta := \frac{\eta}{2} \left( \mathcal{L}_{\tau} \mu d\hat{q}^2 \frac{m^2 \mu^2}{\sigma^2 L} \right)$  and  $\alpha := \frac{\sqrt{2}m\mu}{\sqrt{L}\sigma}$ ,

$$\mathbb{E}[S_t] \le \frac{\beta^2 \left( \mathcal{W}\left( \frac{(\beta + \sqrt{S_0}\alpha)}{\beta} \exp\left( -\frac{\alpha^2 t - 2\sqrt{S_0}\alpha}{2\beta} - 1 \right) \right) + 1 \right)^2}{\alpha^2} \stackrel{t \to \infty}{\to} \frac{\beta^2}{\alpha^2}; \tag{115}$$

3. Phase 3 with  $\beta := \eta \left( \frac{\mathcal{L}_{\tau}}{2} - \frac{2\mu^2}{\pi \sigma^2 L} \right)$  and  $\alpha := 2\sqrt{\frac{2}{\pi}} \frac{\mu}{\sqrt{L}\sigma}$ ,

$$\mathbb{E}[S_t] \le \frac{\beta^2 \left( \mathcal{W}\left( \frac{(\beta + \sqrt{S_0}\alpha)}{\beta} \exp\left( -\frac{\alpha^2 t - 2\sqrt{S_0}\alpha}{2\beta} - 1 \right) \right) + 1 \right)^2}{\alpha^2} \stackrel{t \to \infty}{\to} \frac{\beta^2}{\alpha^2}, \tag{116}$$

where W is the Lambert W function.

**Assumption from [Paquette et al., 2024].** In this section, we adopt the notation of [Paquette et al., 2024]. As per Eq. 5 of [Paquette et al., 2024], the loss function can be rewritten as

$$f(\theta) = \frac{1}{2} \langle D(W\theta - b), (W\theta - b) \rangle, \quad \text{where } D = \text{diag}(j^{-2\alpha}) \in \mathbb{R}^{v \times v}.$$
 (117)

Without loss of generality, we define  $\phi := W\theta - b$ , which implies that

$$f(\theta) = \frac{\phi^{\top} D \phi}{2}$$
, where  $D = \operatorname{diag}(j^{-2\alpha}) \in \mathbb{R}^{v \times v}$ , where  $1 \le j \le v$ . (118)

The stochastic gradient is unbiased and its covariance is the well-known  $B\Sigma(\phi) = (\phi^{\top}D\phi)D + D\phi\phi^{\top}D = 2f(\phi)D + \nabla f(\phi)\nabla f(\phi)^{\top}$ , where B is the batch size. Under this assumption, we have that for  $Y_t := \frac{\sqrt{B}(\Sigma(\phi_t))^{-\frac{1}{2}}\nabla f(\phi_t)}{\sqrt{2}}$  and  $S(\phi_t) = \mathbb{E}[(Sign(\nabla f_{\gamma}(\phi_t))(Sign(\nabla f_{\gamma}(\phi_t))^{\top})]$ , Corollary C.19 becomes:

$$d\phi_t = -Erf(Y_t)dt + \sqrt{\eta}\sqrt{S(\phi_t) - Erf(Y_t)Erf(Y_t)^{\top}}dW_t.$$
(119)

As a consequence, Lemma C.21 becomes:

**Lemma C.31.** Let f be as above,  $f_t := f(\phi_t)$ , and  $\mathcal{L}_{\tau} := Tr(D)$ . Let  $\mu$  be the minimum eigenvalue of D, and L be its maximum one. Then, during

- 1. Phase 1, the loss will reach 0 before  $t_* = 2\sqrt{\frac{S_0}{\mu}}$  because  $f_t \leq \frac{1}{4} \left(\sqrt{\mu}t 2\sqrt{f_0}\right)^2$ ;
- 2. Phase 2 with  $\beta := \frac{\eta}{2} \mathcal{L}_{\tau}$  and  $\alpha := \frac{m\mu\sqrt{B}}{\sqrt{2L}}$ ,

$$\mathbb{E}[S_t] \le \frac{\beta^2 \left( \mathcal{W}\left( \frac{(\beta + \sqrt{S_0}\alpha)}{\beta} \exp\left( -\frac{\alpha^2 t - 2\sqrt{S_0}\alpha}{2\beta} - 1 \right) \right) + 1 \right)^2}{\alpha^2} \overset{t \to \infty}{\to} \frac{\beta^2}{\alpha^2}; \tag{120}$$

3. Phase 3 with  $\beta := \frac{\eta}{2} \mathcal{L}_{\tau}$  and  $\alpha := \sqrt{\frac{2}{\pi}} \frac{\mu \sqrt{B}}{\sqrt{L}}$ ;

$$\mathbb{E}[S_t] \le \frac{\beta^2 \left( \mathcal{W}\left( \frac{(\beta + \sqrt{S_0}\alpha)}{\beta} \exp\left( -\frac{\alpha^2 t - 2\sqrt{S_0}\alpha}{2\beta} - 1 \right) \right) + 1 \right)^2}{\alpha^2} \stackrel{t \to \infty}{\to} \frac{\beta^2}{\alpha^2}, \tag{121}$$

where W is the Lambert W function.

See Figure 8 for an empirical validation.

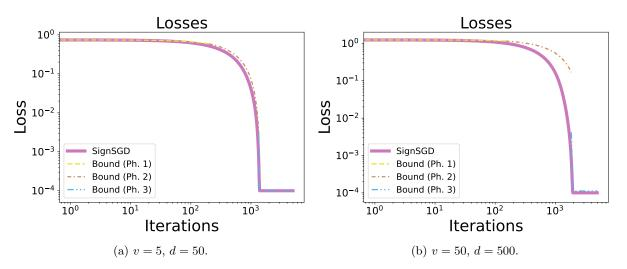


Figure 8: Empirical validation of the bounds for SignSGD derived in Lemma C.31: In both experiments,  $\alpha = 0.25$ ,  $\beta = 2$ ,  $\eta = 0.001$ , B = 256, N = 10000, and trajectories are averaged over 500 runs.

## C.6 Formal derivation - RMSprop

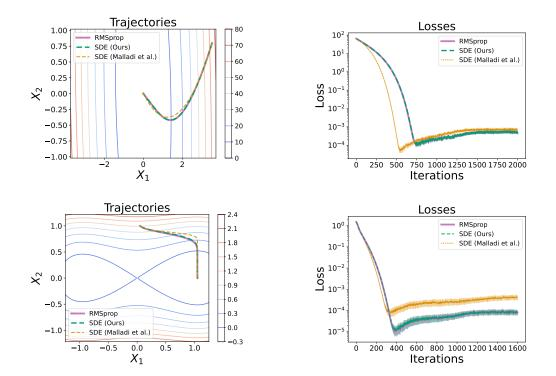


Figure 9: The two figures at the top compare our SDE, that from Malladi et al. [2022], and RMSprop in terms of trajectories and f(x), respectively, for a convex quadratic function. The other two do the same for an embedded saddle and one clearly observes that our derived SDE better matches RMSprop.

In this subsection, we provide our formal derivation of an SDE model for RMSprop. Let us consider the stochastic process  $L_t := (X_t, V_t) \in \mathbb{R}^d \times \mathbb{R}^d$  defined as the solution of

$$dX_{t} = -P_{t}^{-1}(\nabla f(X_{t})dt + \sqrt{\eta}\Sigma(X_{t})^{\frac{1}{2}}dW_{t})$$
(122)

$$dV_t = \rho((\nabla f(X_t))^2 + \operatorname{diag}(\Sigma(X_t)) - V_t))dt, \tag{123}$$

where  $\beta = 1 - \eta \rho$ ,  $\rho = \mathcal{O}(1)$ , and  $P_t := \operatorname{diag}(V_t)^{\frac{1}{2}} + \epsilon I_d$ .

Remark C.32. We observe that the term in blue is the only difference w.r.t. the SDE derived in [Malladi et al., 2022] (see Theorem D.2): This is extremely relevant when the gradient size is not negligible. Figure 9 shows the comparison between our SDE, the one derived in [Malladi et al., 2022], and RMSprop itself: It is clear that even on simple landscapes, our SDE matches the algorithm much better. Importantly, one can observe that the SDE derived in [Malladi et al., 2022] is only slightly worse than ours at the end of the dynamics: As we show in Lemma C.36, Theorem D.2 is a corollary of Theorem C.33 when  $\nabla f(x) = \mathcal{O}(\sqrt{\eta})$ : It only describes the dynamics where the gradient is vanishing. In Figure 10, we compare the two SDEs in question with RMSprop on an MLP, a CNN, a ResNet, and a Transformer: Our SDE exhibits a superior description of the dynamics.

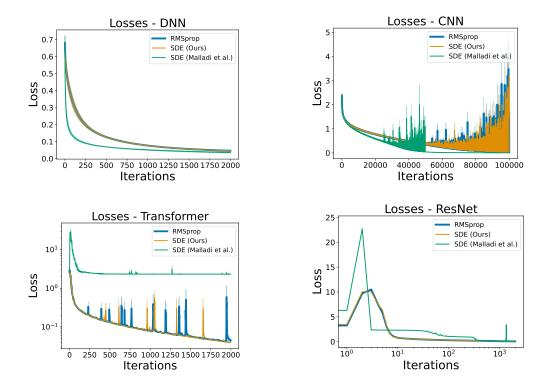


Figure 10: We compare our SDE, that from Malladi et al. [2022], and RMSprop in terms of f(x): The top-left is an MLP on the Breast Cancer dataset, the top-right a CNN on MNIST, the bottom-left a Transformer on MNIST, and the bottom-right a ResNet on CIFAR-10: Ours match the algorithms better.

The following theorem guarantees that such a process is a 1-order SDE of the discrete-time algorithm of RMSprop

$$x_{k+1} = x_k - \eta \frac{\nabla f_{\gamma_k}(x_k)}{\sqrt{v_{k+1}} + \epsilon I_d}$$
(124)

$$v_{k+1} = \beta v_k + (1 - \beta) \left( \nabla f_{\gamma_k}(x_k) \right)^2$$
 (125)

with  $(x_0, v_0) \in \mathbb{R}^d \times \mathbb{R}^d$ ,  $\eta \in \mathbb{R}^{>0}$  is the step size,  $\beta = 1 - \rho \eta$  for  $\rho = \mathcal{O}(1)$ , the mini-batches  $\{\gamma_k\}$  are modelled as i.i.d. random variables uniformly distributed on  $\{1, \dots, N\}$ , and of size  $B \geq 1$ .

**Theorem C.33** (Stochastic modified equations). Let  $0 < \eta < 1, T > 0$  and set  $N = \lfloor T/\eta \rfloor$ . Let  $l_k := (x_k, v_k) \in \mathbb{R}^d \times \mathbb{R}^d, 0 \le k \le N$  denote a sequence of RMSprop iterations defined by Eq. 124. Consider the stochastic process  $L_t$  defined in Eq. 122 and fix some test function  $g \in G$  and suppose that g and its partial derivatives up to order 6 belong to G. Then, under Assumption C.3 and  $\rho = \mathcal{O}(1)$  there exists a constant C > 0 independent of  $\eta$  such that for all  $k = 0, 1, \ldots, N$ , we have

$$|\mathbb{E}g(L_{k\eta}) - \mathbb{E}g(l_k)| \le C\eta.$$

That is, the SDE 122 is an order 1 weak approximation of the RMSprop iterations 124.

*Proof.* The proof is virtually identical to that of Theorem C.16. Therefore, we only report the key steps necessary to conclude the thesis. First of all, we observe that since  $\beta = 1 - \eta \rho$ 

$$v_{k+1} - v_k = -\eta \rho \left( v_k - (\nabla f_{\gamma_k}(x_k))^2 \right).$$
 (126)

Then,

$$\frac{1}{\sqrt{v_{k+1}}} = \sqrt{\frac{v_k}{v_{k+1}} \frac{1}{v_k}} = \sqrt{\frac{v_{k+1} + \mathcal{O}(\eta)}{v_{k+1}} \frac{1}{v_k}} = \sqrt{1 + \frac{\mathcal{O}(\eta)}{v_{k+1}}} \sqrt{\frac{1}{v_k}} \sim \sqrt{\frac{1}{v_k}} (1 + \mathcal{O}(\eta)). \tag{127}$$

Therefore, we work with the following algorithm as all the approximations below only carry an additional error of order  $\mathcal{O}(\eta^2)$ , which we can ignore. Therefore, we have that

$$x_{k+1} - x_k = -\eta \frac{\nabla f_{\gamma_k}(x_k)}{\sqrt{v_k} + \epsilon I_d}$$
(128)

$$v_k - v_{k-1} = -\eta \rho \left( v_{k-1} - \left( \nabla f_{\gamma_{k-1}}(x_{k-1}) \right)^2 \right). \tag{129}$$

Therefore, if  $\nabla f_{\gamma_j}(x_j) = \nabla f(x_j) + Z_j(x_j)$ ,  $\mathbb{E}[Z_j(x_j)] = 0$ , and  $Cov(Z_j(x_j)) = \Sigma(x_j)$ 

1. 
$$\mathbb{E}[x_{k+1} - x_k] = -\eta \operatorname{diag}(v_k + \epsilon I_d)^{-\frac{1}{2}} \nabla f(x_k)$$
;

2. 
$$\mathbb{E}[v_k - v_{k-1}] = \eta \rho \left[ (\nabla f(x_{k-1}))^2 + \text{diag}(\Sigma(x_k)) - v_{k-1} \right]$$
.

Then, we have that if  $\Phi_k := \frac{\nabla f(x_k)}{\sqrt{v_k} + \epsilon I_d} - \frac{\nabla f_{\gamma_k}(x_k)}{\sqrt{v_k} + \epsilon I_d}$ 

1.

$$\mathbb{E}[(x_{k+1} - x_k)(x_{k+1} - x_k)^{\top}] = \mathbb{E}[(x_{k+1} - x_k)]\mathbb{E}[(x_{k+1} - x_k)]^{\top}$$
(130)

$$+ \eta^{2} \mathbb{E} \left[ \left( \Phi_{k} \right) \left( \Phi_{k} \right)^{\top} \right] \tag{131}$$

$$= \mathbb{E}[(x_{k+1} - x_k)] \mathbb{E}[(x_{k+1} - x_k)]^{\top}$$
(132)

$$+ \eta^2 (\operatorname{diag}(v_k) + \epsilon I_d)^{-1} \Sigma(x_k); \tag{133}$$

2. 
$$\mathbb{E}[(v_k - v_{k-1})(v_k - v_{k-1})^\top] = \mathbb{E}[(v_k - v_{k-1})]\mathbb{E}[(v_k - v_{k-1})]^\top + \mathcal{O}(\rho\eta^2);$$

3. 
$$\mathbb{E}[(x_{k+1} - x_k)(v_k - v_{k-1})^\top] = \mathbb{E}[(x_{k+1} - x_k)]\mathbb{E}[(v_k - v_{k-1})^\top] + 0.$$

Remark C.34. Let us remember that by assumption,  $\nabla f(x)$  and  $\sqrt{\Sigma}(x)$  are Lipschitz, grow at most affinely, and are in G together with their derivative. Therefore, the drift and diffusion terms of the SDE governing  $X_t$  are the ratio between regular functions and a uniformly lower bounded process. Therefore, they are in turn regular, modulo dividing by  $\sqrt{V_t + \epsilon_V^2} + \epsilon$  s.t.  $\epsilon_V^2 \sim 0$  rather than by  $\sqrt{V_t} + \epsilon$  (See Bock and Weiß [2021] as they experimentally verify that this has no impact on the performance of the optimizer). Regarding the ODE governing  $V_t$ ,  $\Sigma(X_t)$  is Lipschitz because  $\sqrt{\Sigma}(X_t)$  is bounded and Lipschitz. Additionally, it is smooth, and with affine growth. On top of this, we need the term  $(\nabla f(x))^2$  to be Lipschitz and of affine growth, which is a consequence of assuming bounded gradients as often done in the literature on the convergence of RMSprop and Adam: Among many, see [Luo et al., 2019, Défossez et al., 2022, Guo et al., 2021, Huang et al., 2021] together with the discussion in Section 2.1 of Shi and Li [2021]. Alternatively, exactly as done in Theorem 9 of Li et al. [2019], one can regularize the drifts and the diffusion terms with mollifiers on a sufficiently large compact Reddi et al. [2018], which automatically implies that drift and diffusion coefficients satisfy all necessary regularity conditions. Importantly, one needs to then send the mollification parameter  $\epsilon$  to 0 to conclude our statement. Therefore, we the SDE of RMSprop for  $P_t := \text{diag}(V_t)^{\frac{1}{2}} + \epsilon I_d$  is

$$dX_t = -P_t^{-1} (\nabla f(X_t) dt + \sqrt{\eta} \Sigma(X_t)^{\frac{1}{2}} dW_t)$$
(134)

$$dV_t = \rho(((\nabla f(X_t))^2 + \operatorname{diag}(\Sigma(X_t)) - V_t))dt. \tag{135}$$

Remark C.35. In all the following results, the reader will notice that all the drifts, diffusion terms, and noise assumptions are selected to guarantee that the SDE we derived for RMSprop is indeed a 1 weak approximation for RMSprop even without the mollification argument. Importantly, our analysis of RMSprop focuses on its behavior at convergence, i.e.  $(\nabla f(x))^2 = \mathcal{O}(\eta)$ . Therefore, there is no need to assume bounded gradients or a compact domain.

**Lemma C.36.** If  $(\nabla f(x))^2 = \mathcal{O}(\eta)$ , Theorem D.2 is a Corollary of Theorem C.33.

*Proof.* In the proof of Theorem C.33, one drops the term  $\eta(\nabla f(x))^2$  as it is of order  $\eta^2$ .

Corollary C.37. Under the assumptions of Theorem C.33 with  $\Sigma(x) = \sigma^2 I_d$ ,  $\tilde{\eta} = \kappa \eta$ ,  $\tilde{B} = B\delta$ , and  $\tilde{\rho} = \alpha \rho$ ,

$$dX_t = \kappa \operatorname{diag}(V_t)^{-\frac{1}{2}} \left( -\nabla f(X_t) dt + \frac{1}{\sqrt{\delta}} \sqrt{\frac{\eta}{B}} \sigma I_d dW_t \right)$$
(136)

$$dV_t = -\frac{\alpha}{\kappa} \rho \left( (\nabla f(X_t))^2 + \frac{\sigma^2}{B\delta} \mathbf{1} - V_t \right) dt.$$
 (137)

**Lemma C.38** (Scaling Rule at Convergence). Under the assumptions of Corollary C.37, f is  $\mu$ -strongly convex,  $Tr(\nabla^2 f(x)) \leq \mathcal{L}_{\tau}$ , and  $(\nabla f(x))^2 = \mathcal{O}(\eta)$ , the asymptotic dynamics of the iterates of RMSprop satisfies the classic scaling rule  $\kappa = \sqrt{\delta}$  because

$$\mathbb{E}[f(X_t) - f(X_*)] \stackrel{t \to \infty}{\leq} \frac{\eta \sigma \mathcal{L}_{\tau}}{4\mu \sqrt{B}} \frac{\kappa}{\sqrt{\delta}}.$$
 (138)

By enforcing that the speed of  $V_t$  matches that of  $X_t$ , one needs  $\tilde{\rho} = \kappa^2 \rho$ , which implies  $\tilde{\beta} = 1 - \kappa^2 (1 - \beta)$ .

Proof of Lemma C.38. In order to recover the scaling of  $\beta$ , we enforce that the rate at which  $V_t$  converges to its limit matches the speed of  $X_t$ : We need  $\tilde{\rho} = \kappa^2 \rho$ , which recovers the classic scaling  $\tilde{\beta} = 1 - \kappa^2 (1 - \beta)$ . Additionally, since  $(\nabla f(x))^2 = \mathcal{O}(\eta)$  we have that

$$dX_t = \kappa \operatorname{diag}(V_t)^{-\frac{1}{2}} \left( -\nabla f(X_t) dt + \frac{1}{\sqrt{\delta}} \sqrt{\frac{\eta}{B}} \sigma I_d dW_t \right)$$
(139)

$$dV_t = \kappa \rho \left(\frac{\sigma^2}{B\delta} \mathbf{1} - V_t\right) dt. \tag{140}$$

Therefore,  $V_t \overset{t \to \infty}{\to} \frac{\sigma^2}{B\delta} \mathbf{1}$ , meaning that under these conditions:

$$dX_t = -\frac{\sqrt{B\delta}\kappa}{\sigma} \nabla f(X_t) dt + \kappa \sqrt{\eta} I_d dW_t, \qquad (141)$$

which satisfies the following for  $\mu$ -strongly convex functions

$$d\mathbb{E}[f(X_t) - f(X_*)] \le -2\kappa\mu \frac{\sqrt{B\delta}}{\sigma} \mathbb{E}[f(X_t) - f(X_*)]dt + \frac{\kappa^2\eta\mathcal{L}_\tau}{2}dt, \tag{142}$$

meaning that  $\mathbb{E}[f(X_t) - f(X_*)] \stackrel{t \to \infty}{\leq} \frac{\eta \sigma \mathcal{L}_{\tau}}{4\mu \sqrt{B}} \frac{\kappa}{\sqrt{\delta}}$ 

Since the asymptotic the loss is  $\frac{\eta}{2} \frac{\mathcal{L}_{\tau} \sigma}{2\mu\sqrt{B}} \frac{\kappa}{\sqrt{\delta}}$  does not depend on  $\kappa$  and  $\delta$  if  $\frac{\kappa}{\sqrt{\delta}} = 1$ , we recover the classic scaling rule.

**Remark:** Under the same conditions, SGD satisfies

$$dX_t = -\kappa \nabla f(X_t) dt + \kappa \frac{1}{\sqrt{\delta}} \sqrt{\frac{\eta}{B}} \sigma I_d dW_t$$
 (143)

and therefore

$$\mathbb{E}[f(X_t) - f(X_*)] \le (f(X_0) - f(X_*))e^{-2\mu\kappa t} + \frac{\eta}{2} \frac{\mathcal{L}_\tau \sigma^2}{2\mu B} \frac{\kappa}{\delta} \left(1 - e^{-2\mu\kappa t}\right),\tag{144}$$

meaning that asymptotically the loss is  $\frac{\eta}{2} \frac{\mathcal{L}_{\tau} \sigma^2}{2\mu B} \frac{\kappa}{\delta}$  which does not depend on  $\kappa$  and  $\delta$  if  $\frac{\kappa}{\delta} = 1$ .

**Lemma C.39.** For  $f(x) := \frac{x^{\top} H x}{2}$ , the stationary distribution of RMSprop is  $(\mathbb{E}[X_{\infty}]], Cov(X_{\infty}) = \left(0, \frac{\eta}{2} \Sigma^{\frac{1}{2}} H^{-1}\right)$ .

*Proof.* As  $(\nabla f(x))^2 = \mathcal{O}(\eta)$  and  $t \to \infty$ , we have

$$dX_t = -\Sigma^{-\frac{1}{2}} H X_t dt + \sqrt{\eta} I_d dW_t \tag{145}$$

which implies that

$$X_t = e^{-\Sigma^{-\frac{1}{2}}Ht} \left( X_0 + \sqrt{\eta} \int_0^t e^{\Sigma^{-\frac{1}{2}}Hs} dW_s \right).$$
 (146)

The thesis follows from the martingale property of Brownian motion and the Itô isometry.  $\Box$ 

## C.7 RMSpropW

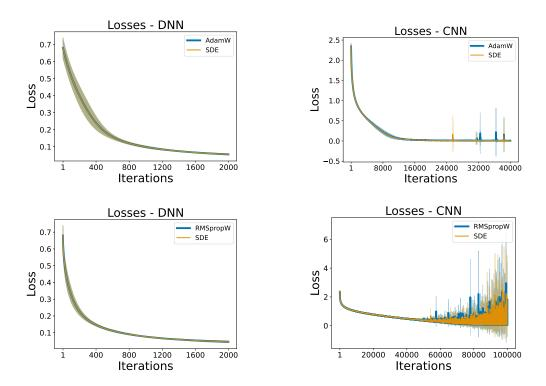


Figure 11: The two at the top represent the comparison between AdamW and its SDE in terms of f(x). The other two do the same for RMSpropW. In both cases, the first is an MLP on the Breast Cancer Dataset and the second a CNN on MNIST: Our SDEs match the respective optimizers.

In this subsection, we derive the SDE of RMSpropW defined as

$$x_{k+1} = x_k - \eta \frac{\nabla f_{\gamma_k}(x_k)}{\sqrt{v_{k+1}} + \epsilon I_d} - \eta \theta x_k$$
(147)

$$v_{k+1} = \beta v_k + (1 - \beta) \left( \nabla f_{\gamma_k}(x_k) \right)^2 \tag{148}$$

with  $(x_0, v_0) \in \mathbb{R}^d \times \mathbb{R}^d$ ,  $\eta \in \mathbb{R}^{>0}$  is the step size,  $\beta = 1 - \rho \eta$  for  $\rho = \mathcal{O}(1)$ ,  $\theta > 0$ , the minibatches  $\{\gamma_k\}$  are modelled as i.i.d. random variables uniformly distributed on  $\{1, \dots, N\}$ , and of size  $B \geq 1$ .

**Theorem C.40.** Under the same assumptions as Theorem C.33, the SDE of RMSpropW is

$$dX_t = -P_t^{-1} (\nabla f(X_t) dt + \sqrt{\eta} \Sigma(X_t)^{\frac{1}{2}} dW_t) - \theta X_t dt$$
(149)

$$dV_t = \rho((\nabla f(X_t))^2 + \operatorname{diag}(\Sigma(X_t)) - V_t))dt, \tag{150}$$

where  $\beta = 1 - \eta \rho$ ,  $\rho = \mathcal{O}(1)$ ,  $\theta > 0$ , and  $P_t := \operatorname{diag}(V_t)^{\frac{1}{2}} + \epsilon I_d$ .

*Proof.* The proof is the same as the of Theorem C.33 and the only difference is that  $\eta\theta x_k$  is approximated with  $\theta X_t dt$ .

Figure 4 and Figure 11 validate this result on a variety of architectures and datasets.

Remark C.41. See Remark C.34 and Remark C.35 for a discussion on the regularity of the SDE derived in Theorem C.40.

Corollary C.42. Under the assumptions of Theorem C.40 with  $\Sigma(x) = \sigma^2 I_d$ ,  $\tilde{\eta} = \kappa \eta$ ,  $\tilde{B} = B\delta$ , and  $\tilde{\rho} = \alpha \rho$ , and  $\tilde{\theta} = \xi \theta$ ,

$$dX_t = \kappa \operatorname{diag}(V_t)^{-\frac{1}{2}} \left( -\nabla f(X_t) dt + \frac{1}{\sqrt{\delta}} \sqrt{\frac{\eta}{B}} \sigma I_d dW_t \right) - \xi \theta \kappa X_t dt$$
 (151)

$$dV_t = -\frac{\alpha}{\kappa} \rho \left( (\nabla f(X_t))^2 + \frac{\sigma^2}{B\delta} \mathbf{1} - V_t \right) dt.$$
 (152)

**Lemma C.43** (Scaling Rule at Convergence). Under the assumptions of Corollary C.42, f is  $\mu$ -strongly convex and L-smooth,  $Tr(\nabla^2 f(x)) \leq \mathcal{L}_{\tau}$ , and  $(\nabla f(x))^2 = \mathcal{O}(\eta)$ , the asymptotic dynamics of the iterates of RMSpropW satisfies the novel scaling rule if  $\kappa = \sqrt{\delta}$  and  $\xi = \kappa$  because

$$\mathbb{E}[f(X_t) - f(X_*)] \stackrel{t \to \infty}{\leq} \frac{\eta \mathcal{L}_{\tau} \sigma L}{2} \frac{\kappa}{2\mu \sqrt{B\delta} L + \sigma \xi \theta (L + \mu)}.$$
 (153)

By enforcing that the speed of  $V_t$  matches that of  $X_t$ , one needs  $\tilde{\rho} = \kappa^2 \rho$ , which implies  $\tilde{\beta} = 1 - \kappa^2 (1 - \beta)$ .

Proof of Lemma C.43. In order to recover the scaling of  $\beta$ , we enforce that the rate at which  $V_t$  converges to its limit matches the speed of  $X_t$ : We need  $\tilde{\rho} = \kappa^2 \rho$ , which recovers the classic scaling  $\tilde{\beta} = 1 - \kappa^2 (1 - \beta)$ . Additionally, since  $(\nabla f(x))^2 = \mathcal{O}(\eta)$  we have that

$$dX_t = \kappa \operatorname{diag}(V_t)^{-\frac{1}{2}} \left( -\nabla f(X_t) dt + \frac{1}{\sqrt{\delta}} \sqrt{\frac{\eta}{B}} \sigma I_d dW_t \right) - \kappa \xi \theta X_t dt$$
 (154)

$$dV_t = \kappa \rho \left(\frac{\sigma^2}{B\delta} \mathbf{1} - V_t\right) dt. \tag{155}$$

Therefore,  $V_t \stackrel{t \to \infty}{\to} \frac{\sigma^2}{B\delta} \mathbf{1}$ , meaning that under these conditions:

$$dX_t = -\frac{\sqrt{B\delta\kappa}}{\sigma} \nabla f(X_t) dt + \kappa \sqrt{\eta} I_d dW_t - \kappa \xi \theta X_t dt, \tag{156}$$

which satisfies the following for  $\mu$ -strongly convex and L-smooth functions

$$d\mathbb{E}[f(X_t) - f(X_*)] \le \kappa \left(2\mu \frac{\sqrt{B\delta}}{\sigma} + \xi \theta \left(1 + \frac{\mu}{L}\right)\right) \mathbb{E}[f(X_t) - f(X_*)]dt + \frac{\kappa^2 \eta \mathcal{L}_{\tau}}{2} dt, \tag{157}$$

meaning that  $\mathbb{E}[f(X_t) - f(X_*)] \stackrel{t \to \infty}{\leq} \frac{\eta \mathcal{L}_{\tau} \sigma L}{2} \frac{\kappa}{2\mu \sqrt{B\delta}L + \sigma \xi \theta(L + \mu)}$ .

Since the asymptotic the loss  $\frac{\eta \mathcal{L}_{\tau} \sigma L}{2} \frac{\kappa}{2\mu \sqrt{B\delta}L + \sigma \xi \theta(L + \mu)}$  does not depend on  $\kappa$  and  $\delta$  and  $\xi$  if  $\kappa = \xi = \sqrt{\delta}$ , we recover the novel scaling rule.

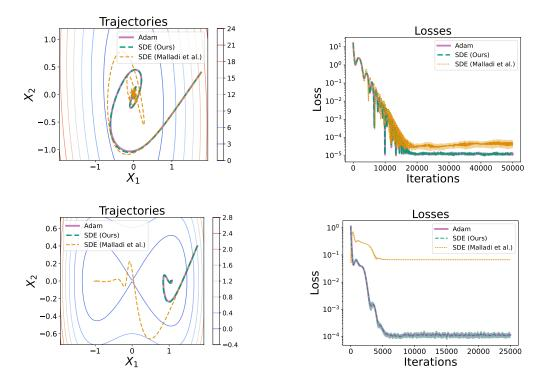


Figure 12: The two at the top compare our SDE, that from Malladi et al. [2022], and Adam in terms of trajectories and f(x), respectively, for a convex quadratic function. The other two do the same for an embedded saddle: Ours clearly matches Adam better.

**Lemma C.44.** For  $f(x) := \frac{x^{\top}Hx}{2}$ , the stationary distribution of RMSprop W is  $(\mathbb{E}[X_{\infty}]], Cov(X_{\infty}) = \left(0, \frac{\eta}{2}(H\Sigma^{-\frac{1}{2}} + \theta I_d)^{-1}\right)$ .

*Proof.* As  $(\nabla f(x))^2 = \mathcal{O}(\eta)$  and  $t \to \infty$ , we have

$$dX_t = -\sum^{-\frac{1}{2}} H X_t dt + \sqrt{\eta} I_d dW_t - \theta X_t dt$$
 (158)

which implies that

$$X_{t} = e^{-(\Sigma^{-\frac{1}{2}}H + \gamma I_{d})t} \left( X_{0} + \sqrt{\eta} \int_{0}^{t} e^{(\Sigma^{-\frac{1}{2}}H + \theta I_{d})s} dW_{s} \right). \tag{159}$$

The thesis follows from the martingale property of Brownian motion and the Itô isometry.  $\Box$ 

## C.8 Formal derivation - Adam

In this subsection, we provide our formal derivation of an SDE model for Adam. Let us consider the stochastic process  $L_t := (X_t, M_t, V_t) \in \mathbb{R}^d \times \mathbb{R}^d \times \mathbb{R}^d$  defined as the solution of

$$dX_{t} = -\frac{\sqrt{\iota_{2}(t)}}{\iota_{1}(t)} P_{t}^{-1} (M_{t} + \eta \rho_{1} (\nabla f (X_{t}) - M_{t})) dt$$
(160)

$$dM_t = \rho_1 \left( \nabla f \left( X_t \right) - M_t \right) dt + \sqrt{\eta} \rho_1 \Sigma^{1/2} \left( X_t \right) dW_t \tag{161}$$

$$dV_t = \rho_2 \left( (\nabla f(X_t))^2 + \operatorname{diag} \left( \Sigma \left( X_t \right) \right) - V_t \right) dt, \tag{162}$$

where  $\beta_i = 1 - \eta \rho_i$ ,  $\iota_i(t) = 1 - e^{-\rho_i t}$ ,  $\rho_1 = \mathcal{O}(\eta^{-\zeta})$  s.t.  $\zeta \in (0,1)$ ,  $\rho_2 = \mathcal{O}(1)$ ,  $t > t_0$ , and  $P_t = \operatorname{diag} \sqrt{V_t} + \epsilon \sqrt{\iota_2(t)} I_d$ .

Remark C.45. The terms in purple and in blue are the two differences w.r.t. that of [Malladi et al., 2022] which is reported in Theorem D.5. The first appears because we assume realistic values of  $\beta_1$  while the second appears because we allow the gradient size to be non-negligible. For two simple

landscapes, Figure 12 compares our SDE and that of Malladi et al. [2022] with Adam: In both cases, the first part of the dynamics is perfectly represented only by our SDE. While the discrepancy between the SDE of [Malladi et al., 2022] and Adam is asymptotically negligible in the convex setting, we observe that in the nonconvex case, it converges to a different local minimum than ours and of Adam. Finally, Theorem D.5 is a corollary of ours when  $(\nabla f(x))^2 = \mathcal{O}(\eta)$  and  $\rho_1 = \mathcal{O}(1)$ : It only describes the dynamics where the gradient to noise ratio is vanishing and only for unrealistic values of  $\beta_1 = 1 - \eta \rho_1$ . In Figure 13, we compare the dynamics of our SDE, that of Malladi et al. [2022], and Adam on an MLP, a CNN, a ResNet, and a Transformer. One can clearly see that our SDE more accurately captures the dynamics. Details on these experiments are in Appendix F.

The following theorem guarantees that such a process is a 1-order SDE of the discrete-time algorithm of Adam

$$v_{k+1} = \beta_2 v_k + (1 - \beta_2) \left( \nabla f_{\gamma_k}(x_k) \right)^2$$
(163)

$$m_{k+1} = \beta_1 m_k + (1 - \beta_1) \nabla f_{\gamma_k}(x_k)$$
(164)

$$\hat{m}_k = m_k \left( 1 - \beta_1^k \right)^{-1} \tag{165}$$

$$\hat{v}_k = v_k \left( 1 - \beta_2^k \right)^{-1} \tag{166}$$

$$x_{k+1} = x_k - \eta \frac{\hat{m}_{k+1}}{\sqrt{\hat{v}_{k+1}} + \epsilon I_d},\tag{167}$$

with  $(x_0, m_0, v_0) \in \mathbb{R}^d \times \mathbb{R}^d \times \mathbb{R}^d$ ,  $\eta \in \mathbb{R}^{>0}$  is the step size,  $\beta_i = 1 - \rho_i \eta$  for  $\rho_1 = \mathcal{O}(\eta^{-\zeta})$  s.t.  $\zeta \in (0, 1)$ ,  $\rho_2 = \mathcal{O}(1)$ , the mini-batches  $\{\gamma_k\}$  are modelled as i.i.d. random variables uniformly distributed on  $\{1, \dots, N\}$ , and of size  $B \geq 1$ .

**Theorem C.46** (Stochastic modified equations). Let  $0 < \eta < 1, T > 0$  and set  $N = \lfloor T/\eta \rfloor$ . Let  $l_k := (x_k, m_k, v_k) \in \mathbb{R}^d \times \mathbb{R}^d \times \mathbb{R}^d \times \mathbb{R}^d$ ,  $0 \le k \le N$  denote a sequence of Adam iterations defined by Eq. 163. Consider the stochastic process  $L_t$  defined in Eq. 160 and fix some test function  $g \in G$  and suppose that g and its partial derivatives up to order 6 belong to G. Then, under Assumption C.3  $\rho_1 = \mathcal{O}(\eta^{-\zeta})$  s.t.  $\zeta \in (0,1)$ , while  $\rho_2 = \mathcal{O}(1)$ , there exists a constant C > 0 independent of  $\eta$  such that for all  $k = 0, 1, \ldots, N$ , we have

$$|\mathbb{E}g(L_{k\eta}) - \mathbb{E}g(l_k)| \le C\eta.$$

That is, the SDE 160 is an order 1 weak approximation of the Adam iterations 163 for  $t > t_0$ .

*Proof.* The proof is virtually identical to that of Theorem C.16. Therefore, we only report the key steps necessary to conclude the thesis. First of all, we observe that since  $\beta_1 = 1 - \eta \rho_1$ 

$$v_{k+1} - v_k = -\eta \rho_1 \left( v_k - (\nabla f_{\gamma_k}(x_k))^2 \right). \tag{168}$$

Then,

$$\frac{1}{\sqrt{v_{k+1}}} = \sqrt{\frac{v_k}{v_{k+1}} \frac{1}{v_k}} = \sqrt{\frac{v_{k+1} + \mathcal{O}(\eta)}{v_{k+1}} \frac{1}{v_k}} = \sqrt{1 + \frac{\mathcal{O}(\eta)}{v_{k+1}}} \sqrt{\frac{1}{v_k}} \sim \sqrt{\frac{1}{v_k}} (1 + \mathcal{O}(\eta)).$$
 (169)

Therefore, we work with the following algorithm as all approximations only carry an additional error

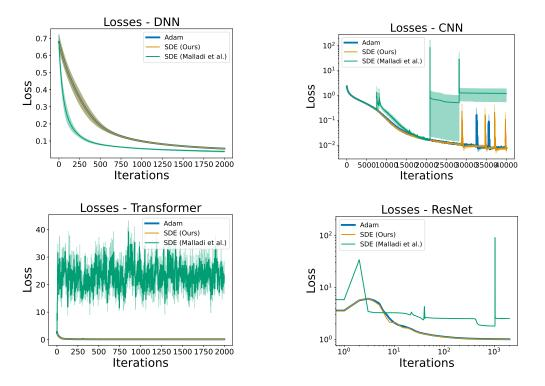


Figure 13: We compare our SDE, that from Malladi et al. [2022], and Adam in terms of f(x): The top-left is an MLP on the Breast Cancer dataset, the top-right a CNN on MNIST, the bottom-left a Transformer on MNIST, and the bottom-right a ResNet on CIFAR-10: Ours match the algorithms better.

of order  $\mathcal{O}(\eta^2)$ , which we can ignore. Therefore, we have that

$$v_k - v_{k-1} = -\eta \rho_2 \left( v_{k-1} - \left( \nabla f_{\gamma_{k-1}}(x_{k-1}) \right)^2 \right)$$
(170)

$$m_{k+1} - m_k = -\eta \rho_1 \left( m_k - \nabla f_{\gamma_k}(x_k) \right)$$
 (171)

$$\hat{m}_k = m_k \left( 1 - \beta_1^k \right)^{-1} \tag{172}$$

$$\hat{v}_k = v_k \left( 1 - \beta_1^k \right)^{-1} \tag{173}$$

$$x_{k+1} - x_k = -\frac{\eta}{\sqrt{v_k} + \epsilon I_d} \frac{\sqrt{1 - (1 - \eta \rho_2)^k}}{1 - (1 - \eta \rho_1)^{k+1}} (m_k + \eta \rho_1(\nabla f_{\gamma_k}(x_k) - m_k)).$$
(174)

Therefore, if  $\nabla f_{\gamma_j}(x_j) = \nabla f(x_j) + Z_j(x_j)$  and  $\mathbb{E}[Z_j(x_j)] = 0$ , and  $Cov(Z_j(x_j)) = \Sigma(x_j)$ , we have that

1. 
$$\mathbb{E}[v_k - v_{k-1}] = \eta \rho_2 \left[ (\nabla f(x_{k-1}))^2 + \operatorname{diag}(\Sigma(x_k)) - v_{k-1} \right];$$

2. 
$$\mathbb{E}[m_{k+1} - m_k] = \eta \rho_1 \left[ \nabla f(x_k) - m_k \right];$$

3. 
$$\mathbb{E}[x_{k+1} - x_k] = -\frac{\eta}{\sqrt{v_k} + \epsilon I_d} \frac{\sqrt{1 - (1 - \eta \rho_2)^k}}{1 - (1 - \eta \rho_1)^{k+1}} (m_k + \eta \rho_1(\nabla f(x_k) - m_k))$$

Then, we have

1. 
$$\mathbb{E}[(x_{k+1} - x_k)(x_{k+1} - x_k)^{\top}] = \mathbb{E}[(x_{k+1} - x_k)]\mathbb{E}[(x_{k+1} - x_k)]^{\top} + \mathcal{O}(\eta^4 \rho_1^2);$$

2. 
$$\mathbb{E}[(x_{k+1} - x_k)(m_k - m_{k-1})^\top] = \mathbb{E}[(x_{k+1} - x_k)]\mathbb{E}[(m_k - m_{k-1})]^\top + 0;$$

3. 
$$\mathbb{E}[(x_{k+1} - x_k)(v_k - v_{k-1})^\top] = \mathbb{E}[(x_{k+1} - x_k)]\mathbb{E}[(v_k - v_{k-1})]^\top + 0;$$

4. 
$$\mathbb{E}[(v_k - v_{k-1})(v_k - v_{k-1})^{\top}] = \mathbb{E}[(v_k - v_{k-1})]\mathbb{E}[(v_k - v_{k-1})]^{\top} + \mathcal{O}(\eta^2 \rho_2^2);$$

5. 
$$\mathbb{E}[(m_k - m_{k-1})(m_k - m_{k-1})^{\top}] = \mathbb{E}[(m_k - m_{k-1})]\mathbb{E}[(m_k - m_{k-1})]^{\top} + \eta^2 \rho_1^2 \Sigma(x_{k-1});$$

6. 
$$\mathbb{E}[(v_k - v_{k-1})(m_k - m_{k-1})^{\top}] = \mathbb{E}[(v_k - v_{k-1})]\mathbb{E}[(m_k - m_{k-1})]^{\top} + \mathcal{O}(\eta^2 \rho_1 \rho_2).$$

Since in real-world applications,  $\rho_1 = \mathcal{O}(\eta^{-\zeta})$  s.t.  $\zeta \in (0,1)$ , while  $\rho_2 = \mathcal{O}(1)$ , we have

$$dX_{t} = -\frac{\sqrt{\iota_{2}(t)}}{\iota_{1}(t)} P_{t}^{-1} (M_{t} + \eta \rho_{1} (\nabla f (X_{t}) - M_{t})) dt$$
(175)

$$dM_{t} = \rho_{1} \left( \nabla f(X_{t}) - M_{t} \right) dt + \sqrt{\eta} \rho_{1} \Sigma^{1/2} (X_{t}) dW_{t}$$
(176)

$$dV_t = \rho_2 \left( (\nabla f(X_t))^2 + \operatorname{diag} \left( \Sigma \left( X_t \right) \right) - V_t \right) dt. \tag{177}$$

where 
$$\beta_i = 1 - \eta \rho_i$$
,  $\iota_i(t) = 1 - e^{-\rho_i t}$ ,  $t > t_0$ , and  $P_t = \operatorname{diag} \sqrt{V_t} + \epsilon \sqrt{\iota_2(t)} I_d$ .

Remark C.47. See Remark C.34 and Remark C.35 for a discussion on the regularity of the SDE derived in Theorem C.46.

Corollary C.48. Under the assumptions of Theorem C.46 with  $\Sigma(x) = \sigma^2 I_d$ ,  $\tilde{\eta} = \kappa \eta$ ,  $\tilde{B} = B\delta$ ,  $\tilde{\rho}_1 = \alpha_1 \rho_1$ , and  $\tilde{\rho}_2 = \alpha_2 \rho_2$ 

$$dX_t = -\kappa \frac{\sqrt{\iota_2(t)}}{\iota_1(t)} P_t^{-1} (M_t + \eta \alpha_1 \rho_1 (\nabla f(X_t) - M_t)) dt$$
(178)

$$dM_{t} = \frac{\alpha_{1}\rho_{1}}{\kappa} \left(\nabla f\left(X_{t}\right) - M_{t}\right) dt + \sqrt{\eta} \frac{\alpha_{1}\rho_{1}}{\kappa} \frac{\sigma}{\sqrt{B\delta}} I_{d} dW_{t}$$
(179)

$$dV_t = \frac{\alpha_2 \rho_2}{\kappa} \left( (\nabla f(X_t))^2 + \frac{\sigma^2}{B\delta} I_d - V_t \right) dt.$$
 (180)

**Lemma C.49.** Under the assumptions of Corollary C.48, f is  $\mu$ -strongly convex,  $Tr(\nabla^2 f(x)) \leq \mathcal{L}_{\tau}$ , and  $(\nabla f(x))^2 = \mathcal{O}(\eta)$ , the asymptotic dynamics of the iterates of Adam satisfies the classic scaling rule  $\kappa = \sqrt{\delta}$  because  $\mathbb{E}[f(X_t)] \stackrel{t \to \infty}{\leq} \frac{\eta \sigma \mathcal{L}_{\tau}}{4\sqrt{B}} \frac{\kappa}{\sqrt{\delta}}$ . To enforce that the speed of  $M_t$  and  $V_t$  match that of  $X_t$ , one needs  $\tilde{\rho}_i = \kappa^2 \rho_i$ , which implies  $\tilde{\beta}_i = 1 - \kappa^2 (1 - \beta_i)$ .

*Proof.* First of all, we need to ensure that the relative speeds of  $X_t$ ,  $M_t$ , and  $V_t$  match. Therefore, we select  $\alpha_i = \kappa^2$ , which recovers the scaling rules for  $\tilde{\beta}_i = 1 - \kappa^2(1 - \beta_i)$ . Then, recalling that  $(\nabla f(x))^2 = \mathcal{O}(\eta)$ , we have that as  $t \to \infty$ ,  $V_t \to \frac{\sigma^2}{B\delta}$ , and  $M_t \to \nabla f(X_t)$  with high probability. Therefore,

$$dX_t = -\kappa \frac{\sqrt{B\delta}}{\sigma} \nabla f(X_t) dt \tag{181}$$

$$dM_t = \kappa \sqrt{\eta} \rho_1 \frac{\sigma}{\sqrt{B\delta}} dW_t \tag{182}$$

$$dV_t = 0. (183)$$

Therefore, if  $H(X_t, V_t) := f(X_t) + \frac{\mathcal{L}_\tau \delta B}{\rho_1^2 \sigma^2} \frac{\|M_t\|_2^2}{2}$  and  $\xi \in (0, 1)$  we have that by Itô's lemma,

$$dH(X_t, V_t) = -(\nabla f(X_t))^{\top} \left( \kappa \frac{\sqrt{B\delta}}{\sigma} \nabla f(X_t) \right) dt + \left( \frac{\mathcal{L}_{\tau} \delta B}{\rho_1^2 \sigma^2} M_t \right) \kappa \sqrt{\eta} \rho_1 \frac{\sigma}{\sqrt{B\delta}} dW_t$$
 (184)

$$+\frac{1}{2}\left(\frac{\mathcal{L}_{\tau}\delta B}{\rho_{1}^{2}\sigma^{2}}\right)\kappa^{2}\eta\rho_{1}^{2}\frac{\sigma^{2}}{B\delta}dt\tag{185}$$

$$= -\left(\kappa \frac{\sqrt{B\delta}}{\sigma}\right) \|\nabla f(X_t)\|_2^2 dt + \text{Noise} + \frac{\kappa^2 \eta \mathcal{L}_{\tau}}{2} dt$$
 (186)

$$= -\left(\kappa \frac{\sqrt{B\delta}}{\sigma}\right) \left(\xi \|\nabla f(X_t)\|_2^2 + (1-\xi)\|\nabla f(X_t)\|_2^2\right) dt + \text{Noise} + \frac{\kappa^2 \eta \mathcal{L}_\tau}{2} dt$$
 (187)

$$\leq -2\kappa\mu \frac{\sqrt{B\delta}}{\sigma} \xi \left( f(X_t) + \frac{1-\xi}{\mu\xi} \frac{\|\nabla f(X_t)\|_2^2}{2} \right) dt + \text{Noise} + \frac{\kappa^2 \eta \mathcal{L}_{\tau}}{2} dt.$$
 (188)

Let us now select  $\xi$  such that  $\frac{1-\xi}{\mu\xi} = \frac{\mathcal{L}_{\tau}\delta B}{\rho_1^2\sigma^2}$ , this means that  $\xi = \frac{\sigma^2\rho_1^2}{\sigma^2\rho_1^2 + \mu\mathcal{L}_{\tau}\sigma B} \in (0,1)$  and  $\frac{1}{\xi} = 1 + \mu\frac{\mathcal{L}_{\tau}\delta B}{\rho_1^2\sigma^2}$ . Since  $M_t \to \nabla f(X_t)$ , we have that

$$dH(X_t, V_t) \le -2\kappa\mu \frac{\sqrt{B\delta}}{\sigma} \xi H(X_t, V_t) dt + \frac{\kappa^2 \eta \mathcal{L}_\tau}{2} dt + \text{Noise.}$$
 (189)

Therefore,

$$\frac{\mathbb{E}[f(X_t)]}{\xi} = \left(1 + \mu \frac{\mathcal{L}_{\tau} \delta B}{\rho_1^2 \sigma^2}\right) \mathbb{E}[f(X_t)] \le \mathbb{E}[H(X_t, V_t)] \stackrel{t \to \infty}{\le} \frac{1}{\xi} \frac{\eta \sigma \mathcal{L}_{\tau}}{4\mu \sqrt{B}} \frac{\kappa}{\sqrt{\delta}},\tag{190}$$

which implies that

$$\mathbb{E}[f(X_t)] \stackrel{t \to \infty}{\leq} \frac{\eta \sigma \mathcal{L}_{\tau}}{4\mu \sqrt{B}} \frac{\kappa}{\sqrt{\delta}}.$$
 (191)

Analogously,

$$\mathbb{E}[f(X_t) - f(X_*)] \stackrel{t \to \infty}{\leq} \frac{\eta \sigma \mathcal{L}_{\tau}}{4\mu \sqrt{B}} \frac{\kappa}{\sqrt{\delta}}.$$
 (192)

which gives the square root scaling rule.

**Lemma C.50.** Under the assumptions of Corollary C.48,  $f(x) = \frac{x^{\top}Hx}{2}$  s.t.  $H = \text{diag}(\lambda_1, \dots, \lambda_d)$  and  $(\nabla f(x))^2 = \mathcal{O}(\eta)$ , the dynamics of Adam implies that  $f(X_t) \to \frac{\eta \sigma d}{4\sqrt{B}} \frac{\kappa}{\sqrt{\delta}}$ .

*Proof.* Recalling that  $(\nabla f(x))^2 = \mathcal{O}(\eta)$ , we have that as  $t \to \infty$ ,  $V_t \to \frac{\sigma^2}{B\delta}$ , and  $M_t \to \lambda X_t$  with high probability. Therefore, in the one-dimensional case

$$dX_t = -\kappa \frac{\sqrt{B\delta}}{\sigma} \lambda X_t dt \tag{193}$$

$$dM_t = \kappa \sqrt{\eta} \rho_1 \frac{\sigma}{\sqrt{B\delta}} dW_t \tag{194}$$

$$dV_t = 0. (195)$$

Therefore, if  $H(X_t, V_t) := \frac{\lambda X_t^2}{2} + \frac{\lambda \delta B}{\rho_1^2 \sigma^2} \frac{M_t^2}{2}$ , we have that by Itô's lemma,

$$dH(X_t, V_t) = -(\lambda X_t) \left( \kappa \frac{\sqrt{B\delta}}{\sigma} \lambda X_t \right) dt + \left( \frac{\lambda \delta B}{\rho_1^2 \sigma^2} M_t \right) \kappa \sqrt{\eta} \rho_1 \frac{\sigma}{\sqrt{B\delta}} dW_t$$
 (196)

$$+\frac{1}{2}\left(\frac{\lambda\delta B}{\rho_1^2\sigma^2}\right)\kappa^2\eta\rho_1^2\frac{\sigma^2}{B\delta}dt\tag{197}$$

$$= -2\kappa\lambda \frac{\sqrt{B\delta}}{\sigma} f(X_t) dt + \frac{\kappa^2 \eta \rho_1^2 \sigma^2}{2B\delta} \frac{\lambda \delta B}{\rho_1^2 \sigma^2} dt + \text{Noise.}$$
 (198)

$$= -2\kappa\lambda \frac{\sqrt{B\delta}}{\sigma} f(X_t)dt + \frac{\kappa^2 \eta \lambda}{2} dt + \text{Noise.}$$
(199)

Once again, since  $M_t \to \lambda X_t$ , we have that

$$H(X_t, V_t) = \frac{\lambda X_t^2}{2} + \frac{\lambda \delta B}{\rho_1^2 \sigma^2} \frac{M_t^2}{2} \to \frac{\lambda X_t^2}{2} + \lambda \frac{\lambda \delta B}{\rho_1^2 \sigma^2} \frac{\lambda X_t^2}{2} = \left(1 + \lambda \frac{\lambda \delta B}{\rho_1^2 \sigma^2}\right) \frac{\lambda X_t^2}{2} =: Kf(X_t). \tag{200}$$

Therefore,

$$Kd\mathbb{E}[f(X_t)] = -2\kappa\lambda \frac{\sqrt{B\delta}}{\sigma} \mathbb{E}[f(X_t)]dt + \frac{\kappa^2 \eta \lambda}{2} dt, \qquad (201)$$

which implies that  $\mathbb{E}[f(X_t)] \to \frac{\eta \sigma}{4\sqrt{B}} \frac{\kappa}{\sqrt{\delta}}$ , which also gives the square root scaling rule. The generalization to d dimension is analogous and one needs to sum across all the dimensions.

<sup>&</sup>lt;sup>7</sup>Inspired by [Barakat and Bianchi, 2021]

**Lemma C.51.** Let  $f(x) := \frac{x^{\top} H x}{2}$  where  $H = \operatorname{diag}(\lambda_1, \dots, \lambda_d)$ . The stationary distribution of Adam is  $(\mathbb{E}[X_{\infty}]], Cov(X_{\infty}) = \left(0, \frac{\eta}{2} \Sigma^{\frac{1}{2}} H^{-1}\right)$ .

*Proof.* The expected value follows immediately from the fact that

$$dX_t = -\Sigma^{-\frac{1}{2}} X_t dt \tag{202}$$

For the covariance, we focus on the one-dimensional case. We define  $H(X_t, V_t) := \frac{X_t^2}{2} + \frac{\lambda^2}{2\sigma^2\rho_1^2} \frac{M_t^2}{2}$ . With the same arguments as Lemma C.50, we have

$$d(X_t)^2 = -\frac{\lambda}{\sigma} X_t^2 dt + \frac{\eta}{2} dt + \text{Noise},$$
(203)

which implies that

$$\mathbb{E}[X_t^2] \stackrel{t \to 0}{\to} \frac{\eta}{2} \frac{\sigma}{\lambda}. \tag{204}$$

The thesis follows by applying the same logic to multiple dimensions.

## C.9 AdamW

In this subsection, we derive the SDE of AdamW defined as defined as

$$v_{k+1} = \beta_2 v_k + (1 - \beta_2) \left( \nabla f_{\gamma_k}(x_k) \right)^2 \tag{205}$$

$$m_{k+1} = \beta_1 m_k + (1 - \beta_1) \nabla f_{\gamma_k}(x_k)$$
(206)

$$\hat{m}_k = m_k \left( 1 - \beta_1^k \right)^{-1} \tag{207}$$

$$\hat{v}_k = v_k \left( 1 - \beta_2^k \right)^{-1} \tag{208}$$

$$x_{k+1} = x_k - \eta \frac{\hat{m}_{k+1}}{\sqrt{\hat{v}_{k+1} + \epsilon I_d}} - \eta \theta x_k$$
 (209)

with  $(x_0, m_0, v_0) \in \mathbb{R}^d \times \mathbb{R}^d \times \mathbb{R}^d$ ,  $\eta \in \mathbb{R}^{>0}$  is the step size,  $\beta_i = 1 - \rho_i \eta$  for  $\rho_1 = \mathcal{O}(\eta^{-\zeta})$  s.t.  $\zeta \in (0, 1), \rho_2 = \mathcal{O}(1), \theta > 0$ , the mini-batches  $\{\gamma_k\}$  are modelled as i.i.d. random variables uniformly distributed on  $\{1, \dots, N\}$ , and of size  $B \geq 1$ .

**Theorem C.52.** Under the same assumptions as Theorem C.46, the SDE of AdamW is

$$dX_{t} = -\frac{\sqrt{\iota_{2}(t)}}{\iota_{1}(t)} P_{t}^{-1} (M_{t} + \eta \rho_{1} (\nabla f(X_{t}) - M_{t})) dt - \theta X_{t} dt$$
(210)

$$dM_t = \rho_1 \left( \nabla f \left( X_t \right) - M_t \right) dt + \sqrt{\eta} \rho_1 \Sigma^{1/2} \left( X_t \right) dW_t \tag{211}$$

$$dV_t = \rho_2 \left( (\nabla f(X_t))^2 + \operatorname{diag} \left( \Sigma \left( X_t \right) \right) - V_t \right) dt.$$
(212)

where  $\beta_i = 1 - \eta \rho_i$ ,  $\theta > 0$ ,  $\iota_i(t) = 1 - e^{-\rho_i t}$ ,  $t > t_0$ , and  $P_t = \operatorname{diag} \sqrt{V_t} + \epsilon \sqrt{\iota_2(t)} I_d$ .

*Proof.* The proof is the same as the of Theorem C.46 and the only difference is that  $\eta\theta x_k$  is approximated with  $\theta X_t dt$ .

Figure 4 and Figure 11 validate this result on a variety of architectures and datasets.

*Remark* C.53. See Remark C.34 and Remark C.35 for a discussion on the regularity of the SDE derived in Theorem C.52.

Corollary C.54. Under the assumptions of Theorem C.52 with  $\Sigma(x) = \sigma^2 I_d$ ,  $\tilde{\eta} = \kappa \eta$ ,  $\tilde{B} = B\delta$ ,  $\tilde{\rho}_1 = \alpha_1 \rho_1$ ,  $\tilde{\theta} : \xi \theta$ , and  $\tilde{\rho}_2 = \alpha_2 \rho_2$ 

$$dX_t = -\kappa \frac{\sqrt{\iota_2(t)}}{\iota_1(t)} P_t^{-1} (M_t + \eta \alpha_1 \rho_1 (\nabla f(X_t) - M_t)) dt - \kappa \xi \theta X_t dt$$
(213)

$$dM_{t} = \frac{\alpha_{1}\rho_{1}}{\kappa} \left(\nabla f\left(X_{t}\right) - M_{t}\right) dt + \sqrt{\eta} \frac{\alpha_{1}\rho_{1}}{\kappa} \frac{\sigma}{\sqrt{B\delta}} I_{d} dW_{t}$$
(214)

$$dV_t = \frac{\alpha_2 \rho_2}{\kappa} \left( (\nabla f(X_t))^2 + \frac{\sigma^2}{B\delta} I_d - V_t \right) dt.$$
 (215)

**Lemma C.55** (Scaling Rule at Convergence). Under the assumptions of Corollary C.54, f is  $\mu$ -strongly convex and L-smooth,  $Tr(\nabla^2 f(x)) \leq \mathcal{L}_{\tau}$ , and  $(\nabla f(x))^2 = \mathcal{O}(\eta)$ , the asymptotic dynamics of the iterates of AdamW satisfies the novel scaling rule if  $\kappa = \sqrt{\delta}$  and  $\xi = \kappa$  because

$$\mathbb{E}[f(X_t) - f(X_*)] \stackrel{t \to \infty}{\leq} \frac{\eta \mathcal{L}_{\tau} \sigma L}{2} \frac{\kappa}{2\mu \sqrt{B\delta} L + \sigma \xi \theta (L + \mu)}$$
(216)

By enforcing that the speed of  $V_t$  matches that of  $X_t$ , one needs  $\tilde{\rho} = \kappa^2 \rho$ , which implies  $\tilde{\beta}_i = 1 - \kappa^2 (1 - \beta_i)$ .

*Proof.* The proof is the same as Lemma C.49 where we also use L-smoothness as in Lemma C.43.  $\Box$ 

**Lemma C.56.** For  $f(x) := \frac{x^{\top} H x}{2}$ , the stationary distribution of AdamW is  $(\mathbb{E}[X_{\infty}]], Cov(X_{\infty}) = \left(0, \frac{\eta}{2}(H\Sigma^{-\frac{1}{2}} + \theta I_d)^{-1}\right)$ .

*Proof.* The proof is the same as Lemma C.51.

## D SDEs from the literature

**Theorem D.1** (Original Malladi's Statement). Let  $\sigma_0 := \sigma \eta$ ,  $\epsilon_0 := \epsilon \eta$ , and  $c_2 := \frac{1-\beta}{\eta^2}$ . Define the state of the SDE as  $L_t = (X_t, u_t)$  and the dynamics as

$$dX_{t} = -P_{t}^{-1} \left( \nabla f\left(X_{t}\right) dt + \sigma_{0} \Sigma^{1/2}\left(X_{t}\right) dW_{t} \right)$$

$$(217)$$

$$du_{t} = c_{2} \left( \operatorname{diag} \left( \Sigma \left( X_{t} \right) \right) - u_{t} \right) dt \tag{218}$$

where  $P_t := \sigma_0 \operatorname{diag}(u_t)^{1/2} + \epsilon_0 I_d$ .

**Theorem D.2** (Informal Statement of Theorem C.2 Malladi et al. [2022]). Under sufficient regularity conditions and  $\nabla f(x) = \mathcal{O}(\sqrt{\eta})$ , the following SDE is an order 1 weak approximation of RMSprop:

$$dX_t = -P_t^{-1}(\nabla f(X_t)dt + \sqrt{\eta}\Sigma(X_t)^{\frac{1}{2}}dW_t)$$
(219)

$$dV_t = \rho(\operatorname{diag}(\Sigma(X_t)) - V_t))dt, \tag{220}$$

where  $\beta = 1 - \eta \rho$ ,  $\rho = \mathcal{O}(1)$ , and  $P_t := \operatorname{diag}(V_t)^{\frac{1}{2}} + \epsilon I_d$ .

**Lemma D.3.** Theorem D.1 and Theorem D.2 are equivalent.

*Proof.* It follows applying time rescaling  $t := \eta \xi$  and observing that  $W_t = W_{\eta \xi} = \sqrt{\eta} W_{\xi}$ .

**Theorem D.4** (Original Malladi's Statement). Let  $c_1 := (1 - \beta_1)/\eta^2$ ,  $c_2 := (1 - \beta_2)/\eta^2$  and define  $\sigma_0$ ,  $\epsilon_0$  in Theorem D.1. Let  $\iota_1(t) := 1 - \exp(-c_1 t)$  and  $\iota_2(t) := 1 - \exp(-c_2 t)$ . Define the state of

the SDE as  $L_t = (X_t, m_t, u_t)$  and the dynamics as

$$dX_t = -\frac{\sqrt{\iota_2(t)}}{\iota_1(t)} P_t^{-1} m_t dt$$
 (221)

$$dm_{t} = c_{1} \left( \nabla f \left( X_{t} \right) - m_{t} \right) dt + \sigma_{0} c_{1} \Sigma^{1/2} \left( X_{t} \right) dW_{t}, \tag{222}$$

$$du_t = c_2 \left( \operatorname{diag} \left( \Sigma \left( X_t \right) \right) - u_t \right) dt, \tag{223}$$

where  $P_t := \sigma_0 \operatorname{diag}(u_t)^{1/2} + \epsilon_0 \sqrt{\iota_2(t)} I_d$ .

**Theorem D.5** (Informal Statement of Theorem D.2 Malladi et al. [2022]). Under sufficient regularity conditions and  $\nabla f(x) = \mathcal{O}(\sqrt{\eta})$ , the following SDE is an order 1 weak approximation of Adam:

$$dX_t = -\frac{\sqrt{\iota_2(t)}}{\iota_1(t)} P_t^{-1} M_t dt$$
 (224)

$$dM_{t} = \rho_{1} \left( \nabla f(X_{t}) - M_{t} \right) dt + \sqrt{\eta} \rho_{1} \Sigma^{1/2} (X_{t}) dW_{t}$$
(225)

$$dV_t = \rho_2 \left( \operatorname{diag} \left( \Sigma \left( X_t \right) \right) - V_t \right) dt. \tag{226}$$

where  $\beta_i = 1 - \eta \rho_i$ ,  $\iota_i(t) = 1 - e^{-\rho_i t}$ ,  $\rho_i = \mathcal{O}(1)$ , and  $P_t = \operatorname{diag} \sqrt{V_t} + \epsilon \sqrt{\iota_2(t)} I_d$ .

**Lemma D.6.** Theorem D.4 and Theorem D.5 are equivalent.

*Proof.* It follows applying time rescaling  $t := \eta \xi$  and observing that  $W_t = W_{\eta \xi} = \sqrt{\eta} W_{\xi}$ .

# E SDE cannot be derived nor used naively

In this section, we provide a gentle introduction to the meaning of deriving an SDE model for an optimizer and discuss how SDEs have been used to derive scaling rules. To aid the intuition of the reader, we informally derive an SDE for SGD with learning rate  $\eta$ , mini-batches  $\gamma_B$  of size B, and starting point  $x_0 = x$ , which we dub SGD<sup> $(\eta,B)$ </sup>. The iterates are given by:

$$x_{k+1} = x_k - \eta \nabla f_{\gamma_k^B}(x_k) \tag{227}$$

which for  $U_k := \sqrt{\eta}(\nabla f(x_k) - \nabla f_{\gamma_k^B}(x_k))$ , we rewrite as

$$x_k - \eta \nabla f(x_k) + \sqrt{\eta} U_k, \tag{228}$$

where  $\mathbb{E}[U_k] = 0$  and  $Cov(U_k) = \frac{\eta}{B}\Sigma(x_k) = \frac{\eta}{B}\frac{1}{n}\sum_{i=0}^n(\nabla f(x_k) - \nabla f_i(x_k))(\nabla f(x) - \nabla f_i(x_k))^{\top}$ . If we now consider the SDE

$$dX_t = -\nabla f(X_t)dt + \sqrt{\frac{\eta}{B}} \Sigma(X_t)^{\frac{1}{2}} dW_t, \qquad (229)$$

its Euler-Maruyama discretization with pace  $\Delta t = \eta$  and  $Z_k \sim \mathcal{N}(0, I_d)$  is

$$X_{k+1} = X_k - \eta \nabla f(X_k) + \sqrt{\eta} \sqrt{\frac{\eta}{B}} \Sigma(X_t)^{\frac{1}{2}} Z_k.$$
 (230)

Since Eq. 227 and Eq. 230 share the first two moments, it is reasonable that by identifying  $t = k\eta$ , the SDE in Eq. 229 is a good model to describe the iterates of SGD in Eq. 227.

Informally, we need a "good model", which is an SDE that is close to the real optimizer. This is formalized in the following definition which comes from the field of numerical analysis of SDEs (see Mil'shtein [1986]) and bounds the disparity between the the discrete and the continuous process.

**Definition E.1** (Weak Approximation). A continuous-time stochastic process  $\{X_t\}_{t\in[0,T]}$  is an order  $\alpha$  weak approximation (or  $\alpha$ -order SDE) of a discrete stochastic process  $\{x_k\}_{k=0}^{\lfloor T/\eta\rfloor}$  if for every polynomial growth function g, there exists a positive constant C, independent of the stepsize  $\eta$ , such that  $\max_{k=0,\ldots,\lfloor T/\eta\rfloor} |\mathbb{E}g(x_k) - \mathbb{E}g(X_{k\eta})| \leq C\eta^{\alpha}$ .

To see if an SDE satisfies such a definition, one has to check that for  $\bar{\Delta} = x_1 - x$  and  $\Delta = X_{\eta} - x$ ,

1. 
$$|\mathbb{E}\Delta_i - \mathbb{E}\bar{\Delta}_i| = \mathcal{O}(\eta^2), \quad \forall i = 1, \dots, d;$$

2. 
$$\left| \mathbb{E} \Delta_i \Delta_j - \mathbb{E} \bar{\Delta}_i \bar{\Delta}_j \right| = \mathcal{O}(\eta^2), \quad \forall i, j = 1, \dots, d.$$

**Example:** Let us prove that the SDE in Eq. 229 is a valid approximation of  $SGD^{(\eta,B)}$ : The first condition is easily verified. Coming to the second condition we have that

1. 
$$\mathbb{E}\Delta_i \Delta_j = \eta^2 \partial_i f(x) \partial_j f(x) + \frac{\eta^2}{B} \Sigma(x);$$

2. 
$$\mathbb{E}\bar{\Delta}_i\bar{\Delta}_j = \eta^2\partial_i f(x)\partial_j f(x) + \frac{\eta^2}{B}\Sigma(x) + \mathcal{O}(\eta^3);$$

whose difference is of order  $\eta^3$  and thus satisfies the condition. However, we observe that if the scale of the noise is too small w.r.t.  $\eta$ , i.e.  $\Sigma(x) = \mathcal{O}(\eta^{\alpha})$  for  $\alpha \geq 0$ , then the **simplest** SDE model describing SGD<sup> $(\eta,B)$ </sup> is the ODE  $dX_t = -\nabla f(X_t)dt$  as in that case

1. 
$$\mathbb{E}\Delta_i\Delta_i = \eta^2\partial_i f(x)\partial_i f(x) + \mathcal{O}(\eta^{2+\alpha});$$

2. 
$$\mathbb{E}\bar{\Delta}_i\bar{\Delta}_j = \eta^2\partial_i f(x)\partial_j f(x) + \mathcal{O}(\eta^2),$$

whose difference is also of order  $\eta^2$ . Much differently, if  $\Sigma(x) = \mathcal{O}(\eta^{-\alpha})$  for  $\alpha > 0$ , the simplest model is the SDE in Eq. 229. We highlight that *simplest* does not mean *best*: The SDE is more accurate than the ODE even in a regime with low noise, but this observation serves as a provocation. One has to pay attention when deriving SDEs: Some models are more realistic than others.

Let us dig deeper into this thought as we derive **two** SDEs for SGD with learning rate  $\tilde{\eta} := \kappa \eta$  and batch size  $\tilde{B} := \delta B$  for  $\kappa > 1$  and  $\delta > 1$ , which we dub  $\mathrm{SGD}^{(\tilde{\eta}, \tilde{B})}$ . The first is derived considering that the learning rate is  $\tilde{\eta}$  and carries an error of order  $\mathcal{O}(\tilde{\eta})$  w.r.t.  $\mathrm{SGD}^{(\tilde{\eta}, \tilde{B})}$ 

$$dX_t = -\nabla f(X_t)dt + \sqrt{\frac{\tilde{\eta}}{\tilde{B}}} \Sigma(X_t)^{\frac{1}{2}} dW_t = -\nabla f(X_t)dt + \sqrt{\frac{\eta \kappa}{B\delta}} \Sigma(X_t)^{\frac{1}{2}} dW_t.$$
 (231)

The second one instead is derived considering  $\eta$  as the learning rate and  $\kappa$  as a constant "scheduler". Consistently with [Li et al., 2017], the SDE which carries an error of order  $\mathcal{O}(\eta)$  w.r.t.  $\mathrm{SGD}^{(\tilde{\eta},\tilde{B})}$  is

$$dX_t = -\kappa \nabla f(X_t) dt + \kappa \sqrt{\frac{\eta}{B\delta}} \Sigma(X_t)^{\frac{1}{2}} dW_t.$$
 (232)

While they both are valid models, there are three reasons why one should prefer the latter:

- 1. It fully reflects the fact that a larger learning rate results in a faster and noisier dynamics;
- 2. It has intrinsically less error than the other;
- 3. It is consistent with the optimizer in that there is no combination of  $\kappa$  and  $\delta$  that can ever leave the dynamics unchanged.

### E.1 Deriving scaling rules

Jastrzebski et al. [2018] observed that only the ratio between  $\eta$  and B matters in determining the dynamics of Eq. 230. Therefore, they argue that for  $\kappa = \delta$  the SDE for SGD<sup>( $\kappa\eta,\delta B$ )</sup> coincides with that of SGD<sup>( $\eta,B$ )</sup> and that this implies that the path properties of the optimizers are the same. On the contrary, the path of SGD<sup>( $\eta,B$ )</sup> strongly depends on the hyperparameters: The speed and volatility of the dynamics are driven by  $\eta$ , and no choice of B can undo this. We remind the reader that the goal of these rules is not to keep the dynamics of the optimizers unaltered, but rather to give a practical way to change a hyperparameter, e.g.  $\eta$ , and have a principled way to adjust the others, e.g. B, such that the performance of the optimizer is preserved. Therefore, we propose deriving scaling rules as we preserve certain relevant quantities of the dynamics such as the convergence bound on the expected loss. To show this quantitatively, we use this rationale to derive the scaling rule of SGD as we aim at preserving the asymptotic loss level.

**Lemma E.2.** If f is a  $\mu$  strongly convex function,  $Tr(\nabla^2 f(x)) \leq \mathcal{L}_{\tau}$  and  $\Sigma(x) = \sigma^2 I_d$ , then:

1. Under the dynamics of Eq. 229 we have:

$$\mathbb{E}[f(X_t) - f(X_*)] \le (f(X_0) - f(X_*))e^{-2\mu t} + \frac{\eta}{2} \frac{\mathcal{L}_\tau \sigma^2}{2\mu B} \left(1 - e^{-2\mu t}\right); \tag{233}$$

2. Under the dynamics of Eq. 231 we have:

$$\mathbb{E}[f(X_t) - f(X_*)] \le (f(X_0) - f(X_*))e^{-2\mu t} + \frac{\eta}{2} \frac{\mathcal{L}_\tau \sigma^2}{2\mu B} \frac{\kappa}{\delta} \left(1 - e^{-2\mu t}\right); \tag{234}$$

3. Under the dynamics of Eq. 232 we have:

$$\mathbb{E}[f(X_t) - f(X_*)] \le (f(X_0) - f(X_*))e^{-2\mu\kappa t} + \frac{\eta}{2} \frac{\mathcal{L}_\tau \sigma^2}{2\mu B} \frac{\kappa}{\delta} \left(1 - e^{-2\mu\kappa t}\right). \tag{235}$$

The first bound implies that the asymptotic limit of the expected loss for  $\mathrm{SGD}^{(\eta,B)}$  is  $\frac{\eta}{2}\frac{\mathcal{L}_{\tau}\sigma^2}{2\mu B}$ . The last two bounds predict that the asymptotic loss level for  $\mathrm{SGD}^{(\tilde{\eta},\tilde{B})}$  is  $\frac{\eta}{2}\frac{\mathcal{L}_{\tau}\sigma^2}{2\mu B}\frac{\kappa}{\delta}$ . Since the objective of the scaling rule is to find  $\kappa$  and  $\delta$  such that  $\mathrm{SGD}^{(\tilde{\eta},\tilde{B})}$  achieves the same loss level as  $\mathrm{SGD}^{(\eta,B)}$ , we recover the linear scaling rule setting  $\kappa = \delta$ . However, only the last bound can correctly capture the fact that the dynamics of  $\mathrm{SGD}^{(\tilde{\eta},\tilde{B})}$  is  $\kappa$  times faster than that of  $\mathrm{SGD}^{(\eta,B)}$ .

We conclude the discussion with a simple example of how deriving a scaling rule from the SDE itself inevitably leads to the wrong conclusion. We define the following algorithm which is inspired by AdamW and which we dub SGDW:

$$x_{k+1} = x_k - \eta \nabla f_{\gamma_k}(x_k) - \eta \theta x_k. \tag{236}$$

**Lemma E.3.** The SDE of SGDW is

$$dX_t = -\nabla f(X_t)dt + \sqrt{\frac{\eta}{B}} \Sigma(X_t)^{\frac{1}{2}} dW_t - \theta X_t dt.$$
 (237)

Therefore, one would naively deduce that to keep the SDE unchanged, one can simply use the linear scaling rule of SGD and leave  $\theta$  unaltered. However, one can easily derive the upper bound on the expected loss for a convex quadratic function and observe that to preserve that, it is imperative to scale  $\theta$  by  $\kappa$  as well.

We thus conclude that:

- 1. Eq. 232 is a better model for  $SGD^{(\tilde{\eta},\tilde{B})}$  as it represents the dynamics more accurately;
- 2. Maintaining the shape of the SDE does not preserve the path properties of the optimizer;
- 3. Deriving a scaling rule uniquely from the SDE might lead to the wrong conclusions in the general case.

Remark E.4. We highlight that Theorem 5.3 of Malladi et al. [2022] claimed to have formally derived one for RMSprop: In line with [Jastrzebski et al., 2018], they argue that if they were to find a scaling rule that would leave their SDE unchanged, this would imply that even the dynamics of the iterates of RMSprop itself would be unchanged. First, we remind the reader that an SDE is formally defined as an equation that drives the dynamics plus an initial condition (See [Karatzas and Shreve, 2014], Section 5). While their scaling rule does leave the equation unchanged, it alters the initial condition, thus changing the SDE itself: This invalidates their claim and proof. Second, contrary to their claim, the rule is only valid near convergence as their SDE is only valid there. Third, Lemma E.2 offers a shred of concrete evidence that keeping the SDE unchanged does not imply that the path properties of the optimizers are preserved. Fourth, Lemma E.3 is a piece of concrete evidence that deriving scaling rules directly and naively from the SDE might lead to the wrong conclusions.

# F Experiments

In this section, we provide the modeling choices and instructions to replicate our experiments.

The code is implemented in Python 3 [Van Rossum and Drake, 2009] mainly using Numpy [Harris et al., 2020], scikit-learn [Pedregosa et al., 2011], and JAX [Bradbury et al., 2018].

## F.1 SignSGD: SDE validation (Figure 1)

In this subsection, we describe the experiments we run to produce Figure 1: The loss dynamics of SignSGD and that of our SDE match on average.

**DNN on Breast Cancer Dataset** [Dua and Graff, 2017]. This paragraph refers to the *top-left* of Figure 1. The DNN has 10 dense layers with 20 neurons each activated with a ReLu. We minimize the binary cross-entropy loss. We run SignSGD for 50000 epochs as we calculate the full gradient and inject it with Gaussian noise  $Z \sim \mathcal{N}(0, \sigma^2 I_d)$  where  $\sigma = 1$ . The learning rate is  $\eta = 0.001$ . Similarly, we integrate the SignSGD SDE (Eq. 9) with Euler-Maruyama (Algorithm 1) with  $\Delta t = \eta$ . Results are averaged over 3 runs and the shaded areas are the average  $\pm$  the standard deviation.

CNN on MNIST [Deng, 2012]. This paragraph refers to the top-right of Figure 1. The CNN has a (3,3,32) convolutional layer with stride 1, followed by a ReLu activation, a (2,2) max pool layer with stride (2,2), a (3,3,32) convolutional layer with stride 1, a ReLu activation, a (2,2) max pool layer with stride (2,2). Then the activations are flattened and passed through a dense layer that compresses them into 128 dimensions, a final ReLu activation, and a final dense layer into the output dimension 10. The output finally goes through a softmax as we minimize the cross-entropy loss. We run SignSGD for 60000 epochs as we calculate the full gradient and inject it with Gaussian noise  $Z \sim \mathcal{N}(0, \sigma^2 I_d)$  where  $\sigma = 0.4$ . The learning rate is  $\eta = 0.001$ . Similarly, we integrate the SignSGD SDE (Eq. 9) with Euler-Maruyama (Algorithm 1) with  $\Delta t = \eta$ . Results are averaged over 3 run and the shaded areas are the average  $\pm$  the standard deviation.

Transformer on MNIST. This paragraph refers to the bottom-left of Figure 1. The Architecture is a scaled-down version of [Dosovitskiy et al., 2021], where the hyperparameters are patch size=28, out features=10, width=48, depth=3, num heads=6, and dim ffn=192. We minimize the cross-entropy loss as we run SignSGD for 5000 epochs as we calculate the full gradient and inject it with Gaussian noise  $Z \sim \mathcal{N}(0, \sigma^2 I_d)$  where  $\sigma = 1$ . The learning rate is  $\eta = 0.001$ . Similarly, we integrate the SignSGD SDE (Eq. 9) with Euler-Maruyama (Algorithm 1) with  $\Delta t = \eta$ . Results are averaged over 3 runs and the shaded areas are the average  $\pm$  the standard deviation.

ResNet on CIFAR-10 [Krizhevsky et al., 2009]. This paragraph refers to the bottom-right of Figure 1. The ResNet has a (3,3,32) convolutional layer with stride 1, followed by a ReLu activation, a second (3,3,32) convolutional layer with stride 1, followed by a residual connection from the first convolutional layer, then a (2,2) max pool layer with stride (2,2). Then the activations are flattened and passed through a dense layer that compresses them into 128 dimensions, a final ReLu activation, and a final dense layer into the output dimension 10. The output finally goes through a softmax as we minimize the cross-entropy loss. We run SignSGD for 5000 epochs as we calculate the full gradient and inject it with Gaussian noise  $Z \sim \mathcal{N}(0, \sigma^2 I_d)$  where  $\sigma = 1$ . The learning rate is  $\eta = 0.001$ . Similarly, we integrate the SignSGD SDE (Eq. 9) with Euler-Maruyama (Algorithm 1) with  $\Delta t = \eta$ . Results are averaged over 3 runs and the shaded areas are the average  $\pm$  the standard deviation.

## F.2 SignSGD: insights validation (Figure 2)

In this subsection, we describe the experiments we run to produce Figure 2: We successfully validate them all.

Phases: Lemma 3.4 and Lemma 3.5. In this paragraph, we describe how we validated the existence of the phases of SignSGD as predicted in Lemma 3.4 and Lemma 3.5. To produce the top-left of Figure 2), we simulated the full SDE (Eq. 26) and the one describing Phase 3 (Eq. 5). The optimized function is  $f(x) = \frac{x^{\top}Hx}{2}$  for H = diag(1,2),  $x_0$  drawn (and fixed for all runs) from a normal distribution  $\mathcal{N}(0,0.01)$ ,  $\eta = 0.001$ , and  $\Sigma = \sigma^2 I_d$  where  $\sigma = 0.1$ . We integrate the SDEs with Euler-Maruyama (Algorithm 1) with  $\Delta t = \eta$  and for 3000 iterations. Results are averaged over 500 runs and the shaded areas are the average  $\pm$  the standard deviation. Clearly, the two SDEs share the same dynamics.

To produce the top-right of Figure 2, we repeat the above as  $x_0$  drawn (and fixed for all runs) from a normal distribution  $\mathcal{N}(0,1)$ . Then, we plot the average loss values together with the theoretical prediction of Phase 1 and Phase 3: They perfectly overlap.

Stationary distribution: Lemma 3.7. In this paragraph, we describe how we validated the convergence behavior predicted in Lemma 3.7. To produce the *bottom-left* of Figure 2), we run SignSGD on  $f(x) = \frac{x^{\top}Hx}{2}$  for H = diag(1,2),  $x_0 = (0.001, 0.001)$ ,  $\eta = 0.001$  and  $\Sigma = \sigma^2 I_d$  where  $\sigma = 0.1$ . We run this for 5000 times and report the evolution of the moments. Then, we add lines representing the theoretical predictions derived in Lemma 3.7: They match.

Schedulers: Lemma 3.9. In this paragraph, we describe how we validated the convergence behavior predicted in Lemma 3.9. To produce the bottom-right of Figure 2, we run SignSGD on  $f(x) = \frac{x^{\dagger} H x}{2}$  for H = diag(1,2),  $x_0 = (0.01,0.01)$ ,  $\eta = 0.01$  and  $\Sigma = \sigma^2 I_d$  where  $\sigma = 0.1$ . We used the scheduler  $\eta_t^{\vartheta} = \frac{1}{(t+1)^{\vartheta}}$  for  $\vartheta \in \{0.1,0.5,1.5\}$ . For the first two choices of  $\vartheta$ ,  $\eta_t^{\vartheta}$  satisfies our sufficient condition for the convergence of SignSGD: In the figure, we observe that indeed SignSGD converges to 0 with the same speed as the one predicted in the Lemma. For  $\vartheta = 1.5$ , we observe that SignSGD does not converge following the theoretical curve because it does not satisfy our sufficient condition. Results are averaged over 500 runs.

### F.3 RMSprop: SDE validation (Figure 9 and Figure 10)

In this subsection, we describe the experiments we run to produce Figure 9 and Figure 10: The dynamics of our SDE matches that of RMSprop better than the SDE derived in [Malladi et al., 2022].

Quadratic convex function. This paragraph refers to the top-left and top-right of Figure 9. We optimize the function  $f(x) = \frac{x^\top H x}{2}$  where H = diag(10,2). We run RMSprop for 2000 epochs as we calculate the full gradient and inject it with Gaussian noise  $Z \sim \mathcal{N}(0, \sigma^2 I_d)$  where  $\sigma = 0.1$ . The learning rate is  $\eta = 0.01$ ,  $\beta = 0.99$ . Similarly, we integrate our RMSprop SDE (Eq. 122) and that of Malladi (Eq. 219) with Euler-Maruyama (Algorithm 1) with  $\Delta t = \eta$ . Results are averaged over 500 runs and the shaded areas are the average  $\pm$  the standard deviation: Our SDE matches RMSprop much better.

Embedded saddle. This paragraph refers to the bottom-left and bottom-right of Figure 9. We optimize the function  $f(x) = \frac{x^{\top}Hx}{2} + \frac{1}{4}\lambda\sum_{i=1}^2 x_i^4 - \frac{\xi}{3}\sum_{i=1}^2 x_i^3$  where  $H = \mathrm{diag}(-1,2)$ ,  $\lambda = 1$ , and  $\xi = 0.1$ . We run RMSprop for 1600 epochs as we calculate the full gradient and inject it with Gaussian noise  $Z \sim \mathcal{N}(0, \sigma^2 I_d)$  where  $\sigma = 0.01$ . The learning rate is  $\eta = 0.01$ ,  $\beta = 0.99$ . Similarly, we integrate our RMSprop SDE (Eq. 122) and that of Malladi (Eq. 219) with Euler-Maruyama (Algorithm 1) with  $\Delta t = \eta$ . Results are averaged over 500 runs and the shaded areas are the average  $\pm$  the standard deviation: Our SDE matches RMSprop much better.

**DNN on Breast Cancer Dataset.** This paragraph refers to the *top-left* of Figure 10. The architecture and loss are the same as used above for SignSGD. We run RMSprop for 2000 epochs as we calculate the full gradient and inject it with Gaussian noise  $Z \sim \mathcal{N}(0, \sigma^2 I_d)$  where  $\sigma = 10^{-2}$ . The learning rate is  $\eta = 10^{-4}$ ,  $\beta = 0.9995$ . Similarly, we integrate our RMSprop SDE (Eq. 122) and that

of Malladi (Eq. 219) with Euler-Maruyama (Algorithm 1) with  $\Delta t = \eta$ . Results are averaged over 3 runs and the shaded areas are the average  $\pm$  the standard deviation: Our SDE matches RMSprop much better.

CNN on MNIST. This paragraph refers to the top-right of Figure 10. The architecture and loss are the same as used above for SignSGD. We run RMSprop for 100000 epochs as we calculate the full gradient and inject it with Gaussian noise  $Z \sim \mathcal{N}(0, \sigma^2 I_d)$  where  $\sigma = 10^{-2}$ . The learning rate is  $\eta = 10^{-4}$ ,  $\beta = 0.999$ . Similarly, we integrate our RMSprop SDE (Eq. 122) and that of Malladi (Eq. 219) with Euler-Maruyama (Algorithm 1) with  $\Delta t = \eta$ . Results are averaged over 3 run and the shaded areas are the average  $\pm$  the standard deviation: Our SDE matches RMSprop much better.

Transformer on MNIST. This paragraph refers to the bottom-left of Figure 10. The architecture and loss are the same as used above for SignSGD. We run RMSprop for 2000 epochs as we calculate the full gradient and inject it with Gaussian noise  $Z \sim \mathcal{N}(0, \sigma^2 I_d)$  where  $\sigma = 10^{-2}$ . The learning rate is  $\eta = 10^{-3}$ ,  $\beta = 0.995$ . Similarly, we integrate our RMSprop SDE (Eq. 122) and that of Malladi (Eq. 219) with Euler-Maruyama (Algorithm 1) with  $\Delta t = \eta$ . Results are averaged over 3 runs and the shaded areas are the average  $\pm$  the standard deviation: Our SDE matches RMSprop much better.

ResNet on CIFAR-10. This paragraph refers to the bottom-right of Figure 10. The architecture and loss are the same as used above for SignSGD. We run RMSprop for 500 epochs as we calculate the full gradient and inject it with Gaussian noise  $Z \sim \mathcal{N}(0, \sigma^2 I_d)$  where  $\sigma = 10^{-4}$ . The learning rate is  $\eta = 10^{-4}$ ,  $\beta = 0.9999$ . Similarly, we integrate our RMSprop SDE (Eq. 122) and that of Malladi (Eq. 219) with Euler-Maruyama (Algorithm 1) with  $\Delta t = \eta$ . Results are averaged over 3 runs and the shaded areas are the average  $\pm$  the standard deviation: Our SDE matches RMSprop much better.

### F.4 Adam: SDE validation (Figure 12 and Figure 13)

In this subsection, we describe the experiments we run to produce Figure 13 and Figure 12: The dynamics of our SDE matches that of Adam better than that derived in [Malladi et al., 2022].

Quadratic convex function. This paragraph refers to the top-left and top-right of Figure 12. We optimize the function  $f(x) = \frac{x^{\top}Hx}{2}$  where H = diag(10, 2). We run Adam for 50000 epochs as we calculate the full gradient and inject it with Gaussian noise  $Z \sim \mathcal{N}(0, \sigma^2 I_d)$  where  $\sigma = 0.01$ . The learning rate is  $\eta = 0.001$ ,  $\beta_1 = 0.9$ , and  $\beta_2 = 0.999$ . Similarly, we integrate our Adam SDE (Eq. 160) and that of Malladi (Eq. 224) with Euler-Maruyama (Algorithm 1) with  $\Delta t = \eta$ . Results are averaged over 500 runs and the shaded areas are the average  $\pm$  the standard deviation: Our SDE matches Adam much better.

Embedded saddle. This paragraph refers to the bottom-left and bottom-right of Figure 12. We optimize the function  $f(x) = \frac{x^{\top} H x}{2} + \frac{1}{4} \lambda \sum_{i=1}^{2} x_i^4 - \frac{\xi}{3} \sum_{i=1}^{2} x_i^3$  where H = diag(-1,2),  $\lambda = 1$ , and  $\xi = 0.1$ . We run Adam as we calculate the full gradient and inject it with Gaussian noise  $Z \sim \mathcal{N}(0, \sigma^2 I_d)$  where  $\sigma = 0.1$ . The learning rate is  $\eta = 0.001$ ,  $\beta_1 = 0.9$ , and  $\beta_2 = 0.999$ . Similarly, we integrate our Adam SDE (Eq. 160) and that of Malladi (Eq. 224) with Euler-Maruyama (Algorithm 1) with  $\Delta t = \eta$ . Results are averaged over 500 runs and the shaded areas are the average  $\pm$  the standard deviation: Our SDE matches Adam much better.

**DNN on Breast Cancer Dataset.** This paragraph refers to the *top-left* of Figure 13. The architecture and loss are the same as used above for SignSGD. We run Adam for 2000 epochs as we calculate the full gradient and inject it with Gaussian noise  $Z \sim \mathcal{N}(0, \sigma^2 I_d)$  where  $\sigma = 10^{-2}$ . The learning rate is  $\eta = 10^{-4}$ ,  $\beta_1 = 0.99$ , and  $\beta_2 = 0.999$ . Similarly, we integrate our Adam SDE

(Eq. 160) and that of Malladi (Eq. 224) with Euler-Maruyama (Algorithm 1) with  $\Delta t = \eta$ . Results are averaged over 3 runs and the shaded areas are the average  $\pm$  the standard deviation: Our SDE matches Adam much better.

**CNN on MNIST.** This paragraph refers to the *top-right* of Figure 13. The architecture and loss are the same as used above for SignSGD. We run Adam for 40000 epochs as we calculate the full gradient and inject it with Gaussian noise  $Z \sim \mathcal{N}(0, \sigma^2 I_d)$  where  $\sigma = 10^{-2}$ . The learning rate is  $\eta = 10^{-3}$ ,  $\beta_1 = 0.99$ , and  $\beta_2 = 0.999$ . Similarly, we integrate our Adam SDE (Eq. 160) and that of Malladi (Eq. 224) with Euler-Maruyama (Algorithm 1) with  $\Delta t = \eta$ . Results are averaged over 3 runs and the shaded areas are the average  $\pm$  the standard deviation: Our SDE matches Adam much better.

Transformer on MNIST. This paragraph refers to the bottom-left of Figure 13. The architecture and loss are the same as used above for SignSGD. We run Adam for 2000 epochs as we calculate the full gradient and inject it with Gaussian noise  $Z \sim \mathcal{N}(0, \sigma^2 I_d)$  where  $\sigma = 10^{-2}$ . The learning rate is  $\eta = 10^{-2}$ ,  $\beta_1 = 0.9$ , and  $\beta_2 = 0.99$ . Similarly, we integrate our Adam SDE (Eq. 160) and that of Malladi (Eq. 224) with Euler-Maruyama (Algorithm 1) with  $\Delta t = \eta$ . Results are averaged over 3 runs and the shaded areas are the average  $\pm$  the standard deviation: Our SDE matches Adam much better.

ResNet on CIFAR-10. This paragraph refers to the bottom-right of Figure 13. The architecture and loss are the same as used above for SignSGD. We run Adam for 2000 epochs as we calculate the full gradient and inject it with Gaussian noise  $Z \sim \mathcal{N}(0, \sigma^2 I_d)$  where  $\sigma = 10^{-5}$ . The learning rate is  $\eta = 10^{-5}$ ,  $\beta_1 = 0.99$ , and  $\beta_2 = 0.9999$ . Similarly, we integrate our Adam SDE (Eq. 160) and that of Malladi (Eq. 224) with Euler-Maruyama (Algorithm 1) with  $\Delta t = \eta$ . Results are averaged over 3 runs and the shaded areas are the average  $\pm$  the standard deviation: Our SDE matches Adam much better.

### F.5 RMSpropW & AdamW: SDE validation (Figure 3, Figure 4)

The settings are exactly the same as those for RMSprop and Adam. The regularization parameter used is always  $\theta = 0.01$ . We observe that our SDEs match the respective algorithm with a good agreement.

### F.6 RMSpropW & AdamW: insights validation (Figure 5)

In this subsection, we describe the experiments we run to produce Figure 5: The theoretically predicted asymptotic loss value and moments of RMSpropW and AdamW match those empirically found.

Asymptotic loss & scaling rule of AdamW. This paragraph refers to the top-left of Figure 5. We optimize the function  $f(x) = \frac{x^{\top}Hx}{2}$  where H = diag(1,3). We run AdamW for 20000 epochs as we calculate the full gradient and inject it with Gaussian noise  $Z \sim \mathcal{N}(0, \sigma^2 I_d)$  where  $\sigma = 1$ . The learning rate is  $\eta = 0.001$ ,  $\beta_1 = 0.9$ , and  $\beta_2 = 0.999$ . Experiments are run for both  $\theta = 1$  and  $\theta = 4$ . The rescaled versions of the algorithms AdamWR follow the novel scaling rule with  $\kappa = 2$ . AdamWR follows the scaling rule but not for  $\theta$  which is left unchanged. We plot the evolution of the loss values with the theoretical predictions of Lemma C.49: Results are averaged over 500 runs.

Asymptotic loss & scaling rule of RMSpropW. This paragraph refers to the top-right of Figure 5: The only difference with the previous paragraph is that we use RMSpropW with  $\beta = 0.999$ .

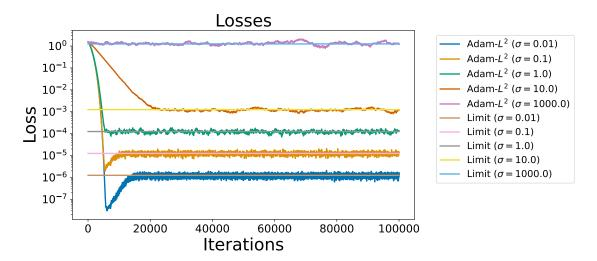


Figure 14: Empirical validation of the bounds for Adam on an  $L^2$ -regularized loss  $f(x) + \frac{\theta ||x||_2^2}{2}$ . For several levels of noise  $\sigma$ , we find that our theoretical predictions match the experimental results: The loss levels scale linearly in  $\sigma$ .

AdamW: the role of the  $\beta$ s. This paragraph refers to the bottom-left of Figure 5. We optimize the function  $f(x) = \frac{x^{\top}Hx}{2} + \frac{1}{4}\lambda \sum_{i=1}^{2} x_i^4 - \frac{\xi}{3} \sum_{i=1}^{2} x_i^3$  where H = diag(-1,2),  $\lambda = 1$ , and  $\xi = 0.1$ . We run AdamW as we calculate the full gradient and inject it with Gaussian noise  $Z \sim \mathcal{N}(0, \sigma^2 I_d)$  where  $\sigma = 0.1$ . The learning rate is  $\eta = 0.001$ ,  $\theta = 0.1$ ,  $\beta_1 \in \{0.99, 0.999\}$ , and  $\beta_2 \in \{0.992, 0.996, 0.998\}$ : Clearly, three combinations go into a minimum and three go into the other. For each minimum, the three optimizers converge to the same asymptotic loss value independently on the values of  $\beta_1$  and  $\beta_2$ . We argue that  $\beta_1$ , and  $\beta_2$  select the basin and the speed of convergence, not the asymptotic loss value: This is consistent with Lemma 3.13.

Stationary distribution. This paragraph refers to the bottom-right of Figure 5. We optimize the function  $f(x) = \frac{x^{\top}Hx}{2}$  where H = diag(1,3). We run Adam for 20000 epochs as we calculate the full gradient and inject it with Gaussian noise  $Z \sim \mathcal{N}(0, \sigma^2 I_d)$  where  $\sigma = 0.01$ . The learning rate is  $\eta = 0.001$ ,  $\theta = 4$ ,  $\beta = 0.999$ ,  $\beta_1 = 0.9$ , and  $\beta_2 = 0.999$ . We plot the evolution of the average variances with the theoretical predictions of Lemma C.44 and Lemma 3.14: Results are averaged over 100 runs.

## F.7 Effect of noise - validation (Figure 6 and Figure 14)

In this subsection, we describe the experiments run to produce Figure 6 and Figure 14: All bounds on the asymptotic expected loss value for SGD, SignSGD, Adam, and AdamW, and Adam on an  $L^2$ -regularized loss are perfectly verified.

We optimize the loss  $f(x) = \frac{x^\top H x}{2}$  where H = diag(1,1) as we run each optimizer for 100000 iterations with  $\eta = 0.01$ . We repeat this procedure five times, one for each  $\sigma \in \{0.01, 0.1, 1, 10, 100\}$ . As we train, we inject noise on the gradient as distributed as  $\mathcal{N}(0, \sigma^2 I_d)$ . We plot the average loss together with the respective limits predicted by our Lemmas. For each optimizer and each  $\sigma$ , the average asymptotic loss matches the predicted limit. Therefore, we verify that the loss of SGD scales quadratically in  $\sigma$ , that of Adam on f(x), Adam on  $f(x) + \frac{\theta \|x\|_2^2}{2}$ , and SignSGD scales linearly, and that of AdamW is limited in  $\sigma$ .

## F.8 Increasing weight decay with the batch size (Figure 15 and Figure 16)

The analysis of Malladi et al. [2022] suggests that, when scaling batch size B by a factor  $\delta$ , one also has to scale up ( $\uparrow$ ) the learning rate  $\eta$  by a factor  $\sqrt{\delta}$  and scale down ( $\downarrow$ )  $\beta_2$  to the value  $1 - \delta(1 - \beta_2)$ . Our SDE analysis confirms similar rules (Lemma 3.13) but additionally suggests scaling up the

decoupled weight decay parameter  $\theta$  by a factor  $\sqrt{\delta}$ . We test this in the language modeling setting utilizing a Pythia-like 160M parameter transformer architecture [Biderman et al., 2023] trained on 2.5B tokens from the SlimPajama dataset. At the same token budget, we study the match between trajectories at a batch size of 130k or 520k tokens, i.e. factor  $\delta = 4$ .

Our procedure is as follows:

1. We run 60 hyperparameter configurations of AdamW with batch sizes of 130k tokens:

$$[\eta] \times [\beta_2] \times [\theta] =$$
 [0.0005, 0.001, 0.002, 0.004] × [0.96, 0.99, 0.9975] × [0.0025, 0.005, 0.1, 0.2, 0.4].

Each experiment takes approximately four hours to run on an NVIDIA A100 GPU with 80GB of VRAM. The entire sweep involves a total compute time equivalent to 240 A100 GPU hours, which is equal to 10 A100 GPU days.

2. Notice that the grid is chosen such that

$$\eta_{i+1} = \sqrt{\delta}\eta_i$$
,  $\theta_{i+1} = \sqrt{\delta}\theta_i$ ,  $\beta_{i-1} = 1 - \delta(1 - \beta_i)$ ,

3. Our law (Lemma 3.13) prescribes (Ours)

$$(B, \eta_i, \beta_i, \theta_i) \rightarrow (\delta B, \eta_{i+1}, \theta_{i+1}, \beta_{i-1}),$$

while the law by [Malladi et al., 2022] prescribes (Malladi et al.)

$$(B, \eta_i, \beta_i, \theta_i) \rightarrow (\delta B, \eta_{i+1}, \theta_i, \beta_{i-1}).$$

The usual square root scaling rule (+lr) is instead

$$(B, \eta_i, \beta_i, \theta_i) \rightarrow (\delta B, \eta_{i+1}, \theta_i, \beta_i).$$

The vanilla approach (+Batch) is to simply scale up the batch size

$$(B, \eta_i, \beta_i, \theta_i) \rightarrow (\delta B, \eta_i, \theta_i, \beta_i).$$

4. We run again the sweep above but at a batch size scaled by  $\delta = 4$ . The rules above prescribe how to scale the hyperparameters. For each such prescription, we have a data point in Fig. 15: Error is evaluated on the perplexity coming from the last 10 batches observed by the optimizer.

Our results suggest that our novel weight decay scaling rule prescribes hyperparameters such that the resulting trajectories are closer, on average, to the corresponding base run (small batch).

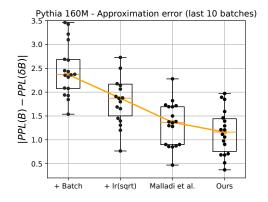


Figure 15: Trajectory match (in perplexity space) at different batch sizes as a function of the chosen scaling rule. "+batch" refers to scaling the batch size without altering hyperparameters. "+lr" additionally scales the learning rate with a square root rule, i.e. multiplied by 2.

To further illustrate the effect of our scaling strategy, we show how perplexity evolves over iterations in Figure 16. We take the four best-performing hyperparameter settings in the small-batch case, and then plot the perplexity evolution for the corresponding runs, as well as for the scaled-up runs  $(4 \times \text{batch})$ , according to different strategies. What we can see is that indeed ours is the strategy performing best on average, and is the closest to the base run. We also note a particular failure case of [Malladi et al., 2022] in the high learning rate setting.

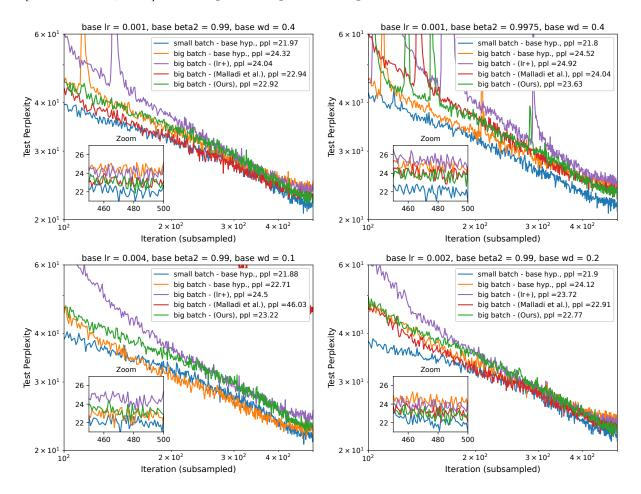


Figure 16: Perplexity evolution over iteration. Plotted are the dynamics (for base and scaled-up version) of the perplexity metric, under different scaling strategies. "ppl" in the legend denotes the average perplexity over the last 10 sampled tokens batches.