CONTEXT AND SYSTEM FUSION IN POST-ASR EMOTION RECOGNITION WITH LARGE LANGUAGE MODELS

Pavel Stepachev, Pinzhen Chen, Barry Haddow

School of Informatics, University of Edinburgh

{pavel.stepachev,pinzhen.chen,bhaddow}@ed.ac.uk

ABSTRACT

Large language models (LLMs) have started to play a vital role in modelling speech and text. To explore the best use of context and multiple systems' outputs for post-ASR speech emotion prediction, we study LLM prompting on a recent task named GenSEC. Our techniques include ASR transcript ranking, variable conversation context, and system output fusion. We show that the conversation context has diminishing returns and the metric used to select the transcript for prediction is crucial. Finally, our best submission surpasses the provided baseline by 20% in absolute accuracy.

Index Terms— Speech Emotion Recognition, Large Language Models, Context Modelling

1. INTRODUCTION

With significant recent developments in large language models (LLMs), they appear to be a powerful tool for various tasks including speech and text problems [1, 2]. Naturally, researchers have recently adopted them in speech emotion recognition (SER) [3]. The growing popularity of LLMs can be attributed to their capability as a general-purpose approach and their ready-to-use attribute. However, their performance remains modest in challenging conditions—e.g. the GPT-3.5 baseline at the GenSEC Task 3 merely sits at 55.18% accuracy [4]. While (re-)training an LLM for a certain task is prohibitive in many scenarios, we take this opportunity further to understand the optimal use of LLMs in this task by exploring LLM prompting in post-ASR SER.

GenSEC Task 3^1 provides various ASR systems' outcomes of conversations and participants are required to predict the speaker's emotion associated with certain utterances. From a machine learning perspective, it is straightforward to train a model especially to combine text and speech modalities [5–10]. Yet, we put forward the motivation to *prompt* a general-purpose LLM which is training-free: to prevent an algorithm from overfitting to unwanted data bias—e.g. choice of words by a speaker that is spuriously correlated with their

emotion—which improves performance on a test set but not in a universal setting.

Formally, our approach explores suitable prompting strategies to perform speech emotion prediction from ASR outputs without speech signals. Most efforts are centred on creating a practical context for prompting. The contributions of this work are:

- Methodologically, we 1) select and rank ASR outputs as LLM input using multiple metrics and 2) exploit and fuse the conversation history and multiple ASR system outputs. These approaches balance the trade-off between performance and cost of querying LLMs.
- Performance-wise, we observe a huge leap from the provided baseline. Our final submission records an SER accuracy of 75.1% surpassing the baseline by 20%. Given our training-free paradigm, we expect it to be more generalizable to other settings.
- To aid reproducibility, we make our code public.²

2. DATA AND EVALUATION

The task [4] adopts IEMOCAP consisting of 5 sessions of scripted and improvised dialogues, all conducted in a controlled lab environment [11]. Four emotion classes are present: angry, happy (incl. excited), neutral, and sad. The training set has 5,225 utterances with 2,577 requiring predictions; the test set has 4,730 with 2,923 requiring predictions. The data includes outputs from 11 ASR systems [12]:

- hubertlarge,
- w2v2{100|960|960large|960largeself},
- wavlmplus,
- whisper{base|large|medium|small|tiny}.

In terms of constructing LLM prompting context, since the objective is to evaluate and improve SER performance in a realistic setting, we avoid using ground truth transcripts or emotion labels. We note that we use information from the dataset regarding each person's sex (female or male). Whilst many SER papers use 5 sessions for cross-validation, we follow a 10-session setup in this challenge's baseline configu-

¹Website: sites.google.com/view/gensec-challenge/home

Task: github.com/YuanGongND/llm_speech_emotion_challenge

²Our implementation: github.com/rggdmonk/GenSEC-Task-3

ration. The final system evaluation and team ranking adopts four-class unweighted accuracy.

3. CONTEXT SELECTION METHODOLOGY

Conversation context and multiple ASR outputs are available in the GenSec dataset for emotion classification, so our investigation centres around forming a suitable context for prompting. Our first study is on picking a suitable ASR output for prompting, where we explore *ranking* the ASR outputs using string-based metrics (Sec 3.1) and using handcrafted *naive heuristics* for selection (Sec 3.2). The second direction is the use of conversation history represented by a variable size of context from ASR (Sec 3.3) as well as an examination of the feasibility of combining multiple ASR outputs (Sec 3.4).

3.1. Ranking

A gold speech transcript is never available in practical scenarios. To select the most suitable transcript for emotion prediction, we perform ASR system output ranking based on intertranscript aggregated metric scores, where each transcript is evaluated against all other outputs treated as references [13]. With n transcripts and a metric function metric(), the aggregated score for each transcript k is computed as:

$$\operatorname{score}_{k} = \sum_{i=0}^{n-1} \operatorname{metric}(\operatorname{transcript}_{k}, \operatorname{transcript}_{i}), i \neq k$$
 (1)

All system outputs are then sorted by their aggregated scores. This can be viewed as simplified minimum Bayes risk decoding [14] with a uniform probability to pick a "consensus" ASR candidate. Concerning metric() implementation, we explore an array of string measures: chrF and chrF++ from the sacreBLEU package³ with default configurations [15–17]; word error rate (WER), match error rate (MER), word information lost (WIL), and word information preserved (WIP) [18] from the JiWER package.⁴

3.2. Naive selection heuristics

We then propose simple heuristics for ASR candidate selection via various criteria:

- longest selects the output with the highest character count, often containing the most content.
- shortest selects the output with the lowest character count, having the least hallucination/verbosity.
- most_punc selects the output with the highest punctuation count, likely the most structured and expressive.
- least_punc selects the output with the least punctuation count, indicating simplicity/brevity.
- random selects a random output for each utterance, giving a baseline with variety in ASR systems.

³github.com/mjpost/sacrebleu v2.4.2

⁴github.com/jitsi/jiwer v3.0.4

Below is a transcript of a conversation between a male and a female: Person A (female): {selected_candidate} Person B (male): {selected_candidate} Person A (female): {selected_candidate}

I need help understanding the emotional context of the last line. As a non-native English speaker, this is very important to me. Could you identify the emotion expressed in the last utterance (anger, happiness, sadness, or neutral)? Please provide a brief explanation for your choice. Select a single emotion and enclose it in square brackets, like this: [emotion]. The emotion can only be anger, happiness, sadness, or neutral.

Fig. 1. Prompt template with context size 2 with the last utterance needing emotion prediction.

To enhance the robustness of these approaches, we also trial four composite metrics by matching (longest, shortest) with (most_punc, least_punc) where length is the primary constraint. Technically, spaces are ignored during character counting and the punctuation list is pre-defined as !?., ;:=\$%

3.3. The use of conversation context

Moving on from ASR output to previous conversation history, we conduct a set of experiments with varying context window (CW) sizes, to assess its impact on emotion prediction accuracy. Longer context provides information on the dialogue, yet the texts come from ASR systems instead of ground truths, bringing in accumulated noise. In addition, we designed an LLM prompt template to simulate a natural real-life scenario as shown in Figure 1.

3.4. ASR output fusion

Finally, we examine the feasibility of using multiple ASR outputs simultaneously since different systems could capture different nuances in the original speech and also make different error patterns that might be used to alleviate each other. For instance, we observe that whisper-large tends to generate longer "hallucinations" than whisper-tiny potentially due to an overly strong internal language model. In our experiments, we fix the rough input length to LLM calls by varying a combination of (CW, N)—where CW is the context size, N is the number of ASR outputs, and their sum remains constant. To facilitate the inclusion of multiple ASR outputs, the study uses an updated prompt in Figure 2.

4. EXPERIMENTS AND RESULTS

4.1. Setup

In our exploration of LLM prompting for speech emotion recognition, we use OpenAI models through the API. We

Below is a transcript of a conversation between a male and a female: Person B (male): {selected_candidate} Person A (female): {selected_candidate} Person B (male): {selected_candidate}
Person A (female): {selected_candidate}
I am not a native English speaker and I did not hear the last ut- terance from Person B (male) very clearly. It could be one of the following: {random_unique_asr_output}, or {random_unique_asr_output}, or {selected_candidate}, or {random_unique_asr_output}, or {random_unique_asr_output}.
It is now very important for me to understand the emotion of Person B (male) from your choice. Could you identify the emotion expressed in the last utterance (anger, happiness, sadness, or neutral)? Please provide a brief explanation for your choice. Select a single emotion and enclose it in square brackets, like this: [emotion]. The emotion can only be anger, happiness, sadness, or neutral.

Fig. 2. Prompt template with a context size 4 as well as 5 ASR outputs as a means of fusion.

tried two models gpt-40 and gpt-3.5-turbo.⁵ The system message remained unchanged: "You are a helpful assistant." All reported experimental results are on the training set; final test predictions are scored by the task organizers.

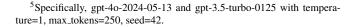
4.2. Results

4.2.1. Comparison between GPT models

We performed an initial experiment on gpt-3.5-turboand gpt-4o with varying context sizes. Table 1 summarizes the results showing that gpt-4o consistently outperforms gpt-3.5-turbo in accuracy across all scenarios. Our further experiments all use gpt-4o.

CW	gpt-3.5-turbo	gpt-4o	
0	0.386	0.449	
2	0.414	0.510	
4	0.437	0.545	
8	0.439	0.555	
16	0.472	0.575	
32	0.475	0.574	

Table 1. Comparison between gpt-3.5-turbo and gpt-40 at various context sizes. The selection metric is longest_and_most_punc and the evaluation metric is unweighted accuracy.



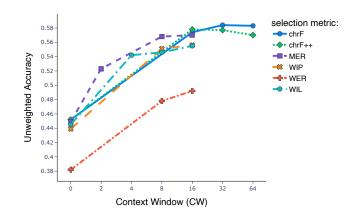


Fig. 3. Performance of ranking metrics with various context sizes on qpt-4o.

4.2.2. Effects of the conversation context

Referring back to Table 1, both models demonstrate increasing accuracy as the context expands, with the most significant improvements occurring at smaller window sizes (0 to 4). However, improvement diminishes as the context window size continues to increase.

Figure 3 illustrates the impact of *ranking* metrics on unweighted accuracy as the context size increases. Among these, chrF and chrF++ consistently show the highest numbers, particularly as the context window size grows beyond 8. MER follows closely behind but slightly underperforms compared to chrF and chrF++. On the other hand, WER consistently lags, showing a significant gap in accuracy, especially at larger CW sizes. WIP and WIL show moderate performance, with WIP slightly outperforming WIL.

Figure 4 shows the same for *naive heuristics*. The metrics associated with the longest text and punctuation generally yield the highest accuracy, with significant improvements as the CW size increases. Specifically, the longest_and_least_punc, longest_and_most_punc, longest, and most_punc metrics cluster at the top, indicating superior performance. The least_punc metric starts lower but nearly catches up at larger CW sizes. In contrast, the random selection shows moderate improvement but remains below the top-performing metrics. The shortest and shortest_and_most_punc metrics exhibit the lowest performance, with a relatively flat increase in accuracy, suggesting a limited benefit from increasing CW size.

In both figures, increasing the context window generally leads to higher accuracy, though the degree of improvement varies depending on the selection metric. Metrics that prioritize longer text segments and punctuation factors tend to perform better, underscoring the importance of these elements in achieving higher accuracy in this challenge.

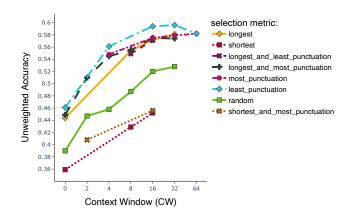


Fig. 4. Performance of naive heuristics metrics with various context sizes on gpt-4o.

Metric	Acc	
chrF	0.574	
chrF++	0.578	
WER	0.492	
MER	0.570	
WIL	0.555	
WIP	0.556	
random	0.520	
longest	0.572	
shortest	0.452	
longest_and_least_punc	0.571	
longest_and_most_punc	0.575	
most_punc	0.575	
least_punc	0.594	
shortest_and_most_punc	0.456	

Table 2. Comparison between ranking and naive heuristics in ASR candidate selection with a context window of 16 and gpt-4o.

4.2.3. ASR output ranking

Table 2 compares selection metrics using a fixed context window and the same model. Out of the ranking metrics, chrF++ stands out as one of the top performers, demonstrating high accuracy. The chrF, MER, WIL, and WIP metrics also show relatively high accuracy, although slightly lower than chrF++. In contrast, WER shows notably poor performance with lower accuracy. For naive heuristics, the least_punc method achieves the highest overall accuracy. The most_punc and longest_and_most_punc heuristics also perform well, with each showing high accuracy. On the other hand, the shortest_and_most_punc and shortest metrics yield the lowest accuracy, indicating poorer performance. In summary, punctuation-related metrics tend to deliver better accuracy, with least_punc

CW	Ν	longest_and_ most_punc	least_punc
2	1	0.514	0.529
1	2	0.486	0.492
4	1	0.543	0.558
2	3	0.506	0.513
8	1	0.560	0.583
6	3	0.565	0.570
4	5	0.546	0.564
29	3	0.594	0.596
27	5	0.581	0.606

Table 3. Performance of context-ASR system fusion with gpt-4o. CW denotes the size of the context window and N denotes the number of ASR candidates.

	Acc	Configuration	Session
baseline	0.551	CW=3 whispertiny	10
ours 1	0.751	CW=29 & N=3 least_punc	10
ours 2	0.744	CW=27 & N=5 least_punc	10
ours 3	0.742	CW=64 most_punc	5
ours 4	0.725	CW=16 least_punc	5
ours 5	0.724	CW=32 chrF	5

Table 4.The official results on test set.Baseline usesgpt-3.5-turbo; our submissions use gpt-40.

emerging as the leading method.

4.2.4. ASR-context fusion

To explore the best use of the prompting context, we evaluate various combinations of context window sizes and the ASR candidates. The results, as detailed in the Table 3, show that the highest unweighted accuracy for the longest_and_most_punc strategy is achieved with a CW of 29 and 3 candidates. The highest accuracy is obtained with a CW of 27 and 5 candidates for the least_punc strategy. These findings suggest that the model performs better with a larger context window and more candidates, particularly when the context has minimal punctuation.

4.2.5. Final results

Based on findings from the training data, we chose five configurations to run on the test split. These are then evaluated by the authors of GenSec [4]; we have no access to test set references. Table 4 outlines our official results—they all surpass the provided baseline by a large margin of 20% absolute accuracy. Finally, a comprehensive breakdown of all experiments can be found in Appendix A Table 5.

5. CONCLUSION

In this paper, we explore LLM prompting for speech emotion prediction which is training-free. Our methods include ASR candidate selection and context fusion that does not rely on audio signals or ground truth transcripts. Evaluations on the IEMOCAP dataset, as re-split by the organizers, demonstrate that our approach achieves a strong result of 75.1%, outperforming the baseline by 20% accuracy. Notably, our methods, being training-free, mitigate the risk of overfitting to speaker-specific or ASR system-specific biases.

6. ACKNOWLEDGMENTS

We thank the GenSec authors for their assistance. This work was funded by UK Research and Innovation (UKRI) under the UK government's Horizon Europe funding guarantee [grant numbers 10052546 and 10039436]. The authors would like to thank EDINA and the Information Services Group at the University of Edinburgh for generously providing OpenAI credits that supported this research.

References

- [1] Tom Brown et al., "Language models are few-shot learners," in *NeurIPS*, 2020.
- [2] Alec Radford, Jong Wook Kim, Tao Xu, Greg Brockman, Christine McLeavey, and Ilya Sutskever, "Robust speech recognition via large-scale weak supervision," in *ICML*, 2023.
- [3] Tiantian Feng and Shrikanth Narayanan, "Foundation model assisted automatic speech emotion recognition: Transcribing, annotating, and augmenting," in *ICASSP*, 2024.
- [4] Chao-Han Huck Yang, Taejin Park, Yuan Gong, Yuanchao Li, Zhehuai Chen, Yen-Ting Lin, Chen Chen, Yuchen Hu, Kunal Dhawan, Piotr Żelasko, et al., "Large language model based generative error correction: A challenge and baselines for speech recognition, speaker tagging, and emotion recognition," in *SLT*, 2024.
- [5] Saurabh Sahu, Vikramjit Mitra, Nadee Seneviratne, and Carol Y Espy-Wilson, "Multi-modal learning for speech emotion recognition: An analysis and comparison of asr outputs with ground truth transcription.," in *Interspeech*, 2019.
- [6] Jilt Sebastian and Piero Pierucci, "Fusion Techniques for Utterance-Level Emotion Recognition Combining Speech and Transcripts," in *Interspeech*, 2019.

- [7] Zexu Pan, Zhaojie Luo, Jichen Yang, and Haizhou Li, "Multi-modal attention for speech emotion recognition," in *Interspeech*, 2020.
- [8] Yuanchao Li, Peter Bell, and Catherine Lai, "Fusing ASR outputs in joint training for speech emotion recognition," in *ICASSP*, 2022.
- [9] Taesik Gong, Josh Belanich, Krishna Somandepalli, Arsha Nagrani, Brian Eoff, and Brendan Jou, "LanSER: Language-Model Supported Speech Emotion Recognition," in *Interspeech*, 2023.
- [10] Yuanchao Li, Pinzhen Chen, Peter Bell, and Catherine Lai, "Crossmodal ASR error correction with discrete speech units," in *SLT*, 2024.
- [11] Carlos Busso, Murtaza Bulut, Chi-Chun Lee, Abe Kazemzadeh, Emily Mower, Samuel Kim, Jeannette N. Chang, Sungbok Lee, and Shrikanth S. Narayanan, "IEMOCAP: interactive emotional dyadic motion capture database," *Language Resources and Evaluation*, 2008.
- [12] Yuanchao Li, Peter Bell, and Catherine Lai, "Speech emotion recognition with asr transcripts: A comprehensive study on word error rate and fusion techniques," in *SLT*, 2024.
- [13] Nikolay Bogoychev and Pinzhen Chen, "The highs and lows of simple lexical domain adaptation approaches for neural machine translation," in *Proceedings of the Sec*ond Workshop on Insights from Negative Results in NLP, 2021.
- [14] Shankar Kumar and William Byrne, "Minimum Bayesrisk decoding for statistical machine translation," in *NAACL*, 2004.
- [15] Matt Post, "A call for clarity in reporting BLEU scores," in *Proceedings of the Third Conference on Machine Translation: Research Papers*, 2018.
- [16] Maja Popović, "chrF: character n-gram F-score for automatic MT evaluation," in *Proceedings of the Tenth Workshop on Statistical Machine Translation*, 2015.
- [17] Maja Popović, "chrF++: words helping character ngrams," in *Proceedings of the Second Conference on Machine Translation*, 2017.
- [18] Andrew Cameron Morris, Viktoria Maier, and Phil Green, "From WER and RIL to MER and WIL: improved evaluation measures for connected speech recognition," in *Interspeech*, 2004.

Model	Selection Metric	CW	Acc	CW Ranking	Rankin
		0	0.452±0.019	2-3	43-45
		16	0.574±0.019	5	13-14
	chrF	32	0.584±0.019	2	3
		64	0.583±0.019	1	4
		0	0.452±0.019	2-3	43-45
		16	0.578±0.019	2	9
	chrF++	32	0.577±0.019	5	10
		64	0.57±0.019	4	17-18
		0	0.461±0.019	1	40
		4	0.561±0.019	1	20
	least_punc	16	0.594±0.019	1	2
		32 64	0.596 ± 0.019	1 2-3	1 5-6
		04	0.582±0.019	2-3	5-0
		0	0.444±0.019	7	50
	longest	8	0.554±0.019	3	24
	Toudese	16	0.572±0.019	6	15
		32	0.581±0.019	3	7
		8	0.549±0.019	5	26
	longest_and_least_punc	16	0.571±0.019	7	16
		0	0.449±0.019	4-5	46-47
		2	0.51±0.019	2	34
	longest_and_most_punc	4	0.545±0.019	3	29
		8 16	0.555±0.019	2 3-4	22-23
gpt-4o		32	0.575 ± 0.019	5-4 6	11-12 13-14
gpt-40			0.574±0.019	0	
		0	0.449±0.019	4-5	46-47
	MER	2	0.523±0.019	1	32
		8	0.568±0.019	1	19
		16	0.57±0.019	8	17-18
		4	0.548±0.019	2	27
	most_punc	16	0.575±0.019	3-4	11-12
		32	0.579±0.019	4	8
		64	0.582±0.019	2-3	5-6
		0	0.39±0.019	9	57
		2	0.447±0.019	3	48
	random	4	0.458±0.019	5	41
		8	0.487±0.019	7	36
		16	0.52±0.019	11	33
		32	0.528±0.019	7	31
		0	0.359±0.018	12	60
	shortest	8	0.429 ± 0.019	10	54 43 45
		16	0.452±0.019	15	43-45
	shortest_and_most_punc	2	0.408 ± 0.019	5	56
		16	0.456 ± 0.02	14	42
		0	0.382±0.019	11	59
	WER	8	0.478±0.02	8	37
		16	0.492±0.019	12	35
			0.445±0.019		49
		0 4	0.445 ± 0.019 0.542 ± 0.02	6 4	49 30
	WIL	4 8	0.542 ± 0.02 0.546 ± 0.02	4 6	30 28
		8 16	0.346 ± 0.02 0.555 ± 0.019	10	28 22-23
					22-23
		0	0.439 ± 0.019	8	51-52
	WIP	8	0.551±0.019	4	25
		16	0.556±0.019	9	21
		0	0.386±0.019	10	58
		2	0.414±0.019	4	55
		4	0.437±0.019	6	53
qpt-3.5-turbo	longest_and_most_punc	4 8	0.437±0.019 0.439±0.019	6 9	53 51-52
gpt-3.5-turbo	longest_and_most_punc	8	0.439 ± 0.019	9	51-52
gpt-3.5-turbo	longest_and_most_punc				

A. APPENDIX

Table 5. A list of all results on the training set. The evaluation metric is unweighted accuracy with two-sided biascorrected and accelerated (BCa) bootstrap confidence intervals. **Ranking** denotes the global ranking of the configuration; **CW ranking** denotes rank within the same context size.