# Gaussian Splatting to Real World Flight Navigation Transfer with Liquid Networks

Alex Quach\* aquach@mit.edu Makram Chahine\* chahine@mit.edu

Alexander Amini amini@mit.edu Ramin Hasani rhasani@csail.mit.edu Daniela Rus rus@csail.mit.edu

\* equal contribution Computer Science and Artificial Intelligence Lab MIT

Abstract: Simulators are powerful tools for autonomous robot learning as they offer scalable data generation, flexible design, and optimization of trajectories. However, transferring behavior learned from simulation data into the real world proves to be difficult, usually mitigated with compute-heavy domain randomization methods or further model fine-tuning. We present a method to improve generalization and robustness to distribution shifts in sim-to-real visual quadrotor navigation tasks. To this end, we first build a simulator by integrating Gaussian Splatting with quadrotor flight dynamics, and then, train robust navigation policies using Liquid neural networks. In this way, we obtain a full-stack imitation learning protocol that combines advances in 3D Gaussian splatting radiance field rendering, crafty programming of expert demonstration training data, and the task understanding capabilities of Liquid networks. Through a series of quantitative flight tests, we demonstrate the robust transfer of navigation skills learned in a single simulation scene directly to the real world. We further show the ability to maintain performance beyond the training environment under drastic distribution and physical environment changes. Our learned Liquid policies, trained on single target manoeuvres curated from a photorealistic simulated indoor flight only, generalize to multi-step hikes onboard a real hardware platform outdoors.

Keywords: End-to-end learning, Gaussian Splatting, Sim-to-real transfer

## 1 Introduction

Recent breakthroughs in simulation now allow for the creation of more lifelike and varied datasets. Techniques like neural scene reconstruction [1, 2, 3] enable detailed, photorealistic 3D models that mirror real scenes, providing advanced training grounds for robotics. Generative AI also expands training data possibilities, with entirely new, realistic environments and scenarios created from text descriptions or similar inputs [4].

Building on these advances, we design a methodology to improve the generalization and robustness of autonomous quadrotor navigation from simulation to real-world environments. Our approach includes three schemes: 1) integrating a 3D Gaussian Splatting radiance field with a quadrotor flight dynamics engine to create a realistic simulator for generating high-quality training datasets for drone navigation; 2) designing an imitation learning pipeline to train liquid time-constant (LTC) networks [5, 6], which have out-of-distribution generalization capabilities [7], on the generated data; and 3) deploying the trained networks on a real drone to demonstrate robust generalization.

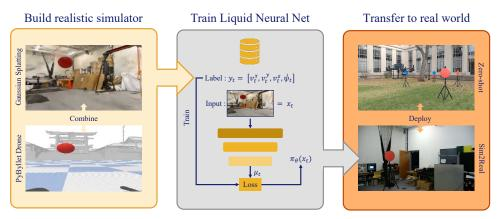


Figure 1: We produce a photorealistic policy learning environment by combining Gaussian Splatting with quadrotor flight dynamics to construct high-fidelity training datasets of demonstrations. We train a model,  $\pi$ , comprised of parameters,  $\theta$ , on input images,  $x_t$ , to match its predicted output,  $\mu_t$ , with ground truth training labels,  $y_t = [v_t^x, v_t^y, v_t^z, \dot{\psi}_t]$ , where  $v_t$  is the desired triaxial translation velocities and  $\dot{\psi}_t$  the yaw rate. Liquid neural networks successfully learn the task via behavior cloning and perform sim-to-real transfer not only into the indoor training environment but also zeroshot into unseen real outdoor environments.

Quantitative flight tests show successful transfer of learned navigation skills from simulation to real-world settings. Policies trained exclusively on photorealistic simulated data of indoor flights targeting single manoeuvres generalize to complex, multi-step tasks in outdoor environments on real hardware. To the best of our knowledge, this is the first published report of an autonomous quadrotor policy trained entirely in simulation using imitation learning, without scene randomization, that is capable of being deployed into the real world, and generalizing to out-of-distribution environments. Our contribution relies on five key pillars:

- 1. **Dynamics Augmented Gaussian Splatting Simulator:** A simulator that combines the strengths of Gaussian Splatting and flight dynamics, providing both photorealistic rendering alongside high-fidelity dynamics.
- Implicit Closed-Loop Augmentation: Expert trajectory design that inherently includes edge cases and recovery scenarios, eliminating the need for additional closed-loop augmentation and model fine-tuning.
- 3. Liquid NNs Augmentation with Irregularly Time-Sampled Data: Robustifying performance of Liquid NNs via irregularly time-sampled data training, and enhancing their adaptability to diverse temporal dynamics.
- 4. **Simulation and Real-World Validation:** Extensive testing to validate the effectiveness of our method across different simulation environments and in real-world flight scenarios.
- 5. **Zero-Shot Real-World Transfer:** Showcase of the pipeline's capability for zero-shot transfer, enabling a quadrotor to successfully navigate outdoor environments in a real-world hiking demonstration.

# 2 Related Works

**Imitation Learning.** Imitation learning, or behavior cloning, involves an agent learning a task by mimicking expert demonstrations, which is especially advantageous when defining a reward function is difficult. This approach captures implicit navigation knowledge in complex environments and is more sample-efficient than Reinforcement Learning (RL) [8], though it can suffer from policy stationarity and compounding errors [9]. Robot navigation methods built on foundation models

[10, 11] and diffusion policies [12], exhibit very potent capabilities but violate compute constraints for real-time operability on edge devices.

The generalization problem of few-shot, one-shot, and zero-shot imitation learning agents has received extensive attention in the literature, with methods including augmentation strategies [13, 14], human interventions [15, 16], goal-conditioning [17, 18, 19, 20], reward conditioning [21, 22, 23, 24], task-embedding [25], and meta-learning [26].

We opt for this specific setting since expert drone trajectories are easy to design in simulation and thus labeled data can be produced flexibly at speed for specific flight tasks.

Liquid Neural Networks. Liquid Neural Networks (LNNs) are a family of continuous-time (CT) neural networks [27] that can be trained via gradient descent in modern automatic differentiation frameworks. Their building blocks are Liquid Time Constant networks (LTCs) built off of leaky-integrator neural models [28] with the steady-state dynamics of a conductance-based nonlinear synapse model [29]. The model is a differentiable dynamical system with an input-dependent varying (hence liquid) time characteristic. Outputs are obtained by numerical differential equation solvers in the ordinary differential equations formulation and by continuous functions when approximately solved as Closed-form Continuous-time (CfC) models [6]. Amongst LNNs' desirable characteristics are their stable and bounded behavior, superior expressivity [5], improved performance on time series prediction [30] and great promise in both end-to-end imitation and reinforcement learning, to map high-dimensional visual input stream of pixels to robust control decisions [7, 31, 32, 33].

Note: LNNs refer to the general category of models that are presented either by LTCs or CfCs. In this work, we use CfCs which have exhibited superior generalization performance when trained via behavior cloning for out-of-distribution flight tasks [7].

**Sim-to-Real Transfer.** Photorealistic simulators are popular for training quadrotor visual policies [34, 35, 36, 37]. Yet, photorealism is not sufficient to ensure the transfer of skills learned in simulation to the real-world, due to differences in physical properties, sensor noise, or actuator dynamics. Many sim-to-real techniques have been developed to mitigate the transfer challenge [38, 39, 40, 41]. Generalization to unseen environments is mostly achieved via domain randomization [40], which incentivizes networks to learn representations that are scene and domain-independent by randomizing input features that are superfluous to the task. Indeed, amongst existing techniques [42, 43] are position randomization, depth image noise randomization, texture randomization, size randomization, and so on.

In this work, we use a well-designed randomization in the positioning of task-relevant objects in the scene and perform RGB image augmentation on the training data (brightness, contrast, and saturation) [13, 44, 45, 46]. However, we do not resort to any randomization in the scenes simulated. In fact, we attempt to provide a simple environment data generation and training protocol and to subsequently test the fundamental task representation learning capabilities of networks.

**Gaussian Splatting.** 3D Gaussian splatting (3D GS, or GS for brevity) [2] is a technique for explicit radiance field rendering. It relies on the fitting of millions of 3D Gaussians to the training dataset images, a significantly different approach from the neural radiance field (NeRF) methodologies [1]. Offering real-time rendering without visual quality compromises, GS enables many new avenues in fields such as virtual reality and augmented reality, real-time cinematic rendering [47, 48, 49], but also autonomous driving [50]. The explicit GS construction comes with significant advantages, as it enables real-time rendering capabilities in addition to vast levels of control, compositionality and editability for complex scenario handling [51, 52].

Connections between Unmanned Aerial Vehicles (UAVs) and radiance field rendering models are well established in the literature, where most of the effort is put on optimizing the deployment of the former for training the latter. Indeed, methods are proposed for real-time online NeRF training from UAV camera streams [53], efficient reconstruction of unbounded large-scale scenes [54], or autonomous positioning around an object for real-time 3D reconstruction [55], and prove successful for both scenes and structures [56]. Elsewhere, GS has been used in Simultaneous Localization

And Mapping (SLAM), for the deployment of active perception modules [57] and real-time SLAM algorithms [58, 59, 60]. The simulation of quadrotor flight in neural radiance field environments is studied in [61], where planning and estimation algorithms are developed for deployment in the NeRF setting itself. Perhaps closest to our simulator is the PEGASUS system [3], which, in addition to combining a physics engine with GS rendering, enhances objects with physical properties for manipulation data generation.

# 3 Methods

The end-to-end visual navigation model  $\pi$  takes sequences of RGB images captured from drone onboard camera as input. For training, each frame  $x_i$  is labeled with the instantaneous quadrotor velocities and yaw angular rate in the quadrotor body frame. More precisely, its label,  $y_i$ , is a 4dimensional vector containing the x- (pitch axis, forward/backward), y- (roll axis, left/right), and z-(throttle axis, up/down) axis velocities in body-frame, in addition to the yaw rate of the quadrotor. The imitation learning process, depicted in Fig. 1, trains the network,  $\pi$ , parametrized by  $\theta$  to output at time t a control command,  $\mu_t$ , given an input image,  $x_t$ , that minimizes a Mean Squared Error (MSE) loss function relative to the ground truth labels.

#### 3.1 High-fidelity Vision and Dynamics Simulation

Building the simulation environment requires training a GS model of the environment of interest, training and combining GS models of task-related objects, and dynamics grounding.

**GS model of the indoor flight room.** The environment selected for rendering is an indoor fight room. Images are collected using an iPhone 12 Pro camera via the Polycam app, resulting in a dataset of 430 images at  $1024 \times 768$  pixels. The images are processed with COLMAP to create depth maps, and the GS model is trained on these outputs at half resolution, rendering images with satisfactory photorealism (Fig. 2) despite some visual artifacts.

Adding models of task-related objects. We use two objects in the tasks; spheres of red and blue color for which we have files in the geometry definition object file format (obj). We use the open-source 3D creation suite Blender to render images of the spheres with views from all angles. We then apply the same training procedure as above to train a Gaussian Splatting model for each object. We proceed to manually tune the size and intensity of the trained sphere GS models to ensure smooth blending into the indoor environment model as shown in Fig. 2.

**Dynamics for GS trajectories.** To generate images true to the dynamics of a simulated quadrotor model, we align the visual GS world with the dynamics solver by finding the gravity-aligned vertical vector. Using the PyBullet physics engine adapted from [62], we manually tune the scaling to match distance units and ensure consistent object positioning between the PyBullet and GS environments. The physics simulation runs at 240Hz, while inference occurs at a slower rate. The GS camera is moved based on relative displacement in the PyBullet environment, rendering views from updated quadrotor positions for trajectory data or neural network inference (process visualized in Fig. 3). We provide implementation details in Appendix A.

### 3.2 Task Description

The task we wish to learn is navigation through multiple checkpoints via visual cues. The agent has to navigate to the current target and turn in the direction corresponding to the its color: left at red, right at blue, as depicted in Fig. 2. The setup mimics following a trail blaze along a hike, which not only informs the hiker about the direction to follow but also directs them towards the next cue.

#### 3.3 Trajectory Design

The hiking task we set out requires the quadrotor to first reach the checkpoint and then orient itself in the correct direction according to the color of the target. Thus, we design each expert demonstration

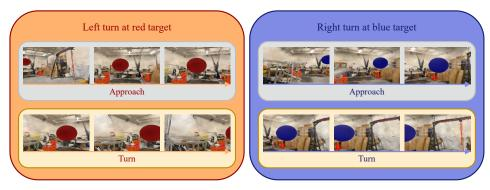


Figure 2: Gaussian Splatting dataset sample trajectories. The trajectories are designed in two phases, first an approach where the drone gets close to the target and centers it in the middle of the image, followed by a turn procedure in the direction corresponding to the color of the target.

trajectory to comprise of these two phases in succession: approach then turn. We generate an equal number of right and left trajectories to avoid introducing bias into the models.

**Approach.** Naive Imitation Learning for autonomous navigation often fails when encountering trajectories outside the training distribution. To address this, recovery trajectories—showing how to return to desired paths from suboptimal positions—are added to the training data. This method is usually infeasible with real-world demonstrations but can be synthesized. Here, we ensure all trajectories contain recovery information by positioning the quadrotor at trajectory starts so the target partially appears at the image border and by randomizing the initial target distance. This exposes the network to various approach angles and distances, driven by PID controllers that adjust the quadrotor's velocities and yaw rate to center the target in the frame.

**Turn.** The turn procedure is less problematic and does not require special treatment as is it initiated after the drone is brought to a fixed distance from the target and slowed down to a hover. We simply send a constant yaw rate command in the direction corresponding to the color of the current target. The amplitude of the command is about  $12^{\circ}$  per second, which is close to twice as large as the maximum possible rate during the approach phase (when the sphere is completely at a lateral edge of the frame). This allows us to clearly identify the switch in behavior at test time, eliminating the risk of mistaking a segment of an approach manoeuvre with a decision to turn.

#### 3.4 Irregularly Sampled Data Augmentation

It is often assumed that the inference frequency of a neural network at test time is that of the training data. This holds in robotics settings where data collection and model deployment are both executed on the same platform and data processing and inference times are negligible with respect to the sample period. This is because the widely adopted discrete recurrent models cannot handle data that is irregularly sampled or sampled at a different frequency, as they treat time steps between inputs as a constant during training.

Neural ODEs [63], however, can be evaluated at arbitrary time intervals, as their hidden states  $\mathbf{x}(t)$  evolve according to the time-continuous differential equation:

$$\frac{d\mathbf{x}(t)}{dt} = f(\mathbf{x}(t), \mathbf{I}(t), t, \theta)$$
(1)

More specifically, the closed-form CfC representation of the hidden states is given by [6]:

$$\mathbf{x}(t) = \sigma(-f(\mathbf{x}, \mathbf{I}; \theta_f)t) \odot g(\mathbf{x}, \mathbf{I}; \theta_g) + \left[1 - \sigma(-[f(\mathbf{x}, \mathbf{I}; \theta_f)]t)\right] \odot h(\mathbf{x}, \mathbf{I}; \theta_h)$$
(2)

Here,  $\mathbf{x}(t)$  is the hidden state,  $\odot$  is the Hadamard product,  $\sigma$  is the sigmoid function, f, g, and h are three neural network heads with a shared backbone, parameterized by  $\theta_f$ ,  $\theta_g$ , and  $\theta_h$ , respectively.

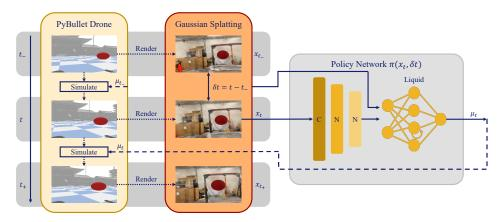


Figure 3: Diagram of the in-simulation inference protocol with physics engine dynamics and GS rendering. At time t, the GS image  $x_t$  is rendered from the simulated position and attitude, and processed through the CNN of the policy network  $\pi(x_t)$ . Obtained features, along with the elapsed time  $\delta t = t - t_-$ , are input into the Liquid network, which outputs the velocity control command.

I(t) is an external input, and t is time sampled by input time-stamps, as illustrated in Fig. 9 in Appendix D.

As time appears explicitly in equation (2), the formulation eliminates the need for complex numerical solvers (speedup between one and five orders of magnitude). We leverage this flexible data handling capacity to introduce an irregularly sampled data augmentation scheme. This consists of deliberately randomizing the time step between samples generated in the training input data, in an attempt to help the networks learn to generalize across frequency domains.

# 4 Experiments

## 4.1 Hardware Platform

All real-world evaluations of trained policies are executed on a DJI M300 RTK quadcopter. The M300 interfaces with the DJI Manifold 2 companion computer, enabling programmatic control of the drone. The onboard computer runs an NVIDIA Jetson TX2, which has GPU capability for onboard inference in real-time (more information about the hardware setup in Appendix A).

# 4.2 Models Deployed

All models share the same general architecture of a Convolutional Neural Network (CNN) backbone that extracts features from the input images ( $256 \times 144$  pixels) and feeds them into a Recurrent Neural Network (RNN) head for sequential decision-making, trained with the MSE loss.

**Liquid variants.** We train three CfC models to test the impact of training data frequency and time scale augmentation on performance. All three models share the same skeleton of 34 liquid neurons, and are trained on the same collection of trajectories. However, the frequencies at which the data points are logged along the trajectories are modulated to generate three different datasets.

The first, on which we train a model which we call Liquid, is designed for time-scale augmentation. The frequency at which images and labels are recorded does not remain constant throughout the trajectories. Each data point is taken at a random time difference from the previous, with the range corresponding to frequencies between 1 and 10 Hz (specified in Appendix B). The dataset contains not only the input images and their labels but is also augmented with the time delta since the last input to be consumed by the model as discussed in section 3.4. Both Liquid 3Hz and Liquid 9Hz, are trained on datasets with constant sampling rates (respectively 3Hz and 9Hz).

**LSTM Baseline Model.** Long Short-term Memory (LSTM) [64] is a discrete-time neural network that consists of a memory cell that is controlled by learnable gates that access, store, clear, and retrieve the information contained in the memory. Amongst a plethora of RNN architectures tested on similar visual flight navigation tests, the LSTM architecture seems to offer the best performance amid the non-liquid neural networks [7]. Thus, we select it as our baseline and train on the 3Hz dataset to maintain proximity to the test hardware running frequency (LSTM cannot handle irregularly sampled data). The LSTM architecture we devise comprises just over 300k parameters. It is worth noting that its size is about 25 times that of its liquid counterparts that we deploy in this work.

Details about the training procedure and model architectures are provided in Appendix D.

#### 4.3 Results

**Evaluation protocol.** Performance is associated to manoeuvre success rates, with the programmatic design of training demonstrations facilitating the recognition of approach phases and turn decisions. Hence, for a checkpoint crossing to be valid, we require the quadrotor to come to a hover at a distance corresponding to the stopping position seen in training (0.5 m in simulation, between 1 and 1.5 m for the real platform) and then turn in the correct direction at a rate close to that used of the labels (above 10° per second). Failure cases are defined in Appendix C.

**Sim-to-Sim.** The initial setup consists of training with the non-photorealistic input images, obtained from the PyBullet simulator without GS rendering. In doing so, we enable longer and more elaborate hiking tests, exploiting the flexibility and unlimited space available in the PyBullet environment. Indeed, we evaluate the models at an inference frequency of 3 Hz on a 100-step hiking task, with randomly initialized target positions and colors, ensuring the next checkpoint is in the drone's field of view during correct turns. The bar plot showing the lengths of the hikes completed by each agent for 10 different initial checkpoint placements is provided in Fig 4.

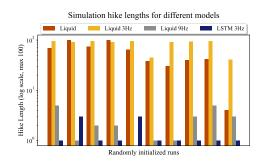


Figure 4: Results of the infinite simulated hike experiment for 10 different initializations of the goal positions in the PyBullet environment.

Liquid and Liquid 3Hz models consistently achieve long hikes (mean lengths of 56.1 and 83.4, respectively), successfully performing both the 1-target task and chronological composition. The Liquid 9Hz agent averages only 2.3 checkpoints, sometimes failing the first target manoeuvre, highlighting challenges in closed-loop inference at different frequencies from training. Elsewhere, the model really struggled to perform the task on blue targets. The LSTM model can perform the 1-target task consistently but fails to generalize to multiple steps as it generates more erratic commands (1.4 hike length on average).

**GS-to-GS.** The models trained on the GS datasets are evaluated in the GS-rendered simulator at an inference frequency of 3 Hz, following the process shown in Fig. 3. Space constraints in the rendered indoor flight room limit the number of targets that can reasonably fit into the scene to two. A limited time window is given to the agents to successfully manoeuvre through the two checkpoints, and success rates for the first step based on their color and the average number of steps completed by the autonomous agents are provided in Table 1.

Model	1 <sup>st</sup>	2 target		
	Red	Mean		
Liquid	0.94	0.98	0.96	1.72
Liquid 3Hz	0.64	0.96	0.79	1.35
Liquid 9Hz	0.57	0.72	0.64	1.00
LSTM	0.98	0.43	0.72	1.04

Table 1: GS-to-GS evaluation results of models on 2-target runs in the GS indoor flight room scene (N = 100 split between 53 runs starting with a red target and 47 with blue).

The first observation is the Liquid 9Hz agent's incapacity to compete with the other Liquid models, highlighting how training data frequency impacts performance at different rates. Amongst the other models, we notice that both LSTM and Liquid 3Hz exhibit a bias in performance in favor of one of the colors, respectively red and blue (both over 96% success rate), doing much worse on the other. With only 43% on blue, LSTM achieves an average of 1.04 out of 2 hike steps. Similarly, but to a lesser extent, Liquid 3Hz struggles with red checkpoints (64% success rate), reaching an average length of 1.35 checkpoints. The Liquid agent seems to have equally well-mastered left and right manoeuvres (94 and 98% success respectively) and completes longer hikes, 1.72 steps on average. It also exhibits the most efficient and smooth manoeuvring (details in Appendix C).

**GS-to-Real.** The sim-to-real transfer evaluation, in the indoor flight room used for training the GS rendering, is deployed on the Matrice 300 quadrotor platform. We use cardboard disks as the goals. In turn, we position the targets on a tripod in the center of the room at a height of about 2 meters. We select five starting positions around the target, placing the quadrotor 4 to 5 meters away to give each agent four attempts at each color and expose them to multiple room angles. The translation velocities in-

Model	Success rate			
	Red	Blue	Total	
Liquid	0.8	0.7	0.75	
Liquid 3Hz	0.25	<b>0.85</b>	0.55	
Liquid 9Hz	0.5	0.6	0.55	
LSTM	0.05	0.2	0.125	

Table 2: GS-to-Real evaluation results of models on single target runs in the indoor flight room (N = 40).

ferred by the networks are scaled in such a way as to balance enough time for human intervention and repeated test efficiency. The per color and total success rates are given in Table 2.

The challenge of direct sim-to-real Transfer is epitomized by the large drop in performance suffered by the LSTM agent (from 0.72 in GS to 0.125). Liquid neural networks, on the other hand, suffer minimally in comparison. Indeed, both the Liquid 3Hz and 9Hz agents succeed just over half of the time. Again, it is the time-scale augmented Liquid agent that performs best. It goes from 96 to 75% success rate, maintaining balanced performance across colors.

**GS-to-Real + Generalization.** We deploy the same test protocol on an outdoor lawn in an urban campus. In addition to the completely unseen scene, the various starting positions now expose the agents to sunlight from various angles, making for a challenging generalization scenario. We compare the best Liquid model and the LSTM model for reference in this setting, and the results are provided in Table 3.

Model	Success rate			
	Red Blue Total			
Liquid	0.4	0.6	<b>0.5</b>	
LSTM	0	0	0	

Table 3: GS-to-Real zero-shot evaluation results of models on single target runs on the outdoor campus lawn (N = 40).

Unsurprisingly, the LSTM agent is incapable of completing the task even once in 40 attempts. Our Liquid agent, however, demonstrates zero-shot task completion capability. Though relatively struggling with red targets (40%) in the outdoors setting it does better on blue checkpoints (60%), exhibiting the ability to perform the simulation-learned task more than half of the time completely out-of-distribution outdoor real-world setting. Challenging background lighting conditions, as well as tree shades and reflections off buildings impact the appearance and robust perception of targets.

Encouraged by these results, we design a multi-step outdoor setup in an alternative campus location to showcase performance on the comprehensive hiking task. Our Liquid agent demonstrates state-of-the-art transfer and generalization by successfully navigating through a series of 5 consecutive checkpoints. Videos of all experiments and demos are provided in the supplementary materials.

# 5 Conclusion

3D Gaussian Splatting has emerged as a potential solution for generating realistic visual training data flexibly and at scale for autonomous systems, surpassing the limitations of real-world data col-

lection. However, bridging the gap between these simulated training environments and real-world applications remains a significant challenge in robot learning, typically addressed through domain randomization. In this work, we propose an end-to-end protocol for training autonomous agents for deployment into the real world, encompassing data-driven simulation methods, and reliance on Liquid neural networks, with newly explored augmentation techniques for improved transfer and generalization. Comprehensive experiments empirically confirm the ability of learned agents obtained via our pipeline to directly be deployed on an autonomous quadrotor platform to successfully perform a hiking task in environments they have never seen before. We believe our approach represents a leap in the employment of Gaussian Splatting and Liquid neural networks for training robust visual end-to-end autonomous navigation policies for direct, real-world deployment.

#### Acknowledgments

Support for this research has been provided in part by the Boeing company and ONR's Science of Autonomy program. We are grateful for it.

#### References

- B. Mildenhall, P. P. Srinivasan, M. Tancik, J. T. Barron, R. Ramamoorthi, and R. Ng. Nerf: representing scenes as neural radiance fields for view synthesis. *Commun. ACM*, 65(1):99–106, dec 2021. ISSN 0001-0782. doi:10.1145/3503250. URL https://doi.org/10.1145/ 3503250.
- [2] B. Kerbl, G. Kopanas, T. Leimkühler, and G. Drettakis. 3D Gaussian Splatting for Real-Time Radiance Field Rendering. ACM Transactions on Graphics, 42(4):1–14, July 2023. doi:10.1145/3592433. URL https://inria.hal.science/hal-04088161.
- [3] L. Meyer, F. Erich, Y. Yoshiyasu, M. Stamminger, N. Ando, and Y. Domae. Pegasus: Physically enhanced gaussian splatting simulation system for 6dof object pose dataset generation, 2024.
- [4] T. Brooks, B. Peebles, C. Holmes, W. DePue, Y. Guo, L. Jing, D. Schnurr, J. Taylor, T. Luhman, E. Luhman, C. Ng, R. Wang, and A. Ramesh. Video generation models as world simulators. 2024. URL https://openai.com/research/ video-generation-models-as-world-simulators.
- [5] R. Hasani, M. Lechner, A. Amini, D. Rus, and R. Grosu. Liquid time-constant networks. *Proceedings of the AAAI Conference on Artificial Intelligence*, 35(9):7657–7666, 2021.
- [6] R. Hasani, M. Lechner, A. Amini, L. Liebenwein, A. Ray, M. Tschaikowski, G. Teschl, and D. Rus. Closed-form continuous-time neural models. arXiv preprint arXiv:2106.13898, 2021.
- [7] M. Chahine, R. Hasani, P. Kao, A. Ray, R. Shubert, M. Lechner, A. Amini, and D. Rus. Robust flight navigation out of distribution with liquid neural networks. *Science Robotics*, 8 (77):eadc8892, 2023. doi:10.1126/scirobotics.adc8892. URL https://www.science.org/ doi/abs/10.1126/scirobotics.adc8892.
- [8] S. Ross and D. Bagnell. Efficient reductions for imitation learning. In *Proceedings of the thir*teenth international conference on artificial intelligence and statistics, pages 661–668. JMLR Workshop and Conference Proceedings, 2010.
- [9] S. Schaal. Is imitation learning the route to humanoid robots? *Trends in cognitive sciences*, 3 (6):233–242, 1999.
- [10] D. Shah, A. Sridhar, N. Dashora, K. Stachowicz, K. Black, N. Hirose, and S. Levine. Vint: A foundation model for visual navigation, 2023.

- [11] A. Maalouf, N. Jadhav, K. M. Jatavallabhula, M. Chahine, D. M. Vogt, R. J. Wood, A. Torralba, and D. Rus. Follow anything: Open-set detection, tracking, and following in real-time. *IEEE Robotics and Automation Letters*, 9(4):3283–3290, 2024. doi:10.1109/LRA.2024.3366013.
- [12] A. Sridhar, D. Shah, C. Glossop, and S. Levine. Nomad: Goal masked diffusion policies for navigation and exploration, 2023.
- [13] S. Ross, G. Gordon, and D. Bagnell. A reduction of imitation learning and structured prediction to no-regret online learning. In *Proceedings of the fourteenth international conference on artificial intelligence and statistics*, pages 627–635. JMLR Workshop and Conference Proceedings, 2011.
- [14] T. Zhang, Z. McCarthy, O. Jow, D. Lee, X. Chen, K. Goldberg, and P. Abbeel. Deep imitation learning for complex manipulation tasks from virtual reality teleoperation. In 2018 IEEE International Conference on Robotics and Automation (ICRA), pages 5628–5635. IEEE, 2018.
- [15] E. Jang, A. Irpan, M. Khansari, D. Kappler, F. Ebert, C. Lynch, S. Levine, and C. Finn. Bc-z: Zero-shot task generalization with robotic imitation learning. In *Conference on Robot Learning*, pages 991–1002. PMLR, 2022.
- [16] P. Goyal, R. J. Mooney, and S. Niekum. Zero-shot task adaptation using natural language. arXiv preprint arXiv:2106.02972, 2021.
- [17] F. Codevilla, M. Müller, A. López, V. Koltun, and A. Dosovitskiy. End-to-end driving via conditional imitation learning. In 2018 IEEE international conference on robotics and automation (ICRA), pages 4693–4700. IEEE, 2018.
- [18] D. Ghosh, A. Gupta, A. Reddy, J. Fu, C. M. Devin, B. Eysenbach, and S. Levine. Learning to reach goals via iterated supervised learning. In *International Conference on Learning Representations*, 2020.
- [19] C. Lynch, M. Khansari, T. Xiao, V. Kumar, J. Tompson, S. Levine, and P. Sermanet. Learning latent plans from play. In *Conference on robot learning*, pages 1113–1132. PMLR, 2020.
- [20] S. Emmons, B. Eysenbach, I. Kostrikov, and S. Levine. Rvs: What is essential for offline rl via supervised learning? arXiv preprint arXiv:2112.10751, 2021.
- [21] R. K. Srivastava, P. Shyam, F. Mutz, W. Jaśkowski, and J. Schmidhuber. Training agents using upside-down reinforcement learning. arXiv preprint arXiv:1912.02877, 2019.
- [22] G. Neumann and J. Peters. Fitted q-iteration by advantage weighted regression. Advances in neural information processing systems, 21, 2008.
- [23] L. Chen, K. Lu, A. Rajeswaran, K. Lee, A. Grover, M. Laskin, P. Abbeel, A. Srinivas, and I. Mordatch. Decision transformer: Reinforcement learning via sequence modeling. *Advances* in neural information processing systems, 34, 2021.
- [24] S. Haldar, J. Pari, A. Rai, and L. Pinto. Teach a robot to fish: Versatile imitation from one minute of demonstrations. arXiv preprint arXiv:2303.01497, 2023.
- [25] S. James, M. Bloesch, and A. J. Davison. Task-embedded control networks for few-shot imitation learning. In *Conference on robot learning*, pages 783–795. PMLR, 2018.
- [26] C. Finn, T. Yu, T. Zhang, P. Abbeel, and S. Levine. One-shot visual imitation learning via meta-learning. In *Conference on robot learning*, pages 357–368. PMLR, 2017.
- [27] R. T. Chen, Y. Rubanova, J. Bettencourt, and D. Duvenaud. Neural ordinary differential equations. In *Proceedings of the 32nd International Conference on Neural Information Processing Systems*, pages 6572–6583, 2018.

- [28] L. Lapique. Recherches quantitatives sur l'excitation electrique des nerfs traitee comme une polarization. *Journal of Physiology and Pathololgy*, 9:620–635, 1907.
- [29] C. Koch and I. Segev. Methods in neuronal modeling: from ions to networks. MIT press, 1998.
- [30] R. Hasani, M. Lechner, T.-H. Wang, M. Chahine, A. Amini, and D. Rus. Liquid structural state-space models, 2022.
- [31] M. Lechner, R. Hasani, A. Amini, T. A. Henzinger, D. Rus, and R. Grosu. Neural circuit policies enabling auditable autonomy. *Nature Machine Intelligence*, 2(10):642–652, 2020.
- [32] C. Vorbach, R. Hasani, A. Amini, M. Lechner, and D. Rus. Causal navigation by continuoustime neural networks. Advances in Neural Information Processing Systems, 34, 2021.
- [33] L. Yin, M. Chahine, T.-H. Wang, T. Seyde, C. Liu, M. Lechner, R. Hasani, and D. Rus. Towards cooperative flight control using visual-attention. In 2023 IEEE/RSJ International Conference on Intelligent Robots and Systems (IROS), pages 6334–6341, 2023. doi:10.1109/IROS55552. 2023.10342229.
- [34] S. Shah, D. Dey, C. Lovett, and A. Kapoor. Airsim: High-fidelity visual and physical simulation for autonomous vehicles. In *Field and Service Robotics*, 2017. URL https: //arxiv.org/abs/1705.05065.
- [35] A. Juliani, V.-P. Berges, E. Vckay, Y. Gao, H. Henry, M. Mattar, and D. Lange. Unity: A general platform for intelligent agents. ArXiv, abs/1809.02627, 2018. URL https://api. semanticscholar.org/CorpusID:52185833.
- [36] Y. Song, S. Naji, E. Kaufmann, A. Loquercio, and D. Scaramuzza. Flightmare: A flexible quadrotor simulator. In *Conference on Robot Learning*, 2020.
- [37] I. Zamora, N. G. Lopez, V. M. Vilches, and A. H. Cordero. Extending the openai gym for robotics: a toolkit for reinforcement learning using ros and gazebo, 2017.
- [38] J. Tan, T. Zhang, E. Coumans, A. Iscen, Y. Bai, D. Hafner, S. Bohez, and V. Vanhoucke. Simto-real: Learning agile locomotion for quadruped robots. In *Proceedings of Robotics: Science* and Systems, Pittsburgh, Pennsylvania, June 2018. doi:10.15607/RSS.2018.XIV.010.
- [39] C. Finn, P. Abbeel, and S. Levine. Model-agnostic meta-learning for fast adaptation of deep networks. In D. Precup and Y. W. Teh, editors, *Proceedings of the 34th International Conference on Machine Learning*, volume 70 of *Proceedings of Machine Learning Research*, pages 1126–1135. PMLR, 06–11 Aug 2017. URL https://proceedings.mlr.press/ v70/finn17a.html.
- [40] J. Tobin, R. Fong, A. Ray, J. Schneider, W. Zaremba, and P. Abbeel. Domain randomization for transferring deep neural networks from simulation to the real world. In 2017 IEEE/RSJ International Conference on Intelligent Robots and Systems (IROS), pages 23–30, 2017. doi: 10.1109/IROS.2017.8202133.
- [41] O. M. Andrychowicz, B. Baker, M. Chociej, R. Józefowicz, B. McGrew, J. Pachocki, A. Petron, M. Plappert, G. Powell, A. Ray, J. Schneider, S. Sidor, J. Tobin, P. Welinder, L. Weng, and W. Zaremba. Learning dexterous in-hand manipulation. *The International Journal of Robotics Research*, 39(1):3–20, 2020. doi:10.1177/0278364919887447. URL https://doi.org/10.1177/0278364919887447.
- [42] A. Loquercio, E. Kaufmann, R. Ranftl, M. Müller, V. Koltun, and D. Scaramuzza. Learning high-speed flight in the wild. *Science Robotics*, 6(59):eabg5810, 2021. doi:10.1126/scirobotics.abg5810. URL https://www.science.org/doi/abs/10.1126/ scirobotics.abg5810.

- [43] C. Xiao, P. Lu, and Q. He. Flying through a narrow gap using end-to-end deep reinforcement learning augmented with curriculum learning and sim2real. *IEEE Transactions on Neural Networks and Learning Systems*, 34(5):2701–2708, 2023. doi:10.1109/TNNLS.2021.3107742.
- [44] J. Chen, B. Yuan, and M. Tomizuka. Deep imitation learning for autonomous driving in generic urban scenarios with enhanced safety. In 2019 IEEE/RSJ International Conference on Intelligent Robots and Systems (IROS), pages 2884–2890. IEEE, 2019.
- [45] X. Li, P. Ye, J. Jin, F. Zhu, and F.-Y. Wang. Data augmented deep behavioral cloning for urban traffic control operations under a parallel learning framework. *IEEE Transactions on Intelligent Transportation Systems*, 2021.
- [46] A. Amini, T.-H. Wang, I. Gilitschenski, W. Schwarting, Z. Liu, S. Han, S. Karaman, and D. Rus. Vista 2.0: An open, data-driven simulator for multimodal sensing and policy learning for autonomous vehicles. arXiv preprint arXiv:2111.12083, 2021.
- [47] D. Kalkofen, E. Mendez, and D. Schmalstieg. Comprehensible visualization for augmented reality. *IEEE Transactions on Visualization and Computer Graphics*, 15(2):193–204, 2009. doi:10.1109/TVCG.2008.96.
- [48] A. Patney, M. Salvi, J. Kim, A. Kaplanyan, C. Wyman, N. Benty, D. Luebke, and A. Lefohn. Towards foveated rendering for gaze-tracked virtual reality. ACM Trans. Graph., 35(6), dec 2016. ISSN 0730-0301. doi:10.1145/2980179.2980246. URL https://doi.org/10.1145/ 2980179.2980246.
- [49] R. Albert, A. Patney, D. Luebke, and J. Kim. Latency requirements for foveated rendering in virtual reality. ACM Trans. Appl. Percept., 14(4), sep 2017. ISSN 1544-3558. doi:10.1145/ 3127589. URL https://doi.org/10.1145/3127589.
- [50] X. Zhou, Z. Lin, X. Shan, Y. Wang, D. Sun, and M.-H. Yang. Drivinggaussian: Composite gaussian splatting for surrounding dynamic autonomous driving scenes, 2023.
- [51] R. Chabra, J. E. Lenssen, E. Ilg, T. Schmidt, J. Straub, S. Lovegrove, and R. Newcombe. Deep local shapes: Learning local sdf priors for detailed 3d reconstruction. In A. Vedaldi, H. Bischof, T. Brox, and J.-M. Frahm, editors, *Computer Vision – ECCV 2020*, pages 608– 625, Cham, 2020. Springer International Publishing. ISBN 978-3-030-58526-6.
- [52] Z. Wang, J. Philion, S. Fidler, and J. Kautz. Learning indoor inverse rendering with 3d spatially-varying lighting. In *Proceedings of the IEEE/CVF International Conference on Computer Vision (ICCV)*, pages 12538–12547, October 2021.
- [53] J. Yu, J. E. Low, K. Nagami, and M. Schwager. Nerfbridge: Bringing real-time, online neural radiance field training to robotics, 2023.
- [54] Z. Jia, B. Wang, and C. Chen. Drone-nerf: Efficient nerf based 3d scene reconstruction for large-scale drone survey. *Image and Vision Computing*, 143:104920, 2024. ISSN 0262-8856. doi:https://doi.org/10.1016/j.imavis.2024.104920. URL https://www.sciencedirect. com/science/article/pii/S0262885624000234.
- [55] D. Patel, P. Pham, and A. Bera. Dronerf: Real-time multi-agent drone pose optimization for computing neural radiance fields, 2023.
- [56] Y. Ge, B. Guo, P. Zha, S. Jiang, Z. Jiang, and D. Li. 3d reconstruction of ancient buildings using uav images and neural radiation field with depth supervision. *Remote Sensing*, 16(3), 2024. ISSN 2072-4292. doi:10.3390/rs16030473. URL https://www.mdpi.com/2072-4292/16/ 3/473.
- [57] S. He, C. D. Hsu, D. Ong, Y. S. Shao, and P. Chaudhari. Active perception using neural radiance fields, 2023.

- [58] C. Yan, D. Qu, D. Wang, D. Xu, Z. Wang, B. Zhao, and X. Li. Gs-slam: Dense visual slam with 3d gaussian splatting, 2024.
- [59] H. Matsuki, R. Murai, P. H. J. Kelly, and A. J. Davison. Gaussian splatting slam, 2023.
- [60] V. Yugay, Y. Li, T. Gevers, and M. R. Oswald. Gaussian-slam: Photo-realistic dense slam with gaussian splatting, 2023.
- [61] M. Adamkiewicz, T. Chen, A. Caccavale, R. Gardner, P. Culbertson, J. Bohg, and M. Schwager. Vision-only robot navigation in a neural radiance world. *IEEE Robotics and Automation Letters*, 7(2):4606–4613, 2022. doi:10.1109/LRA.2022.3150497.
- [62] J. Panerati, H. Zheng, S. Zhou, J. Xu, A. Prorok, and A. P. Schoellig. Learning to fly—a gym environment with pybullet physics for reinforcement learning of multi-agent quadcopter control. In 2021 IEEE/RSJ International Conference on Intelligent Robots and Systems (IROS), 2021.
- [63] R. T. Q. Chen, Y. Rubanova, J. Bettencourt, and D. Duvenaud. Neural ordinary differential equations, 2019.
- [64] S. Hochreiter and J. Schmidhuber. Long short-term memory. *Neural computation*, 9(8):1735– 1780, 1997.
- [65] J. L. Schönberger and J.-M. Frahm. Structure-from-motion revisited. In Conference on Computer Vision and Pattern Recognition (CVPR), 2016.
- [66] J. Bergstra, R. Bardenet, Y. Bengio, and B. Kégl. Algorithms for hyper-parameter optimization. *Advances in neural information processing systems*, 24, 2011.
- [67] J. Bergstra, D. Yamins, and D. Cox. Making a science of model search: Hyperparameter optimization in hundreds of dimensions for vision architectures. In *International conference* on machine learning, pages 115–123. PMLR, 2013.
- [68] T. Akiba, S. Sano, T. Yanase, T. Ohta, and M. Koyama. Optuna: A next-generation hyperparameter optimization framework. In *Proceedings of the 25th ACM SIGKDD International Conference on Knowledge Discovery and Data Mining*, 2019.

# Appendices

# A Simulator and hardware setup

# A.1 Indoor room GS model

Images of the room are collected using a consumer smartphone (iPhone 12 Pro) camera through the free access application Polycam. The application automates the capture of frames, recording images when the novelty in the frame is sufficiently large. We thus obtain a dataset of 430 images of the room at a resolution of  $1024 \times 768$  pixels. The images are processed with the general-purpose Structure-from-Motion (SfM) pipeline COLMAP [65] to create depth maps. The GS model is trained on the COLMAP outputs at half resolution ( $512 \times 384$ ), densification interval of 500, and 30,000 iterations. Training takes around 15 minutes on a single GPU (NVIDIA GeForce RTX 3080 Ti). The obtained model renders images of satisfactory photorealism as seen in Fig. 2, however, with the presence of many objects in the room and limited training, there remains some fogginess and some visual artifacts in the images. The purpose of this work is to achieve robust generalization, rather than to improve radiance field rendering. Thus we did not pursue further improvements of the GS model.

# A.2 Grounding GS dynamics

We ensure that the points of view we use for the generation of images are on trajectories true to the dynamics of an accurately simulated quadrotor model. To do so, we first use the GS renderer user interface to approximately find the gravity-aligned vertical vector. This is necessary to align reference frames between the visual GS world and the dynamics solver. PyBullet physics is used in our simulator which we adapt from the codebase of the authors in [62]. The drone dynamics we use are based on Bitcraze's Crazyflie 2.x nano-quadrotor.

Scaling is tuned manually such that distance units in PyBullet and units in the corresponding GS environment match. Furthermore, we ensure that the positioning of objects matches: for a given position and attitude, the drone front image extracted from the PyBullet environment and that obtained from the GS rendering contains the object of the same size and in the same position (as depicted in Fig. 3). The simulator thus behaves as a direct photorealistic enhancement of images seen from trajectories in the PyBullet physics simulator. Hence, each trajectory can be visualized in both environments and datasets can be generated for either.

# A.3 Simulation protocol

The physics simulation runs at 240Hz, and we allow low-level flight control to occur at the same frequency, although inference runs at a much slower rate. Indeed, for inference or data collection, we simulate the evolution of the system with constant velocity command for a number of steps corresponding to the desired period. Then, we compute the relative displacement in the PyBullet environment and convert it to the GS space's dimensions. Next, we move the GS camera accordingly and render the view from the updated quadrotor position and attitude. Finally, the captured image is added to the trajectory data or fed into the neural network for inference before repeating with the current velocity command (process visualized in Fig. 3).

# A.4 Hardware details

The DJI Onboard SDK (Software Development Kit) and its associated ROS wrapper provide an interface for feeding the drone's low-level flight controller with desired high-level translation velocities and yaw rate commands. The flight controller itself is a black box system provided by the manufacturer which controls the four-rotor speeds to track the velocities specified by the TX2 computer. It is worth mentioning that the dynamics of the platform we use do not match those of the nano-quadrotors simulated. A Zenmuse Z30 camera and gimbal are mounted on the underside of the drone, pointed forward. The gimbal compensates for the drone's current orientation, such that the roll or pitch of the drone does not result in the roll or pitch of the camera image. The gimbal follows the drone's current yaw such that the camera is always pointed forward. Input images gathered by the gimbal-stabilized camera are available to the companion computer via the SDK. We reach a runtime frequency of around 2.6 Hz with our setup, a budget shared between image capture, communication with the onboard computer, pre-processing and model inference, and sending of the output command.

# **B** Dataset design

#### **B.1** Trajectory design supplemental details

Designing our dataset, we limit the trajectories to the case of reaching and turning at a single target, as opposed to generating runs hopping through multiple checkpoints. This choice is deliberate as it gives us more control over the initialization augmentation procedure, leading to better training data efficiency while ensuring the multi-step capability of the networks through sequential composition.

In the simulator, we always assume that the target is positioned at the origin of the (x, y) horizontal plane, and at a fixed altitude. Each new trajectory is generated using PID controllers that stabilize the yaw, altitude, and distance gaps to a centered position facing the target. We uniformly sample an angular position anywhere around the origin, a starting distance from the target in a prefixed range. We then randomize the initial attitude and altitude of the drone as to randomize the placement of the target in the first frame. Three quarters of trajectories are such that the target is at a lateral edge (vertical position uniformly sampled). In the remaining runs, the target is at a vertical edge, with uniformly distributed yaw. This procedure is summarized in Algorithm 1 and a visualization of the positions of the spheres in the first frame of a 100 sampled trajectories is provided in Fig. 5.

#### Algorithm 1 : Initial position and attitude sampling

**Require:** Maximum yaw angle  $\psi_M$ , Distance range  $[d_m, d_M]$ , Altitude range  $[z_m, z_M]$ 

Initialize roll and pitch to zero:  $(\theta_0, \phi_0) = (0, 0)$ Sample initial angle and distance:  $\theta \sim \mathcal{U}(0, 2\pi), d \sim \mathcal{U}(d_m, d_M)$ Position the drone in the horizontal plane:  $(x_0, y_0) = (d \cos(\theta), d \sin(\theta))$ Sample chance parameter:  $c \sim \mathcal{U}(0,1)$ Select yaw and altitude accordingly: **if** c < 0.75 **then**  $z_0 \sim \mathcal{U}(z_m, z_M)$  $\psi_0 \sim \mathcal{B}(0.5, \{-\psi_M, +\psi_M\})$ else  $z_0 \sim \mathcal{B}(0.5, \{z_m, z_M\})$  $\psi_0 \sim \mathcal{U}(-\psi_M, +\psi_M)$ end if **return**  $s_0 = [x_0, y_0, x_0, \theta_0, \phi_0, \psi_0]$ 

We also provide sample trajectories for 600 approach phases generated according to the above described protocol with the ground-truth informed PID expert controller in Figure 6 and Figure 7. The trajectories show a dense coverage of the entire physical space available between the drone and the target in terms of both lateral and vertical displacements, thus including recovery information from a large set of situations by design.

#### **B.2** $\delta t$ probability mass function

The time deltas are sampled to be divisible at the resolution of our simulation frequency (240Hz). Time delta in seconds,  $\delta t$ , is sampled by the following distribution:

$$\delta t \sim \delta t_{min} \left[ \alpha \, \mathcal{N}(\mu_1, \sigma_1) + \beta \, \mathcal{N}(\mu_2, \sigma_2) \right] \tag{3}$$

with  $\delta t_{min}$  being the physics simulation unit time step,  $\mathcal{N}(\mu, \sigma)$  a Gaussian distribution of mean  $\mu$  and standard deviation  $\sigma$ , and  $\alpha$ ,  $\beta$ ,  $\mu_1$ ,  $\sigma_1$ ,  $\mu_2$ , and  $\sigma_2$  constants tuned to ensure adequate training run lengths (we require a minimum of 64 frames for a single trajectory), while still representing the full range of values between 1 and 10 Hz. The probability mass function can be seen in Figure 8.

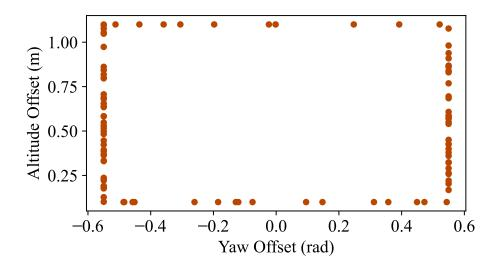


Figure 5: Distribution of 100 initial altitudes and yaw offsets for trajectory generation.

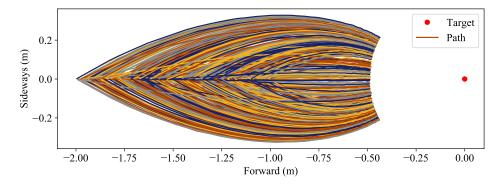


Figure 6: Lateral plane projection of training dataset trajectories. Trajectories are curved as both yaw and forward movements are actuated simultaneously (n=600).

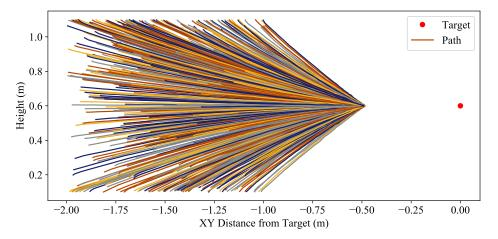


Figure 7: Vertical plane projection of training dataset trajectories. Trajectories depict the quadrotor rising or diving to align with the target (n=600).

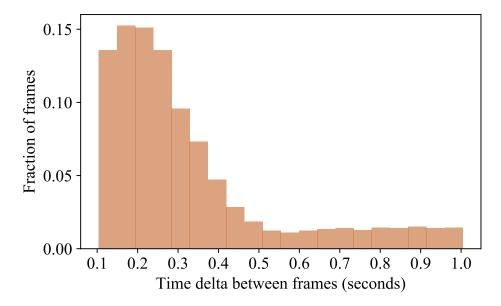


Figure 8: Probability mass function of the  $\delta t$  sampled for the generation of irregularly sampled datasets with the tuned parameters  $\alpha = 3$ ,  $\beta = 1$ ,  $\mu_1 = 21$ ,  $\sigma_1 = 30$ ,  $\mu_2 = 196$ ,  $\sigma_2 = 100$ , and  $t_{min} = \frac{1}{240}$ .

# C Additional Results

## C.1 Failure case identification

Situations where the drone shoots past the targets (no slowing down), turns in the wrong direction (turn triggered at the rates of interest but with the opposite sign), stays still for prolonged periods (sub centimeter per second forward velocity during the approach phase for over 20 seconds in the real world tests, or if taking more than twice the average time of a manoeuvre in simulation), or loses the target before completing the approach (target out of frame during the approach and/or approaching another visual cue), all constitute failure cases. In our experiments, we notice that the most common mode of failure is the loss of the target out of the field of view during the approach phase (Sim, GS and Real) as well as turns in the wrong direction after a successful approach (GS and Real). Cases where the agents get stuck indefinitely occurred a handful of times across testing platforms.

# C.2 Sim-to-GS

The successful transfer of task completion capability from the GS trained liquid models to the real world poses the question of the level of photo-realism required to sustain such a transfer. Thus, we test whether models trained with non-rendered simulation data can generalize to the GS based simulation evaluation. We see this Sim-to-GS as an intermediate step between Sim-to-Sim and Sim-to-Real, which would most likely be informative about the prospects of achieving the latter. The results presented in Table 4 shed light on the difficulty agents have in generalizing meaningful behavior to environments with drastic visual characteristic changes. In fact, the Liquid 3Hz and 9Hz models suffer from a massive color-blind biases towards right turns and LSTM towards the left. The Liquid agent fails to initialize turns which leads to an extremely low performance. Thus we verify our claim that photo-realism is crucial for transferring vision-only end-to-end tasks learned in simulation.

Model	1st-target success rate			2-target hike length
	Red	Blue	Total	Mean
Liquid	0.04	0.02	0.03	0.015
Liquid 3Hz	0.13	0.04	0.09	0.05
Liquid 9Hz	0.43	0.00	0.23	0.15
LSTM	0.00	0.13	0.06	0.03

Table 4: Sim-to-GS evaluation results of models on 2-target runs in the GS indoor flight room scene (N = 100 split between 53 runs starting with a red target and 47 with blue).

### C.3 Half duration GS-to-GS

Elsewhere, we rerun the GS-to-GS experiment after halving the time budget allocated to the agents to complete the 2-step hike. This allows us to evaluate the speed and efficiency closed-loop navigation exhibited by the different networks. The results, provided in Table 5, show the superiority of the Liquid agent which performs at the same standards in half the time (from 1.72 to 1.66 on 2-target score), while the LSTM performance is halved on the 2-target metric (1.04 to 0.51) and drops significantly for the first target as well (0.72 to 0.51). Both regularly time sampled Liquid models fail to complete the second passage in the reduced time (apart from 2 full runs completed by Liquid 3Hz).

Model	1st-target success rate			2-target hike length
	Red	Blue	Total	Mean
Liquid	0.96	1.0	0.98	1.66
Liquid 3Hz	0.64	0.89	0.76	0.79
Liquid 9Hz	0.57	0.72	0.64	0.64
LSTM	0.77	0.21	0.51	0.51

Table 5: Half time budget GS-to-GS evaluation results of models on 2-target runs in the GS indoor flight room scene (N = 100 split between 53 runs starting with a red target and 47 with blue).

# **D** Training and models

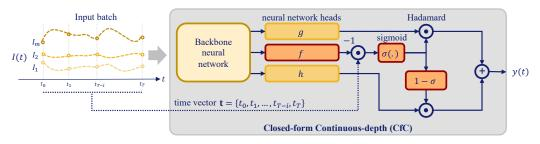


Figure 9: Liquid (Closed-form Continuous-depth) neural architecture. A backbone neural network layer delivers the input signals into three head networks g, f, and h. f acts as a liquid time constant for the sigmoidal time-gates of the network. g and h construct the nonlinearities of the overall CfC network. (Adapted from [6] with the authors' permission.)

#### D.1 Training and model parameters

We balance the number of training epochs and the number of trajectories with the different frequencies by ensuring all models are trained with roughly the same number of training batches. We use 200 as the minimum number of trajectories for the 9Hz model (100 red and 100 blue). We use 600 training trajectories for the 3Hz models to use roughly the same number of frames. However, since there is a nonlinear relationship between the number of batches and the length of a single trajectory, we train for twice as many epochs in the 3Hz models to get roughly the same total number of training batches within a training run.

We use Tree-structured Parzen estimators (TPE) [66, 67], a sequential model-based optimization algorithm, to tune a subset of hyperparameters for each of the models (some values are hand-selected to reduce the search space dimension). The Optuna library [68] handles the hyperparameter optimization, exerting early pruning of models with a validation loss higher than the median of previously tested models (n > 3) after 10 epochs. Tuning includes the learning rate (LR), LR decay rate, and model-specific hyperparameters such as backbone unit count and connection seed. The combination of hyperparameters achieving the smallest validation loss over 40 trials of 50 epochs is used for final training. Each architecture is trained 5 times with the optimized hyperparameters, and the best-performing checkpoint on the validation loss metric is then deployed for testing. Model and training procedure parameters can be found in Table 6 and Table 7.

Param Name	Liquid	Liquid 3Hz	Liquid 9Hz	LSTM 3Hz		
RNN size	98	133	145	220		
Learning rate ( $\times 10^{-4}$ )	4.41	5.95	13.69	0.33		
LR decay rate	0.87	0.95	0.99	0.99		
Dropout	n/a	n/a	n/a	0.016		
Fixed (not tuned) parameters						
Connection seed	22224	22224	22224	n/a		
Inter neurons	18	18	18	n/a		
Command neurons	12	12	12	n/a		
Motor neurons	4	4	4	n/a		
Sensory fanout	6	6	6	n/a		
Rec. com. synapses	4	4	4	n/a		
Motor fan-in	6	6	6	n/a		

Table 6: **Model hyperparameters:** Best hyperparameters for each model found via TPE sampling. Fixed parameters were set ahead of time. (n/a = not applicable)

 Table 7: Training hyperparameters: Miscellaneous parameters that were shared across all model types.

Param Name	Param Value
Training epochs	300 (150 for Liquid 9Hz)
Validation split	0.05
Optimizer	ADAM
Data shift	16
Data stride	1
Sequence length	64
Batch size	32

Table 8: **Model sizes:** Number of trainable parameters in the recurrent part of the networks and the number of parameters of the CNN backbone.

Model Type	Number of trainable parameters
Liquid	12.3k
Liquid 3Hz	12.3k
Liquid 9Hz	12.3k
LSTM	308.0k
Shared CNN Backbone	103.7k

 Table 9: CNN Architecture details:
 Shared architecture of the CNN backbone that processed visual inputs for the different recurrent neural architectures.

Layer Type	Input Dim.	Filters	Kernel	Stride	Activation
2D Conv.	$144 \times 256 \times 3$	24	5x5	2	relu
2D Conv.	70x126x24	36	5x5	2	relu
2D Conv.	33x61x36	48	5x5	2	relu
2D Conv.	15x29x48	64	3x3	1	relu
2D Conv.	13x27x64	16	3x3	2	relu
Flatten	1248	n/a	n/a	n/a	linear