Zhuoxiao Chen* The University of Queensland Brisbane, Australia zhuoxiao.chen@uq.edu.au Zixin Wang* The University of Queensland Brisbane, Australia zixin.wang@uq.edu.au

Sen Wang The University of Queensland Brisbane, Australia sen.wang@uq.edu.au Brisbane, Australia y.luo@uq.edu.au Zi Huang ersity of Queensland

Yadan Luo[†]

The University of Oueensland

Abstract

LiDAR-based 3D object detection has seen impressive advances in recent times. However, deploying trained 3D detectors in the real world often vields unsatisfactory performance when the distribution of the test data significantly deviates from the training data due to different weather conditions, object sizes, etc. A key factor in this performance degradation is the diminished generalizability of pre-trained models, which creates a sharp loss landscape during training. Such sharpness, when encountered during testing, can precipitate significant performance declines, even with minor data variations. To address the aforementioned challenges, we propose dual-perturbation optimization (DPO) for Test-time Adaptation in 3D Object Detection (TTA-3OD). We minimize the sharpness to cultivate a flat loss landscape to ensure model resiliency to minor data variations, thereby enhancing the generalization of the adaptation process. To fully capture the inherent variability of the test point clouds, we further introduce adversarial perturbation to the input BEV features to better simulate the noisy test environment. As the dual perturbation strategy relies on trustworthy supervision signals, we utilize a reliable Hungarian matcher to filter out pseudo-labels sensitive to perturbations. Additionally, we introduce early Hungarian cutoff to avoid error accumulation from incorrect pseudo-labels by halting the adaptation process. Extensive experiments across three types of transfer tasks demonstrate that the proposed DPO significantly surpasses previous state-of-the-art approaches, specifically on Waymo \rightarrow KITTI, outperforming the most competitive baseline by 57.72% in AP_{3D} and reaching 91% of the fully supervised upper bound. Our code is available at https://github.com/Jo-wang/DPO.

MM '24, October 28-November 1, 2024, Melbourne, VIC, Australia

https://doi.org/10.1145/3664647.3681040

Zi Huang The University of Queensland Brisbane, Australia helen.huang@uq.edu.au

CCS Concepts

• Computing methodologies → Scene understanding; Online learning settings; Object detection; Transfer learning.

Keywords

Test-time Adaptation, 3D Object Detection.

ACM Reference Format:

Zhuoxiao Chen, Zixin Wang, Yadan Luo, Sen Wang, and Zi Huang. 2024. DPO: Dual-Perturbation Optimization for Test-time Adaptation in 3D Object Detection. In *Proceedings of the 32nd ACM International Conference on Multimedia (MM '24), October 28-November 1, 2024, Melbourne, VIC, Australia.* ACM, New York, NY, USA, 13 pages. https://doi.org/10.1145/3664647.3681040

1 Introduction

LiDAR-based 3D object detection has gained significant attention with the rapid advancements in autonomous driving [10, 25, 31, 37, 38, 48] and robotics [42, 84], where mainstream 3D detectors are developed to interpret pure point clouds or fuse multimodal knowledge, commonly incorporating camera images [8, 36, 64]. However, deploying either point clouds-based or multimodal 3D detection models in real-world scenarios often leads to performance degradation due to distribution shifts between the training data and the encountered real-world data. For instance, a 3D detector trained on the nuScenes dataset [2] might suffer a performance drop when applied to the KITTI dataset [14] due to variations in object sizes and the number of beams. This is known as cross-dataset shift. Additionally, the shift can arise from real-world disturbances, termed as corruption-based shift [11, 20, 28], which includes challenges like diverse weather conditions and sensor malfunctions. Moreover, multiple factors are likely to be concurrent, for instance, deploying a 3D detector in a different city while suffering severe snow. This scenario is termed as composite domain shift.

Domain adaption has been discovered [5, 39, 68, 69] to mitigate the performance gap brought by various domain shifts. In 3D object detection, this involves aligning features between the labeled training data and the shifted test data to learn a domain-invariant representation [40, 79, 81] or conducting self-training with the aid of selected pseudo-labels [6, 32, 47, 73, 74]. However, these approaches necessitate extensive training over multiple epochs on both training and test sets, rendering them impractical for adaptation to the streaming data. Moreover, the exposure of the training

^{*}Both authors contributed equally to this research.

[†]Corresponding author.

Permission to make digital or hard copies of all or part of this work for personal or classroom use is granted without fee provided that copies are not made or distributed for profit or commercial advantage and that copies bear this notice and the full citation on the first page. Copyrights for components of this work owned by others than the author(s) must be honored. Abstracting with credit is permitted. To copy otherwise, or republish, to post on servers or to redistribute to lists, requires prior specific permission and/or a fee. Request permissions from permissions@acm.org.

 $[\]circledast$ 2024 Copyright held by the owner/author (s). Publication rights licensed to ACM. ACM ISBN 979-8-4007-0686-8/24/10

data can significantly compromise its privacy, especially when it contains sensitive user information (*e.g.*, user vehicle trajectories and individuals).

To bridge the performance gap induced by domain shifts, while safeguarding the training data privacy and enabling swift adaptation, test-time adaptation (TTA) emerges as an ideal solution. Prior research on TTA typically adapts a source pre-trained model to the unlabeled test data, either through updating a selected subset of parameters (e.g., BatchNorm layers) [46, 55, 63], or employing the mean-teacher model [58, 65, 66, 77] within a single epoch. However, these TTA works currently applied in image classification are inadequate for addressing the dual demands (i.e., object localization and classification) for supervision signals inherent in detection tasks. Within this context, MemCLR [62] stands out by refining the Region of Interest (RoI) features of detected objects through a transformerbased memory module for 2D object detection. Nevertheless, the stored target representations derived from the source pre-trained model cause performance degradation due to distribution shifts. These limitations pose significant challenges in utilizing previous TTA techniques for 3D object detection.

To tackle these challenges, our goal is to devise an effective strategy for adapting the 3D detection model to various data shifts. We observe a common performance decline when the model encounters unfamiliar scenes. This degradation primarily occurs as the model tends to converge to sharp minima in the loss landscape during training [13]. Such convergence makes the model vulnerable to slight deviations in the test data, leading to a performance drop. Furthermore, high variability and limited availability of the test data significantly increase the vulnerability of the pre-trained source model. In response, we propose DPO to secure adaptation generalizability and robustness through a worst-case Dual-Perturbation Optimization in both model weight and input spaces. Specifically, at the model level, we apply a perturbation in the weight space [13] to the model's parameters to maximize loss within a predefined range, thereby optimizing the model toward noise-tolerant flat minima. However, due to the notable discrepancies between the training and testing scenes, merely weight perturbation is insufficient to fully address the extensive variability and complexity encountered in the 3D testing scenes. To overcome this, we augment our approach by incorporating an adversarial perturbation on the BEV feature of the test sample via element-wise addition. Once the model is adapted to maintain stability despite perturbed inputs, it becomes more resilient to noisy data, thereby enhancing its robustness. The generalization and robustness of the adaptation model heavily rely on accurate supervision-that is, adapting the detection model based on reliable pseudo-labeled 3D boxes. The supervision signals offered in previous works are either too weak for 3D detection tasks [46, 63] or excessively dependent on pre-trained source models [62], which might be compromised by domain shifts. To this end, we introduce a reliable Hungarian matcher to ensure trustworthy pseudo-labels by filtering out 3D boxes that exhibit high matching costs before and after perturbations. The underlying assumption is that, given arbitrary perturbations, the prediction is more trustworthy if the model can still produce consistent box predictions. A consistently low Hungarian cost for pseudo-labels across recent test batches indicates the model has been sufficiently

robust to shifts/noise in the test domain. Hence, to preserve generalization and minimize unnecessary computational expenses, we propose an **Early Hungarian Cutoff** strategy based on the Hungarian costs. We apply a moving average of the cost values from the current and all previous batches to determine when to cease the adaptation. Our approach exhibits state-of-the-art results surpassing previous TTA methods. We summarize our key contributions as follows:

- We introduce TTA in LiDAR-based 3D object detection (TTA-3OD). To the best of our knowledge, this is the first work to adapt the 3D object detector during test time. To tackle the challenge in TTA-3OD, we prioritize the importance of model generalizability and reliable supervision.
- We propose a dual-perturbation optimization (**DPO**) mechanism, which maximizes the model perturbation and introduces input perturbation. This strategy is key to maintaining the model's generalizability and robustness during updates.
- We leverage a Hungarian matching algorithm to facilitate the selection of noise-insensitive pseudo-labels, to bolster adaptation performance through self-training. This further serves as a criterion for appropriately timing the cessation of model updates.
- By conducting thorough evaluations of DPO across various scenarios, including cross-domain, corruption-based, and notably complex composite domain shifts, our approach showcases outstanding performance in LiDAR-based 3D object detection tasks, specifically on Waymo → KITTI, outperforming the most competitive baseline by 57.72% in AP_{3D}, and achieve 91% of the fully supervised upper bound.

2 Related Work

2.1 Domain Adaptive 3D Object Detection

Adaptation for 3D Object Detection focuses on transferring knowledge from 3D detectors trained on labeled source point clouds to unlabeled target domains, effectively reducing the domain discrepancies across diverse 3D environments such as variations in object statistics [61, 67], weather conditions [20, 72], sensor differences [19, 49, 71], sensor failures [28], and the synthetic-to-real gap [9, 30, 50]. Strategies to overcome these challenges include adversarial feature alignment [81], 3D pseudo-labels [6, 7, 23, 33, 47, 51, 60, 73– 75], the mean-teacher model [21, 40] for prediction consistency, and contrastive learning [79]. Nonetheless, these cross-domain adaptation methods typically necessitate adaptation over multiple epochs, making them less suited for real-time test scenarios.

2.2 Test-time Adaptation in 2D Vision Tasks

Test-time adaptation (TTA) [34, 70] is designed to address domain shifts between the training and testing data [70] during inference time. As a representative, Tent [63] leverages entropy minimization for BatchNorm adaptation. Subsequent works [16, 22, 43, 44, 53] such as EATA [45], identifies reliable and nonredundant samples to optimize. DUA [41] introduces adaptive momentum in a new normalization layer whereas RoTTA [77] and DELTA [83] leverage global statistics for batch norm updates. Furthermore, SoTTA [17] and SAR [46] improve BatchNorm optimization by minimizing the loss sharpness. Alternatively, some approaches optimize the

MM '24, October 28-November 1, 2024, Melbourne, VIC, Australia

entire network through the mean-teacher framework for stable supervision [59, 65], generate reliable pseudo-labels for self-training [18, 78], employ feature clustering [4, 26, 66], and utilizing augmentations to enhance model robustness [80]. However, these TTA methods are developed for general image classification. Additionally, MemCLR [62] applies TTA for image-based 2D object detection, using a mean-teacher approach to align instance-level features. Nevertheless, the applicability of these image-based TTA methods to object detection from 3D point clouds remains unexplored.

2.3 Generalization through Flat Minima

The concept of flat minima has been demonstrated to enhance model generalization. A prime example is SAM [13], which improves generalization by simultaneously optimizing the original objective (e.g., cross-entropy loss) and the flatness of the loss surface. Besides, ASAM [29] aligns the sharpness with the generalization gap by re-weighting the perturbation according to the normalization operator. To deal with the presence of multiple minima within the perturbation's reach, GSAM [85] minimizes the surrogate gap between the perturbed and the original loss to avoid sharp minima with low perturbed loss. Moreover, GAM [82] introduces first-order flatness, which controls the maximum gradient norm in the neighborhood of minima. Current research on flat minima focuses mainly on supervised learning. While in TTA, the effectiveness of these strategies significantly relies on supervision signals and the shift severity of the test data, which suggests that the anticipated advantages of flat minima might not consistently materialize as expected.

3 Method

3.1 Notations and Task Definition

Considering a neural network-based 3D object detector $f_S(\cdot;\Theta_S)$ parameterized by Θ_S , which is pre-trained on a labeled training point clouds drawn from the source distribution \mathcal{D}_S , **Test-Time Adaptation for 3D Object Detection (TTA-3OD)** aims to adapt $f_S(\cdot;\Theta_S)$ to the unlabeled test point clouds $\{X_t\}_{t=1}^T \sim \mathcal{D}_T$ during test time in a single pass. $\mathcal{D}_S \neq \mathcal{D}_T$ as the test point clouds are shifted due to varied real-world conditions. Here, X_t represents the *t*-th batch of test point clouds, with $f_t(\cdot;\Theta_t)$ indicating the 3D detection model adapted for the *t*-th batch.

Challenges in TTA-3OD. The primary challenges of TTA-3OD lie in two aspects: (1) adapting the 3D detection model to unfamiliar test scenes often generates large and noisy gradients, leading to an **unstable** adaptation process. This instability hampers the model's ability to generalize effectively to the target domain; (2) uncontrollable **variations** in the testing scenes, such as environmental changes or sensor inaccuracies, can significantly compromise the quality and integrity of 3D scenes. Consequently, models trained on clean datasets struggle to maintain effectiveness and robustness when facing such distorted data, drastically diminishing their adaptation performance.

To address the above two challenges, our method fundamentally enhances 1) the model's generalization and stability when adapting to new domains and 2) its robustness against noisy/corrupted data, by optimizing the *sharpness* of the loss landscape during model adaptation with the proposed dual-perturbation applied to both the model's weights and input data.

3.2 Minimizing Sharpness in the Weight Space

The *sharpness* of the training loss, is the rate of change in the surrounding region of the loss landscape. It has been identified to be empirically correlated with the generalization error [15, 24, 27]. Motivated by this, recent works propose to reduce the loss sharpness during the training phase, aiming to improve the generalization capabilities of the model. One notable example is Sharpness-Aware Minimization (SAM), which enhances model training by integrating and optimizing the worst-case perturbations in model weights. The fundamental principle of SAM is that by minimizing the loss with respect to maximally perturbed weights within a vicinity, the entire vicinity (*i.e.*, all losses within it) is minimized. This directs the optimization trajectory toward a *flat minima* in the loss landscape. A *flat minima* is indicative of superior generalization capabilities, as the loss over it is less sensitive to large perturbations and/or noise in the model weights, unlike *sharp minima*.

In the context of TTA-3OD, the loss *sharpness* [1] during the adaptation can be formally defined as follows:

Definition 3.1 (Loss Sharpness). The *sharpness* of the loss $\mathcal{L}_{det}(X_t; \Theta_t)$ is of 3D detection model $f_t(\cdot; \Theta_t)$ to test the *t*-th batch of target point cloud X_t , denoted as $s(\Theta_t, X_t)$, is given by

$$s(\Theta_t, X_t) \triangleq \max_{\|\epsilon\|_2 \le \rho} \mathcal{L}_{\det}(X_t; \Theta_t + \epsilon) - \mathcal{L}_{\det}(X_t; \Theta_t).$$
(1)

Here, ϵ is a perturbation vector in the weight space such that its Euclidean norm is bounded by ρ .

Previous literature [12, 13, 29, 35, 82, 85] calculates the sharpness by the loss between model predictions $f_t(X_t)$ and its ground truth labels Y_t . While no supervision is available during test time, a soft loss [17, 46, 63] is commonly employed with selective supervision. Next, the optimization of the detection loss and its sharpness is defined as:

$$\min_{\Theta_t} \max_{\|\epsilon_w\|_2 \le \rho} \mathcal{L}_{\det}(X_t; \hat{Y}_t; \Theta_t + \epsilon_w).$$
(2)

The inner optimization aims to find a perturbation ϵ_w on model weights Θ_t within a Euclidean ball of radius ρ to maximize the detection loss \mathcal{L}_{det} , which is calculated based on the generated pseudo-labels \hat{Y}_t . To obtain the worst-case ϵ_w , we draw inspiration from [13] to approximate the inner optimization by the first-order Taylor expansion:

$$\begin{aligned} \varepsilon_{w}^{*}(\Theta_{t}) &\triangleq \arg \max \mathcal{L}_{det}(X_{t}; \hat{Y}_{t}; \Theta_{t} + \epsilon_{w}) \\ &\|\epsilon_{w}\|_{2} \leq \rho \end{aligned} \\ &\approx \arg \max \mathcal{L}_{det}(X_{t}; \hat{Y}_{t}; \Theta_{t}) + \epsilon_{w}^{\top} \nabla_{\Theta_{t}} \mathcal{L}_{det}(X_{t}; \hat{Y}_{t}; \Theta_{t}) \\ &= \arg \max \epsilon_{w}^{\top} \nabla_{\Theta_{t}} \mathcal{L}_{det}(X_{t}; \hat{Y}_{t}; \Theta_{t}). \end{aligned}$$
(3)

Then $\hat{\epsilon}_w(\Theta_t)$, which satisfies this approximation, is derived by resolving a dual norm problem:

$$\hat{\epsilon}_{w}(\Theta_{t}) = \rho \times \operatorname{sign}(\nabla_{\Theta_{t}} \mathcal{L}_{\operatorname{det}}(X_{t}; \hat{Y}_{t}; \Theta_{t})) \times \frac{|\nabla_{\Theta_{t}} \mathcal{L}_{\operatorname{det}}(X_{t}; \hat{Y}_{t}; \Theta_{t})|}{\|\nabla_{\Theta_{t}} \mathcal{L}_{\operatorname{det}}(X_{t}; \hat{Y}_{t}; \Theta_{t})\|_{2}}.$$
(4)

To expedite computation, we omit the second-order term.

MM '24, October 28-November 1, 2024, Melbourne, VIC, Australia

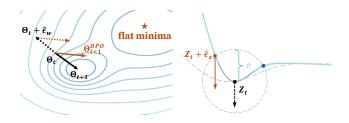


Figure 1: (1) Loss contour for weight perturbation $\hat{\epsilon}_w$ (left); (2) The loss profile view for input perturbation $\hat{\epsilon}_z$ (right). Our goal is to optimize the loss towards flat minima while ensuring the model's resilience to data perturbations. Darker colors indicate lower loss values.

While this improves model generalization by targeting non-sharp minima within the loss landscape, the optimized perturbations to weights do not directly deal with variations and/or noise of the input test scenes. When facing the test data, the detection performance is substantially degraded due to the severe data-level corruptions in the test point cloud. For example, when suffering heavy snow and shifted object scales, simultaneously, the performance drops from 73.45% to 3.84% in AP_{3D}. The empirical evidence suggests that augmenting the baseline model with SAM [46] results in a marginal improvement of only 0.9% in AP_{3D}, indicating its ineffectiveness in bridging the domain gap in the test 3D scenes.

3.3 Minimizing Sharpness in the Input Space

To surmount the above challenge, we strengthen the model's resilience against shifted input point clouds by optimizing the model with perturbed input. Rather than randomly mimicking test perturbations, our approach focuses on learning an adversarial perturbation that represents the worst-case corruption to the input data. The underlying rationale is that optimizing the detection model with maximal perturbed data within a given vicinity induces robustness to any perturbations encountered within that vicinity. As shown in **Figure 1**, we simultaneously guide the detection model toward the flat minima in both weight and input space, such that the model can stably generalize to the test data with any potential noises.

To introduce perturbations into the input batch, we incorporate an adversarial perturbation mask ϵ_z into the bird's eye view (BEV) feature map Z_t through element-wise addition to each grid of the BEV map. This is because the 3D detector primarily localizes object proposals from the BEV map, which contains rich spatial information about 3D instances. Thus, even minimal perturbations to the feature map can cause significant spatial shifts in the instances, leading to misalignment in the final predicted 3D bounding boxes. To seek the worst-case perturbation ϵ_z within the input space that maximizes detection loss, we formulate the optimization problem as follows:

$$\epsilon_z^*(Z_t) \triangleq \operatorname*{arg\,max}_{\|\epsilon_z\|_2 \le \rho} \mathcal{L}_{\det}(Z_t + \epsilon_z; \hat{Y}_t; \Theta_t).$$
(5)

Similar to approximating $\hat{\epsilon}_w(\Theta_t)$, we derive the approximated $\hat{\epsilon}_z(Z_t)$ within the input space. This resulting perturbation mask $\hat{\epsilon}_z$ shares the same dimension as the latent feature map Z_t and is applied to Z_t via element-wise addition, yielding the perturbed feature map $Z_t + \hat{\epsilon}_z$.

The final objective is to train the detection model with the optimal dual-perturbation in both model (\hat{e}_w) and input space (\hat{e}_z) . To this end, we approximate the gradient by substituting \hat{e}_w and $Z_t + \hat{e}_z$ into Eqn. (2), then performing differentiation to calculate the gradient g:

$$g = \nabla_{\Theta_t} \mathcal{L}_{\det}(Z_t + \hat{\epsilon}_z; \hat{Y}_t; \Theta_t)|_{\Theta_t + \hat{\epsilon}_w}.$$
 (6)

Finally, the detection loss and its sharpness, calculated with the perturbed test batch, can be jointly minimized by:

$$\min_{\substack{\Theta_t \\ \|\epsilon_w\|_2 \le \rho}} \max_{\substack{\mathcal{L}_{det}(Z_t + \epsilon_z; \hat{Y}_t; \Theta_t + \epsilon_w), \\ \|\epsilon_v\|_2 \le \rho}} \mathcal{L}_{det}(Z_t + \epsilon_z; \hat{Y}_t; \Theta_t + \epsilon_w),$$
(7)

where the inner optimization is solved through approximation (*i.e.*, Eqn. (3)–(5)) and the outer optimization goal is achieved by stochastic gradient descent (SGD) with the gradient g calculated in Eqn. (6). The step-by-step workflow of the proposed DPO is introduced in **Algorithm 1**.

3.4 Reliable Hungarian Matcher

However, the pursuit of flat minima in both the input and weight spaces depends on the gradients guided by high-quality supervision. Previous SAM-based TTA methods selectively adapt high-confidence samples [17, 46, 76], as they assume that confidence reflects prediction reliability. Nevertheless, acquiring effective supervision in the TTA-3OD task is challenging due to the low-quality pseudo-labeled boxes, $\hat{Y}_t = \{\hat{b}_1, \dots, \hat{b}_{N_t}\}$, used for calculating the detection loss \mathcal{L}_{det} , where N_t represents the number of predicted boxes in the current batch t. This issue arises from the difficulties the source-trained model $f_S(\cdot; \Theta_S)$ faces in accurately predicting 3D boxes around objects in the test point clouds, which subjects to significant shifts or corruptions.

To obtain reliable pseudo-labeled boxes that are robust to the test data noise, we aim to select those 3D boxes **unaffected by optimized perturbations** (Sect. 3.3). The rationale is that consistency in box predictions between clean inputs and perturbed input features $Z_t + \hat{\epsilon}_z$ from the model before and after perturbation demonstrates resilience to noises $\hat{\epsilon}_z$. The box prediction from the *t*-th perturbed input batch is defined as:

$$Y_t = \{b_1, \cdots, b_{M_t}\} = f_t(Z_t + \hat{\epsilon}_z; \Theta_t + \hat{\epsilon}_w), \tag{8}$$

where M_t is the number of predicted boxes at batch t after perturbation. To measure the consistency between \hat{Y}_t and \tilde{Y}_t , we adopt Hungarian matching [3, 54], an effective bipartite matching technique that guarantees optimal one-to-one alignment between two sets of box predictions. Specifically, We ensure both sets are of equal size by augmenting the smaller set (assuming $M_t < N_t$) with \emptyset until it matches N_t in size. To achieve optimal bipartite matching between the equal-sized sets, the Hungarian algorithm is applied to find a permutation of N_t elements $p \in \mathbf{P}_{N_t}$ that minimizes the matching cost:

$$\tilde{p} = \underset{p \in \mathbf{P}_{N_t}}{\arg\min} \sum_{n}^{N_t} C_{\text{box}}(\hat{b}_n; \tilde{b}_{p(n)}).$$
(9)

The cost $C_{\text{box}}(\cdot; \cdot)$ integrates intersection-over-union (IoU) and L1 distance to account for the central coordinates, dimensions, and

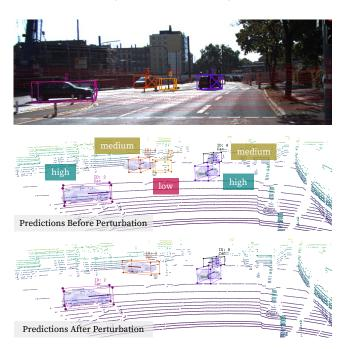


Figure 2: Illustration of the proposed Hungarian matcher for obtaining reliable supervision. We employ the Hungarian algorithm to compute the cost for each pseudo-labeled 3D box (*i.e.*, predictions *before perturbation*) when paired with its optimally matched counterpart in predictions *after perturbation*. The reliability of the 3D boxes is categorized into three tiers—high, medium, and low—based on the computed matching cost. During TTA, only 3D boxes of high reliability (*e.g.*, ID 1, 2) are used for updating model weights, and those of low reliability (*e.g.*, ID 4) are treated as background.

orientations of a pair of boxes: \hat{b}_n and its corresponding matched box $\tilde{b}_{p(n)}$ indexed by p(n).

Utilizing the derived optimal assignment \tilde{p} , each pseudo-labeled box \hat{b}_n is associated with its corresponding minimal-cost match, denoted as $C_{\text{box}}(\hat{b}_n; \tilde{b}_{\tilde{p}(n)})$. Note that when \hat{b}_n pairs with the empty set \emptyset , we assign the cost to be infinite, indicating that the corresponding box is too noise-sensitive to be accurately localized within the perturbed point clouds.

We categorize the reliability of each pseudo-label \hat{b}_n into three distinct levels by the thresholds C_1 and C_2 :

$$\begin{cases} \text{high} & \text{if } C_{\text{box}}(\hat{b}_n; \hat{b}_{\tilde{p}(n)}) < C_1, \\ \text{low} & \text{if } C_{\text{box}}(\hat{b}_n; \hat{b}_{\tilde{p}(n)}) > C_2, \\ \text{medium} & \text{otherwise.} \end{cases}$$
(10)

To guide the model towards flat minima with trustworthy supervision, we selectively adapt the model with high-quality bounding boxes and treat those of low quality as background, as shown in **Figure 2**. To dynamically set the thresholds C_1 and C_2 , we record the minimum costs of pseudo-labeled boxes from previous batches in a sorted array A_{costs} , then determine C_1 and C_2 as the upper and

MM '24, October 28-November 1, 2024, Melbourne, VIC, Australia

Input: $f_S(\cdot; \Theta_S)$: source pre-trained model, $\{X_t\}_{t=1}^T \sim \mathcal{D}_T$: targe point clouds to test, η : step size, C_{stop} : early-stop threshold
Output: $f_t(\cdot; \Theta_t)$: model adapted to the target point clouds.
Initiate the weights $\Theta_1 = \Theta_{.S}$
for $t = 1, \dots, T$ do
Generate predictions $\hat{Y}_t \leftarrow f_t(X_t; \Theta_t)$ as pseudo-label
Compute perturbations $\hat{\epsilon}_z$, $\hat{\epsilon}_w$ via Eqn. (3)–(5)
Generate prediction \tilde{Y}_t with perturbations via Eqn. (8)
Refine \hat{Y}_t by reliable Hungarian matcher with \tilde{Y}_t via (9)–(1
Compute gradient approximation g via Eqn. (6)
Update weights: $\Theta_{t+1} = \Theta_t - \eta g$
/** check early stopping **/
Compute the Hungarian matching cost C_{ema}^t via Eqn. (12)
if $C_{\text{ema}}^t \leq C_{\text{stop}}$ then break
Infer the remaining batches with $f_t(X_t; \Theta_t)$
end if
end for

lower α quantiles:

Algorithm 1 DDO for TTA 20D

$$C_{1} = A_{\text{costs}}[[\alpha \times n]], C_{2} = A_{\text{costs}}[[(1 - \alpha) \times n]],$$

where $A_{\text{costs}} = \text{sort}(\{C_{\text{box}}(\hat{b}_{n}; \tilde{b}_{\tilde{p}(n)})\}),$ (11)

$$\hat{b}_n \in \{\hat{Y}_1\} \cup \cdots \{\hat{Y}_t\}, \tilde{b}_n \in \{\tilde{Y}_1\} \cup \cdots \{\tilde{Y}_t\}.$$

The ceiling function $\lceil \cdot \rceil$ ensures that the index for A_{costs} is always an integer. Adopting global thresholds C_1 and C_2 derived from all historical costs facilitates more precise categorization of pseudo-labeled boxes into high and low-quality categories.

3.5 Early Hungarian Cutoff

While the Hungarian matcher significantly enhances the quality of pseudo-labels, the correctness of the selected pseudo-labels cannot be entirely guaranteed. Even a small number of incorrect pseudolabels once learned and accumulated, can lead to substantial performance degradation. Furthermore, updating the 3D detector demands significant computational resources and time. Identifying an optimal stopping point for the adaptation process is thus crucial.

In this regard, we suggest using the Hungarian cost as a criterion to halt the adaptation process. The rationale is that a lower Hungarian cost for a given batch indicates the pseudo-labels are more accurate, thereby making the update process more reliable. Additionally, a consistently low Hungarian cost of pseudo-labels is crucial. Therefore, we introduce the use of a moving average to balance the current and all previous costs:

$$C_{\text{ema}}^{t} = \gamma C_{\text{box}}^{t} + (1 - \gamma) \sum C_{\text{box}}^{t-1},$$

where $C_{\text{box}}^{t} = \frac{1}{N_{t}} \sum_{n}^{N_{t}} C_{\text{box}}(\hat{b}_{n}; \tilde{b}_{\tilde{p}(n)}), \hat{b}_{n} \in \hat{Y}_{t}, \tilde{b}_{n} \in \tilde{Y}_{t},$ (12)

is the average Hungarian cost of all boxes in the current batch *t*. C_{ema}^t represents the moving average of the Hungarian cost, and γ denotes the decay rate. A threshold C_{stop} is further set for the moving average cost. When it falls below the threshold, the adaptation process is halted, the model thus transitions to the inference mode for all subsequent batches.

Mathod	Method Venue TTA		Waym	o →KITTI	nuScenes →KITTI		
Method			AP _{BEV} / AP _{3D}	Closed Gap	AP _{BEV} / AP _{3D}	Closed Gap	
No Adapt.	-	-	67.64 / 27.48	-	51.84 / 17.92	-	
SN	CVPR'20	×	78.96 / 59.20	+72.33% / +69.00%	40.03 / 21.23	+37.55% / +5.96%	
ST3D	CVPR'21	×	82.19 / 61.83	+92.97% / +74.72%	75.94 / 54.13	+76.63% / +65.21%	
Oracle	-	-	83.29 / 73.45	-	83.29 / 73.45	-	
Tent	ICLR'21	\checkmark	65.09 / 30.12	-16.29% / +5.74%	46.90 / 18.83	-15.71% / +1.64%	
CoTTA	CVPR'22	\checkmark	67.46 / 35.34	-1.15% / +17.10%	68.81 / 47.61	+53.96%/ +53.47%	
SAR	ICLR'23	\checkmark	65.81 / 30.39	-11.69% / +6.33%	61.34 / 35.74	+30.21% / +32.09%	
MemCLR	WACV'23	\checkmark	65.61 / 29.83	-12.97% / +5.11%	61.47 / 35.76	+30.62% / +32.13%	
DPO	-	\checkmark	75.81 / 55.74	+52.20% / +61.47%	73.27 / 54.38	+68.13%/+65.66%	

Table 1: Results of test-time adaption to 3D scenes under cross-dataset shift. We report AP_{BEV} / AP_{3D} at moderate difficulty. Oracle means fully supervised training on the target dataset. The best adaptation results are highlighted in bold.

4 Experiments

4.1 Experimental Setup

4.1.1 Datasets and TTA-3OD Tasks. Our experiments are carried out on three widely used LiDAR-based 3D object detection datasets: KITTI [14], Waymo [56], and nuScenes [2]. Additionally, the recently released KITTI-C dataset [28], which simulates real-world corruptions, is incorporated to pose the TTA-3OD challenge. Following prior works [6, 73, 74], we address cross-dataset test-time adaptation tasks (e.g., Waymo \rightarrow KITTI and nuScenes \rightarrow KITTI), involving adaptation across (i) object shifts (e.g., scale and point density variations), and (ii) environmental shifts (e.g., changes in deployment locations and LiDAR configurations). Furthermore, we evaluate adaptation performance against real-world corruptions (e.g., KITTI \rightarrow KITTI-C), including conditions such as fog, wet conditions (Wet.), snow, motion blur (Moti.), missing beams (Beam.), crosstalk (Cross.T), incomplete echoes (Inc.), and cross-sensor interference (Cross.S). Experiments also extend to the challenging scenarios of composite domain shifts (e.g., Waymo \rightarrow KITTI-C), where inconsistencies across datasets and corruptions coexist within the test 3D scenes.

4.1.2 **Implementation Details.** We leverage the OpenPCDet framework [57]. Experiments are conducted on a single NVIDIA RTX A6000 GPU with 48 GB of memory. We opt for a batch size of 8 and fix the hyperparameters $\rho = 1e - 4$, $\alpha = 0.08$, $\gamma = 0.5$, $\eta = 10^{-3}$. For evaluation purposes, we adhere to the official metrics of the KITTI benchmark, reporting the average precision for the car class in both 3D (*i.e.*, AP_{3D}) and bird's eye view (*i.e.*, AP_{BEV}) perspectives, calculated over 40 recall positions and applying a 0.7 IoU threshold. The closed gap [73] is calculated as: $\frac{AP_{method} - AP_{No Adapt.}}{AP_{Oracle} - AP_{No Adapt.}} \times 100\%$.

4.1.3 **Baseline Methods.** We integrate a voxel-based backbone (*i.e.*, SECOND) into our proposed method and evaluate it against a comprehensive array of baseline approaches:

- No Adapt.: directly inferring the test data with a model pretrained on the source domain, without any adaptation.
- **SN** [67]: weakly supervised domain adaptive 3D detection that adjusts source object sizes using target domain statistics.
- **ST3D** [73]: an unsupervised domain adaptation method for 3D detection, utilizing multi-epoch pseudo-labeling for self-training.
- **Tent** [63]: a fully TTA method that optimizes BatchNorm layers by minimizing the entropy of predictions.

- CoTTA [65]: a TTA strategy that leverages mean-teacher framework to provide supervisory signals through augmentations and employs random neuron restoration to retain source knowledge.
- **SAR** [46]: an advancement beyond Tent, employing sharpnessaware minimization for selected supervision.
- MemCLR [62]: TTA for *image-based object detection* using meanteacher to align the instance-level features by a memory module.
- Oracle: a *fully supervised* model trained on the test scenes.

4.2 Experimental Results

4.2.1 Cross-dataset Shifts. We conducted extensive experiments on two cross-dataset TTA-3OD tasks, evaluating AP_{BEV}, AP_{3D}, and closed gap, as presented in Table 1. Compared to direct inference (i.e. No Adapt.), our experiments revealed that existing TTA baselines might negatively impact adaptation in 3D object detection especially on AP_{BEV} for the Waymo \rightarrow KITTI task, indicating the importance of tailoring a TTA method specifically for 3D detection tasks. Additionally, compared to the most competitive baseline, CoTTA, DPO achieves significant improvements in AP_{3D}, with increases of 57.7% and 14.2% for the Waymo \rightarrow KITTI and nuScenes → KITTI tasks, respectively. Similarly, DPO significantly outperforms CoTTA in APBEV, demonstrating a considerable margin. Besides, DPO effectively reduces the closed gap, demonstrating a closure of about 61.47% and 65.66% for the Waymo \rightarrow KITTI and nuScenes \rightarrow KITTI tasks, correspondingly, in AP_{3D}. Moreover, it achieves up to 91% and 87.5% of the fully supervised Oracle's performance in APBEV for the respective tasks. Overall, our proposed DPO not only surpasses all TTA baselines but also delivers performances competitive with those of Unsupervised Domain Adaptation (UDA) and fully supervised learning, highlighting its effectiveness in bridging domain gaps in 3D object detection.

4.2.2 **Corruption Shifts.** We evaluated DPO's efficacy against corruption-induced shifts on KITTI \rightarrow KITTI-C with *heavy* severity of eight real-world corruption by AP_{3D} in *hard* difficulty scenarios. As indicated in **Table 2**, DPO outperforms all TTA baselines in terms of Mean AP_{3D}, exceeding the performance of the closest competitive baseline, Tent, by 1.2%. DPO consistently achieves top performance across most corruption types, demonstrating the enhanced robustness of DPO and its effectiveness in adapting 3D models to a wide array of corrupted environments.

Table 2: Results of KITTI \rightarrow KITTI-C on heavy corruptions.

	No Adapt.	Tent	CoTTA	SAR	MemCLR	DPO
Fog	68.23	68.73	68.49	68.14	68.23	68.72
Wet.	76.25	76.36	76.43	76.23	76.25	76.89
Snow	59.07	59.50	59.45	58.78	58.74	60.80
Moti.	38.21	38.15	38.62	38.12	37.57	38.71
Beam.	53.93	53.85	53.98	53.75	53.49	54.06
CrossT.	75.49	74.67	72.22	74.51	74.25	75.52
Inc.	25.68	26.44	27.35	26.42	27.47	27.16
CrossS.	41.08	41.17	40.80	40.63	40.90	42.09
Mean	54.74	54.86	54.67	54.57	54.61	55.49

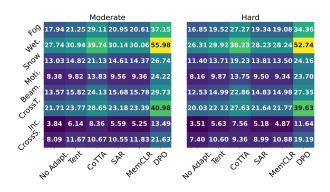
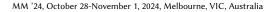


Figure 3: Results (AP_{3D}) of adapting across composite shifts (Waymo \rightarrow KITTI-C) at the heavy corruption level. Lighter shades indicate higher performance.

4.2.3 Composite Domain Shifts. To address the most challenging shift in 3D scenes, which merges both cross-dataset discrepancies and corruptions, we conducted experiments to adapt 3D detectors from Waymo to KITTI-C (heavy corruption). The outcomes are represented in Figure 3. Notably, the shades in the last column (DPO) are significantly lighter than those in all other columns (TTA baselines) at various difficulty levels (moderate and hard), indicating DPO's superior performance. In particular, the performance without any adaptation (column 1) significantly declines, illustrating the compounded challenges of composite shifts. For example, only 8.38% AP_{3D} is recorded for Motion Blur and 3.84% AP_{3D} for Incomplete Echoes at the moderate level. Conversely, against the most competitive baseline (column 3), our approach notably enhances adaptation performance for these challenging corruptions by 75.13% and 61.36%, respectively. Direct inference for Incomplete Echoes at hard difficulty yields only a 3.51% in AP_{3D}, whereas our method markedly increases this by more than 231.62%, achieving a 53.97% improvement over the highest baseline. In summary, existing TTA methods fall short in navigating significant domain shifts (i.e., composite domain shifts) in 3D scenes, while DPO could effectively tackle these challenges.

4.3 Parameter Sensitivity

4.3.1 **Sharpness Radius** ρ . To understand the impact of varying the sharpness radius ρ on AP_{3D} and AP_{BEV}, we conduct an analysis at the moderate difficulty level for the **nuScenes** \rightarrow **KITTI** task, keeping all other hyperparameters fixed. We explored a range of ρ values from 10⁻⁴ to 10⁻¹. The left part of **Figure 4** illustrates



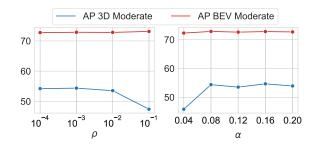


Figure 4: Sensitivity to radius ρ in SAM (left), and the pseudolabel threshold α (right) on nuScenes \rightarrow KITTI.

Table 3: Ablation study on the nuScenes \rightarrow KITTI task. AP_{BEV} (left) and AP_{3D} (right) (%) are reported for three levels of difficulty. The best results are highlighted in bold.

Pert. Θ_t	Pert. Z_t	Matcher	Easy	Moderate	Hard
-	-	-	76.51/58.78	62.68/43.64	59.93/39.87
\checkmark	-	-	82.14/56.36	70.86/47.18	68.91/44.62
\checkmark	\checkmark	-	80.42/60.50	72.42/49.28	70.77/46.20
\checkmark	-	\checkmark	81.08/62.88	73.09/49.60	71.86/47.19
\checkmark	\checkmark	\checkmark	83.11/66.19	73.27/54.38	72.21/52.66

that variations in ρ exhibit a minimal influence on AP_{BEV}, contrasting with AP_{3D}, which demonstrates significant performance variability when the perturbation radius is adjusted to 0.1. This discrepancy can be attributed to two primary factors. Firstly, an increase in perturbation radius adversely affects adaptation performance. Secondly, a larger perturbation radius results in the selection of a reduced number of pseudo-labeled 3D boxes for self-training due to the increased divergence in model predictions. However, when employing a perturbation radius within a smaller range (*e.g.*, 10^{-4} - 10^{-2}), the stability of AP_{3D} is notably enhanced.

4.3.2 **Pseudo-label Threshold** α . The pseudo-label threshold α shows a consistent pattern for AP_{BEV}, remaining stable across different values. However, a low threshold (*i.e.*, 0.04) causes a drop in AP_{3D} as too few pseudo-labeled 3D boxes are selected to update model weights. This emphasizes the need for an appropriate proportion of pseudo-labels for adaptation. For α values between 0.08 and 0.20, AP_{BEV} and AP_{3D} remain stable, with maximum fluctuations of 0.83 and 0.07, respectively. This stability highlights the robustness of the selected threshold.

4.4 Ablation Study

4.4.1 **Impact of Components.** To understand how individual components of DPO affect overall performance, we conduct an ablation study by incrementally adding each component to adaptation and evaluating performance on the nuScenes \rightarrow KITTI task. **Table 3** shows the impact of these components on the KITTI dataset at three difficulty levels, measured by AP score. Here, Pert. Θ_t represents weight space perturbation, Pert. Z_t denotes input perturbation, and Matcher refers to the Hungarian Matching mechanism for pseudo-label selection. Compared to the self-training baseline (row 1), adding weight space perturbation (row 2) significantly improves AP_{BEV} but reduces AP_{3D} (58.78 \rightarrow 56.36 at easy difficulty),

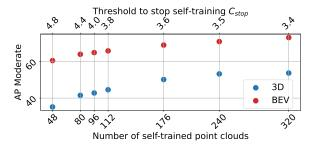


Figure 5: Performance trend and variation in the number of point clouds for weight updates across different earlystopping thresholds C_{stop} .

Table 4: DPO variations for model updating strategies.

	# of Params	Speed	AP _{BEV}	AP _{3D}
Full	12,182,565	0.33s / frame	75.81	55.74
BatchNorm	268,288	0.31s / frame	75.12	55.51

Table 5: DPO results of Waymo \rightarrow KITTI using PV-RCNN.

TTA Method	No Adapt.	Tent	CoTTA	SAR	Mem-CLR	Ours
AP _{BEV}	63.60	55.96	67.85	59.77	55.92	68.45
AP _{3D}	22.01	27.49	38.52	21.33	15.77	51.55

indicating limitations of SAM for the TTA-3OD task. Incorporating input perturbation (row 3) and using dual perturbation improves performance, increasing AP_{BEV} and AP_{3D} across all difficulty levels. The Hungarian matcher enhances pseudo-label selection with weight perturbation alone, as shown by the performance gains over weight perturbation alone (rows 2, 4). Using all proposed DPO components yields the highest performance for both AP_{BEV} and AP_{3D} across all difficulty levels.

4.4.2 **Impact of Early Hungarian Cutoff.** We examine the effectiveness of early Hungarian cutoff on the nuScenes \rightarrow Waymo task in **Figure 5**. When the Hungarian cost in Eqn. (12) falls below a specified threshold, *e.g.*, $C_{\text{stop}} = 4.8$, the model updates its weights using self-training on the first 48 test point clouds and then infers the remaining point clouds directly, skipping further self-training. The moving-average Hungarian cost converges rapidly during self-training. For instance, using the first 64 test samples reduces the cost from 4.8 to 3.8 and significantly improves performance (9.37 in AP_{3D}). In contrast, reducing the cost from 3.6 to 3.4 with 144 test samples only marginally improves performance (3.53 in AP_{3D}) due to error accumulation in pseudo-labels. These results underscore the value of the Hungarian cost-based early stopping mechanism, which leverages a small portion of test batches to enhance performance without excessive computational cost.

4.4.3 **Impact of Updating Strategies.** We explore updating only the BatchNorm (BN) vs. the full model for adaptation on Waymo \rightarrow KITTI. As shown in **Table 4**, updating BN (only 2% of the total parameters) results in a slight decrease of 0.41% in AP_{3D} and a slight increase in speed by 0.02s per frame. This demonstrates that our method remains effective even when only a small fraction of the parameters are updated.

Zhuoxiao Chen, Zixin Wang, Yadan Luo, Sen Wang, and Zi Huang

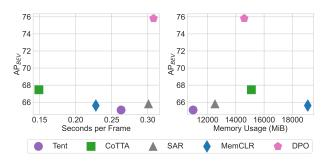


Figure 6: Efficiency analysis of Waymo \rightarrow KITTI task.

4.4.4 **Sensitivity to 3D Backbone Detector.** To validate the effectiveness of DPO, we assess the performance sensitivity when coupled with a two-stage, point- and voxel-based backbone detector: PVRCNN [52]. The results of TTA baselines and our approach from Waymo to KITTI are summarized in **Table 5**. Our observations indicate that changing the backbone has a significant impact on the performance of baseline TTA methods. Conversely, our proposed method not only exhibits stability but also achieves a remarkable performance enhancement (33.83% in AP_{3D}) over the leading baseline. Besides, DPO also achieves state-of-the-art AP_{BEV} performance compared to all baseline methods, emphasizing the consistent efficacy of our approach across different backbones.

4.5 Efficiency Analysis

To assess the efficiency of DPO, we conducted a comparative analysis for adaptation speed (*i.e.*, seconds per frame) and GPU memory usage, as illustrated in **Figure 6**. CoTTA is identified as the most efficient TTA baseline for 3D object detection, demonstrating rapid adaptation capabilities (under 0.15 seconds per frame). Conversely, other baselines, notably SAR, required significantly more adaptation time and yet underperformed, achieving AP_{BEV} of less than 66%. Despite a slightly longer processing time, DPO markedly surpassed all TTA baselines, showcasing its superior performance. In terms of GPU memory consumption, CoTTA reported moderate usage, whereas MemCLR exceeded 18,000 MiB but fell short in performance. The proposed DPO, in contrast, not only required less GPU memory than both MemCLR and CoTTA but also achieved dominating adaptation performance, highlighting the efficiency and effectiveness of our method.

5 Conclusion

In this work, we present a novel framework for Test-Time Adaptation in 3D Object Detection (TTA-3OD) aimed at adapting detectors to new unlabeled scenes with a single pass. Our approach incorporates worst-case perturbations at both model and input levels to enhance robustness and generalization, thereby enabling 3D detectors to stably adapt to any test scenes with corruptions. We employ reliable Hungarian matching for trustworthy pseudo-label selection, with an early cutoff to avoid computation burden and error accumulation. Beyond point- and voxel-representation-based 3D detectors used in this paper, our future work will further validate multimodal detectors with different input modalities, such as BEVfusion [36] to verify shifts across modalities.

MM '24, October 28-November 1, 2024, Melbourne, VIC, Australia

Acknowledgments

This research is partially supported by the Australian Research Council (DE240100105, DP240101814, DP230101196, DP230101753).

References

- Maksym Andriushchenko and Nicolas Flammarion. 2022. Towards Understanding Sharpness-Aware Minimization. In Proc. International Conference on Machine Learning (ICML). 639–668.
- [2] Holger Caesar, Varun Bankiti, Alex H. Lang, Sourabh Vora, Venice Erin Liong, Qiang Xu, Anush Krishnan, Yu Pan, Giancarlo Baldan, and Oscar Beijbom. 2020. nuScenes: A Multimodal Dataset for Autonomous Driving. In Proc. IEEE Conference on Computer Vision and Pattern Recognition (CVPR). 11618–11628.
- [3] Nicolas Carion, Francisco Massa, Gabriel Synnaeve, Nicolas Usunier, Alexander Kirillov, and Sergey Zagoruyko. 2020. End-to-End Object Detection with Transformers. In Proc. European Conference on Computer Vision (ECCV) (Lecture Notes in Computer Science, Vol. 12346). 213–229.
- [4] Dian Chen, Dequan Wang, Trevor Darrell, and Sayna Ebrahimi. 2022. Contrastive test-time adaptation. In Proc. IEEE Conference on Computer Vision and Pattern Recognition (CVPR). 295–305.
- [5] Zhuoxiao Chen, Yadan Luo, and Mahsa Baktashmotlagh. 2021. Conditional Extreme Value Theory for Open Set Video Domain Adaptation. In Proc. ACM International Conference on Multimedia Asia (MMAsia). 20:1–20:8.
- [6] Zhuoxiao Chen, Yadan Luo, Zheng Wang, Mahsa Baktashmotlagh, and Zi Huang. 2023. Revisiting Domain-Adaptive 3D Object Detection by Reliable, Diverse and Class-balanced Pseudo-Labeling. In Proc. International Conference on Computer Vision (ICCV). 3691–3703.
- [7] Zhuoxiao Chen, Junjie Meng, Mahsa Baktashmotlagh, Zi Huang, and Yadan Luo. 2024. MOS: Model Synergy for Test-Time Adaptation on LiDAR-Based 3D Object Detection. *CoRR* abs/2406.14878 (2024).
- [8] Zhuoxiao Chen, Yiyun Zhang, Yadan Luo, Zijian Wang, Jinjiang Zhong, and Anthony Southon. 2021. RoadAtlas: Intelligent Platform for Automated Road Defect Detection and Asset Management. In Proc. ACM International Conference on Multimedia Asia (MMAsia). ACM.
- [9] Robert DeBortoli, Fuxin Li, Ashish Kapoor, and Geoffrey A. Hollinger. 2021. Adversarial Training on Point Clouds for Sim-to-Real 3D Object Detection. *IEEE Robotics and Automation Letters* 6, 4 (2021), 6662–6669.
- [10] Boyang Deng, Charles R. Qi, Mahyar Najibi, Thomas A. Funkhouser, Yin Zhou, and Dragomir Anguelov. 2021. Revisiting 3D Object Detection From an Egocentric Perspective. In Proc. Annual Conference on Neural Information Processing (NeurIPS). 26066–26079.
- [11] Yinpeng Dong, Caixin Kang, Jinlai Zhang, Zijian Zhu, Yikai Wang, Xiao Yang, Hang Su, Xingxing Wei, and Jun Zhu. 2023. Benchmarking Robustness of 3D Object Detection to Common Corruptions in Autonomous Driving. In Proc. IEEE Conference on Computer Vision and Pattern Recognition (CVPR). 1022–1032.
- [12] Jiawei Du, Hanshu Yan, Jiashi Feng, Joey Tianyi Zhou, Liangli Zhen, Rick Siow Mong Goh, and Vincent Y. F. Tan. 2022. Efficient Sharpness-aware Minimization for Improved Training of Neural Networks. In *The Tenth International Conference on Learning Representations, ICLR 2022, Virtual Event, April 25-29,* 2022.
- [13] Pierre Foret, Ariel Kleiner, Hossein Mobahi, and Behnam Neyshabur. 2021. Sharpness-aware Minimization for Efficiently Improving Generalization. In 9th International Conference on Learning Representations, ICLR 2021, Virtual Event, Austria, May 3-7, 2021. OpenReview.net.
- [14] Andreas Geiger, Philip Lenz, and Raquel Urtasun. 2012. Are we ready for autonomous driving? The KITTI vision benchmark suite. In Proc. IEEE Conference on Computer Vision and Pattern Recognition (CVPR). 3354–3361.
- [15] Saeed Ghadimi and Guanghui Lan. 2013. Stochastic First- and Zeroth-Order Methods for Nonconvex Stochastic Programming. *SIAM Journal on Optimization* 23, 4 (2013), 2341–2368.
- [16] Taesik Gong, Jongheon Jeong, Taewon Kim, Yewon Kim, Jinwoo Shin, and Sung-Ju Lee. 2022. NOTE: Robust continual test-time adaptation against temporal correlation. In Proc. Annual Conference on Neural Information Processing (NeurIPS). 27253–27266.
- [17] Taesik Gong, Yewon Kim, Taeckyung Lee, Sorn Chottananurak, and Sung-Ju Lee. 2024. SoTTA: Robust Test-Time Adaptation on Noisy Data Streams. In Proc. Annual Conference on Neural Information Processing (NeurIPS).
- [18] Sachin Goyal, Mingjie Sun, Aditi Raghunathan, and J Zico Kolter. 2022. Test time adaptation via conjugate pseudo-labels. In Proc. Annual Conference on Neural Information Processing (NeurIPS). 6204–6218.
- [19] Qiqi Gu, Qianyu Zhou, Minghao Xu, Zhengyang Feng, Guangliang Cheng, Xuequan Lu, Jianping Shi, and Lizhuang Ma. 2021. PIT: Position-Invariant Transform for Cross-FoV Domain Adaptation. In Proc. International Conference on Computer Vision (ICCV), 8741–8750.
- [20] Martin Hahner, Christos Sakaridis, Mario Bijelic, Felix Heide, Fisher Yu, Dengxin Dai, and Luc Van Gool. 2022. LiDAR Snowfall Simulation for Robust 3D Object

Detection. In Proc. IEEE Conference on Computer Vision and Pattern Recognition (CVPR). 16343–16353.

- [21] Deepti Hegde, Velat Kilic, Vishwanath Sindagi, A Brinton Cooper, Mark Foster, and Vishal M Patel. 2023. Source-free Unsupervised Domain Adaptation for 3D Object Detection in Adverse Weather. In Proc. International Conference on Robotics and Automation (ICRA).
- [22] Junyuan Hong, Lingjuan Lyu, Jiayu Zhou, and Michael Spranger. 2023. Mecta: Memory-economic continual test-time model adaptation. In Proc. International Conference on Learning Representations (ICLR).
- [23] Chengjie Huang, Vahdat Abdelzad, Sean Sedwards, and Krzysztof Czarnecki. 2024. SOAP: Cross-Sensor Domain Adaptation for 3D Object Detection Using Stationary Object Aggregation Pseudo-Labelling. In Proc. Winter Conference on Applications of Computer Vision (WACV).
- [24] Yiding Jiang, Behnam Neyshabur, Hossein Mobahi, Dilip Krishnan, and Samy Bengio. 2020. Fantastic Generalization Measures and Where to Find Them. In Proc. International Conference on Learning Representations (ICLR).
- [25] Bo Ju, Zhikang Zou, Xiaoqing Ye, Minyue Jiang, Xiao Tan, Errui Ding, and Jingdong Wang. 2022. Paint and Distill: Boosting 3D Object Detection with Semantic Passing Network. In Proc. ACM International Conference on Multimedia (MM). 5639–5648.
- [26] Sanghun Jung, Jungsoo Lee, Nanhee Kim, Amirreza Shaban, Byron Boots, and Jaegul Choo. 2023. Cafa: Class-aware feature alignment for test-time adaptation. In Proc. International Conference on Computer Vision (ICCV). 19060–19071.
- [27] Nitish Shirish Keskar, Dheevatsa Mudigere, Jorge Nocedal, Mikhail Smelyanskiy, and Ping Tak Peter Tang. 2017. On Large-Batch Training for Deep Learning: Generalization Gap and Sharp Minima. In Proc. International Conference on Learning Representations (ICLR).
- [28] Lingdong Kong, Youquan Liu, Xin Li, Runnan Chen, Wenwei Zhang, Jiawei Ren, Liang Pan, Kai Chen, and Ziwei Liu. 2023. Robo3D: Towards Robust and Reliable 3D Perception against Corruptions. In Proc. International Conference on Computer Vision (ICCV). 19937–19949.
- [29] Jungmin Kwon, Jeongseop Kim, Hyunseo Park, and In Kwon Choi. 2021. ASAM: Adaptive Sharpness-Aware Minimization for Scale-Invariant Learning of Deep Neural Networks. In Proceedings of the 38th International Conference on Machine Learning, ICML 2021, 18-24 July 2021, Virtual Event (Proceedings of Machine Learning Research, Vol. 139). PMLR, 5905–5914.
- [30] Alexander Lehner, Stefano Gasperini, Alvaro Marcos-Ramiro, Michael Schmidt, Mohammad-Ali Nikouei Mahani, Nassir Navab, Benjamin Busam, and Federico Tombari. 2022. 3D-VField: Adversarial Augmentation of Point Clouds for Domain Generalization in 3D Object Detection. In Proc. IEEE Conference on Computer Vision and Pattern Recognition (CVPR). 17274–17283.
- [31] Jiale Li, Hang Dai, Ling Shao, and Yong Ding. 2021. From Voxel to Point: IoUguided 3D Object Detection for Point Cloud with Voxel-to-Point Decoder. In Proc. ACM International Conference on Multimedia (MM). 4622–4631.
- [32] Ziyu Li, Jingming Guo, Tongtong Cao, Bingbing Liu, and Wankou Yang. 2023. GPA-3D: Geometry-aware Prototype Alignment for Unsupervised Domain Adaptive 3D Object Detection from Point Clouds. In Proc. International Conference on Computer Vision (ICCV). 6371–6380.
- [33] Ziyu Li, Yuncong Yao, Zhibin Quan, Lei Qi, Zhenhua Feng, and Wankou Yang. 2023. Adaptation Via Proxy: Building Instance-Aware Proxy for Unsupervised Domain Adaptive 3D Object Detection. *IEEE Transactions on Intelligent Vehicles* (2023).
- [34] Jian Liang, Ran He, and Tieniu Tan. 2023. A Comprehensive Survey on Test-Time Adaptation under Distribution Shifts. CoRR abs/2303.15361 (2023).
- [35] Yong Liu, Siqi Mai, Xiangning Chen, Cho-Jui Hsieh, and Yang You. 2022. Towards Efficient and Scalable Sharpness-Aware Minimization. In IEEE/CVF Conference on Computer Vision and Pattern Recognition, CVPR 2022, New Orleans, LA, USA, June 18-24, 2022. IEEE, 12350–12360.
- [36] Zhijian Liu, Haotian Tang, Alexander Amini, Xinyu Yang, Huizi Mao, Daniela L. Rus, and Song Han. 2023. BEVFusion: Multi-Task Multi-Sensor Fusion with Unified Bird's-Eye View Representation. In Proc. International Conference on Robotics and Automation (ICRA). 2774–2781.
- [37] Yadan Luo, Zhuoxiao Chen, Zhen Fang, Zheng Zhang, Mahsa Baktashmotlagh, and Zi Huang. 2023. Kecor: Kernel Coding Rate Maximization for Active 3D Object Detection. In Proc. International Conference on Computer Vision (ICCV). 18233–18244.
- [38] Yadan Luo, Zhuoxiao Chen, Zijian Wang, Xin Yu, Zi Huang, and Mahsa Baktashmotlagh. 2023. Exploring Active 3D Object Detection from a Generalization Perspective. In Proc. International Conference on Learning Representations (ICLR).
- [39] Yadan Luo, Zijian Wang, Zhuoxiao Chen, Zi Huang, and Mahsa Baktashmotlagh. 2023. Source-Free Progressive Graph Learning for Open-Set Domain Adaptation. IEEE Transactions on Pattern Analysis and Machine Intelligence 45, 9 (2023), 11240– 11255.
- [40] Zhipeng Luo, Zhongang Cai, Changqing Zhou, Gongjie Zhang, Haiyu Zhao, Shuai Yi, Shijian Lu, Hongsheng Li, Shanghang Zhang, and Ziwei Liu. 2021. Unsupervised Domain Adaptive 3D Detection with Multi-Level Consistency. In Proc. International Conference on Computer Vision (ICCV). 8846–8855.

MM '24, October 28-November 1, 2024, Melbourne, VIC, Australia

Zhuoxiao Chen, Zixin Wang, Yadan Luo, Sen Wang, and Zi Huang

- [41] Muhammad Jehanzeb Mirza, Jakub Micorek, Horst Possegger, and Horst Bischof. 2022. The Norm Must Go On: Dynamic Unsupervised Domain Adaptation by Normalization. In Proc. IEEE Conference on Computer Vision and Pattern Recognition (CVPR). IEEE, 14745–14755.
- [42] Hector A. Montes, Justin Le Louedec, Grzegorz Cielniak, and Tom Duckett. 2020. Real-time detection of broccoli crops in 3D point clouds for autonomous robotic harvesting. In Proc. International Conference on Intelligent Robots and Systems (IROS). 10483–10488.
- [43] A. Tuan Nguyen, Thanh Nguyen-Tang, Ser-Nam Lim, and Philip H.S. Torr. 2023. TIPI: Test Time Adaptation With Transformation Invariance. In Proc. IEEE Conference on Computer Vision and Pattern Recognition (CVPR). 24162–24171.
- [44] Fahim Faisal Niloy, Sk Miraj Ahmed, Dripta S. Raychaudhuri, Samet Oymak, and Amit K. Roy-Chowdhury. 2024. Effective Restoration of Source Knowledge in Continual Test Time Adaptation. In Proc. Winter Conference on Applications of Computer Vision (WACV). 2091–2100.
- [45] Shuaicheng Niu, Jiaxiang Wu, Yifan Zhang, Yaofo Chen, Shijian Zheng, Peilin Zhao, and Mingkui Tan. 2022. Efficient Test-Time Model Adaptation without Forgetting. In Proc. International Conference on Machine Learning (ICML). 16888– 16905.
- [46] Shuaicheng Niu, Jiaxiang Wu, Yifan Zhang, Zhiquan Wen, Yaofo Chen, Peilin Zhao, and Mingkui Tan. 2023. Towards Stable Test-time Adaptation in Dynamic Wild World. In Proc. International Conference on Learning Representations (ICLR).
- [47] Xidong Peng, Xinge Zhu, and Yuexin Ma. 2023. CL3D: Unsupervised Domain Adaptation for Cross-LiDAR 3D Detection. In Proc. Conference on Artificial Intelligence (AAAI). 2047–2055.
- [48] Rui Qian, Xin Lai, and Xirong Li. 2022. 3D Object Detection for Autonomous Driving: A Survey. Pattern Recognition 130 (2022), 108796.
- [49] Christoph B Rist, Markus Enzweiler, and Dariu M Gavrila. 2019. Cross-sensor deep domain adaptation for LiDAR detection and segmentation. In Proc. Intelligent Vehicles Symposium, (IV). 1535–1542.
- [50] Khaled Saleh, Ahmed Abobakr, Mohammed Hassan Attia, Julie Iskander, Darius Nahavandi, Mohammed Hossny, and Saeid Nahavandi. 2019. Domain Adaptation for Vehicle Detection from Bird's Eye View LiDAR Point Cloud Data. In Proc. International Conference on Computer Vision (ICCV). 3235–3242.
- [51] Cristiano Saltori, Stéphane Lathuilière, Nicu Sebe, Elisa Ricci, and Fabio Galasso. 2020. SF-UDA^{3D}: Source-Free Unsupervised Domain Adaptation for LiDAR-Based 3D Object Detection. In Proc. International Conference on 3D Vision (3DV). 771–780.
- [52] Shaoshuai Shi, Chaoxu Guo, Li Jiang, Zhe Wang, Jianping Shi, Xiaogang Wang, and Hongsheng Li. 2020. PV-RCNN: Point-Voxel Feature Set Abstraction for 3D Object Detection. In Proc. IEEE Conference on Computer Vision and Pattern Recognition (CVPR). 10526–10535.
- [53] Junha Song, Jungsoo Lee, In So Kweon, and Sungha Choi. 2023. EcoTTA: Memory-Efficient Continual Test-time Adaptation via Self-distilled Regularization. In Proc. IEEE Conference on Computer Vision and Pattern Recognition (CVPR). 11920–11929.
- [54] Russell Stewart, Mykhaylo Andriluka, and Andrew Y Ng. 2016. End-to-end people detection in crowded scenes. In Proc. IEEE Conference on Computer Vision and Pattern Recognition (CVPR). 2325-2333.
- [55] Jiachen Sun, Mark Ibrahim, Melissa Hall, Ivan Evtimov, Z. Morley Mao, Cristian Canton-Ferrer, and Caner Hazirbas. 2023. VPA: Fully Test-Time Visual Prompt Adaptation. In Proc. ACM International Conference on Multimedia (MM). 5796– 5806.
- [56] Pei Sun et al. 2020. Scalability in Perception for Autonomous Driving: Waymo Open Dataset. In Proc. IEEE Conference on Computer Vision and Pattern Recognition (CVPR). 2443–2451.
- [57] OpenPCDet Development Team. 2020. OpenPCDet: An Open-source Toolbox for 3D Object Detection from Point Clouds. https://github.com/open-mmlab/ OpenPCDet.
- [58] Devavrat Tomar, Guillaume Vray, Behzad Bozorgtabar, and Jean-Philippe Thiran. 2023. TeSLA: Test-Time Self-Learning With Automatic Adversarial Augmentation. In Proc. IEEE Conference on Computer Vision and Pattern Recognition (CVPR). 20341–20350.
- [59] Devavrat Tomar, Guillaume Vray, Behzad Bozorgtabar, and Jean-Philippe Thiran. 2023. TeSLA: Test-Time Self-Learning With Automatic Adversarial Augmentation. In Proc. IEEE Conference on Computer Vision and Pattern Recognition (CVPR). 20341–20350.
- [60] Darren Tsai, Julie Stephany Berrio, Mao Shan, Eduardo Nebot, and Stewart Worrall. 2023. MS3D++: Ensemble of Experts for Multi-Source Unsupervised Domain Adaption in 3D Object Detection. *CoRR* abs/2308.05988 (2023).
- [61] Darren Tsai, Julie Stephany Berrio, Mao Shan, Eduardo M. Nebot, and Stewart Worrall. 2023. Viewer-Centred Surface Completion for Unsupervised Domain Adaptation in 3D Object Detection. In Proc. International Conference on Robotics and Automation (ICRA). 9346–9353.
- [62] Vibashan VS, Poojan Oza, and Vishal M. Patel. 2023. Towards Online Domain Adaptive Object Detection. In Proc. Winter Conference on Applications of Computer Vision (WACV). 478–488.
- Vision (WACV). 478–488.
 [63] Dequan Wang, Evan Shelhamer, Shaoteng Liu, Bruno A. Olshausen, and Trevor Darrell. 2021. Tent: Fully Test-Time Adaptation by Entropy Minimization. In

Proc. International Conference on Learning Representations (ICLR).

- [64] Junyin Wang, Chenghu Du, Hui Li, and Shengwu Xiong. 2023. DLFusion: Painting-Depth Augmenting-LiDAR for Multimodal Fusion 3D Object Detection. In Proc. ACM International Conference on Multimedia (MM). 3765–3776.
- [65] Qin Wang, Olga Fink, Luc Van Gool, and Dengxin Dai. 2022. Continual Test-Time Domain Adaptation. In Proc. IEEE Conference on Computer Vision and Pattern Recognition (CVPR). 7191–7201.
- [66] Shuai Wang, Daoan Zhang, Zipei Yan, Jianguo Zhang, and Rui Li. 2023. Feature Alignment and Uniformity for Test Time Adaptation. In Proc. IEEE Conference on Computer Vision and Pattern Recognition (CVPR). 20050–20060.
- [67] Yan Wang, Xiangyu Chen, Yurong You, Li Erran Li, Bharath Hariharan, Mark E. Campbell, Kilian Q. Weinberger, and Wei-Lun Chao. 2020. Train in Germany, Test in the USA: Making 3D Object Detectors Generalize. In Proc. IEEE Conference on Computer Vision and Pattern Recognition (CVPR). 11710–11720.
- [68] Zixin Wang, Yadan Luo, Zhi Chen, Sen Wang, and Zi Huang. 2023. Cal-SFDA: Source-Free Domain-adaptive Semantic Segmentation with Differentiable Expected Calibration Error. In Proceedings of the 31st ACM International Conference on Multimedia, MM 2023, Ottawa, ON, Canada, 29 October 2023- 3 November 2023. ACM, 1167–1178.
- [69] Zixin Wang, Yadan Luo, Peng-Fei Zhang, Sen Wang, and Zi Huang. 2022. Discovering Domain Disentanglement for Generalized Multi-Source Domain Adaptation. In Proc. International Conference on Multimedia and Expo (ICME). 1–6.
- [70] Zixin Wang, Yadan Luo, Liang Zheng, Zhuoxiao Chen, Sen Wang, and Zi Huang. 2023. In search of lost online test-time adaptation: A survey. *CoRR* abs/2310.20199 (2023).
- [71] Yi Wei, Zibu Wei, Yongming Rao, Jiaxin Li, Jie Zhou, and Jiwen Lu. 2022. LiDAR Distillation: Bridging the Beam-Induced Domain Gap for 3D Object Detection. In Proc. European Conference on Computer Vision (ECCV), Vol. 13699. 179–195.
- [72] Qiangeng Xu, Yin Zhou, Weiyue Wang, Charles R. Qi, and Dragomir Anguelov. 2021. SPG: Unsupervised Domain Adaptation for 3D Object Detection via Semantic Point Generation. In Proc. International Conference on Computer Vision (ICCV). 15426–15436.
- [73] Jihan Yang, Shaoshuai Shi, Zhe Wang, Hongsheng Li, and Xiaojuan Qi. 2021. ST3D: Self-Training for Unsupervised Domain Adaptation on 3D Object Detection. In Proc. IEEE Conference on Computer Vision and Pattern Recognition (CVPR). 10368– 10378.
- [74] Jihan Yang, Shaoshuai Shi, Zhe Wang, Hongsheng Li, and Xiaojuan Qi. 2022. ST3D++: denoised self-training for unsupervised domain adaptation on 3D object detection. *IEEE Transactions on Pattern Analysis and Machine Intelligence* (2022).
- [75] Yurong You, Carlos Andres Diaz-Ruiz, Yan Wang, Wei-Lun Chao, Bharath Hariharan, Mark E. Campbell, and Kilian Q. Weinberger. 2022. Exploiting Playbacks in Unsupervised Domain Adaptation for 3D Object Detection in Self-Driving Cars. In Proc. International Conference on Robotics and Automation (ICRA). 5070–5077.
- [76] Zhiqi Yu, Jingjing Li, Zhekai Du, Fengling Li, Lei Zhu, and Yang Yang. 2023. Noise-Robust Continual Test-Time Domain Adaptation. In Proc. ACM International Conference on Multimedia (MM). 2654–2662.
- [77] Longhui Yuan, Binhui Xie, and Shuang Li. 2023. Robust Test-Time Adaptation in Dynamic Scenarios. In Proc. IEEE Conference on Computer Vision and Pattern Recognition (CVPR). 15922–15932.
- [78] Longbin Zeng, Jiayi Han, Liang Du, and Weiyang Ding. 2024. Rethinking precision of pseudo label: Test-time adaptation via complementary learning. *Pattern Recognition Letters* 177 (2024), 96–102.
- [79] Yihan Zeng, Chunwei Wang, Yunbo Wang, Hang Xu, Chaoqiang Ye, Zhen Yang, and Chao Ma. 2021. Learning Transferable Features for Point Cloud Detection via 3D Contrastive Co-training. In Proc. Annual Conference on Neural Information Processing (NeurIPS). 21493–21504.
- [80] Marvin Zhang, Sergey Levine, and Chelsea Finn. 2022. MEMO: Test Time Robustness via Adaptation and Augmentation. In Proc. Annual Conference on Neural Information Processing (NeurIPS).
- [81] Weichen Zhang, Wen Li, and Dong Xu. 2021. SRDAN: Scale-Aware and Range-Aware Domain Adaptation Network for Cross-Dataset 3D Object Detection. In Proc. IEEE Conference on Computer Vision and Pattern Recognition (CVPR). 6769– 6779.
- [82] Xingxuan Zhang, Renzhe Xu, Han Yu, Hao Zou, and Peng Cui. 2023. Gradient Norm Aware Minimization Seeks First-Order Flatness and Improves Generalization. In IEEE/CVF Conference on Computer Vision and Pattern Recognition, CVPR 2023, Vancouver, BC, Canada, June 17-24, 2023. IEEE, 20247–20257.
- [83] Bowen Zhao, Chen Chen, and Shu-Tao Xia. 2023. DELTA: degradation-free fully test-time adaptation. In Proc. International Conference on Learning Representations (ICLR).
- [84] Zhengxue Zhou, Leihui Li, Alexander Fürsterling, Hjalte Joshua Durocher, Jesper Mouridsen, and Xuping Zhang. 2022. Learning-based object detection and localization for a mobile robot manipulator in SME production. *Robotics and Computer-Integrated Manufacturing* 73 (2022), 102229.
- [85] Juntang Zhuang, Boqing Gong, Liangzhe Yuan, Yin Cui, Hartwig Adam, Nicha C. Dvornek, Sekhar Tatikonda, James S. Duncan, and Ting Liu. 2022. Surrogate Gap Minimization Improves Sharpness-Aware Training. In International Conference on Learning Representations (ICLR).

Supplementary Materials

This supplementary material provides additional descriptions of the proposed DPO, including empirical results and implementation details. Visual aids are also included to enhance understanding of the method. Furthermore, the attached code is available for reference.

- Sect. A: Additional experimental results.
- Sect. B: More implementation details.
- Sect. C: Quantitative study on Waymo \rightarrow KITTI-C task.

A Additional Experimental Results

We adhere to a classical LiDAR-based 3D object detection evaluation, focusing on the car class in the main paper. In addition to this, we also explore the effectiveness of the proposed DPO on two other classes: pedestrians and cyclists. We evaluate TTA baselines and DPO across all difficulty levels for the most challenging transfer task, i.e., composite domain shift, in terms of AP_{3D}. Detailed explanations are provided below.

A.1 Pedestrian Class

We evaluate the effectiveness of DPO for the pedestrian class across all difficulty levels, as shown in Table 6. Notably, our proposed method achieves state-of-the-art performance in terms of mean AP_{3D}, showcasing its effectiveness. When examining specific corruption types, DPO also demonstrates competitive performance. Specifically, for the crosstalk (CrossT.) corruption, DPO improves the AP_{3D} from 40.71% to 42.06%, compared with the strongest baseline SAR, at the hard level. Moreover, our method achieves a 4.1% improvement at the moderate level for the same corruption type. However, there are two exceptions: Beam missing (Beam.) and cross sensor (CrossS.), where a significant number of object points are dropped when generating the corruption, leading to a performance decline for all pseudo-label-based adaptation methods [28], including both CoTTA and DPO. Despite these challenges, our method still manages to handle most corruptions effectively, maintaining a leading mean AP_{3D}.

A.2 Cyclist Class

A similar performance trend is observed in the cyclist class. Our method outperforms the baseline methods at every difficulty level, except for the cross-sensor corruption. Specifically, in terms of mean AP_{3D} , DPO achieves 7.28%, 5.09%, and 5.71% for the easy, moderate, and hard difficulty levels, respectively. Notably, for the snow corruption, our method leads to the greatest improvement over the baseline, increasing from 52.91% to 58.02% AP_{3D} at the easy level. Similarly, a performance increase from 29.34% to 32.05% is achieved at the hard level when facing motion blur (Moti.). For reasons similar to those discussed in Sect. A.1, DPO underperforms for cross-sensor (CrossS.) corruption, potentially due to failure of the pseudo-labeling strategy when encountering cyclists with too few points. However, our method represents the best trade-off solution, as it offers the highest mean AP_{3D} .

B More Implementation Details

B.1 Datasets

B.1.1 **Waymo**. The Waymo open dataset [56] is a large 3D detection dataset for autonomous driving. It contains 798 training sequences with 158,361 LiDAR samples and 202 validation sequences

with 40,077 LiDAR samples. The point clouds feature 64 lanes of LiDAR, corresponding to 180,000 points every 0.1 seconds. In DPO, we train the source model on the Waymo training set.

B.1.2 **nuScenes**. The nuScenes dataset [2] consists of 1,000 driving sequences, divided into 700 for training, 150 for validation, and 150 for testing. Each sequence is approximately 20 seconds long, with a LiDAR frequency of 20 FPS. The dataset provides calibrated vehicle pose information for each LiDAR frame while offering box annotations every ten frames (0.5s). nuScenes uses a 32-lane LiDAR, which generates approximately 30,000 points per frame. In total, there are 28,000 annotated frames for training, 6,000 for validation, and 6,000 for testing. We employ its training set for pre-training the source model for all baselines and the proposed DPO.

B.1.3 **KITTI**. The KITTI Dataset [14] is widely recognized as a crucial resource for 3D object detection in autonomous driving. The training point clouds are divided into a training split of 3,712 samples and a validation split of 3,769 samples. The dataset categorizes detection difficulty into three levels, defined by criteria of visibility, occlusion, and truncation. The category '**Easy**' denotes scenarios with no occlusion and a truncation limit of 15%. '**Moderate**' applies to conditions with partial occlusion and truncation not exceeding 30%. '**Hard**' encompasses situations with severe occlusion and a truncation threshold of 50%. For evaluating the predicted boxes in 3D object detection, KITTI requires a minimum 3D bounding box overlap of 70% for cars and 50% for pedestrians and cyclists. In this study, where KITTI serves as the target domain, we evaluate all models using the validation split.

B.1.4 KITTI-C. The robustness of 3D perception systems against natural corruptions, which arise due to environmental and sensorrelated anomalies, is crucial for safety-critical applications. While existing large-scale 3D perception datasets are often meticulously curated to exclude such anomalies, this does not accurately represent the operational reliability of perception models. KITTI-C [28] is the first comprehensive benchmark designed to assess the robustness of 3D detectors in scenarios involving out-of-distribution natural corruptions encountered in real-world environments. It specifically investigates three major sources of corruption likely to impact real-world deployments: 1) severe weather conditions such as fog, rain (Wet.), and snow, which affect laser pulse dynamics through back-scattering, attenuation, and reflection; 2) external disturbances including bumpy surfaces, dust, and insects, which can cause motion blur (Moti.) and missing LiDAR beams (Beam.); and 3) internal sensor failures like incomplete echo (Inc.) or misidentification of dark-colored objects and sensor crosstalk (Cross.T), which may compromise 3D perception accuracy. Additionally, understanding cross-sensor discrepancies is essential to mitigate risks associated with sudden failures due to changes in sensor configurations (Cross.S).

B.2 Additional Implementation Details

Tent and SAR [46, 63] utilize entropy minimization to optimize the batchnorm layers during test time. Therefore, we calculate the entropy loss by summing the classification logits for all proposals at

Table 6: TTA-3OD results (easy/moderate/hard AP_{3D}) of pedestrian class under the composite domain shift (Waymo \rightarrow KITTI-C)
at heavy corruption level.

	No Adaptation	Tent	CoTTA	SAR	MemCLR	DPO
Fog	30.48/26.15/23.61	31.22/26.68/23.99	31.29/26.69/24.05	30.68/25.94/23.70	30.51/26.02/23.77	33.25/27.83/25.23
Wet.	49.10/44.44/41.74	49.13/44.58/41.85	49.14/45.01/42.23	49.18/44.59/41.97	49.09/44.55/41.81	50.31/45.27/42.31
Snow	47.22/42.26/39.19	47.55/42.79/39.44	46.30/41.62/38.11	47.42/42.85/39.54	47.68/42.78/39.45	48.06/43.61/40.11
Moti.	27.18/25.02/23.29	27.47/25.25/23.43	27.28/25.43/23.41	27.34/25.15/23.31	27.44/25.19/23.36	27.48/25.57/23.60
Beam.	32.47/27.89/25.27	34.50/30.55/28.18	32.22/27.41/25.13	34.83/30.74/28.54	34.53/30.30/28.16	34.29/30.42/28.13
CrossT.	47.42/43.08/40.37	47.66/43.37/40.51	47.76/43.29/40.39	48.13/43.65/40.71	47.87/43.58/40.48	50.38/45.43/42.06
Inc.	49.28/44.79/42.21	49.18/44.80/42.11	49.36/45.39/42.77	49.22/44.70/42.24	49.01/44.76/42.11	50.83/46.06/43.02
CrossS.	22.46/18.40/16.08	27.70/22.82/20.30	22.11/17.88/15.98	27.99 /23.20/21.36	27.23/ 23.70/21.63	25.32/20.93/18.99
Mean	38.20/34.00/31.47	39.30/35.11/32.48	38.18/34.09/31.52	39.35/35.10/32.67	39.17/35.11/32.60	39.99/35.64/32.93
	No Adaptation	Tent	CoTTA	SAR	MemCLR	DPO
Fog	21.15/17.91/16.66	23.62/19.21/18.33	22.60/18.74/17.57	23.49/19.02/18.10	23.43/19.01/17.86	23.83/19.61/18.64
Wet.	60.36/49.61/47.20	59.72/48.57/45.96	61.36/49.27/47.04	57.43/46.48/43.96	57.76/46.34/44.79	62.64/50.78/48.50
Snow	48.87/40.37/37.96	52.81/42.25/40.11	52.91/41.55/39.09	52.09/41.89/39.26	52.24/41.71/39.28	58.02/44.09/42.18
Moti.	34.62/29.25/27.33	36.79/29.04/27.31	40.37/31.18/29.34	37.53/29.78/28.12	38.19/29.75/28.19	44.03/34.23/32.05
Beam.	32.48/22.42/21.26	36.08/25.03/23.85	30.89/21.37/20.42	37.16/26.21/24.74	36.34/25.35/24.32	38.65/26.78/25.45
	1	1		58.66/49.16/46.61	58.68/48.87/46.40	63.57/51.07/48.22
CrossT.	59.56/48.75/46.20	58.72/49.26/46.51	62.14/49.13/46.21	30.00/49.10/40.01	J0.00/ 10.07/ 10.10	03.37/31.07/40.22
CrossT. Inc.	59.56/48.75/46.20 59.62/49.03/46.82	58.72/49.26/46.51 59.14/47.87/45.11	62.14/49.13/46.21 59.89/47.62/45.44	58.86/47.93/45.51	58.91/48.28/45.68	62.34/50.18/47.73

the first detection stage. CoTTA [65] follows a mean-teacher framework. Although a broad range of data augmentations is typically required to generalize the model to various corruptions, our empirical evidence from test-time adaptation for 3D object detection (TTA-3OD) suggests that most augmentations do not improve-and may even impair-performance. The sole exception is random world scaling. As a result, we adopt random world scaling as our primary strategy, in accordance with [40], applying strong scaling (0.9 to 1.1) and weak scaling (0.95 to 1.05), respectively. Regarding pseudolabeling, we directly apply strategies tailored for 3D object detection from [73, 74] to enhance self-training in CoTTA. Similar to CoTTA, we adopt the same augmentation strategy for MemCLR [62], which was originally tailored for image-based 2D object detection, and extend it to 3D detection scenarios. This involves reading and writing pooled region of interest (RoI) features extracted during the second detection stage and computing the memory-based contrastive loss. We apply all hyperparameters from the original paper by default. Besides, The proposed **DPO** is a pseudo-labeling-based self-training approach for TTA-3OD. We leverage the self-training paradigm and augmentation strategies from prior works [40, 73, 74].

C Quantitative Study

Figure 7 visualizes the box predictions from the source pre-trained 3D detector, the proposed DPO, and the ground truth labels. The detection model, pre-trained on Waymo, is adapted to KITTI-C under conditions simulating heavy snowfall, where many noisy green points are distributed throughout the point clouds. The last row displays images of the same testing scenes with projected 2D ground truth boxes. All detected instances in the point clouds are enclosed in blue 3D boxes. Intuitively, DPO demonstrates its ability to better align with the ground truth labels, evidenced by more accurate locations and fewer false positives. In comparison, direct inference often results in a greater number of boxes that do not contain actual objects, caused by a significant domain shift (i.e., cross-dataset plus heavy snow). Additionally, in the first column, a car obscured behind the white car on the left is missed by the ground truth but detected by both DPO and direct inference. While direct inference achieves high recall, it does so at the cost of numerous false positives (i.e., boxes without actual objects). Conversely, the proposed DPO not only demonstrates high recall but also maintains high precision, effectively reducing false positives and confirming its effectiveness in test-time adaptation for 3D object detection.

MM '24, October 28-November 1, 2024, Melbourne, VIC, Australia

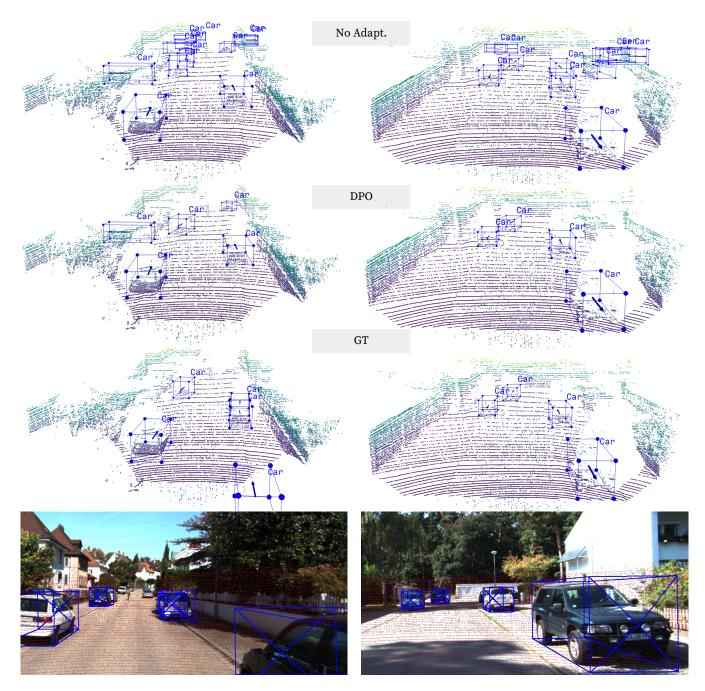


Figure 7: Visualization of box predictions comparing direct inference (No Adapt.), the proposed DPO, and the ground truth labels, across a composite domain shift scenario (Waymo \rightarrow KITTI-C) under heavy snow conditions.