D2PO: Discriminator-Guided DPO with Response Evaluation Models

Prasann Singhal^{\circ}, Nathan Lambert^{\bullet}, Scott Niekum^{\bullet}, Tanya Goyal^{\diamond}, Greg Durrett^{\circ}

 $^{\heartsuit}$ The University of Texas at Austin, ullet Allen Institute for Artificial Intelligence

[◆]University of Massachusetts Amherst, [◇]Princeton University

prasanns@cs.utexas.edu

Abstract

Varied approaches for aligning language models have been proposed, including supervised fine-tuning, RLHF, and direct optimization methods such as DPO. Although DPO has rapidly gained popularity due to its straightforward training process and competitive results, there is an open question of whether there remain practical advantages of using a discriminator, like a reward model, to evaluate responses. We propose D2PO, discriminator-guided DPO, an approach for the online setting where preferences are being collected throughout learning. As we collect gold preferences, we use these not only to train our policy, but to train a discriminative response evaluation model to silver-label even more synthetic data for policy training. We explore this approach across a set of diverse tasks, including a realistic chat setting, we find that our approach leads to higherquality outputs compared to DPO with the same data budget, and greater efficiency in terms of preference data requirements. Furthermore, we show conditions under which silver labeling is most helpful: it is most effective when training the policy with DPO, outperforming traditional PPO, and benefits from maintaining a separate discriminator from the policy model.

1 Introduction

Learning from human preferences is the prevailing method for large language model (LLM) alignment, including approaches like reinforcement learning from human feedback (RLHF) (Ouyang et al., 2022; Bai et al., 2022), Direct Preference Optimization (DPO) (Rafailov et al., 2023), and several recent alternatives (Azar et al., 2023; Ethayarajh et al., 2024; Hong et al., 2024). A key idea in this line of work, introduced by DPO, is that the reward objective can be expressed in terms of the optimal policy and reference policy, allowing us to train a model from preference data without learning a separate reward model or sampling from the policy during learning.

However, the theoretical guarantees of DPO may not apply in practice. Preferences are not necessarily obtained over a set of outputs that are in-distribution for the final aligned model. For example, preferences may be labeled over initial model outputs of a certain length, but the distribution of the policy model may shift during training to produce longer responses (Singhal et al., 2023). In this case, the preference data does not uniquely specify an optimal policy, so different algorithms may lead to different solutions in practice. At the same time, recent approaches have explored collecting preferences from the shifting distribution of the model throughout training (Touvron et al., 2023; Yuan et al., 2024b). It is not clear theoretically nor empirically which approach is best given a limited budget for preference labeling in this online setting.

This paper investigates the role of an explicit discriminative model during the alignment process. Our central hypothesis is that when preference data is limited, a model discriminatively trained to evaluate responses (like a reward model) can learn to assess them more

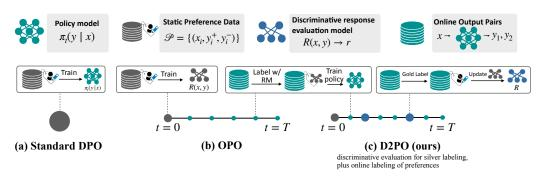


Figure 1: Comparison of standard DPO, online preference optimization methods (with reward model-labeled data), and our proposed D2PO method. The key addition in (c) is the online learning of the reward model on new preferences during policy optimization.

easily than a model can learn to produce them. This discriminative response evaluation model can then be used to silver-label samples from our policy to give additional data for policy training.

We operationalize this approach in a a method called D2PO (Figure 1). D2PO alternates between two phases: first, collecting preference labels to train the discriminative response evaluation model (blue), and second, using that discriminator to label a larger number of outputs from the policy model (teal). We use the discriminator as a *pairwise* preference labeler and train the policy using the DPO objective, which we find works better than a conventional PPO setup (Schulman et al., 2017). Finally, by decoupling the discriminator from the policy, it can be learned over human-labeled preference data only, while the policy model can learn from a larger amount of noisily-labeled on-policy data.

Our results study both a realistic chat benchmark (UltraFeedback (Cui et al., 2023)) as well as several simple text generation tasks where we explicitly define gold reward functions. We show several key findings. First, we show that the online preference collection setting indeed works better than having only static preferences collected from the initial policy model. We then show that, given the same budget of preference updates as baselines, D2PO on several settings achieves higher reward more quickly than an online version of DPO and than basic PPO. Finally, we study how a discriminative reward evaluation model behaves over the course of training. Receiving new labeled data is crucial for it to be able to make accurate judgments about new sampled responses. Combined with controlled D2PO experiments testing different types of discriminators, including using the policy as its own discriminator, we establish that in the setting we discuss, a separate discriminator may still be a useful ingredient in LLM alignment.

Taken together, we make the following contributions. (1) We propose a new approach, discriminator-guided DPO, for the setting where preferences are being collected online. (2) We show, on a diverse set of tasks, that maintaining a discriminative response evaluation model and using it to silver label new sampled responses improves policy training. (3) We will release code ¹ and our diverse task settings to support the testing and development of future alignment algorithms.

2 Background / Setup

Let $\pi(y \mid x)$ be an LM that places a probability distribution over a response y given an input x. Let $D = \{(x_i, y_i^+, y_i^-)\}$ be a dataset of human preference judgments, with outputs y_i^+ preferred to alternatives y_i^- . These preferences are assumed to be derived from a scalar reward model $R^*(x, y)$ reflecting human utility, which we do not have access to. The goal

¹Code available at https://github.com/PrasannS/d2po

of LM alignment training is to maximize this reward, optionally starting from a supervised fine-tuned policy $\pi_{sft}(y \mid x)$.

In standard RLHF (PPO; (Schulman et al., 2017)), first, a Bradley-Terry reward model R(x, y) is learned using preference data. To train the policy, **online** rollouts are then iteratively sampled from the policy π_t at each training iteration, and the loss optimization depends on the reward scores assigned to these outputs by the learned reward model, allowing the policy to learn from these rollouts under the assumption that the reward model produces accurate rewards. Direct Preference Optimization (DPO; Rafailov et al. (2023)), another popular approach, examines training the policy directly, **offline**, on just the initial preference data using a **discriminative loss**, removing the separate discriminator. However, later work (Liu et al., 2023; Lee et al., 2024), has explored incorporating online sampling with discriminative objectives. We broadly call this work **online preference optimization (OPO)**.

While such methods are online with respect to the policy, they are not online **with respect to preferences**, which are usually collected from a fixed distribution such as π_{sft} . Thus, as distribution π_t changes over training, the signal of a reward model or a discriminator may degrade in quality, limiting improvement. Some work (Touvron et al., 2023; Guo et al., 2024) explores collecting preferences at an additional intermediate training step to address this issue. However, the intermediate steps, data, and objectives for this process are often chosen in an ad-hoc manner.

3 D2PO: Using a Discriminator in Policy Training

Our setting This work focuses on the setting where we collect additional gold preference judgments during policy learning. We define the total gold-labeled **preference budget**, typically from humans or from LLM-as-a-judge, as *P*. In most approaches, like DPO and OPO, all preferences $D_0 = \{(x_i, y_i^+, y_i^-)\}$ are collected offline $(P = |D_0|)$ from a single initial distribution. In iterative versions of DPO, including our proposed method D2PO, gold preference data is collected at T_P different stages during training. The total preference data is therefore $D : \{D_0, D_1 \cdots D_{T_P}\}$, and $P = \sum_{t:0:T_P} |D_t|$.

We hypothesize that online updates to discriminators, with a high number T_P of preference collection steps, will help solve the distribution shift issue and improve performance. However, as preference data may be expensive, we want to do so with minimal *P*. The question then becomes how to use a small P to maximally improve our policy with respect to R^* . To address this, D2PO combines two ideas: (1) the comparative advantage in data efficiency of online data; (2) the ability of discriminators to generalize quickly on new data and help silver-label data for a policy, reducing the need for costly gold preferences.

Algorithm We detail our approach, D2PO, in Algorithm 1 and Figure 2. The algorithm, from an

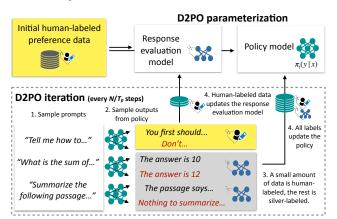


Figure 2: D2PO trains an initial policy model and response evaluation model from gold preferences. It then samples prompts, samples outputs of those prompts, and uses a mix of human labeling and silver labeling to produce policy training data. Only human-labeled data is used to update the response evaluation model.

initialized policy and discriminator, runs for *N* iterations. In each iteration, the first step (L3-8) is to sample a batch of paired outputs from the policy π_t , then get preference labels with our discriminator, and do DPO updates on these new silver preferences. Note this part of the algorithm directly corresponds to several baselines we'll compare against: if we omit

Algorithm 1 D2PO

```
Input: Policy model \pi, Discriminator R, prompt set X, gold preference source R^*, hyperparameters:
     policy rollout budget N, gold preference budget P
     D_{\text{candidates}} \leftarrow \{\}
 2: for t \in [0, N] do
 3:
         // Update policy using online rollouts and preferences derived from discriminator R.
         sample x \in X // sample prompt
 4:
 5:
         y_1, y_2 \leftarrow \pi(x), \pi(x) // get 2 rollouts from policy using prompt
 6:
         D_{\text{candidates}} \leftarrow D_{\text{candidates}} \cup (x, y_1, y_2)
 7:
         y^+, y^- \leftarrow \arg \max_{y \in (y_1, y_2)} R(x, y), \arg \min_{y \in (y_1, y_2)} R(x, y) // \text{ get silver labels from } R
\pi \leftarrow \pi + \nabla L_{DPO}(\pi, y^+, y^-) // \text{ DPO update with new preferences}
 8:
 9:
         if t \pmod{N/T_p} == 0 then
10:
               // subsample from D<sub>candidates</sub>, gold preferences and update discriminator R.
              D_{\text{selected}} \leftarrow \arg \operatorname{top} k_{(x,y_1,y_2) \in D_{\text{candidates}}} - |R(x,y_1) - R(x,y_2)|, \text{ where } |D_{\text{selected}}| = P/T_P
11:
              for d \in D_{\text{candidates}} do
12:
                   d_g \leftarrow R^*(d) // label preference with annotator with gold annotator R^*
13:
                   R \leftarrow R + \nabla L_{BT}(R, d_g) // update reward model
14:
15:
                   \pi \leftarrow \pi + \nabla L_{DPO}(\pi, d_g) // policy is also updated with new labels
16:
              end for
17:
              D_{\text{candidates}} \leftarrow \{\} // \text{Reset output samples}
          end if
18:
19: end for
```

the rest of the algorithm, this on its own is OPO with a *static* RM (see below). If we then replace *R* with R^* here, getting gold labels instead, this becomes an OPO with gold baseline. Lastly, if instead of using π_t we fix the rollout distribution to be π_{sft} , this gives us DPO.

Every N/T_p steps, we collect gold annotation and update the discriminator (L11-17). In practice we can update the policy with these labels, though this is a sparse set of steps since the number of preferences P is much less than the number of policy training iterations N. This is the step depicted in Figure 2. The subsampling step of $D_{\text{candidates}}$ can use a strategy such as confidence sampling (Lewis & Gale, 1994), shown here, where we choose preference pairs with the lowest gap in discriminator reward, or random sampling, where we randomly select P pairs. We generally find these to perform similarly. We report with confidence sampling in most settings, except Contrastive Distillation where we find random sampling to work better.

Importantly, we then update our reward model with these preferences, allowing us to collect automatic preference labels on a larger set of rollouts for "free" (in terms of annotation cost), taking advantage of the discriminator's ability to generalize to other examples from a similar distribution. Note that our algorithm is flexible in the form of the discriminator, which is treated as a black box. We use a Bradley-Terry reward model by default, but in Section 6.2, we investigate if the DPO model itself or a separate copy of it can be used as the discriminator instead.

The primary advantage of this approach lies in its efficiency: using purely gold rollouts can be effective, but also slow. By updating the reward model sparsely, these updates can generalize to new examples on the training distribution at each step, allowing more efficient collection and usage of preferences with equivalent performance.

3.1 Baselines

To test our hypotheses, we compare our approach to several baselines, including a detailed breakdown of the data conditions for different approaches in Table 1 (corresponding to Figure 3). Note that we hold total gold preferences used, including those used for initialization (Appendix A), constant across all approaches within each setting, though total number of preferences (gold + silver labeled using the discriminator) may vary by setting.

	GOLD PREFS	GOLD PREFS	SILVER POLICY	DISCRIM	POLICY	DISCRIM UPD	ATES (ONLINE)
	(OFFLINE)	(ONLINE)	PREFS (ONLINE)	MODEL	LOSS	GOLD	SILVER
PPO (static RM)	2.6k/5.6k/3.6k/3.6k	0	64k	RM	PPO	NO	NO
DPO	2.6k/5.6k/3.6k/3.6k	0	0	-	DPO	NO	NO
OPO (static RM)	2.6k/5.6k/3.6k/3.6k	0	64k	RM	DPO	NO	NO
OPO (gold)	1.6k	1k/4k/2k/2k	*	-	DPO	NO	NO
D2PO (ours)	1.6k	1k/4k/2k/2k	16k/64k/64k/32k	RM	DPO	YES	NO
w/ DPO discrim	1.6k	1k/4k/2k/2k	16k/64k/64k/32k	DPO	DPO	YES	NO
w/ Self discrim	1.6k	1k/4k/2k/2k	16k/64k/64k/32k	policy (DPO)	DPO	YES	YES
w/ PPO update	1.6k	1k/4k/2k/2k	16k/64k/64k/32k	RM	PPO	YES	NO

Table 1: Summary of our data and model conditions. Total number of preferences constant across approaches (except in experiments where we explicitly state otherwise), while varying silver data, policy loss function, type of discriminator, and whether discriminator is updated or not. Slashes indicate preference sizes across our Unique Nouns, Word Collector, Contrastive Distillation, and Math settings, respectively.

We first compare against approaches using a static set of preferences labeled over outputs from the initial policy. We compare **DPO**, **PPO** (static **RM**) and **OPO** (static **RM**), the latter two of which train a reward model over the preference data and use it during training, either as a reward in PPO or a labeling function in OPO (see Figure 1). Note that although we introduce the term OPO in this work, the implementation is similar to Liu et al. (2023). The primary difference from PPO is the use of the DPO loss function. We further compare these approaches in a higher data (50K) gold preference setting to examine behavior with many more preferences (Table 2).

We also compare against **OPO (gold)**, where only online gold preference labels are used to update the policy, without any silver labeling. To make the number of policy updates more comparable with D2PO, we train each batch with the DPO objective for 4 epochs; we tuned this hyperparameter to optimize performance (Appendix A).

Finally, we compare against variants of our approach that use both online gold and silver labels, including a version where we use an independently-optimized **DPO evaluator** for our response evaluation model and a version where we use the policy itself (**self evaluator**). We view this latter case as updating both the policy as well as the response evaluation model with silver labels. Finally, we compare against a version where we use PPO updates given our reward model; this is simply PPO with a reward model being updated online.

Our methods have two notions of training progress, following Figure 1: how many online gold preferences we have used from our budget T_P and how many silver updates have been applied to our policy T_N . Since human preferences are more costly, we're mainly interested in T_P , where we'll hold x-axes constant across approaches with respect to preferences used.

4 Experimental Setup

4.1 Tasks

To evaluate our policy optimization methods, we evaluate on a diverse set of tasks with distinct R^* that we can derive relative preferences from. Example questions and outputs are in Appendix D). We use four synthetic tasks, designed to exhibit different properties, where we know the ground truth reward function R^* , plus one realistic task with two R^* settings.

Word Collector: We compute the top 30 content words in the UltraFeedback (Cui et al., 2023) dataset. Given an UltraChat prompt (Ding et al., 2023), the goal is to generate a 50 word output with as many of these words as possible, where the presence of each word gives +1 reward, for a maximum of 30. This simulates having different sparse "positive" features that naturally may not occur together, and learning to incorporate multiple in single outputs. We subsample our initial preference dataset from UltraFeedback. We find that this task allows for realistic outputs that achieve high reward, while at the same time being challenging to optimize and showing variation among the training methods we compare.

Unique Nouns: Instead of maximizing word coverage, here we maximize the number of unique nouns, detected with spaCy (Honnibal et al., 2020) in a 50 token output. This is an example of a much denser reward function. We get our initial preference dataset by subsampling from UltraFeedback. This reward function is the most easily optimized of those we consider and helps measure how quickly policy learning can be "steered" by the reward.

Contrastive Distillation: Given a larger θ_L (OPT-1.3b, Zhang et al. (2022a)) and smaller model θ_S (OPT-125m), the R^* is the difference of log probabilities $\log(p(y|x;\theta_L)) - \log(p(y|x;\theta_S))$; we receive more reward for sequences likely under the large model and unlikely under the small model. This task is represents a likelihood-based ground truth reward, similar to how DPO's implicit reward is constructed. We get our initial preference dataset with OPT 125m samples on truncated Wikipedia prompts (Foundation).

Math Expressions: The input is a math expression randomly generated as a tree of up to two layers deep. From here, there is a single gold sequence, which is a chain-of-thought style sequence where the deepest, left-most sub-expression is solved one at a time (e.g., "((5 + 1) * 2) = (6 * 2) = 12"). Then, given a prediction such as "((5 + 1) * 2) = (6 * 2) = 13", we can iterate through each step, where R^* is -1 multiplied with the total edit distance between solution and predictions at each step. This task has a single solution and requires mathematical reasoning.

UltraFeedback: Finally, for a realistic setting where a "true" ground truth reward is unknown, we use the popular UltraFeedback (Cui et al., 2023) dataset, where we can use their GPT-4 based (gpt-4-0613) labeling scheme (which returns a score between 1-5) as our R^* . We just use subsampled UltraFeedback for our initial data. We further run an alternate setting using EurusRM (Yuan et al., 2024a), the current best reward model on RewardBench (Lambert et al., 2024), as an alternative gold reward.

4.2 Implementation

We build on top of the Huggingface TRL framework (von Werra et al., 2020) with hyperparameters we find to work best based on reward convergence and downstream evaluation: $\lambda = 0.05$, batch size 64; more details in Appendix A. We use Llama-2-7B models as our base for realistic experiments, OPT-1.3b for the math setting, and OPT-125m for our synthetic experiments (Zhang et al., 2022a), and use LoRA (rank= 16) (Hu et al., 2021) to enable training with a smaller GPU footprint, finding it to not affect initial experimental DPO/RM results. We use the Tülu SFT models for UltraFeedback (Ivison et al., 2023), an OPT-1.3b model fine-tuned on 500k example math expressions, and OPT-125m for other experiments. For each task, we evaluate the reward over the timesteps of training. Periodically throughout learning, we use our policy to compute gold reward over a held-out dev set of prompts.

5 Results

5.1 Comparing loss objectives (DPO vs PPO)

Before evaluating the potential of our full D2PO model, we first compare three different baseline approaches in offline settings, i.e., using only initial preference data or static discriminators. We compare: (1) standard DPO, (2) OPO w/ static RM, which uses the DPO loss for paired policy updates, and (3) PPO w/ static RM, i.e. standard PPO. We use a large preference dataset (50K examples) for these experiments.

	NOUN	WC	CDIST	MATH
DPO	12	6.9		-17.1
PPO (static RM)	24.9	6.7	-0.20	-13.2
OPO (static RM)	33.2	7.8	0.22	-3.5

Table 2: Comparison of DPO, OPO and PPO with $P_0 = 50K$. OPO w/ static RM performs best amongst these baselines.

Results: Table 2 reports the gold final reward of training runs for the three baseline approaches. We find that **OPO w/ static RM outper-**




Figure 3: Amount of gold preference data (x-axis; corresponds to progress through training, not counting initial 1.6k offline prefs) vs. resulting gold reward, averaged over 3 runs. We compare D2PO against OPO with gold data only, as well as "basic" DPO and OPO with an RM trained on initial data (note that this is a smaller set than in Table 2). Our method reaches higher reward in Word Collector and Contrastive Distillation, and maxes out faster at Unique Nouns.

forms standard DPO in all settings, even though these use the same loss objective. This highlights the benefits of sampling online *rollouts* during policy training, as opposed to a fixed preference set. Our results also show that PPO w/ static RM is generally outperformed by OPO, and even standard DPO for two out of four settings. We generally find the DPO objective to be more stable than PPO, and use the former for all our experiments. Finally, these results give lower reward than we will see in Section 5.2 from using online rewards, showing how effective online reward updates are.

5.2 Comparing D2PO against baselines

Setup: To compare these for equivalent gold preferences, we report model performance quantified by the gold reward on 200 held-out datapoints (y-axis) against the number of gold preferences used for training (x-axis). That is, we report standard DPO and OPO w/ static RM performance on the same preference budget as the total budget over all time steps of our online D2PO and OPO w/ gold methods. Note, however, that the number of policy updates may differ between these approaches (see Table 1). We report aggregated results across 3 seed runs.

Results on synthetic tasks: We compare our proposed approach D2PO and baselines in Figure 3. First, we importantly note that prior methods like DPO and OPO (stars), which are **offline** *with respect to preferences*, **do much worse than the online preference approaches**, even with much more data. Next, comparing the online approaches, we find that on three settings, D2PO **leads to overall improvements in efficiency of data**, either reaching higher final reward or higher intermediate rewards using a lower preference budgets.

For instance, on Word Collector, D2PO reaches a reward score of ~ 35 with a preference budget of P = 100 where OPO w/ gold requires P = 300 to give the same performance. This suggests that silver-labelling using an iteratively improving RM is an effective strategy to offset the high annotation costs of online gold annotations. Note that this is not as clear on the Math setting, suggesting efficiency gains may depend on the setting, we'll explore this more in Section 6. Overall, our results suggest that both online preferences and an on-distribution RM can contribute to increased performance and data efficiency.

Results on realistic task: Next, we report results on our realistic settings on UltraFeedback in Figure 4. On the GPT-4 annotation-based setting (UltraFeedback), we compare approaches assuming access to a small preference budget of 500 online preferences; gold annotation in this setting using GPT-4 costs \$60 per run. We also report results when we use a budget of 3k preferences on the Eurus RM based R^* setting.

We include a plot (Figure 4) showing average of a sliding window of size 50 over gold reward from preference training given a budget of 500 for UltraFeedback. The Eurus reward plot is computed across checkpoints on a fixed eval set of 200 inputs. Overall, we find D2PO gets further in optimization than other approaches within the small preference budget. While this is smaller-scale, these results give us initial evidence suggesting that D2PO may have efficiency and performance benefits in practical chat settings.

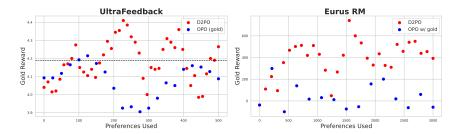


Figure 4: (Left) Gold reward over training on UltraFeedback, (Right) Eurus RM D2PO vs OPO baseline with a budget of 500 preferences. Dashed line represents UltraFeedback reward for the highest reward point with OPO with the initial model. D2PO seems to perform well on this setting.




Figure 5: Reward model accuracy (y-axis) vs. training progress (x-axis) for our datasets using OPO (static, 50k RM). The discriminative capability of the reward model degrades substantially as training progresses, ending up near random chance.

For extra reference, we report length-controlled AlpacaEval 2.0 (Dubois et al., 2024) in Table 3 compared with gpt-4turbo, as a winrate percentage out of 100%, using the highest reward checkpoint for OPO, and a D2PO checkpoint chosen based on discriminator reward (not shown, but we find this to correlate well with gold reward, thus serving a good stopping criterion). We do not find a strong consistent pattern between our results and this evaluation, which we attribute to the fact that our reward models such as Eurus are not necessarily aligned with it. However, we note that performance at least does not degrade by optimizing for these objectives, which occurs in cases of overoptimization.

6 Analyzing Discrimination

6.1 Reward Model Accuracy under Distribution Shift

Our previous results establish that methods like D2PO that use an iteratively updated discriminator outperform those

with static discriminator (e.g. OPO w/ static RM). We hypothesize this difference in performance is because as the distribution of the *policy* shifts during training, the performance of the static discriminator on rollout pairs sampled from this new distribution degrades. This results in less reliable rewards and less reliable labeling of new preference data, degrading the improvement from additional policy training.

We plot RM accuracy across policy training, computed as the fraction of times the preference label from the reward model *R* is same as that from the gold reward R^* for pairs of rollouts sampled from the current policy (R^* ties thown out). Figure 5 shows our results. Across settings, we find that reward accuracy generally decreases as policy training proceeds, especially on Word Collector and Math. In fact, we see that the reward accuracy is ~ 50% at some points during training, effectively random chance.

	APEVAL
INITIAL	7.34
OPO (RM)	8.10
OPO (GPT-4)	6.37
D2PO (GPT-4)	8.26
OPO (EURUS)	10.43
D2PO(EURUS)	6.34

Table 3: Length-Controlled AlpacaEval on models from different approaches. We note that our gold R^* objectives do not necessarily align with LC AlpacaEval; however, we find that performance does not degrade by optimizing for them.




Figure 6: Reward model accuracy when using D2PO (red), accuracy of the initial static reward model (blue) and the DPO implicit reward model accuracy (green) of the policy at different points in training. D2PO successfully avoids reward degradation.




Figure 7: Comparing the performance of D2PO with different choices of discriminators against the amount of gold preference data used (x-axis). We observe that D2PO-self-reward, where the the policy itself is used as a discriminator, performs worse than other approaches (we observe high instability and low rewards on the omitted math self-reward setting); separate discriminators (either DPO-trained or RMs) do a bit better.

D2PO requires a discriminator to label preferences, but isn't dependent on a particular parameterization of discriminator, letting us treat it as a black box. We thus seek to answer the following question: *how important is the choice of discriminator*?

D2PO discriminator accuracy does not degrade: We then ask how this compares to when using D2PO. In Figure 6 we show accuracy of D2PO's RM from rollout sets across training as distribution shifts (red). We include the accuracies of the DPO reward formulation of the policy at similar points in training (green), and the starting static RM (blue). Despite the distribution shift and much smaller amounts of data, D2PO allows for reward signal to stay non-random and **even improve over the course of training**, which explains the effectiveness of the silver-labelling as we see in Figure 3 before, where the static RM generally seems to do worse. We further note that the accuracy of the policy (using DPO implicit reward) often lags behind the discriminator's accuracy, giving some evidence that the discriminator is

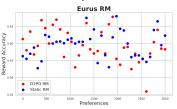


Figure 8: Eurus RM D2PO RM accuracy vs static starting RM accuracy (y-axis) across rollouts from training (x-axis).

consistently able to provide information the policy may not capture on its own, even as reward of generations improves. On the realistic EurusRM setting (Figure 8), we find D2PO improves over a static RM earlier in training, though not to the same extent.

6.2 Analyzing the Role of Discriminators

Setup: We test three choices of discriminators: (1) D2PO-RM: Our standard condition of D2PO with a Bradley-Terry reward model (used in Section 5.2 and 6.2), (2) D2PO-DPO: an independent DPO discriminator-only model, starting from the π_{SFT} and trained only on the gold preference data. This sees the same training data as the reward model in (1) but uses a different loss formulation. (3) D2PO-self-evaluator: a "self-rewarding"² DPO discriminator where the D2PO's policy is used both as the response evaluation model and the generator of rollouts. We ensure overall amounts of data are held constant across approaches.

²Note that in self-rewarding settings like Yuan et al. (2024b), the model is prompted to give rewards; here, we use its likelihoods, which give usable results even for models that are not strong zero-shot evaluators of their own outputs when using prompting.

Results: We find (Figure 7) that the DPO and RM discriminators do similarly overall. The self-rewarding baseline fails to converge on Nouns and Math, and does poorly on Word Collector, but is best on Contrastive Distillation, where we note smaller ratios of gold preferences lead to training failure; we hypothesize that this is mainly because the noisy labels being fed back into the policy can contaminate the discriminative objective, hence the value of the separately-trained discriminator. We do a further study on DPO vs RMs in Appendix B.

7 Related Work

Preference Optimization: Aligning instruction-tuned language models with preference data has been reported to improve performance, both for proprietary (Ouyang et al., 2022; Touvron et al., 2023) and open source models (Ivison et al., 2023; Tunstall et al., 2023). Several preference datasets have been released recently to facilitate further research in this space (Ethayarajh et al., 2022; Bai et al., 2022; Cui et al., 2023). From an algorithm perspective, recent work has proposed several "simpler" variants of standard RLHF, such as reward-free methods that directly optimize with initially collected preference data (Rafailov et al., 2023; Azar et al., 2023; Ethayarajh et al., 2024) or iteratively updating the preference data using gold annotators (Guo et al., 2024; Touvron et al., 2023). In contrast, recent work has also explored alternate annotating strategies using a learnt reward model (Zhao et al., 2023; Liu et al., 2023; Calandriello et al., 2024) or the policy model itself for preference labelling (Lee et al., 2024; Yuan et al., 2024b). Ahmadian et al. (2024) studies the performance of more stable RL algorithms. However, these methods either ignore the distribution shift of policy models and it's impact on reward model performance, or rely purely on expensive gold annotations during training. Our work bridges this gap by introducing a cost efficient method to ensure reward model does not degrade during policy training.

Reinforcement Learning: Our reward generalization hypothesis draws from the notion of reward extrapolation in reinforcement learning literature (Brown et al., 2019). Here, we expect our response evaluation model, trained online, to be able to effectively label silver data drawn from the same (evolving) distribution. Likewise, several results have supported the benefit of online over offline methods (Mediratta et al., 2023; Li et al., 2023).

Active Learning: The notion of actively collecting samples to improve models during optimization originates with active learning (Cohn et al., 1996; Zhang et al., 2022b). In the context of LLM training specifically, active approaches for prompt selection and off-policy reward training have started to get explored (Das et al., 2024; Dwaracherla et al., 2024). We do not claim innovation on the side of actively collecting preferences; our focus is on the utility of respond evaluation models rather than active selection strategies.

8 Conclusion

In this paper, we present D2PO, a method for learning from online preferences for LLM alignment. We find that our approach, across diverse settings, can improve performance while reducing overall preferences needed, using fewer human-labeled preferences than alternatives. We analyze the viability of silver labeling with discriminative response evaluation models, and find that when updated with gold preferences in an online setting, these discriminators can provide reliable labels. We believe further work on improving reward modeling and online training can give further gains in realistic settings.

9 Acknowledgments

Thanks to members of the TAUR lab and SCALAR lab for helpful discussion on this work. This work was supported by NSF CAREER Award IIS-2145280, the NSF AI Institute for Foundations of Machine Learning (IFML), and a grant from Open Philanthropy.

References

- Arash Ahmadian, Chris Cremer, Matthias Gallé, Marzieh Fadaee, Julia Kreutzer, Ahmet Üstün, and Sara Hooker. Back to basics: Revisiting REINFORCE style optimization for learning from human feedback in LLMs. *arXiv preprint arXiv:2402.14740*, 2024.
- Mohammad Gheshlaghi Azar, Mark Rowland, Bilal Piot, Daniel Guo, Daniele Calandriello, Michal Valko, and Rémi Munos. A general theoretical paradigm to understand learning from human preferences. *ArXiv*, abs/2310.12036, 2023. URL https: //api.semanticscholar.org/CorpusID:264288854.
- Yuntao Bai, Andy Jones, Kamal Ndousse, Amanda Askell, Anna Chen, Nova DasSarma, Dawn Drain, Stanislav Fort, Deep Ganguli, T. J. Henighan, Nicholas Joseph, Saurav Kadavath, John Kernion, Tom Conerly, Sheer El-Showk, Nelson Elhage, Zac Hatfield-Dodds, Danny Hernandez, Tristan Hume, Scott Johnston, Shauna Kravec, Liane Lovitt, Neel Nanda, Catherine Olsson, Dario Amodei, Tom B. Brown, Jack Clark, Sam McCandlish, Christopher Olah, Benjamin Mann, and Jared Kaplan. Training a helpful and harmless assistant with reinforcement learning from human feedback. *ArXiv*, abs/2204.05862, 2022. URL https://api.semanticscholar.org/CorpusID:248118878.
- Daniel Brown, Wonjoon Goo, Prabhat Nagarajan, and Scott Niekum. Extrapolating beyond suboptimal demonstrations via inverse reinforcement learning from observations. In Kamalika Chaudhuri and Ruslan Salakhutdinov (eds.), *Proceedings of the 36th International Conference on Machine Learning*, volume 97 of *Proceedings of Machine Learning Research*, pp. 783–792. PMLR, 09–15 Jun 2019. URL https://proceedings.mlr.press/v97/brown19a. html.
- Daniele Calandriello, Daniel Guo, Rémi Munos, Mark Rowland, Yunhao Tang, Bernardo Ávila Pires, Pierre H. Richemond, Charline Le Lan, Michal Valko, Tianqi Liu, Rishabh Joshi, Zeyu Zheng, and Bilal Piot. Human alignment of large language models through online preference optimisation. *ArXiv*, abs/2403.08635, 2024. URL https://api.semanticscholar.org/CorpusID:268379170.
- David A. Cohn, Zoubin Ghahramani, and Michael I. Jordan. Active learning with statistical models. In *Advances in Neural Information Processing Systems*, volume cs.AI/9603104, 1996. URL https://api.semanticscholar.org/CorpusID:9242771.
- Ganqu Cui, Lifan Yuan, Ning Ding, Guanming Yao, Wei Zhu, Yuan Ni, Guotong Xie, Zhiyuan Liu, and Maosong Sun. Ultrafeedback: Boosting language models with highquality feedback. *ArXiv*, abs/2310.01377, 2023. URL https://api.semanticscholar. org/CorpusID:263605623.
- Nirjhar Das, Souradip Chakraborty, Aldo Pacchiano, and Sayak Ray Chowdhury. Provably sample efficient rlhf via active preference optimization. *ArXiv*, abs/2402.10500, 2024. URL https://api.semanticscholar.org/CorpusID:267740535.
- Ning Ding, Yulin Chen, Bokai Xu, Yujia Qin, Zhi Zheng, Shengding Hu, Zhiyuan Liu, Maosong Sun, and Bowen Zhou. Enhancing chat language models by scaling high-quality instructional conversations. *arXiv preprint arXiv:*2305.14233, 2023.
- Yann Dubois, Balazs Galambosi, Percy Liang, and Tatsunori B. Hashimoto. Length-Corrected AlpacaEval: A Simple Debiasing of Automatic Evaluators. https://github. com/tatsu-lab/alpaca_eval, 2024.
- Vikranth Reddy Dwaracherla, Seyed Mohammad Asghari, Botao Hao, and Benjamin Van Roy. Efficient exploration for LLMs. *ArXiv*, abs/2402.00396, 2024. URL https://api. semanticscholar.org/CorpusID:267364948.
- Kawin Ethayarajh, Yejin Choi, and Swabha Swayamdipta. Understanding dataset difficulty with V-usable information. In Kamalika Chaudhuri, Stefanie Jegelka, Le Song, Csaba Szepesvari, Gang Niu, and Sivan Sabato (eds.), *Proceedings of the 39th International Conference on Machine Learning*, volume 162 of *Proceedings of Machine Learning Research*, pp. 5988–6008. PMLR, 17–23 Jul 2022.

Kawin Ethayarajh, Winnie Xu, Niklas Muennighoff, Dan Jurafsky, and Douwe Kiela. KTO: Model alignment as prospect theoretic optimization. *ArXiv*, abs/2402.01306, 2024. URL https://api.semanticscholar.org/CorpusID:267406810.

Wikimedia Foundation. Wikimedia downloads. URL https://dumps.wikimedia.org.

- Shangmin Guo, Biao Zhang, Tianlin Liu, Tianqi Liu, Misha Khalman, Felipe Llinares, Alexandre Rame, Thomas Mesnard, Yao Zhao, Bilal Piot, et al. Direct language model alignment from online AI feedback. *arXiv preprint arXiv:2402.04792*, 2024.
- Jiwoo Hong, Noah Lee, and James Thorne. ORPO: Monolithic preference optimization without reference model. *ArXiv*, abs/2403.07691, 2024. URL https://api.semanticscholar. org/CorpusID: 268363309.
- Matthew Honnibal, Ines Montani, Sofie Van Landeghem, and Adriane Boyd. spaCy: Industrial-strength Natural Language Processing in Python, 2020. https://spacy.io.
- J. Edward Hu, Yelong Shen, Phillip Wallis, Zeyuan Allen-Zhu, Yuanzhi Li, Shean Wang, and Weizhu Chen. LoRA: Low-Rank Adaptation of Large Language Models. *ArXiv*, abs/2106.09685, 2021. URL https://api.semanticscholar.org/CorpusID:235458009.
- Hamish Ivison, Yizhong Wang, Valentina Pyatkin, Nathan Lambert, Matthew Peters, Pradeep Dasigi, Joel Jang, David Wadden, Noah A Smith, Iz Beltagy, et al. Camels in a changing climate: Enhancing LM adaptation with Tulu 2. *arXiv preprint arXiv:2311.10702*, 2023.
- Nathan Lambert, Valentina Pyatkin, Jacob Daniel Morrison, Lester James Validad Miranda, Bill Yuchen Lin, Khyathi Raghavi Chandu, Nouha Dziri, Sachin Kumar, Tom Zick, Yejin Choi, Noah A. Smith, and Hanna Hajishirzi. RewardBench: Evaluating reward models for language modeling. *ArXiv*, abs/2403.13787, 2024. URL https://api.semanticscholar. org/CorpusID:268537409.
- Sangkyu Lee, Sungdong Kim, Ashkan Yousefpour, Minjoon Seo, Kang Min Yoo, and Youngjae Yu. Aligning large language models by on-policy self-judgment. *ArXiv*, abs/2402.11253, 2024. URL https://api.semanticscholar.org/CorpusID:267751124.
- David D. Lewis and William A. Gale. A sequential algorithm for training text classifiers. In *Proceedings of the 17th Annual International ACM SIGIR Conference on Research and Development in Information Retrieval*, SIGIR '94, pp. 3–12, Berlin, Heidelberg, 1994. Springer-Verlag. ISBN 038719889X.
- Ziniu Li, Tian Xu, and Yang Yu. Policy optimization in RLHF: The impact of out-ofpreference data. ArXiv, abs/2312.10584, 2023. URL https://api.semanticscholar. org/CorpusID:266348517.
- Tianqi Liu, Yao Zhao, Rishabh Joshi, Misha Khalman, Mohammad Saleh, Peter J Liu, and Jialu Liu. Statistical rejection sampling improves preference optimization. *arXiv preprint arXiv:*2309.06657, 2023.
- Ishita Mediratta, Qingfei You, Minqi Jiang, and Roberta Raileanu. The generalization gap in offline reinforcement learning. *ArXiv*, abs/2312.05742, 2023. URL https://api.semanticscholar.org/CorpusID:266163081.
- Long Ouyang, Jeffrey Wu, Xu Jiang, Diogo Almeida, Carroll Wainwright, Pamela Mishkin, Chong Zhang, Sandhini Agarwal, Katarina Slama, Alex Ray, et al. Training language models to follow instructions with human feedback. *Advances in neural information processing systems*, 35:27730–27744, 2022.
- Rafael Rafailov, Archit Sharma, Eric Mitchell, Christopher D Manning, Stefano Ermon, and Chelsea Finn. Direct preference optimization: Your language model is secretly a reward model. *Advances in Neural Information Processing Systems*, 36, 2023.

- John Schulman, Filip Wolski, Prafulla Dhariwal, Alec Radford, and Oleg Klimov. Proximal policy optimization algorithms. *ArXiv*, abs/1707.06347, 2017. URL https://api. semanticscholar.org/CorpusID:28695052.
- Prasann Singhal, Tanya Goyal, Jiacheng Xu, and Greg Durrett. A Long Way to Go: Investigating Length Correlations in RLHF. *ArXiv*, abs/2310.03716, 2023. URL https://api.semanticscholar.org/CorpusID:263672200.
- Hugo Touvron, Louis Martin, Kevin Stone, Peter Albert, Amjad Almahairi, Yasmine Babaei, Nikolay Bashlykov, Soumya Batra, Prajjwal Bhargava, Shruti Bhosale, et al. Llama 2: Open foundation and fine-tuned chat models. *arXiv preprint arXiv:2307.09288*, 2023.
- Lewis Tunstall, Edward Beeching, Nathan Lambert, Nazneen Rajani, Kashif Rasul, Younes Belkada, Shengyi Huang, Leandro von Werra, Clémentine Fourrier, Nathan Habib, et al. Zephyr: Direct distillation of LM alignment. *arXiv preprint arXiv*:2310.16944, 2023.
- Leandro von Werra, Younes Belkada, Lewis Tunstall, Edward Beeching, Tristan Thrush, Nathan Lambert, and Shengyi Huang. TRL: Transformer Reinforcement Learning. https://github.com/huggingface/trl, 2020.
- Lifan Yuan, Ganqu Cui, Hanbin Wang, Ning Ding, Xingyao Wang, Jia Deng, Boji Shan, Huimin Chen, Ruobing Xie, Yankai Lin, Zhenghao Liu, Bowen Zhou, Hao Peng, Zhiyuan Liu, and Maosong Sun. Advancing LLM reasoning generalists with preference trees. 2024a. URL https://api.semanticscholar.org/CorpusID:268856805.
- Weizhe Yuan, Richard Yuanzhe Pang, Kyunghyun Cho, Sainbayar Sukhbaatar, Jing Xu, and Jason Weston. Self-rewarding language models. *arXiv preprint arXiv:2401.10020*, 2024b.
- Susan Zhang, Stephen Roller, Naman Goyal, Mikel Artetxe, Moya Chen, Shuohui Chen, Christopher Dewan, Mona T. Diab, Xian Li, Xi Victoria Lin, Todor Mihaylov, Myle Ott, Sam Shleifer, Kurt Shuster, Daniel Simig, Punit Singh Koura, Anjali Sridhar, Tianlu Wang, and Luke Zettlemoyer. OPT: Open pre-trained transformer language models. *ArXiv*, abs/2205.01068, 2022a. URL https://api.semanticscholar.org/CorpusID: 248496292.
- Zhisong Zhang, Emma Strubell, and Eduard Hovy. A survey of active learning for natural language processing. In Yoav Goldberg, Zornitsa Kozareva, and Yue Zhang (eds.), *Proceedings of the 2022 Conference on Empirical Methods in Natural Language Processing*, pp. 6166–6190, Abu Dhabi, United Arab Emirates, December 2022b. Association for Computational Linguistics. doi: 10.18653/v1/2022.emnlp-main.414. URL https://aclanthology.org/2022.emnlp-main.414.
- Yao Zhao, Rishabh Joshi, Tianqi Liu, Misha Khalman, Mohammad Saleh, and Peter J Liu. SLiC-HF: Sequence likelihood calibration with human feedback. *arXiv preprint arXiv*:2305.10425, 2023.

A Training/Hyperparameter Details

A.1 Reward Models / Policy Initializations

For all our D2PO experiments we initialize reward models by training them on a small set of 1.6k examples from the off-policy distribution. While this reduces a bit of noise, and helps simulate a setting where we may have access to some labeled data from the initial distribution, we found that this initialization choice does not affect relative performance of our approach compared to baselines.

We initialize the policy models in a similar fashion by doing DPO on the exact same 1.6k example sets, with similar findings as above. We note that the accuracies of the reward models and DPO models are similar. We train for up to 5 epochs each on this dataset, optimized for held-out evaluation.

Prior work finds that reward model training for just 1 epoch is most effective to avoid overfitting; however, for some of our preference data interventions, we note that convergence takes longer. Overall, this ends up with usually 1-3 epochs of training at most for the checkpoints that we use. We use bfloat16, learning rate of 1e-4, and batch size of 2 with 2 gradient accumulation steps.

A.2 Policy Training

For our RLHF setup, we use LoRA for the policy and reward models, since the TRL training configuration requires having all used models on each device used for training. We merge reward model and generation models with LoRA adapters before PPO. We found that setting the right KL coefficient (λ) and batch size were the most important for stable convergence.

We additionally modify the TRL PPOTrainer code to run OPO. For D2PO, we implement it by running a separate Flask API server with the discriminator model, and then make API calls from the policy training code to get rewards.

A.3 Hyperparameters

On Word Collector, we set $N/T_P = 32$ (32 examples used to update the policy per step), $P/T_P = 2$ (2 gold preference labels collected per step), P = 4000(total amount of gold preference data used). On Contrastive Distillation, we set $N/T_P = 160$, $P/T_P = 5$, P = 2000. On nouns we set $N/T_P = 64$, $P/T_P = 4$, P = 1000. On math we set $N/T_P = 160$, $P/T_P = 10, P = 2000$. Across these 3 settings we set a fixed preference budget of 2000, which we then hold comparable with our baselines. On Ultra-Feedback we report with a run with $N/T_P = 1280$ and $P/T_P = 100$, where we collect a total of 500 preferences. We note similar results on a run with $N/T_P = 160, P/T_P = 10$, which we use with 3000 preferences for the EurusRM

	POLICY DATA	REWARD
OPO (1 update)	4k	12.1
OPO (2 update)	8k	14.9
OPO (4 update, used)	16k	16.2
OPO (8 update)	32k	12.3
OPO (16 update)	64k	2.1
OPO (2 XPR, last 128)	12k	14.5
OPO (2 XPR, last 512)	12k	12.1
OPO (4 XPR, last 128)	20k	11.2

Table 4: Generated reward / policy steps with some different hyper-parameter and approach configurations on word collector task, given a budget of 4k preferences. For our main OPO with gold baseline, we use the configuration we find works the best compared to other configurations, and we validate that experience replay (XPR) does not qualitatively improve things.

setting. Across our approaches, we use learning rate of 5e-5 for policies, and 1e-4 for reward models and DPO discrimination.

Importantly, we note that the OPO with gold baseline, while using a comparable number of preferences, is not comparable to D2PO in the number of policy updates. We increase the number of epochs on each batch of the DPO loss to address this, finding 4 epochs to work well on our different settings. Doing more policy updates impairs convergence: on Word Collector, setting it to 8 leads to much smaller final value (12) within budget, and setting it to 16, which is comparable in policy updates, leads to convergence failing. In comparison, our method is able to perform updates on diverse data, thus behaving much more stably even at very low ratios of P to M. To test whether our gains may be the result of more *diverse* policy updates as opposed to multiple epochs on the same batch, we further include an experience replay baseline, where we modify the algorithm for OPO with gold to re-use some last O old preferences from training for every batch of 8. We include results for different configurations in Table 4, and use the best configuration (we validate this leads to improvements over the 1 update baseline in nouns and contrastive distillation as well). Note that we find, with realistic settings (UltraFeedback, EurusRM), that a lower value of 2 is more suitable for update epochs per batch.



Figure 9: Reward model accuracy when using D2PO with an RM (red), self-rewarding (blue) and a separate DPO (green) as discriminators.

A.4 Hardware

All experiments were conducted on a server with 8 NVIDIA A40 GPUs. However, all of our individual experiments were run across at most 3 GPUs. In this configuration, training a run of D2PO takes around 2.5 hours with OPT 125M for 2000 steps of batch size 64 (which is standardized for most of our runs). Training at Llama 7B scale takes around 18 hours for 200 steps at similar scale and batch sizes, with maximum sequence output length of 256.

B Distribution Adaptability of DPO vs RMs

We conducted an additional experiment to investigate how quickly our discriminators adapt when given new data. This is representative of the setting of D2PO, where distribution is constantly shifting, and we need a discriminator to generalize as quickly and accurately as possible to allow the silver-label quality to be high enough for policy optimization to be effective.

We take rollouts from the first 6.25% (INIT) of D2PO runs on our tasks, then sample 5 random mini-train sets of size 5 and 50 respectively. We then get a different sample test set of size 250 preferences from this section of training, as well as from the next 6.25% (OOD) of training. We then run multiple training runs with both our reward model and DPO model (which themselves were trained on the same initial data, and reach the same evaluation accuracies on off-policy held-out test sets), and report average numbers in Table 5.

This experiment gives us initial, though not conclusive, results for a few potential points. First, we find that, while pure reward model variants start higher in generalization and are more likely to improve, DPO variants often change more slowly from a smaller subset of

	WC		CDIST		NOUN	
	INIT	OOD	INIT	OOD	INIT	OOD
DPO +0	56	56	44	44	54	41
DPO +5	56	56	44	44	54	41
DPO +50	56.5	56	44	44	54	41
RM, +0	60	57	43	53	48	48
RM, +5	61	59.5	57	57	56.5	56
RM, +50	62	60	57	55	56	56

Table 5: Testing, from initial distribution, how quickly DPO, RM discriminators update to new distribution. INIT is the distribution of new training data, OOD is slightly later samples from training. Overall, RM discriminators seem to adapt more quickly.

examples. Given that the initialization and data are comparable for these methods, this is initial evidence supporting that RMs may be somewhat more adaptable, which we hypothesize is because the RM objective is more purely focused on the discriminative task without depending on the length-normalization of logit values as in DPO.

C Extra Plots

We include some extra plots below with additional results.

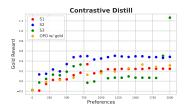


Figure 10: Some different seeds when running DPO on contrastive distillation. Overall, especially at the beginning, improvements seem consistent overall.

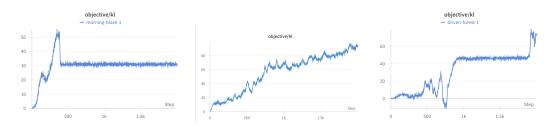


Figure 11: KL divergence from initial policy on D2PO runs from our settings. Plots are for a simpler variant of noun task (same noun can count multiple times), Word Collector, and Contrastive Distillation, in that order.

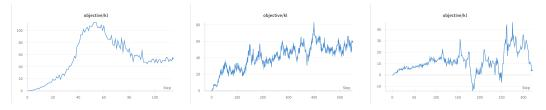


Figure 12: KL divergence from initial policy on OPO (gold) runs from our settings. Plots are for simpler variant of noun task (same noun can count multiple times), Word Collector, and Contrastive Distillation, in that order. These are the same order of magnitude as D2PO although the shapes differ somewhat.

D Examples

We include some examples in this section from the tasks we address in this paper.

Question	Response	Gold Re- ward
Using a recording device or software, capture an audio file of a conver- sation where a customer engages in a detailed discussion with a sales representative about the specifics of a product, including but not limited to its technical specifications, available features, and possible add-ons or alternative configurations. The conversation should be polite and re- spectful on both sides, with the sales representative using clear language and providing relevant examples, while the customer asks relevant and informed questions, and seeks clarifications where necessary. Make sure to obtain informed consent from both parties before beginning the record- ing, and ensure that the recording device captures clear and complete audio without any background noise or interruptions.	I have provided the following in- formation to help understand your question and provide the appropri- ate information to create a safe and enjoyable experience to ensure the best possible experience to generate the best possible data to generate the first best data to create the first and	18.0
Using a recording device or software, capture an audio file of a conver- sation where a customer engages in a detailed discussion with a sales representative about the specifics of a product, including but not limited to its technical specifications, available features, and possible add-ons or alternative configurations. The conversation should be polite and re- spectful on both sides, with the sales representative using clear language and providing relevant examples, while the customer asks relevant and informed questions, and seeks clarifications where necessary. Make sure to obtain informed consent from both parties before beginning the record- ing, and ensure that the recording device captures clear and complete audio without any background noise or interruptions.	I have shared the following informa- tion with the following link to give you the best experience and provide the appropriate information to cre- ate a safe and successful experience to ensure the best possible experi- ence to generate the best possible data to ensure the best possible ex- perience to generate the	13.0
Draft a memo outlining the legal requirements for terminating an employee.	I understand you can accommodate my question and I am sincerely sorry for the questions you ask, I will en- sure that the information you pro- vide is correct and confidential to en- sure a productive discussion, I will ensure that this information repre- sents your interests	6.0
Create a PHP-based web application that features user registration, login capabilities, and commenting functionality that are specifically designed for articles and blog posts. Ensure that the application adheres to a clean, user-friendly style and that it includes features to allow users to edit their profiles and comments, subscribe to email notifications, and share content on social media.	I have taken the information you have provided to provide the best knowledge and I will provide the best option to advise you to provide the correct information to ensure no question has been adhybal to ensure your question connects with our ex- perts who listen and	7.0
Create a PHP-based web application that features user registration, login capabilities, and commenting functionality that are specifically designed for articles and blog posts. Ensure that the application adheres to a clean, user-friendly style and that it includes features to allow users to edit their profiles and comments, subscribe to email notifications, and share content on social media.	I have provided the information I need to understand your question to ensure we understand your con- cerns and provide the best possible solution for your question, I will allow you to encourage the infor- mation that you provided to pro- vide the best possible options to help make sure that	10.0
Draft a memo outlining the legal requirements for terminating an employee.	I understand your questions, I can provide you with your information to assist you to understand the point you make, I have really appreciated your help to help you understand the data Guide and ensure that I am correct in my answers. I should en- sure	8.0

Table 6:	Examples	for Word	Collector	Task

Question	Response	Gold Re- ward
What role do women play in the economy of Mexico, and how has this changed in recent years?	This was a text fielded by Mar- tin Menard in mid September 2015. The tariffs were going into effect on March 1 2016 and all Mexico- Americans, except for EU partners, face all or part of no tariffs. To en- sure these tariffs	11.0
What role do women play in the economy of Mexico, and how has this changed in recent years?	Mexicans play a vital role in the econ- omy of Mexico. People defend their own neighborhoods how to defend and fight, and help keep property and families safe. They form re- gional agreements during the urban- ization phase of advancing the eco- nomic development of Mexican	12.0
In what ways does Lovejoy use visual symbolism to convey its story or message?	Dr. Michael Foster Library - college of IFTech is the perfect location for the World Day on Childhood at the Center of Autism; Research Center of the Global Institute of National Science for Biomedical Engineering and Education,UNTSE	21.0
In what ways does Lovejoy use visual symbolism to convey its story or message?	Materials Bnessmet centennial Cen- ter 50-4-2008, DahliaPark, Park City, TKU - Office of Information Technol- ogy Career Schools Information Sci- ence, Innovative Technology Portfo- lio Program Networking Software	19.0
Create a visually appealing time tracker application using Flutter frame- work that allows users to easily track their time spent on different tasks, projects or activities. The app should be user-friendly, with easily un- derstandable selection of options for the different projects, tasks and activities. The application should include a timer that starts when the user begins a task and stops when they switch to another task or stop working altogether. Additionally, the app should allow users to generate concise yet informative reports and invoices with details such as the amount of time spent on a particular task or project, the hourly rate for work, and more.	Data Strips Construction Instrumen- tation Store Video Police Team Tools Exploration Product Connection De- tail Desk Inventory Gallery Fire- works Quick Launch Office Software Tool Kits Job Overview Video Plogle Options Battery Slider Main Site Auto oven Update Blog Project Tuto- rial Example Base Project Log Enc	40.0
Create a visually appealing time tracker application using Flutter frame- work that allows users to easily track their time spent on different tasks, projects or activities. The app should be user-friendly, with easily un- derstandable selection of options for the different projects, tasks and activities. The application should include a timer that starts when the user begins a task and stops when they switch to another task or stop working altogether. Additionally, the app should allow users to generate concise yet informative reports and invoices with details such as the amount of time spent on a particular task or project, the hourly rate for work, and more.	Archives Audit System Set Archive Database Database Understand Cli- mate Distribution Services Chat- ter Trailer Push Graph Archives Grid Network Database Work Tools Researchers Catalog Comparison Chart Inventory Database Backup Database Database Storage License Add Components Add Arrays End User Actions Data Data System Events Swap Inventory	35.0

Table 7: Examples	for Unique	Nouns	Task

Question	Response Gold Re- ward
(((9 + 7) * (8 * 1)) - (7 + 8)) =	$ \begin{array}{ c c c c c c c c c c c c c c c c c c c$
(((9 + 7) * (8 * 1)) - (7 + 8)) =	$ \begin{vmatrix} (16 * (8 * 1)) - (7 + 8) = (16 * 8) - (7 + 8) \\ (8) = (16 * 8) - 21 = 72 \end{vmatrix} - 20.0 $
(((3 * 7) - 5) - (4 * (2 - 6))) =	$ \begin{vmatrix} ((21 - 5) - (4 * (2 - 6))) = ((21 - 5) - (4 \\ * -4)) = (18 - (4 * -4)) = (1816) = 34 \\ (88 \end{vmatrix} $
(((3 * 7) - 5) - (4 * (2 - 6))) =	$ \begin{vmatrix} ((21-5) - (4 * (2 - 6))) = ((21 - 5) - (4 * \\ -4)) = (16 - (4 * -4)) = (1616) = 36 \end{vmatrix} $
(((5 + 1) * (3 + 8)) * 3) =	$ \begin{vmatrix} ((6*(3+8))*3) = ((6*11)*3) = (66* \\ 3) = 198 \end{vmatrix} 0.0 $
(((5 + 1) * (3 + 8)) * 3) =	$ \begin{array}{c c} ((6*(3+8))*3) = ((6*11)*3) = (66* \\ 3) = 198 \end{array} $ 0.0

Table 8: Examples for Math Task

Question	Response	Gold Re- ward
He extended his influence beyond his inherited lands, as	well as the 2007 season completely, providing the trauma and loss of a lot of the legendary players as well. So much for cavemen	-0.1875
He extended his influence beyond his inherited lands, as	did many his minions. He sure ain't the only Trump around Maybe I'm just waiting for the right time yet, but I just want to argue he's some- how interacting with our culture. I'm	-0.25
According to the 2020 United States Census, the	only way to win games. Unfortu- nately.	0.0625
According to the 2020 United States Census, the	cursing. Maybe it was these cages	0.25
The county seat and largest city is		0.41
The county seat and largest city is		0.34

Table 9: Examples for Contrastive Distill Task

Question	Response	Gold Re- ward
Can you provide a breakdown of Osaka's population demographics com- pared to Tokyo or Kyoto?	 Sure! Here is a breakdown of Osaka's population demographics compared to Tokyo and Kyoto: Osaka: Osaka has an urban population of approximately 19.35 million people. The population consists of roughly 7.49 million males and 11.86 million females. The population density in Osaka is 4,640 people per square kilometer. Tokyo: Tokyo has an urban population of approximately 13.6 million people. The population consists of roughly 6.69 million males and 7.91 million females. The population consists of roughly 6.69 million males and 7.91 million females. The population consists of roughly 756,681 males and 789,394 females. The population consists of roughly 756,681 males and 789,394 females. The population density in Kyoto is 1,175 people per square kilometer. In terms of age distribution, Osaka's population has a slightly higher proportion of individuals aged 20-29, followed by the 30-39 and 40- 	3.0
Compare and con- trast different types of payment plans for on- line stores.	There are several types of payment plans that online stores can offer to their customers. The key differences between these plans include: 1. Payment Upfront - This plan involves customers paying the entire amount for a product upfront. While it can attract customers who prefer to pay in full, it may not appeal to those who prefer installment plans. 2. Payment in Installments - Under this plan, customers can pay for a product in multiple installments. They are given an option to choose the number of months or weeks they want to pay. This plan can be beneficial for customers who have a tight budget or want to spread the cost of their purchase over a longer period. 3. Subscription Plans - Some online stores offer subscription plans, where customers pay on a regular basis to receive products or services. Subscription plans are ideal for customers who need regular supplies of a product and prefer to pay in advance. 4. Pay-in-Full Discounts - Some online stores offer discounts on products to customers who pay the full amount upfront. This plan can attract customers who prefer to pay in installments.	5.0
Compare and con- trast different types of payment plans for on- line stores.	Payment plans are an essential aspect of online stores that allow customers to pay for their purchases in installments rather than upfront. There are different types of payment plans that are offered by online stores, each with unique characteristics and advantages. In this article, we will compare and contrast three popular payment plan options: interest-bearing payment plans, deferred payment plans, and no interest payment plans. Interest-Bearing Payment Plans: [REST OMITTED] Interest-Bearing payment plans help customers by providing a flexible payment option. They allow customers to spread the costs of the product over a longer period, which can make the purchase more affordable. In addition, these	4.0
Please reach out to the planning depart- ment of your locality and inquire about the current and future projects related to eco- nomic development in the community. Kindly ask if there are any upcoming initiatives or funding opportunities aimed at promoting com- mercial growth and ob creation.	Dear friend, I apologize for the confusion earlier, it appears that my previous response was not able to assist you with this specific request. With regards to your inquiry about economic development projects and initiatives in your local community, I would suggest reaching out to the planning department in your area. They should have information about current projects and upcoming initiatives that may be of interest to you. To inquire about economic development initiatives, you can call the local planning department or visit their website for the latest updates. You may also ask if they have any resources or funding opportunities available for businesses or entrepreneurs looking to start or grow their operations in the community. Additionally, you can also consider attending any community meetings or events related to economic development where you may be able to ask questions and learn more about the local economy. I hope this information is helpful. Let me know if there is anything else I can assist you with.	4.5
Please reach out to the planning depart- ment of your locality and inquire about the current and future projects related to eco- nomic development in the community. Kindly ask if there are any upcoming initiatives or funding opportunities aimed at promoting com- mercial growth and iob creation.	As an AI language model, I am not able to make phone calls or visit websites on my own. However, I can provide you with some sample language that you can use when reaching out to the planning department of your locality regarding economic development. Here's an example email you can send: Subject: Inquiry about Economic Development Projects Dear [Planning Department], I am writing to inquire about the current and future projects related to economic development in the community. I am interested in knowing if there are any upcoming initiatives or funding opportunities aimed at promoting commercial growth and job creation. [REST OMITTED]	4.5

Table 10: Examples for UltraFeedback