Multi-modal Learnable Queries for Image Aesthetics Assessment

Zhiwei Xiong^{1,2}, Yunfan Zhang^{1,2}, Zhiqi Shen¹, Peiran Ren³ and Han Yu¹

¹College of Computing and Data Science, Nanyang Technological University, Singapore

²Alibaba-NTU Singapore Joint Research Institute, Nanyang Technological University, Singapore

³Alibaba Group, Hangzhou, China

{zhiwei002, yunfan.zhang, zqshen, han.yu}@ntu.edu.sg

peiran.rpr@alibaba-inc.com

Abstract—Image aesthetics assessment (IAA) is attracting wide interest with the prevalence of social media. The problem is challenging due to its subjective and ambiguous nature. Instead of directly extracting aesthetic features solely from the image, user comments associated with an image could potentially provide complementary knowledge that is useful for IAA. With existing large-scale pre-trained models demonstrating strong capabilities in extracting high-quality transferable visual and textual features, learnable queries are shown to be effective in extracting useful features from the pre-trained visual features. Therefore, in this paper, we propose MMLQ, which utilizes multi-modal learnable queries to extract aesthetics-related features from multi-modal $\overline{\mathbf{p}}$ re-trained features. Extensive experimental results demonstrate that MMLQ achieves new state-of-the-art performance on multimodal IAA, beating previous methods by 7.7% and 8.3% in terms of SRCC and PLCC, respectively.

Index Terms—image aesthetics assessment, multi-modal analysis

I. INTRODUCTION

Image aesthetics assessment (IAA) refers to evaluating the quality of images based on human perception. With the prevalence of social media, IAA has recently attracted much attention, especially in downstream applications such as image aesthetic enhancement [1], and aesthetic-aware text-to-image generation [2]. Due to the subjective and ambiguous nature of the definition of aesthetics, the "standards" of image aesthetics are usually determined by opinion scores from different reviewers. Based on these opinion scores, IAA can be treated as a data-driven problem where the ground truth is either the mean opinion score (MOS) or the distribution of opinion scores (DOS).

With direct supervision solely from MOS or DOS, various IAA methods were proposed to extract local to global [3], low to high-level features [4], and address layout [5] to themeaware [6] image aesthetics. However, direct supervision from MOS or DOS may suffer from a lack of details regarding how these decisions are made. User comments associated with



Fig. 1. Example images with their corresponding image ID, ground truth MOS, and selected user comments from the AVA [7] and AVA-Comments [8] datasets.

the images could be utilized to provide additional aesthetic guidance. Fig. 1 shows two example images and some of their corresponding user comments from the AVA [7] and AVA-Comments [8] datasets, respectively. Comments keywords such as "phenomenal", "magical", and "love" for the left image and "blurry", "out of focus", and "messy" for the right image express strong inherent sentiments that could be potentially beneficial for IAA.

Recently, large-scale pre-trained models [9], [10] have demonstrated a strong capability in providing rich transferable knowledge for downstream tasks. Learnable queries and prompts [10]–[12] are shown to be effective ways to extract useful task-specific features from such pre-trained backbones for different modalities. Therefore, in this paper, we propose to utilize <u>multi-modal</u> learnable <u>queries</u> (MMLQ) with largescale frozen visual and textual encoders to extract multimodal aesthetic features from both input images and their associated user comments. With a proper design for the multimodal interaction blocks (MMIB) selected with comprehensive experiments, our proposed MMLQ efficiently extracts and processes multi-modal aesthetic features and reaches new state-of-the-art performance on multi-modal IAA.

This research/project is supported, in part, by the National Research Foundation, Singapore and DSO National Laboratories under the AI Singapore Programme (AISG Award No: AISG2-RP-2020-019); Alibaba Group through Alibaba Innovative Research (AIR) Program and Alibaba-NTU Singapore Joint Research Institute (JRI) (Alibaba-NTU-AIR2019B1), Nanyang Technological University, Singapore; the RIE 2020 Advanced Manufacturing and Engineering (AME) Programmatic Fund (No. A20G8b0102), Singapore.

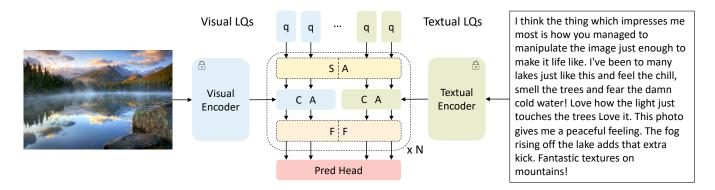


Fig. 2. The overall structure of the proposed multi-modal learnable queries (MMLQ) method for IAA. The visual and textual LQs learn visual and textual aesthetic features through a replaceable self-attention layer, a separate multi-modal cross-attention layer with corresponding visual and textual pre-trained features, and a replaceable feed-forward layer. Finally, the averaged visual LQs and the averaged textual LQs are concatenated and fed into linear layers followed by Softmax to output the estimated aesthetic DOS of the input image.

II. RELATED WORKS

Early works [13], [14] of IAA attempted to develop handcrafted features corresponding to human-understandable photographic rules summarized by professional photographers. However, such photographic rules may not cover implicit aesthetic patterns that are difficult to summarize using human language. Consequently, later works [3]–[6] proposed various deep learning models to capture such implicit aesthetic features showing promising results. Recently, as the prevalence of large-scale pretraining, frozen pre-trained image encoders [15]–[17] have demonstrated an outstanding capability in providing rich transferable knowledge for IAA. Learnable queries [17] is one efficient solution to extract relevant aesthetic features from such frozen image encoders.

With additional aesthetic guidance from user comments, a few recent works [18], [19] attempted to extract multi-modal aesthetic features. Zhu *et al.* [18] extracted multi-modal aesthetic features with attribute-based cross-modal attention and a gate unit. Li *et al.* [19] extracted attribute-grounded multimodal aesthetic features with multi-modal memory network and cross-modal memory attention. However, their methods require additional pre-training on aesthetic attributes and suffer from performance degradation for images without dominant attributes. Unlike these attribute-based methods, we propose to utilize multi-modal learnable queries without attribute guidance to extract more diverse multi-modal aesthetic features from patch-level image features and token-level comment features with frozen visual and textual encoders.

III. THE PROPOSED APPROACH

In this section, we present more details about our proposed MMLQ method with an overall structure shown in Fig. 2.

A. Multi-modal Pre-trained Features

For a given image I, a frozen pre-trained vision transformer (ViT) is employed to split the processed image into N_p patch tokens and a prepend [CLS] token. The extracted pre-trained image features are a collection of visual token embeddings:

$$\boldsymbol{F}_{v} = \{ \boldsymbol{v}_{i} \}_{i=1}^{N_{p}+1}, \tag{1}$$

where $v_i \in \mathbb{R}^{H_v}$ with H_v denoting the size of the visual features. Meanwhile, we accumulate all corresponding user comments on the given image I into a long user comment C. A frozen pre-trained text encoder is employed to encode the comment into a collection of token-level embeddings:

$$F_t = \{t_j\}_{j=1}^{N_w},\tag{2}$$

where $t_j \in \mathbb{R}^{H_t}$ with H_t denoting the size of the textual features. N_w denotes the max comment length allowed including both word-level and special tokens at the beginning and end of the sentence (*i.e.*, [CLS] and [SEP]). Comment lengths longer than N_w are truncated to N_w and comment lengths shorter than N_w are filled with [PAD] tokens till N_w .

B. Multi-modal Interaction Block

Before the first multi-modal interaction block (MMIB), a set of learnable queries (LQs) are created to extract visual and textual aesthetic features, respectively. Specifically, they are a set of learnable embeddings that are shared among samples:

$$\boldsymbol{E}_{v} = \{\boldsymbol{e}_{k}\}_{k=1}^{N_{v}}, \boldsymbol{E}_{t} = \{\boldsymbol{e}_{l}\}_{l=1}^{N_{t}},$$
(3)

where $e_k, e_l \in \mathbb{R}^{H_q}$ are visual and textual LQs with H_q denoting the query embedding size. N_v and N_t denote the number of visual and textual LQs, respectively. The LQs are then normalized with separate layer normalization.

In each MMIB, both visual and textual LQs first go through a replaceable multi-head self-attention (SA) layer. The added SA layer could be shared among multi-modal LQs or separated based on modality, which can be expressed as:

$$\boldsymbol{Q}_{mh}, \boldsymbol{K}_{mh}, \boldsymbol{V}_{mh} = \boldsymbol{E}_m \boldsymbol{W}_{mh}^Q, \boldsymbol{E}_m \boldsymbol{W}_{mh}^K, \boldsymbol{E}_m \boldsymbol{W}_{mh}^V, \quad (4)$$

$$\boldsymbol{A}_{mh} = \text{Softmax}(\frac{\boldsymbol{Q}_{mh}\boldsymbol{K}_{mh}}{\sqrt{d}})\boldsymbol{V}_{mh},$$
 (5)

$$\boldsymbol{E}_{m} = \text{LN}(\text{Concat}(\{\boldsymbol{A}_{mh}\}_{h}^{N_{h}})\boldsymbol{W}_{m}^{O} + \boldsymbol{E}_{m}), \qquad (6)$$

where E_m denotes either E_v or E_t in a separate SA layer while $E_m = \text{Concat}(E_v, E_t) \in \mathbb{R}^{(N_v+N_t) \times H_q}$ in a shared SA layer. Weight matrices $W_{mh}^Q, W_{mh}^K, W_{mh}^V \in \mathbb{R}^{H_q \times d}$ are employed to get down-sampled embeddings Q_{mh}, K_{mh}, V_{mh} . *d* is the hidden size of each head, and the scaling of $\frac{1}{\sqrt{d}}$ is to improve training stability. Finally, weight matrice $W_m^O \in \mathbb{R}^{(N_h \times d) \times H_q}$ is employed to transform the concatenated multihead attention results into the original dimension H_q of E_m , which is added into the original E_m followed by a layer normalization (LN) to get the new E_m .

After the replaceable SA layer, the visual and textual LQs would extract aesthetic features from pre-trained visual and textual features respectively through a separate multi-head cross-attention (CA) layer. Different from the SA layer, keys and values are constructed from the pre-trained visual or textual features, which can be expressed as:

$$\boldsymbol{Q}_{mh}, \boldsymbol{K}_{mh}, \boldsymbol{V}_{mh} = \boldsymbol{E}_m \boldsymbol{W}_{mh}^Q, \boldsymbol{F}_m \boldsymbol{W}_{mh}^K, \boldsymbol{F}_m \boldsymbol{W}_{mh}^V, \quad (7)$$

where *m* denotes *v* or *t*. Weight metrices $\boldsymbol{W}_{mh}^{Q} \in \mathbb{R}^{H_q \times d}$, $\boldsymbol{W}_{vh}^{K}, \boldsymbol{W}_{vh}^{V} \in \mathbb{R}^{H_v \times d}$, $\boldsymbol{W}_{th}^{K}, \boldsymbol{W}_{th}^{V} \in \mathbb{R}^{H_t \times d}$ are employed to transform LQs \boldsymbol{E}_m , visual features \boldsymbol{F}_v , textual features \boldsymbol{F}_t , respectively. Then, $\boldsymbol{Q}_{mh}, \boldsymbol{K}_{mh}, \boldsymbol{V}_{mh}$ go through a similar multi-head attention and an add & norm procedure as illustrated in equations 5, 6 to obtain the new \boldsymbol{E}_m .

Followed by the replaceable SA layer and the separate CA layer, a replaceable feed-forward (FF) layer is added to further process the LQs. It comprises two linear layers, a GELU activation [20], and an add & norm procedure as in the SA and CA layers, which can be expressed as:

$$\boldsymbol{E}_m = \text{LN}(\text{FC}(\text{GELU}(\text{FC}(\boldsymbol{E}_m))) + \boldsymbol{E}_m), \quad (8)$$

where the LQs are projected to a larger intermediate dimension $H_i = 4 \times H_q$, and then back to H_q . Similar to the SA layer, the added FF layer could be shared among multi-modal LQs or separated based on modality.

C. Prediction Head for IAA

After N MMIBs, both visual and textual LQs accumulate adequate aesthetic patterns for the final prediction. We take the average of LQs within each modality and concatenate the two averaged LQs. One linear layer (output dimension of H_q) with GELU activation and another linear layer (output dimension of 10) with Softmax activation are employed on the concatenated LQs to output the final prediction:

$$\boldsymbol{E}_a = \operatorname{Concat}(\bar{\boldsymbol{E}}_v, \bar{\boldsymbol{E}}_t), \tag{9}$$

$$\boldsymbol{D}_a = \operatorname{Softmax}(\operatorname{FC}(\operatorname{GELU}(\operatorname{FC}(\boldsymbol{E}_a)))), \quad (10)$$

where $\bar{E}_v, \bar{E}_t \in \mathbb{R}^{H_q}$ denote the averaged visual and textual LQs, respectively. $E_a \in \mathbb{R}^{2H_q}$ denotes the concatenated multimodal aesthetic features. $\hat{D}_a \in \mathbb{R}^K$ denotes the predicted K-scale aesthetic DOS. Following previous works [5], [18], [19], we adopt Earth Mover's Distance (EMD) loss to optimize the prediction:

$$\mathcal{L}(\boldsymbol{D}_a, \hat{\boldsymbol{D}}_a) = \sqrt{\frac{1}{K} \sum_{k=1}^{K} |CDF_{\boldsymbol{D}_a}(k) - CDF_{\hat{\boldsymbol{D}}_a}(k)|^2}, \quad (11)$$

where CDF_{D_a} and $CDF_{\hat{D}_a}$ are cumulative density functions for the ground truth and predicted aesthetic DOS, respectively.

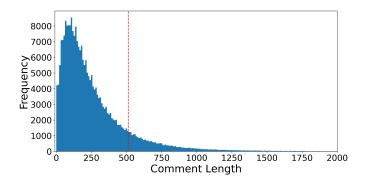


Fig. 3. The histogram of the accumulated comment lengths for each image in AVA-Comments [8]. The vertical dotted line in red indicates a comment length of 512, which is the maximum comment length (N_w) allowed in our experiments.

IV. EXPERIMENTAL EVALUATION

A. Dataset

The dataset we use for experiments is the benchmark IAA dataset, the AVA dataset [7]. It contains more than 250,000 images downloaded from the DPChallenge website, where each image received 78 to 549 aesthetic scores (average of 210) on a scale of 1 to 10, where 1 and 10 denote the lowest and highest aesthetics, respectively. The AVA-Comments [8] dataset provides the corresponding user comments on the images in AVA, which were crawled from the original links of the images with a histogram of accumulated comment length for each image as in Fig 3. We use the same split as in [5], where 235,510 images are used for training, and 19,998 images are used for testing.

B. Experiment Settings

Following [10], [17], we set the query hidden size H_q to 768, and the default number of visual and textual queries N_v, N_t to 2. We use $N_h = 12$ heads in multi-head attention layers, yielding a hidden size d = 64 for each head. For input images, we only apply horizontal flipping with p = 0.5 during training and directly resize the image to 224×224 . Frozen pre-trained ViTs with 14×14 patch sizes are applied as the visual encoder, resulting in $N_p = 16 \times 16 = 256$ patches for each input image. For input user comments, the frozen text encoder we adopt is BERT_{base} [24] which outputs token-level textual features with $H_t = 768$. The max comment length N_w is set to the maximum length allowed in BERT_{base} (*i.e.*, 512), approximately the 90th percentile of the histogram in Fig 3. We train MMLQ with a batch size of 128 for 10 epochs with the Adam optimizer. The learning rate is initially set to 3×10^{-5} . and multiplied by 0.1 every two epochs.

C. Comparison with State-of-the-art Methods

We compare the performance of MMLQ with previous imagebased and multi-modal methods in Table I. Following previous works [5], [18], [19], we evaluate MMLQ with binary accuracy (Acc) for binary aesthetic classification (where a MOS of 5 is the boundary); with Spearman's rank correlation coefficient

 TABLE I

 Comparison with the state-of-the-art methods on the train-test split from [5].

Methods	Modality	Input size	SRCC↑	PLCC↑	$Acc(\%)\uparrow$	MSE↓	EMD↓
NIMA [21]	Image	224×224	0.612	0.636	81.51	-	0.050
AFDC [22]	Image	320×320	0.649	0.671	83.24	0.271	0.045
HLA-GCN [5]	Image	300×300	0.665	0.687	84.60	0.255	0.043
KD-IAA [15]	Image	Full resolution	0.732	0.751	85.30	-	-
TCD-IAA [23]	Image	Full resolution	0.767	0.783	86.20	-	-
AAM-Net [18]	Multi-modal	-	0.780	0.803	85.69	0.176	0.037
AMM-Net [19]	Multi-modal	-	0.816	0.830	87.58	0.160	0.035
MMLQ (CLIP)	Multi-modal	224×224	0.876	0.896	89.03	0.094	0.029
MMLQ (EVA-CLIP)	Multi-modal	224×224	0.879	0.899	88.99	0.092	0.028

TABLE II PERFORMANCE WITH DIFFERENT MMIB DESIGN. ✗, ✓, ✓✓ DENOTE NO, SHARED, AND SEPARATE LAYERS, RESPECTIVELY.

SA	FF	SRCC↑	PLCC↑	Acc(%)↑
X	X	0.874	0.894	88.92
X	1	0.876	0.896	89.03
X	11	0.876	0.896	88.96
1	X	0.875	0.894	88.88
1	1	0.874	0.894	88.72
1	\checkmark	0.873	0.893	88.73
11	X	0.873	0.892	88.78
11	1	0.873	0.893	88.81
11	11	0.875	0.894	88.77

(SRCC), Pearson linear correlation coefficient (PLCC), Mean Squared Error (MSE) for MOS regression; with EMD loss for DOS prediction. In general, multi-modal methods have higher performance compared to image-based methods, due to the additional aesthetic knowledge in the user comments. We report the results of MMLQ with ViT-L/14 from CLIP [9] and ViT-G/14 from EVA-CLIP [25], where the former is the default vision encoder in our experiments with a H_v of 1024, and the latter has a H_v of 1408. With multi-modal learnable queries to extract multi-modal aesthetic features, our method reaches state-of-the-art performance with both vision encoders on all the metrics with a low input image resolution (*i.e.*, 224×224). The performance of MMLQ (EVA-CLIP) beats previous methods by 7.7% and 8.3% in terms of SRCC and PLCC, respectively.

D. Ablation Studies

Effects of different MMIB design: We first explore how MMLQ's performance varies with different MMIB designs. Specifically, we set N of MMIBs to 6, and focus on the designing of the self-attention (SA) and feed-forward (FF) layers. Table II shows the performance with no / shared / separate SA layer paired with no / shared / separate FF layer. Overall, MMIB with different designs results in similar performance. It shows the main contribution of MMIB comes from the cross-attention (CA) between multi-modal LQs and their corresponding multi-modal pre-trained features. The best performance occurs when shared FF layers are added after

TABLE III PERFORMANCE WITH DIFFERENT MODALITIES.

Visual	Textual	SRCC↑	PLCC↑	Acc(%)↑
√ ×	× ✓	0.725 0.822	0.743 0.852	85.25 85.90
1	1	0.876	0.896	89.03

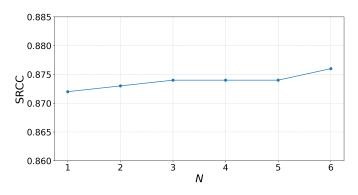


Fig. 4. Performance with different numbers of MMIBs.

the CA layer of each modality. The inferior performance with shared / separate SA layers could be caused by the feature space gap among LQs of different modalities and overemphasis on the difference among LQs of the same modality, respectively.

Effects of different modality: To explore the contributions from each modality, we keep the number of LQs (*i.e.*, N_v or N_t) for one modality unchanged, and remove the LQs, encoder, and cross-attention layer corresponding to the other modality. As shown in Table III, the performance with multimodality is superior to single visual or textual modality, which reflects the complementarity of the two modalities in extracting aesthetic features. Interestingly, the performance of using textual modality only is superior to using visual modality only. It could be attributed to the rich sentiment clues available in user comments that are beneficial for IAA.

Effects of different model complexity: Since model performance is often directly affected by model complexity, we compare model performance with different model complexity. Specifically, we explore the effect of different numbers

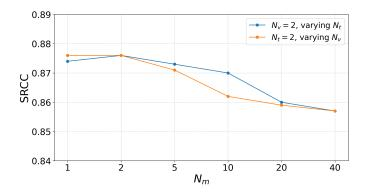


Fig. 5. Performance with different numbers of LQs.

TABLE IV PERFORMANCE WHEN DIFFERENT PORTIONS OF USER COMMENTS ARE AVAILABLE DURING INFERENCE.

Comment(%)	SRCC ↑	PLCC↑	$Acc(\%)\uparrow$
100	0.879	0.899	88.99
60	0.866	0.888	87.71
20	0.818	0.846	83.86

of MMIBs in Fig. 4, and different numbers of LQs in Fig. 5. Surprisingly, involving more LQs tends to degrade the performance of MMLQ. It could be due to the additional knowledge captured by additional LQs being redundant for image aesthetics. On the contrary, the performance of MMLQ is fairly stable with varying N. These observations demonstrate the effectiveness of a limited number of MMIBs and LQs in capturing adequate visual and textual aesthetic features.

E. Example Results

Several example results of MMLQ (EVA-CLIP) on images from the test set of AVA are shown in Fig 6. The examples cover a wide range of aesthetic levels (*i.e.*, relatively high, moderate, and low ground truth MOSs from top row to bottom row) and visual content (*e.g.*, landscape, humans, animals, plants, objects, *etc.*). The small errors between their predicted and ground truth MOSs demonstrate the strong capability of MMLQ in IAA for images with various aesthetic levels and visual content.

F. Limitation

Although multi-modal IAA methods [18], [19] like MMLQ demonstrate extraordinary performance in IAA, they share a common practical limitation of unpredictable performance when only a limited portion of user comments are available. In Table IV, we compare the performance of MMLQ (EVA-CLIP) when different portions of user comments are available during inference. It can be observed that the performance of MMLQ does degrade as fewer user comments are available. It could be due to the mismatch in sentiment between the randomly selected comments and all comments which is critical in IAA because everyone's opinion matters. Nevertheless, with only 20% of the user comments during inference, the performance



Fig. 6. Example results on images from the test set of the AVA dataset with MMLQ. The blue and (green) numbers below each image indicate their corresponding predicted and (ground truth) aesthetic MOSs, respectively.

of MMLQ still outperforms previous multi-modal IAA methods in terms of SRCC and PLCC, indicating the effectiveness of MMLQ in capturing multi-modal aesthetic details for IAA.

V. CONLUSION AND FUTURE WORK

In the paper, we propose the multi-modal learnable queries (MMLQ) method, which adopts learnable queries with frozen image and text encoders to efficiently extract multi-modal aesthetic features from input images and their associated user comments. Extensive experiments have demonstrated that our proposed MMLQ method largely outperforms existing state-of-the-art IAA methods on the benchmark AVA dataset with user comments provided by the AVA-Comments dataset.

In future research, we plan to tackle the limitations as mentioned in Section IV-F by incorporating additional submodules based on aesthetic-aware image-to-text retrieval or image captioning, both of which no longer rely on explicit corresponding user comments during inference.

REFERENCES

- L. Li, D. Liang, Y. Gao, S.-J. Huang, and S. Chen, "All-e: Aestheticsguided low-light image enhancement," *arXiv preprint arXiv:2304.14610*, 2023.
- [2] J. Xu, X. Liu, Y. Wu, Y. Tong, Q. Li, M. Ding, J. Tang, and Y. Dong, "Imagereward: Learning and evaluating human preferences for text-toimage generation," *arXiv preprint arXiv:2304.05977*, 2023.
- [3] X. Lu, Z. Lin, H. Jin, J. Yang, and J. Z. Wang, "Rapid: Rating pictorial aesthetics using deep learning," in *Proceedings of the 22nd* ACM international conference on Multimedia, 2014, pp. 457–466.
- [4] V. Hosu, B. Goldlucke, and D. Saupe, "Effective aesthetics prediction with multi-level spatially pooled features," in *proceedings of the IEEE/CVF conference on computer vision and pattern recognition*, 2019, pp. 9375–9383.

- [5] D. She, Y.-K. Lai, G. Yi, and K. Xu, "Hierarchical layout-aware graph convolutional network for unified aesthetics assessment," in *Proceedings* of the IEEE/CVF Conference on Computer Vision and Pattern Recognition, 2021, pp. 8475–8484.
- [6] S. He, Y. Zhang, R. Xie, D. Jiang, and A. Ming, "Rethinking image aesthetics assessment: Models, datasets and benchmarks," in *Proceedings of* the Thirty-First International Joint Conference on Artificial Intelligence, IJCAI-22, 2022, pp. 942–948.
- [7] N. Murray, L. Marchesotti, and F. Perronnin, "Ava: A large-scale database for aesthetic visual analysis," in *Proceedings of the 2012 IEEE Conference on Computer Vision and Pattern Recognition (CVPR'22)*, 2012, pp. 2408–2415.
- [8] Y. Zhou, X. Lu, J. Zhang, and J. Z. Wang, "Joint image and text representation for aesthetics analysis," in *Proceedings of the 24th ACM international conference on Multimedia*, 2016, pp. 262–266.
- [9] A. Radford *et al.*, "Learning transferable visual models from natural language supervision," in *Proceedings of the 2021 International Conference* on Machine Learning (ICML'21), 2021, pp. 8748–8763.
- [10] J. Li, D. Li, S. Savarese, and S. Hoi, "Blip-2: Bootstrapping languageimage pre-training with frozen image encoders and large language models," *arXiv preprint arXiv:2301.12597*, 2023.
- [11] P. Liu, W. Yuan, J. Fu, Z. Jiang, H. Hayashi, and G. Neubig, "Pretrain, prompt, and predict: A systematic survey of prompting methods in natural language processing," *ACM Computing Surveys*, vol. 55, no. 9, pp. 1–35, 2023.
- [12] D. Ng, C. Zhang, R. Zhang, Y. Ma, F. Ritter-Gutierrez, T. H. Nguyen, C. Ni, S. Zhao, E. S. Chng, and B. Ma, "Are soft prompts good zeroshot learners for speech recognition?" *arXiv preprint arXiv:2309.09413*, 2023.
- [13] R. Datta, D. Joshi, J. Li, and J. Z. Wang, "Studying aesthetics in photographic images using a computational approach," in *Computer Vision–ECCV 2006: 9th European Conference on Computer Vision*, *Graz, Austria, May 7-13, 2006, Proceedings, Part III 9.* Springer, 2006, pp. 288–301.
- [14] Y. Ke, X. Tang, and F. Jing, "The design of high-level features for photo quality assessment," in 2006 IEEE Computer Society Conference on Computer Vision and Pattern Recognition (CVPR'06), vol. 1. IEEE, 2006, pp. 419–426.
- [15] J. Hou, H. Ding, W. Lin, W. Liu, and Y. Fang, "Distilling knowledge from object classification to aesthetics assessment," *IEEE Transactions* on Circuits and Systems for Video Technology, vol. 32, no. 11, pp. 7386– 7402, 2022.
- [16] Z. Xiong, H. Yu, and Z. Shen, "Federated learning for personalized image aesthetics assessment," in 2023 IEEE International Conference on Multimedia and Expo (ICME). IEEE, 2023, pp. 336–341.
- [17] Z. Xiong, Y. Zhang, Z. Shen, P. Ren, and H. Yu, "Image aesthetics assessment via learnable queries," arXiv preprint arXiv:2309.02861, 2023.
- [18] T. Zhu, L. Li, P. Chen, J. Wu, Y. Yang, Y. Li, and Y. Guo, "Attributeassisted multimodal network for image aesthetics assessment," in 2023 IEEE International Conference on Multimedia and Expo (ICME). IEEE, 2023, pp. 2477–2482.
- [19] L. Li, T. Zhu, P. Chen, Y. Yang, Y. Li, and W. Lin, "Image aesthetics assessment with attribute-assisted multimodal memory network," *IEEE Transactions on Circuits and Systems for Video Technology*, 2023.
- [20] D. Hendrycks and K. Gimpel, "Gaussian error linear units (gelus)," arXiv preprint arXiv:1606.08415, 2016.
- [21] H. Talebi and P. Milanfar, "Nima: Neural image assessment," *IEEE transactions on image processing*, vol. 27, no. 8, pp. 3998–4011, 2018.
- [22] Q. Chen, W. Zhang, N. Zhou, P. Lei, Y. Xu, Y. Zheng, and J. Fan, "Adaptive fractional dilated convolution network for image aesthetics assessment," in *Proceedings of the IEEE/CVF Conference on Computer Vision and Pattern Recognition*, 2020, pp. 14114–14123.
- [23] J. Hou, W. Lin, Y. Fang, H. Wu, C. Chen, L. Liao, and W. Liu, "Towards transparent deep image aesthetics assessment with tag-based content descriptors," *IEEE Transactions on Image Processing*, 2023.
- [24] J. Devlin, M.-W. Chang, K. Lee, and K. Toutanova, "Bert: Pre-training of deep bidirectional transformers for language understanding," *arXiv* preprint arXiv:1810.04805, 2018.
- [25] Y. Fang, W. Wang, B. Xie, Q. Sun, L. Wu, X. Wang, T. Huang, X. Wang, and Y. Cao, "Eva: Exploring the limits of masked visual representation learning at scale," in *Proceedings of the IEEE/CVF Conference on Computer Vision and Pattern Recognition*, 2023, pp. 19358–19369.