Improving Fairness and Privacy in Selection Problems

Mohammad Mahdi Khalili,¹ Xueru Zhang, ² Mahed Abroshan, ³ Somayeh Sojoudi ⁴

¹ CIS Department, University of Delaware, Newark, DE, USA

² EECS Department, University of Michigan, Ann Arbor, MI, USA

³ Alan Turing Institute, London, UK

⁴ EECS Department, University of California, Berkeley, CA, USA

khalili@udel.edu, xueru@umich.edu, mabroshan@turing.ac.uk, sojoudi@berkeley.edu

Abstract

Supervised learning models have been increasingly used for making decisions about individuals in applications such as hiring, lending, and college admission. These models may inherit pre-existing biases from training datasets and discriminate against protected attributes (e.g., race or gender). In addition to unfairness, privacy concerns also arise when the use of models reveals sensitive personal information. Among various privacy notions, differential privacy has become popular in recent years. In this work, we study the possibility of using a differentially private exponential mechanism as a postprocessing step to improve both fairness and privacy of supervised learning models. Unlike many existing works, we consider a scenario where a supervised model is used to select a limited number of applicants as the number of available positions is limited. This assumption is well-suited for various scenarios, such as job application and college admission. We use "equal opportunity" as the fairness notion and show that the exponential mechanisms can make the decisionmaking process perfectly fair. Moreover, the experiments on real-world datasets show that the exponential mechanism can improve both privacy and fairness, with a slight decrease in accuracy compared to the model without post-processing.

Area: ML: Ethics – Bias, Fairness, Transparency & Privacy

1 Introduction

Machine learning (ML) algorithms trained based on realworld datasets have been used in various decision-making applications (e.g., job applications and criminal justice). Due to the pre-existing bias in the datasets, the decision-making process can be biased against protected attributes (e.g., race and gender). For example, COMPAS (Correctional Offender Management Profiling for Alternative Sanctions) recidivism prediction tool used as part of inmate parole decisions by courts in the United States has been shown to have a substantially higher false positive rate on African Americans compared to White people [8]. In speech recognition, products such as Amazon's Alexa and Google Home can have accent bias, with Chinese-accented and Spanish-accented English hardest to understand [14]. Amazon had been using automated software since 2014 to assess applicants' resumes, which was found to be biased against women [7].

There are various potential causes for such discrimination. Bias can be introduced when the data is collected. For instance, if a group (i.e., a majority group) contributes more to the dataset as compared to another group (i.e., a minority group), then the model trained based on the dataset could be biased in favor of the majority group, and this group may experience a higher accuracy. Even if the data collection procedure is unbiased, the data itself may be biased, e.g., the labels in the training dataset may exhibit bias if they are provided based on an agent's opinion [16].

The fairness issue has been studied extensively in the literature. A variety of fairness notions have been proposed to measure the unfairness, and they can be roughly classified into two families: *individual fairness* and *group fairness*. Individual fairness is in pursuit of equity in the individuallevel, that it requires any two similar individuals to be treated similarly [4, 18, 12]. Group fairness aims to achieve a certain balance in the group-level, that the population is partitioned into a small number of protected groups and it requires a certain statistical measure (e.g., positive classification rates, true positive rates, etc.) to be approximately equalized across different protected groups [34, 13, 5, 33, 36]. There are mainly three approaches to improving fairness [35]:

- i) *Pre-processing:* modifying the training datasets to remove the discrimination before training an ML model [20, 32];
- ii) *In-processing:* imposing certain fairness criterion or modifying the loss function during the training process [1, 31];
- iii) *Post-processing:* altering the output of an existing algorithm to satisfy the fairness requirements [13, 25].

In this work, we focus on group fairness and use the postprocessing approach to improving the fairness of a supervised learning algorithm.

In addition to unfairness issues, privacy concerns may incur when making decisions based on individuals' sensitive data. Consider a lending scenario where the loan approval decision is made based on an applicant's credit score. The decision-making outcome can reflect the applicant's financial situation and hence compromise his/her privacy.

Various privacy-preserving techniques have emerged in recent years to protect individual privacy, such as randomizing or anonymizing sensitive data [22, 27, 37, 28]. Among them, differential privacy [9] as a statistical notion of privacy has been extensively studied and deployed in practice.

Copyright © 2021, Association for the Advancement of Artificial Intelligence (www.aaai.org). All rights reserved.

It ensures that no one, from an algorithm's outcome, can infer with substantial higher confidence than random guessing whether a particular individual's data was included in the data analysis. Various mechanisms have been developed to generate differentially private outputs such as *exponential mechanism* [23] and *Laplace mechanism* [11].

In this paper, we consider a scenario where a decisionmaker (e.g., company) aims to accept m > 1 people from an applicant pool. This scenario can be referred to as a selection problem. Each applicant has a hidden qualification state (e.g., capability for tasks) and observable features (e.g., GPA, interview performance). Suppose there is a supervised learning model that has been trained in advance and can be used for assigning each applicant a qualification score based on the features and queried by the decision-maker. These qualification scores can represent the likelihood that applicants are qualified, and the decision-maker selects m applicants solely based on the qualification scores. During this process, privacy and fairness concerns may arise. As such, the decision maker's goal is to select m applicants among those that are most likely to be qualified, and at the same time, preserve individual privacy and satisfy a fairness constraint. Moreover, we allow the already trained supervised learning model to be a "black-box"; the decision-maker has no access to the model parameters and can only use it to observe an applicant's score. Within this context, we study the possibility of using an exponential mechanism as a postprocessing scheme to improve both the privacy and fairness of the pre-trained supervised learning model. We consider "equal opportunity" as the notion of fairness¹ and examine the relationship between fairness, privacy, and accuracy.

Related work. The most related works of this paper are [13, 15, 6, 24, 21]. Kleinberg and Raghavan [21] study the effects of implicit bias on selection problems, and explore the role of the Rooney Rule in this process. They show that the Rooney Rule can improve both the decision maker's utility and the disadvantaged group's representation. However, neither the fairness notion nor the privacy issues are considered in this work. Hardt et al. in [13] introduce the notion of equal opportunity and develop a post-processing algorithm to improve the fairness of a supervised learning model. This work solely focuses on the fairness issue and does not provide any privacy guarantee. Cummings et al. in [6] study fairness in supervised learning and its relationship to differential privacy. In particular, they show that it is *impossible* to train a differentially private classifier that satisfies exact (perfect) fairness and achieves a higher accuracy than a constant classifier. Therefore, many works in the literature have focused on developing approximately fair and differentially private algorithms. For instance, [30] introduces an algorithm to train a differentially private logistic regression model that is approximately fair. Jagielski et al. [15] develop post-processing and in-processing algorithms to train a classifier that satisfies approximate fairness and protects the privacy of protected attributes (not the training data). [24] considers the notion of *local* differential privacy

and aims to learn a fair supervised model from the data with the noisy and differentially private protected attributes. Similarly, [29, 19, 2] focus on fair learning using noisy protected attributes but without a privacy guarantee.

Main contributions. Most of the existing work aims to learn a model that minimizes the expected loss (e.g., classification error) over the entire population under certain fairness constraints. In settings such as hiring, lending, and college admission, it means the decision-maker should accept all the applicants as long as they are likely to be qualified. However, this may not be realistic for many real-world applications, when only a fixed number of positions are available, and only a limited number of applicants can be selected. In this paper, we shall consider this scenario where only a fixed number of people are selected among all applicants. Using equal opportunity as the fairness notion and differential privacy as the privacy notion, we identify sufficient conditions under which the exponential mechanism, in addition to a differential privacy guarantee, can also achieve perfect fairness. Our results show that the negative result shown in [6] (i.e., it is impossible to attain a perfectly fair classifier under differential privacy) does not apply to our setting when the number of acceptance is limited. In summary, our main contributions are as follows:

- We show that although the exponential mechanism has been designed and used mainly for preserving individual privacy, it is also effective in improving fairness. The sufficient conditions under which the exponential mechanism can achieve *perfect* fairness are identified.
- We show that the accuracy of a supervised learning model after using the exponential mechanism is monotonic in privacy leakage, which implies that the improvement of fairness and privacy is at the cost of accuracy.
- Unlike [6], in our setting, we show that compared to other trivial algorithms (e.g., uniform random selection) that are perfectly fair, the exponential mechanism can achieve a higher accuracy while maintaining perfect fairness.

The remainder of the paper is organized as follows. We present our model in Section 2. The relation between fairness, privacy and accuracy is examined in Section 3. The generalization to a scenario with m available positions is discussed in Section 4. We present the numerical experiments in Section 5 and conclude the paper in Section 6.

2 Model

Consider a scenario where *n* individuals indexed by $\mathcal{N} = \{1, 2, \dots, n\}$ apply for some jobs/tasks. Each individual *i* can be characterized by a tuple (X_i, A_i, Y_i) , where $Y_i \in \{0, 1\}$ is the hidden qualification state representing whether *i* is qualified $(Y_i = 1)$ for the position or not $(Y_i = 0), X_i \in \mathcal{X}$ is the observable features and $A_i \in \{0, 1\}$ is the protected attribute (e.g., race, gender) indicating the group membership of individual *i*. Tuples $\{(X_i, A_i, Y_i) | i = 1, \dots, n\}$ are i.i.d. random variables following some distribution F. We allow X_i to be correlated with A_i , and it may include A_i as well. The decision-maker observes the applicants' features and aims to select *m* people that are most likely to be qualified and satisfy certain privacy and fairness constraints.

¹We discuss the generalization of our results to demographic parity in the appendix.

Pre-trained model and qualification scores. We assume there is a supervised learning model $r : \mathcal{X} \to \mathcal{R}$ that has been trained in advance and can be queried by the decisionmaker. It takes features of each applicant as input, and outputs a qualification score indicating the likelihood that the applicant is qualified. Let $\mathcal{R} := \{\rho_1, \ldots, \rho_{n'}\} \subset [0, 1]$ be a set of all possible values for the qualification score, and define $R_i = r(X_i)$ as individual *i*'s qualification score. The higher R_i implies individual *i* is more likely to be qualified, i.e., $Y_i = 1$. Note that R_i depends on A_i through X_i since X_i and A_i are correlated, and X_i may include A_i . Without loss of generality, let $\rho_1 = 0$ and $\rho_{n'} = 1$.

Selection procedure. Let $\mathbf{D} = (X_1, \ldots, X_n)$ be a database that includes all the applicants' features, and D be its realization. D is the only information that the decision-maker can observe about applicants. The decision-maker first generates all applicants' qualification scores using pre-trained model $r(\cdot)$, and then uses these scores (R_1, \ldots, R_n) to select m individuals. We first focus on a case when m = 1, i.e., only one applicant is selected, even though there could be more than one qualified applicant in the applicant pool. The generalization to m > 1 is studied in Section 4.

For notational convenience, we further define tuple (X, A, Y) as a random variable that also follows distribution F, and R = r(X). Denote (x, a, y) as a realization of (X, A, Y). Similar to [13], we assume F can be learned during the training process and is known to the decision-maker.

2.1 Differential privacy

Let $x_i \in \mathcal{X}$ be the observable features of individual i, and $D = (x_1, x_2, \ldots, x_n)$ be a database which includes all individuals' data. Moreover, $\mathcal{D} = \{(\hat{x}_1, \hat{x}_2, \ldots, \hat{x}_n) | \hat{x}_i \in \mathcal{X}\}$ denotes the set of all possible databases.

Definition 1 (Neighboring Databases). Two databases $D = (x_1, \ldots, x_n)$ and $D' = (x'_1, \ldots, x'_n)$ are neighboring databases if they differ only in one data point, noted as $D \sim D'$, i.e.,

$$\exists i \in \mathcal{N} \text{ s.t. } x_i \neq x'_i \text{ and } x_j = x'_j \forall j \neq i$$

Definition 2 (Differential Privacy [9]). A randomized algorithm \mathcal{M} is ϵ -differentially private if for any two neighboring databases D and D' and for any possible set of output $\mathcal{W} \subseteq Range(\mathcal{M})$, it holds that $\frac{\Pr\{\mathcal{M}(D) \in \mathcal{W}\}}{\Pr\{\mathcal{M}(D') \in \mathcal{W}\}} \leq \exp{\{\epsilon\}}$.

Privacy parameter $\epsilon \in [0, \infty)$ can be used to measure privacy leakage; the smaller ϵ corresponds to the stronger privacy guarantee. For sufficiently small ϵ , the distribution of output remains almost the same as a single data point in the database changes. It suggests that an attacker cannot infer the input data with high confidence after observing the output; thus, individual privacy is preserved. Next, we introduce a notable mechanism that can achieve differential privacy.

Definition 3 (Exponential mechanism [23]). Denote $\mathcal{O} = \{o_1, \ldots, o_{\hat{n}}\}$ as the set of all possible outputs of algorithm \mathcal{M} , and $v : \mathcal{O} \times \mathcal{D} \to \mathbb{R}$ as a score function, where a higher value of $v(o_i, D)$ implies that output o_i is more appealing under database D. Let $\Delta = \max_{i, D \sim D'} |v(o_i, D) - v(o_i, D')|$ be defined as the sensitivity of score function.

Then, exponential mechanism $\mathscr{M} : \mathcal{D} \to \mathcal{O}$ that satisfies ϵ -differential privacy selects $o_i \in \mathcal{O}$ with probability $\Pr{\mathscr{M}(D) = o_i} = \frac{\exp{\{\epsilon \cdot \frac{v(o_i,D)}{2\Delta}\}}}{\sum_{i=1}^{n} \exp{\{\epsilon \cdot \frac{v(o_j,D)}{2\Delta}\}}}.$

2.2 Make selections using exponential mechanism

Given a set of qualification scores (R_1, \ldots, R_n) generated from a pre-trained model $r(\cdot)$, the decision-maker selects an individual based on them, and meanwhile tries to preserve privacy with respect to database $\mathbf{D} = (X_1, \ldots, X_n)$. To this end, the decision-maker makes a selection using the exponential mechanism with score function $v : \mathcal{N} \times \mathcal{D} \rightarrow [0, 1]$, where $\mathcal{D} = \mathcal{X}^n$ is the set of all possible databases.

One natural choice of the score function would be $v(i, D) = r(x_i)$, i.e., an applicant with a higher qualification score is more likely to be selected. Because $0 \le r(x) \le 1$, for all $x \in \mathcal{X}$, the sensitivity of score function v(i, D) is $\Delta = \max_{i, D \sim D'} |v(i, D) - v(i, D')| = 1$.

Let $\mathscr{A}_{\epsilon} : \mathcal{D} \to \mathcal{N}$ be an ϵ -differentially private exponential mechanism used by the decision-maker to select one individual. Using $\mathscr{A}_{\epsilon}(\cdot)$, after observing realizations of (R_1, R_2, \ldots, R_n) , individual $i \in \mathcal{N}$ is selected with probability $\Pr{\{\mathscr{A}_{\epsilon}(D) = i\}} = \frac{\exp{\{\epsilon \cdot \frac{r_i}{2}\}}}{\sum_{j \in \mathcal{N}} \exp{\{\epsilon \cdot \frac{r_j}{2}\}}}$, where r_i is the realization of random variable R_i . For each individual i, define a Bernoulli random variable $I_{i,\epsilon} \in \{0,1\}$ indicating whether i is selected $(I_{i,\epsilon} = 1)$ under algorithm $\mathscr{A}_{\epsilon}(\cdot)$ or not $(I_{i,\epsilon} = 0)$. We have,

$$\Pr\{I_{i,\epsilon} = 1\}$$

$$= \sum_{(r_1,\dots,r_n)\in\mathcal{R}^n} \Pr\{I_{i,\epsilon} = 1|\cap_{j=1}^n \{R_j = r_j\}\} \cdot \prod_{j=1}^n f_R(r_j)$$

$$= \sum_{(r_1,\dots,r_n)\in\mathcal{R}^n} \frac{\exp\{\epsilon \cdot \frac{r_j}{2}\}}{\sum_{j=1}^n \exp\{\epsilon \cdot \frac{r_j}{2}\}} \cdot \prod_{j=1}^n f_R(r_j),$$

where $f_R(\cdot)$ is the probability mass function (PMF) of random variable R. If we further define random variable $Z_{i,\epsilon} = \frac{\exp\{\epsilon \cdot \frac{R_i}{2}\}}{\sum_{j \in \mathcal{N}} \exp\{\epsilon \cdot \frac{R_j}{2}\}}$ and denote the expectation of $Z_{i,\epsilon}$ by $E\{Z_{i,\epsilon}\}$, then $E\{Z_{i,\epsilon}\} = \Pr\{I_{i,\epsilon} = 1\}$ holds.

2.3 Fairness metric

Based on the protected attribute A, n applicants can be partitioned into two groups. To measure the unfairness between two groups resulted from using algorithm $\mathscr{A}_{\epsilon}(\cdot)$, we shall adopt a group fairness notion. For the purpose of exposition, we focus on one of the most commonly used notions called *equal opportunity* [13]. The generalization to *demographic parity* fairness [10] is discussed in the appendix.

In binary classification, equal opportunity fairness requires that the true positive rates experienced by different groups to be equalized, i.e., $\Pr{\{\hat{Y} = 1 | A = 0, Y = 1\}} =$ $\Pr{\{\hat{Y} = 1 | A = 1, Y = 1\}}$, where \hat{Y} is the predicted label by the classifier. In our problem when the number of acceptance is m = 1, this definition can be adjusted as follows,

Definition 4 (Fairness metric). *Consider an algorithm* \mathcal{M} : $\mathcal{D} \to \mathcal{N}$ *that selects one individual from n applicants. Given*

database **D** and $\mathcal{M}(\cdot)$, for all $i \in \mathcal{N}$ define a Bernoulli random variable K_i such that $K_i = 1$ if $\mathcal{M}(\mathbf{D}) = i$ and $K_i = 0$ otherwise. Then algorithm $\mathcal{M}(\cdot)$ is γ -fair if

$$\Pr\{K_i = 1 | A_i = 0, Y_i = 1\} - \Pr\{K_i = 1 | A_i = 1, Y_i = 1\} = \gamma.$$

Note that $-1 \le \gamma \le 1$, and negative (resp. positive) γ implies that algorithm $\mathscr{M}(\cdot)$ is biased in favor of the group with protected attribute A = 1 (resp. A = 0). In particular, we say $\mathscr{M}(\cdot)$ is *perfectly fair* if $\gamma = 0.^2$

For algorithm $\mathscr{A}_{\epsilon}(\cdot)$ in Section 2.2 that selects an individual using the exponential mechanism, γ in above definition can be equivalently written as

$$E\{Z_{i,\epsilon}|A_i=0, Y_i=1\} - E\{Z_{i,\epsilon}|A_i=1, Y_i=1\} = \gamma.$$
(1)

2.4 Accuracy metric

It is easy to develop trivial algorithms that are both 0differentially private and 0-fair. For example, $\mathscr{A}_0(\cdot)$ which selects one individual randomly and uniformly from \mathcal{N} , or a deterministic algorithm that always selects a particular individual. However, both algorithms do not use qualification scores to make decisions. The primary goal of the decisionmaker that selecting the most qualified individuals is thus undermined. We need to introduce another metric to evaluate the ability of $\mathscr{A}_{\epsilon}(\cdot)$ to select qualified individuals.

Definition 5 (Accuracy). An algorithm $\mathcal{M} : \mathcal{D} \to \mathcal{N}$ that selects one individual from *n* applicants is θ -accurate if

$$\Pr\{Y_{\mathscr{M}(\mathbf{D})} = 1\} = \theta.$$
⁽²⁾

As an example, for algorithm $\mathscr{A}_0(\cdot)$ that selects one individual uniformly at random from \mathcal{N} , it is θ -accurate with $\theta = \Pr\{Y_{\mathscr{A}_0(\mathbf{D})} = 1\} = \Pr\{Y = 1\}$. The goal of this work is to examine whether it is possible to use exponential mechanism to achieve both differential privacy and the *perfect* fairness, while maintaining a sufficient level of accuracy. In the next section, we study the relation between fairness γ , privacy ϵ , and accuracy θ under $\mathscr{A}_{\epsilon}(\cdot)$.

3 Analysis

3.1 Fairness-Privacy Trade-off

To study the relation between the fairness and privacy, let $\gamma(\epsilon) = E\{Z_{i,\epsilon} | A_i = 0, Y_i = 1\} - E\{Z_{i,\epsilon} | A_i = 1, Y_i = 1\}$. Note that $\gamma(\epsilon)$ does not depend on *i* as individuals are i.i.d. Let $\mathscr{A}(\cdot)$ be the algorithm that selects an individual with the highest qualification score and breaks ties randomly and uniformly if more than one individual have the highest qualification score. Define a set of Bernoulli random variables $\{I_i\}_{i=1}^n$ indicating whether individual *i* is selected $(I_i = 1)$ or not $(I_i = 0)$ under algorithm $\mathscr{A}(\cdot)$. Let $N_{\max} = |\{i \in \mathcal{N} | R_i = \max_j R_j\}|$ be the number of individuals who have the highest qualification score, then

$$\Pr\{I_i = 1\} = \sum_{k=1}^{n} \frac{1}{k} \cdot \Pr\{R_i = \max_j R_j, N_{\max} = k\}.$$
 (3)

Define

$$Z_i = \begin{cases} 0 & \text{if } R_i \neq \max_j R_j \\ \frac{1}{N_{\max}} & o.w. \end{cases}$$
(4)

Then it holds that $E\{Z_i\} = \Pr\{I_i = 1\}$. The following lemma characterizes the relation between random variables Z_i and $Z_{i,\epsilon}$, which is essential to prove the next theorem.

Lemma 1 (Sure convergence). Consider two algorithms $\mathscr{A}_{\epsilon}(\cdot)$ and $\mathscr{A}(\cdot)$ and the corresponding random variables $Z_{i,\epsilon}$ and Z_i . The following statements are true,

$$I. Z_{i,\epsilon} \text{ converges surely towards } Z_i \text{ as } \epsilon \to +\infty.$$

$$2. \mathscr{A}(\cdot) \text{ is } \gamma_{\infty}\text{-fair with } \gamma_{\infty} = \lim_{\epsilon \to +\infty} \gamma(\epsilon), \text{ i.e.,}$$

$$\lim_{\epsilon \to +\infty} E\{Z_{i,\epsilon}|A_i = 0, Y_i = 1\} - E\{Z_{i,\epsilon}|A_i = 1, Y_i = 1\}$$

$$= E\{\lim_{\epsilon \to +\infty} Z_{i,\epsilon}|A_i = 0, Y_i = 1\} - E\{\lim_{\epsilon \to +\infty} Z_{i,\epsilon}|A_i = 1, Y_i = 1\}$$

$$= E\{Z_i|A_i = 0, Y_i = 1\} - E\{Z_i|A_i = 1, Y_i = 1\}.$$

Lemma 1 implies that $\lim_{\epsilon \to +\infty} \gamma(\epsilon) = \gamma_{\infty}$ exists. It shows that $\mathscr{A}_{\epsilon}(\cdot)$ using exponential mechanism is equivalent to algorithm $\mathscr{A}(\cdot)$ as $\epsilon \to \infty$. In the next theorem, we identify a sufficient condition under which the exponential mechanism can achieve *perfect* fairness with non-zero privacy leakage.

Theorem 1. There exists $\epsilon_o > 0$ such that $\gamma(\epsilon_o) = 0$ under $\mathscr{A}_{\epsilon_o}(.)$ if both of the following constraints are satisfied: (1) $E\{Z_i|A_i = a, Y_i = 1\} < E\{Z_i|A_i = \neg a, Y_i = 1\},$ (2) $E\{R_i|A_i = a, Y_i = 1\} > E\{R_i|A_i = \neg a, Y_i = 1\},$

where $a \in \{0, 1\}$ and $\neg a = \{0, 1\} \setminus a$.

Constraint (1) above suggests that the applicants with protected attribute $A = \neg a$ are more likely to be selected than those with A = a under algorithm $\mathscr{A}(\cdot)$; Constraint (2) implies that on average the applicants with protected attribute A = a have a higher qualification score than those with $A = \neg a$. These constraints may be satisfied when the applicants with $A = \neg a$, as compared to those with A = a, have the smaller mean but much larger variance in their qualification cores. In Sec. 5, we will show FICO credit score dataset [26] satisfies those constraints for certain social groups.

It is also worth noting that perfect fairness is not always attainable under the exponential mechanism. In the next theorem, we identify sufficient conditions under which it is impossible to achieve the *perfect* fairness using exponential mechanism unless the privacy guarantee is trivial ($\epsilon = 0$).

Theorem 2. Let $f^{a}(\rho) := \Pr\{R = \rho | A = a, Y = 1\}$. If $f^{0}(\rho) - f^{1}(\rho) > f^{0}(\rho') - f^{1}(\rho')$ and $f_{R}(\rho) < f_{R}(\rho')$ for all $\rho > \rho'$, and $f^{0}(\rho) - f^{1}(\rho) \ge 0$ for $\rho = \rho_{2}, ..., \rho_{n'}$, then we have,

1. $\gamma(\epsilon) > 0$ for $\epsilon > 0$, i.e., $\mathscr{A}_{\epsilon}(\cdot)$ is always biased in favor of individuals with protected attribute A = 0. 2. $\gamma(\epsilon) < \gamma_{\infty}, \ \forall \epsilon \ge 0$, i.e., $\mathscr{A}_{\epsilon}(\cdot)$ is always fairer than $\mathscr{A}(\cdot)$.

The first condition implies that among applicants who are qualified, individuals with A = 0 are more likely to have higher qualification scores as compared to individuals with protected attribute A = 1. The second condition implies that most of the applicants have small qualification scores. Under these conditions, an exponential mechanism with $\epsilon > 0$ can

²Note that if algorithm $\mathscr{M}(\cdot)$ selects an individual solely based on i.i.d qualification scores (R_1, \ldots, R_n) and does not differentiate individuals based on their indexes, then $\Pr\{K_i = 1 | A_i = 0, Y_i = 1\} - \Pr\{K_i = 1 | A_i = 1, Y_i = 1\} = \Pr\{K_j = 1 | A_j = 0, Y_j = 1\} - \Pr\{K_j = 1 | A_j = 1, Y_j = 1\}, \forall i, j.$

never achieve perfect fairness. Moreover, it shows that the exponential mechanism can improve fairness compared to the non-private algorithm $\mathscr{A}(\cdot)$ selecting an individual with the highest score.

Theorems 1 and 2 together show that the exponential mechanism may or may not achieve *perfect* fairness. Nevertheless, we can show that always there exists privacy parameter $\bar{\epsilon}$ such that $\mathscr{A}_{\bar{\epsilon}}(\cdot)$ is fairer than non-private $\mathscr{A}(\cdot)$.

Theorem 3. If $\mathscr{A}(\cdot)$ is not 0-fair, then there exists $\hat{\epsilon} \in (0, +\infty)$ such that $|\gamma(\epsilon)| < |\gamma_{\infty}|, \forall \epsilon \in (0, \hat{\epsilon})$.

This section has studied the possibility of using the exponential mechanism to improve both fairness and privacy. Note that even when perfect fairness is attainable, the outcome may not be desirable to the decision-maker if it is not accurate enough. In the next section, we shall take accuracy into account and examine its relation with privacy and fairness.

3.2 Accuracy-Privacy Trade-off

Let $\theta(\epsilon) = \Pr\{Y_{\mathscr{A}_{\epsilon}(\mathbf{D})} = 1\}$ be the accuracy of $\mathscr{A}_{\epsilon}(\cdot)$.

$$\theta(\epsilon) = \sum_{i=1}^{n} \Pr\{Y_i = 1, I_{i,\epsilon} = 1\}$$

=
$$\sum_{i=1}^{n} \Pr\{I_{i,\epsilon} = 1 | Y_i = 1\} \cdot \Pr\{Y_i = 1\}$$

=
$$\Pr\{Y = 1\} \sum_{i=1}^{n} E\{Z_{i,\epsilon} | Y_i = 1\}.$$

Therefore, accuracy maximization is equivalent to maximizing $E\{Z_{i,\epsilon}|Y_i = 1\}$. Since $Z_{i,\epsilon}$ converges surely to Z_i , similar to Lemma 1, we can show that $\lim_{\epsilon \to +\infty} \theta(\epsilon)$ exists and is equal to the accuracy of non-private algorithm $\mathscr{A}(\cdot)$. We further make the following assumption that has been widely used in the literature [17, 3].

Assumption 1. $\frac{\Pr\{R=\rho|Y=1\}}{\Pr\{R=\rho|Y=0\}} \geq \frac{\Pr\{R=\rho'|Y=1\}}{\Pr\{R=\rho'|Y=0\}}, \forall \rho > \rho'.$

Assumption 1, also known as the monotone likelihood ratio property of two PMFs $\Pr\{R = \rho | Y = 1\}$ and $\Pr\{R = \rho | Y = 0\}$, is relatively mild and can be satisfied by various probability distributions including Binomial and Poisson distributions. It implies that a qualified individual is more likely to have a high qualification score. The next theorem characterizes the effect of privacy parameter ϵ on the accuracy of $\mathcal{A}_{\epsilon}(\cdot)$.

Theorem 4. Under Assumption 1, $\theta(\epsilon)$ is increasing in ϵ .

Suppose that the task is to make a selection such that unfairness and privacy leakage are less than or equal to γ_{\max} and ϵ_{\max} , respectively. Then, exponential mechanism $\mathscr{A}_{\epsilon^*}(\cdot)$ has the highest accuracy, where ϵ^* is the solution to (5).

$$\epsilon^* = \arg \max_{\epsilon \le \epsilon_{\max}} \theta(\epsilon), \quad s.t. \quad |\gamma(\epsilon)| \le \gamma_{\max}. \tag{5}$$

Based on Theorem 4, we have the following corollary. **Corollary 1.** *Under Assumption 1,*

$$\epsilon^* = \begin{cases} \epsilon_{\max}, & \text{if } |\gamma(\epsilon_{\max})| \le \gamma_{\max} \\ \max\{\epsilon \le \epsilon_{\max}|\gamma_{\max} = |\gamma(\epsilon)|\}, & o.w. \end{cases}$$

We conclude this section by comparing our results with [6]. Consider a constant algorithm that always selects the first individual. The accuracy of this algorithm is given by $Pr(Y_1 = 1)$, which is equal to the accuracy of algorithm $\mathscr{A}_0(\cdot)$, i.e., $\Pr(Y=1) = \theta(0)$. Moreover, the constant algorithm is perfectly fair. If there exists $\epsilon_o > 0$ such that $\mathscr{A}_{\epsilon_o}(\cdot)$ is perfectly fair, then according to Theorem 4, the accuracy of $\mathscr{A}_{\epsilon_0}(.)$ would be larger than that of $\mathscr{A}_0(\cdot)$, implying that the perfect fair $\mathscr{A}_{\epsilon_{\alpha}}(\cdot)$ is also more accurate than the constant algorithm. In contrast, Cummings et al. in [6] conclude that perfect (exact) fairness is not compatible with differential privacy. Specifically, they show that any differentially private classifier which is perfectly fair would have lower accuracy than a constant classifier. The reason that our conclusion differs from [6] is as follows. [6] studies a classification problem where there is a hypothesis class \mathcal{H} (i.e., a set of possible classifiers) and it aims to select a perfect fair classifier randomly from \mathcal{H} with high accuracy using a differentially private algorithm. In particular, they show that if h is perfectly fair and more accurate than a constant classifier under database D, then there exists another database D' with $D' \sim D$ such that h violates perfect fairness under D'. Because h is selected with zero probability under D', differential privacy is violated, which implies their negative results. In contrast, we focus on a selection problem with a fixed number of approvals using *fixed* supervised learning model $r(\cdot)$. In this case, privacy and perfect fairness can be compatible with each other.

4 Choosing more than one applicant

Our results so far are concluded under the assumption that only one applicant is selected. In this section, we extend our results to a scenario where m > 1 applicants are selected.

To preserve individual privacy, an exponential mechanism is adopted to select m individuals from n applicants based on their qualification scores. Let $S = \{\mathcal{G} | \mathcal{G} \subseteq \mathcal{N}, |\mathcal{G}| = m\}$ be the set of all possible selections, and we index the elements in S by $\mathcal{G}_1, \mathcal{G}_2, \ldots, \mathcal{G}_{\binom{n}{m}}$. Let $\mathscr{B}_{\epsilon}(\cdot)$ be the exponential mechanism that selects m individuals from \mathcal{N} and satisfies ϵ -differential privacy. One choice of score function $v : S \times \mathcal{D} \rightarrow [0, 1]$ is $v(\mathcal{G}_i, \mathbf{D}) = \frac{1}{m} \sum_{j \in \mathcal{G}_i} R_j$, representing the averaged qualification of selected individuals in \mathcal{G}_i .³ The sensitivity of $v(\cdot, \cdot)$ is $\max_{\mathcal{G} \in \mathcal{S}, \mathcal{D} \sim D'} |v(\mathcal{G}, \mathcal{D}) - v(\mathcal{G}, D')| = \frac{1}{m}$. That is, under algorithm $\mathscr{B}_{\epsilon}(\cdot), \mathcal{G}_i$ is selected according to probability

$$\Pr\{\mathscr{B}_{\epsilon}(D) = \mathcal{G}_i\} = \frac{\exp\{\epsilon \cdot \frac{\sum_{j \in \mathcal{G}_i} r_j}{2}\}}{\sum_{\mathcal{G} \in \mathcal{S}} \exp\{\epsilon \cdot \frac{\sum_{j \in \mathcal{G}} r_j}{2}\}}.$$
 (6)

Further define $S_i = \{ \mathcal{G} | \mathcal{G} \in S, i \in \mathcal{G} \}$ as the set of all selections that contain individual *i*. Define random variable

$$W_{i,\epsilon} = \sum_{\mathcal{G}\in\mathcal{S}_i} \frac{\exp\{\epsilon \cdot \frac{\sum_{j\in\mathcal{G}} R_j}{2}\}}{\sum_{\mathcal{G}'\in\mathcal{S}} \exp\{\epsilon \cdot \frac{\sum_{j\in\mathcal{G}'} R_j}{2}\}}$$
(7)

³The generalization of our results to other types of score function will be discussed in the appendix.

and Bernoulli random variable $J_{i,\epsilon}$ indicating whether *i* is selected $(J_{i,\epsilon} = 1)$ under $\mathscr{B}_{\epsilon}(\cdot)$ or not $(J_{i,\epsilon} = 0)$. We have $\Pr\{J_{i,\epsilon} = 1\} = E\{W_{i,\epsilon}\}$. Similar to Section 2, we further introduce algorithm $\mathscr{B}(\cdot)$ which selects a set of *m* individuals with the highest average qualification score. If there are more than one set with the highest average qualification score, $\mathscr{B}(\cdot)$ selects one set among them uniformly at random. Let $\mathcal{S}_{\max} = \{\mathcal{G}' \in \mathcal{S} | \sum_{j \in \mathcal{G}'} R_j = \max_{\mathcal{G} \in \mathcal{S}} \sum_{i \in \mathcal{G}} R_i \}$. Each element in \mathcal{S}_{\max} is a set of *m* individuals who have the highest qualification scores in total. Define random variable

$$W_i = \begin{cases} 0 & \text{if } \mathcal{S}_i \cap \mathcal{S}_{\max} = \emptyset \\ \frac{1}{|\mathcal{S}_{\max}|} & o.w. \end{cases}$$

and Bernoulli random variable J_i indicating whether i is selected $(J_i = 1)$ under $\mathscr{B}(D)$ or not $(J_i = 0)$. We have $\Pr\{J_i = 1\} = E\{W_i\}$. Similar to the fairness metric defined in Definition 4, we say algorithm $\mathscr{B}_{\epsilon}(\cdot)$ is γ -fair if the following holds,

$$E\{W_{i,\epsilon}|A_i=0, Y_i=1\} - E\{W_{i,\epsilon}|A_i=1, Y_i=1\} = \gamma.$$

Re-write γ above as $\gamma(\epsilon)$, a function of ϵ . Similar to Lemma 1, we can show that $W_{i,\epsilon}$ converges surely to W_i as $\epsilon \to +\infty$, and that $\lim_{\epsilon \to +\infty} \gamma(\epsilon)$ exists. Moreover, $\mathscr{B}(D)$ is γ_{∞} -fair with $\gamma_{\infty} = \lim_{\epsilon \to +\infty} \gamma(\epsilon)$. Next theorem identifies sufficient conditions under which exponential mechanism $\mathscr{B}_{\epsilon}(.)$ can be perfectly fair.

Theorem 5. There exists $\epsilon_o > 0$ such that $\gamma(\epsilon_o) = 0$ under $\mathscr{B}_{\epsilon}(.)$ if both of the following constraints are satisfied:

(1)
$$E\{W_i | A_i = a, Y_i = 1\} < E\{W_i | A_i = \neg a, Y_i = 1\},$$

(2) $E\{R_i | A_i = a, Y_i = 1\} > E\{R_i | A_i = \neg a, Y_i = 1\}.$

To measure the accuracy in this scenario, we adjust Definition 5 accordingly. For each individual i, we define random variable $U_i = \begin{cases} 1, \text{ if } i \in \mathscr{B}_{\epsilon}(\mathbf{D}) \& Y_i = 1\\ 0, o.w. \end{cases}$ as the

utility gained by the decision-maker from individual *i*, i.e., the decision-maker receives benefit +1 if accepting a qualified applicant and 0 otherwise. Then the accuracy of $\mathscr{B}_{\epsilon}(\cdot)$ can be defined as the expected utility received by decision-maker, i.e.,

$$\theta(\epsilon) = E\left\{\frac{1}{m}\sum_{i\in\mathcal{N}}U_i\right\} = \frac{1}{m}\sum_{i\in\mathcal{N}}\Pr\{J_{i,\epsilon} = 1, Y_i = 1\}.$$
 (8)

Note that (1/m) in (8) is a normalization factor to make sure $\theta(\epsilon) \in [0, 1]$. Also, it is worth mentioning that $\theta(\epsilon)$ reduces to Definition 5 when m = 1. Under Assumption 1, we can show that $\theta(\epsilon)$ is increasing in ϵ , and an optimization problem similar to optimization (5) can be formulated given ϵ_{\max} and γ_{\max} to find appropriate ϵ^* .

5 Numerical Experiments

Case study 1: Synthetic data

To evaluate the fairness of algorithms $\mathscr{A}_{\epsilon}(\cdot)$ and $\mathscr{B}_{\epsilon}(\cdot)$, we consider a scenario where the qualification scores are generated randomly based on a distribution shown in Figure 1. In this scenario, n = 10, $\Pr\{A = 0\} = 0.1$, $\Pr\{Y = 0|A = 0\}$

Table 1: Accuracy and privacy under perfect fairness. ϵ_o is a privacy parameter at which the exponential mechanism is perfectly fair. If $\epsilon_o = 0$ in this table, then the exponential mechanism with a non-zero privacy parameter cannot achieve perfect fairness.

		ϵ_o	$\theta(\epsilon_o)$	$ heta(\infty)$	Acc. Reduction.
Synthetic	m = 1 m = 2 m = 3 m = 4	2.76 7.78 21.11 0	0.50 0.64 0.73 0.4	0.96 0.88 0.77 0.71	47.92% 27.27% 5.19% 44.66%
FICO Fig 8 & 9	m = 1 m = 2 m = 3 m = 4	10.35 22.47 0 0	0.94 0.94 0.70 0.70	0.97 0.96 0.93 0.90	3.09% 2.10% 24.73% 22.22%

 $0\} = 0.7$, and $\Pr\{Y = 0 | A = 1\} = 0.6$. Figure 2 illustrates the fairness level $\gamma(\epsilon)$ of algorithms $\mathscr{A}_{\epsilon}(\cdot)$ and $\mathscr{B}_{\epsilon}(\cdot)$ as a function of ϵ . In this case, both conditions in Theorem 1 and Theorem 5 are satisfied when $m \in \{1, 2, 3\}$ (See the appendix for details). As a result, we can find privacy parameter ϵ_o at which the exponential mechanism is perfectly fair. Note that conditions of Theorem 5 do not hold for m = 4 (see the appendix) and $\mathscr{B}_{\epsilon}(\cdot)$ is not perfectly fair in this case. This is confirmed in Figure 2. Figure 3 illustrates accuracy of $\mathscr{A}_{\epsilon}(\cdot)$ and $\mathscr{B}_{\epsilon}(\cdot)$ as a function of privacy loss ϵ . As expected, accuracy $\theta(\epsilon)$ is increasing in ϵ . By comparing Figure 2 and Figure 3, we observe that even though improving privacy decreases accuracy, it can improve fairness. Lastly, privacy and accuracy of the exponential mechanism under perfect fairness have been provided in Table 1.

Case study 2: FICO score

We conduct two experiments using FICO credit score dataset [26]. FICO scores are widely used in the United States to predict how likely an applicant is to pay back a loan. FICO scores are ranging from 350 to 850. However, we normalize them to range from zero to one. The FICO credit score dataset has been processed by Hardt *et al.* [13] to generate CDF and non-default rate (i.e., $Pr(Y = 1|R = \rho)$) for different social groups (Asian, White, Hispanic, and Black).

First, we consider a setting where individuals from White and Black groups are selected based on their FICO credit scores using the exponential mechanism. Figure 4 illustrates the PMF of FICO score for White and Black groups. It shows PMF is (approximately) decreasing for Black group while is (approximately) increasing for White group. Moreover, the overall PMF for two groups is (approximately) uniform and remains constant. As shown in Figure 5 and 6, both accuracy $\theta(\epsilon)$ and fairness $\gamma(\epsilon)$ are increasing in ϵ . Therefore, both algorithm $\mathscr{A}_{\epsilon}(\cdot)$ and $\mathscr{B}_{\epsilon}(\cdot)$ cannot be perfectly fair, and the conditions in Theorem 1 and 5 do not hold in this example.

In the next experiment, we combine White and Hispanic applicants into one group and regard Asian applicants as the other social group. Figure 7 illustrates the PMF of FICO score for these two groups. In this example, the conditions of Theorem 1 and Theorem 5 are satisfied for $m \in \{1, 2\}$.

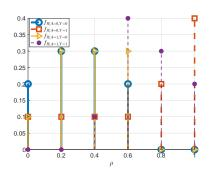


Figure 1: PMF of score R conditional on Y and A.

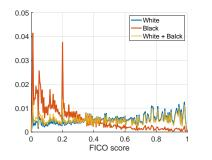


Figure 4: PMF of FICO score for Black and White social groups.

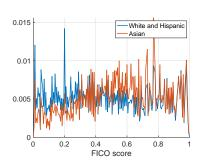


Figure 7: PMF of FICO score for White-Hispanic and Asian social groups.

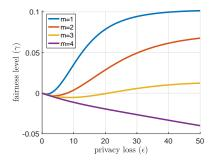


Figure 2: Fairness level attained using $\mathscr{A}_{\epsilon}(\cdot)$ and $\mathscr{B}_{\epsilon}(\cdot)$ as functions of privacy level ϵ . In this example, the perfect fairness is achievable if $m \in \{1, 2, 3\}$.

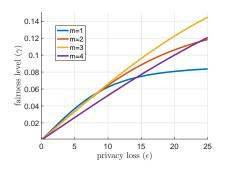


Figure 5: Fairness $\gamma(\epsilon)$ when m individuals from White and Black groups are selected using $\mathscr{A}_{\epsilon}(\cdot)$ and $\mathscr{B}_{\epsilon}(\cdot)$

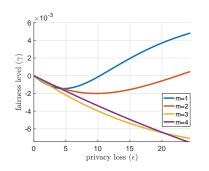


Figure 8: Fairness level $\gamma(\epsilon)$ when m individuals from White-Hispanic and Asian social groups are selected using $\mathscr{A}_{\epsilon}(\cdot)$ and $\mathscr{B}_{\epsilon}(\cdot)$.

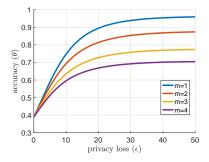


Figure 3: Accuracy level of the algorithms $\mathscr{A}_{\epsilon}(D)$ and $\mathscr{B}_{\epsilon}(D)$ as a function of privacy level ϵ . It shows that the accuracy is increasing in ϵ .

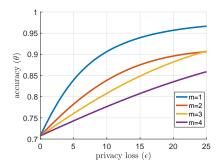


Figure 6: Accuracy $\theta(\epsilon)$ when m individuals from White and Black groups are selected using $\mathscr{A}_{\epsilon}(\cdot)$ and $\mathscr{B}_{\epsilon}(\cdot)$.

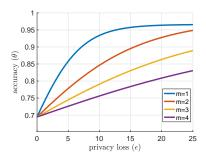


Figure 9: Accuracy level $\theta(\epsilon)$ when m individuals from White-Hispanic and Asian social groups are selected using $\mathscr{A}_{\epsilon}(\cdot)$ and $\mathscr{B}_{\epsilon}(\cdot)$.

vised learning model, which may be biased against certain social groups, and the use of such a model may violate an applicant's privacy. Within this context, we investigated the possibility of using an exponential mechanism to address the privacy and unfairness issue. We show that this mechanism can be used as a post-processing step to improve fairness and privacy of the pre-trained supervised model. Moreover, we identified conditions under which the exponential mechanism is able to make the selection procedure *perfectly* fair.

When $m \in \{1, 2\}$, perfect fairness is achievable for some $\epsilon_o > 0$ and leads to a slight decrease in accuracy compared to non-private algorithms $\mathscr{A}(\cdot)$ and $\mathscr{B}(\cdot)$ (see Table 1).

6 Conclusion

In this paper, we consider a common scenario in job/loan applications where a decision-maker selects a limited number of people from an applicant pool based on their qualification scores. These scores are generated by a pre-trained super-

References

- Agarwal, A.; Beygelzimer, A.; Dudik, M.; Langford, J.; and Wallach, H. 2018. A Reductions Approach to Fair Classification. In *International Conference on Machine Learning*, 60–69.
- [2] Awasthi, P.; Kleindessner, M.; and Morgenstern, J. 2020. Equalized odds postprocessing under imperfect group information. In *International Conference on Artificial Intelligence and Statistics*, 1770–1780. PMLR.
- [3] Barman, S.; and Rathi, N. 2020. Fair Cake Division Under Monotone Likelihood Ratios. In *Proceedings of the 21st ACM Conference on Economics and Computation*, EC '20, 401–437. New York, NY, USA: Association for Computing Machinery. ISBN 9781450379755. doi:10.1145/3391403.3399512. URL https://doi.org/ 10.1145/3391403.3399512.
- [4] Biega, A. J.; Gummadi, K. P.; and Weikum, G. 2018. Equity of attention: Amortizing individual fairness in rankings. In *The 41st international acm sigir conference on research & development in information retrieval*, 405–414.
- [5] Conitzer, V.; Freeman, R.; Shah, N.; and Vaughan, J. W. 2019. Group fairness for the allocation of indivisible goods. In *Proceedings of the AAAI Conference* on Artificial Intelligence, volume 33, 1853–1860.
- [6] Cummings, R.; Gupta, V.; Kimpara, D.; and Morgenstern, J. 2019. On the compatibility of privacy and fairness. In Adjunct Publication of the 27th Conference on User Modeling, Adaptation and Personalization, 309– 315.
- [7] Dastin, J. 2018. Amazon scraps secret AI recruiting tool that showed bias against women. https://www.reuters.com/article/us-amazon-comjobs-automation-insight/amazon-scraps-secret-airecruiting-tool-that-showed-bias-against-womenidUSKCN1MK08G.
- [8] Dressel, J.; and Farid, H. 2018. The accuracy, fairness, and limits of predicting recidivism. *Science advances* 4(1): eaao5580.
- [9] Dwork, C. 2006. Differential privacy. In Proceedings of the 33rd international conference on Automata, Languages and Programming-Volume Part II, 1–12. Springer-Verlag.
- [10] Dwork, C.; Hardt, M.; Pitassi, T.; Reingold, O.; and Zemel, R. 2012. Fairness through awareness. In *Proceedings of the 3rd innovations in theoretical computer science conference*, 214–226.
- [11] Dwork, C.; McSherry, F.; Nissim, K.; and Smith, A. 2006. Calibrating noise to sensitivity in private data analysis. In *Theory of cryptography conference*, 265– 284. Springer.
- [12] Gupta, S.; and Kamble, V. 2019. Individual fairness in hindsight. In *Proceedings of the 2019 ACM Conference on Economics and Computation*, 805–806.

- [13] Hardt, M.; Price, E.; and Srebro, N. 2016. Equality of opportunity in supervised learning. In *Advances in neural information processing systems*, 3315–3323.
- [14] Harwell, D. 2018. The accent gap. https://www. washingtonpost.com/graphics/2018/business/alexadoes-not-understand-your-accent/?utm_term= .ca17667575d1.
- [15] Jagielski, M.; Kearns, M.; Mao, J.; Oprea, A.; Roth, A.; Sharifi-Malvajerdi, S.; and Ullman, J. 2019. Differentially private fair learning. In *International Conference* on Machine Learning, 3000–3008. PMLR.
- [16] Jiang, H.; and Nachum, O. 2019. Identifying and correcting label bias in machine learning. arXiv preprint arXiv:1901.04966.
- [17] Jung, C.; Kannan, S.; Lee, C.; Pai, M. M.; Roth, A.; and Vohra, R. 2020. Fair prediction with endogenous behavior. *arXiv preprint arXiv:2002.07147*.
- [18] Jung, C.; Kearns, M.; Neel, S.; Roth, A.; Stapleton, L.; and Wu, Z. S. 2019. Eliciting and enforcing subjective individual fairness. arXiv preprint arXiv:1905.10660.
- [19] Kallus, N.; Mao, X.; and Zhou, A. 2019. Assessing algorithmic fairness with unobserved protected class using data combination. arXiv preprint arXiv:1906.00285.
- [20] Kamiran, F.; and Calders, T. 2012. Data preprocessing techniques for classification without discrimination. *Knowledge and Information Systems* 33(1): 1–33.
- [21] Kleinberg, J.; and Raghavan, M. 2018. Selection Problems in the Presence of Implicit Bias. In 9th Innovations in Theoretical Computer Science Conference (ITCS 2018), volume 94, 33. Schloss Dagstuhl– Leibniz-Zentrum fuer Informatik.
- [22] Liu, X.; Xie, Q.; and Wang, L. 2017. Personalized extended (α, k)-anonymity model for privacy-preserving data publishing. *Concurrency and Computation: Practice and Experience* 29(6): e3886.
- [23] McSherry, F.; and Talwar, K. 2007. Mechanism design via differential privacy. In 48th Annual IEEE Symposium on Foundations of Computer Science (FOCS'07), 94–103. IEEE.
- [24] Mozannar, H.; Ohannessian, M. I.; and Srebro, N. 2020. Fair Learning with Private Demographic Data. *arXiv preprint arXiv:2002.11651*.
- [25] Pleiss, G.; Raghavan, M.; Wu, F.; Kleinberg, J.; and Weinberger, K. Q. 2017. On Fairness and Calibration. In Guyon, I.; Luxburg, U. V.; Bengio, S.; Wallach, H.; Fergus, R.; Vishwanathan, S.; and Garnett, R., eds., Advances in Neural Information Processing Systems 30, 5680–5689. Curran Associates, Inc. URL http://papers.nips.cc/paper/7151-onfairness-and-calibration.pdf.
- [26] Reserve, U. F. 2007. Report to the congress on credit scoring and its effects on the availability and affordability of credit.

- [27] Sweeney, L. 2002. k-anonymity: A model for protecting privacy. *International Journal of Uncertainty*, *Fuzziness and Knowledge-Based Systems* 10(05): 557– 570.
- [28] Wang, S.; Cui, L.; Que, J.; Choi, D.-H.; Jiang, X.; Cheng, S.; and Xie, L. 2012. A randomized response model for privacy preserving smart metering. *IEEE transactions on smart grid* 3(3): 1317–1324.
- [29] Wang, S.; Guo, W.; Narasimhan, H.; Cotter, A.; Gupta, M.; and Jordan, M. I. 2020. Robust Optimization for Fairness with Noisy Protected Groups. arXiv preprint arXiv:2002.09343.
- [30] Xu, D.; Yuan, S.; and Wu, X. 2019. Achieving differential privacy and fairness in logistic regression. In *Companion Proceedings of The 2019 World Wide Web Conference*, 594–599.
- [31] Zafar, M. B.; Valera, I.; Gomez-Rodriguez, M.; and Gummadi, K. P. 2019. Fairness Constraints: A Flexible Approach for Fair Classification. *Journal of Machine Learning Research* 20(75): 1–42.
- [32] Zemel, R.; Wu, Y.; Swersky, K.; Pitassi, T.; and Dwork, C. 2013. Learning fair representations. In *International Conference on Machine Learning*, 325–333.
- [33] Zhang, X.; Khalili, M. M.; and Liu, M. 2020. Longterm impacts of fair machine learning. *Ergonomics in Design* 28(3): 7–11.
- [34] Zhang, X.; Khalili, M. M.; Tekin, C.; and Liu, M. 2019. Group Retention when Using Machine Learning in Sequential Decision Making: the Interplay between User Dynamics and Fairness. In Advances in Neural Information Processing Systems, 15243–15252.
- [35] Zhang, X.; and Liu, M. 2020. Fairness in Learning-Based Sequential Decision Algorithms: A Survey. *arXiv preprint arXiv:2001.04861*.
- [36] Zhang, X.; Tu, R.; Liu, Y.; Liu, M.; Kjellstrom, H.; Zhang, K.; and Zhang, C. 2020. How do fair decisions fare in long-term qualification? *Advances in Neural Information Processing Systems* 33.
- [37] Zhu, Y.; and Liu, L. 2004. Optimal randomization for privacy preserving data mining. In *Proceedings of the tenth ACM SIGKDD international conference on Knowledge discovery and data mining*, 761–766.

Appendix

Proofs

Proof of Lemma 1:

1. Suppose random variable R_i is a mapping from sample space Ω to \mathbb{R} . Note that $Z_i = \begin{cases} 0 & \text{if } R_i \neq \max_j R_j \\ \frac{1}{N_{\max}} & o.w. \end{cases}$, and

$$Z_{i,\epsilon} = \frac{\exp\{\epsilon \cdot \frac{1}{2}\}}{\sum_{j \in \mathcal{N}} \exp\{\epsilon \cdot \frac{R_j}{2}\}}.$$
 Moreover, we have,
$$\lim_{\epsilon \to \infty} \frac{\exp\{\epsilon \frac{R_i(\omega_i)}{2}\}}{\sum_{j=1}^n \exp\{\epsilon \frac{R_j(\omega_j)}{2}\}} = \begin{cases} 0 & \text{if } R_i(\omega_i) \neq \max_j R_j(\omega_j) \\ \frac{1}{|\arg\max_j R_j(\omega_j)|} & o.w. \end{cases}, \quad \forall (\omega_1, \dots, \omega_n) \in \Omega^n,$$

where $|\arg \max_j R_j(\omega_j)|$ is the cardinality of set $\arg \max_j R_j(\omega_j)$. Therefore, random variable $Z_{i,\epsilon}$ converges to Z_i surely as $\epsilon \to +\infty$.

2. Note that $\gamma(\epsilon)$ is a continuous function because it can be written as the summation of $(n')^n$ continuous functions (continuous in ϵ),

$$\gamma(\epsilon) = E\{Z_{i,\epsilon}|A_i = 0, Y_i = 1\} - E\{Z_{i,\epsilon}|A_i = 1, Y_i = 1\}$$

$$= \sum_{(r_1, \dots, r_n) \in \mathcal{R}^n} \frac{\exp\{\epsilon \cdot \frac{r_i}{2}\}}{\sum_{k \in \mathcal{N}} \exp\{\epsilon \cdot \frac{r_k}{2}\}} \left(\prod_{k \neq i} f_R(r_k)\right) (f_{R|A=0,Y=1}(r_i) - f_{R|A=1,Y=1}(r_i)), \quad (9)$$

where $f_R(\cdot)$ is the PMF of R, and $f_{R|A=a,Y=y}(\cdot)$ is the PMF of R conditional on A = a and Y = y.

It is easy to see that $\lim_{\epsilon \to +\infty} \gamma(\epsilon)$ exists and is given by,

$$\lim_{\epsilon \to +\infty} \gamma(\epsilon) = \lim_{\epsilon \to +\infty} \sum_{(r_1, \dots, r_n) \in \mathcal{R}^n} \frac{\exp\{\epsilon \cdot \frac{r_i}{2}\}}{\sum_{k \in \mathcal{N}} \exp\{\epsilon \cdot \frac{r_k}{2}\}} \left(\prod_{k \neq i} f_R(r_k)\right) (f_{R|A=0,Y=1}(r_i) - f_{R|A=1,Y=1}(r_i))$$

$$= \sum_{(r_1, \dots, r_n) \in \mathcal{R}^n} \lim_{\epsilon \to +\infty} \frac{\exp\{\epsilon \cdot \frac{r_i}{2}\}}{\sum_{k \in \mathcal{N}} \exp\{\epsilon \cdot \frac{r_k}{2}\}} \left(\prod_{k \neq i} f_R(r_k)\right) (f_{R|A=0,Y=1}(r_i) - f_{R|A=1,Y=1}(r_i)) \quad (10)$$

$$= E\{\lim_{\epsilon \to +\infty} Z_{i,\epsilon} | A_i = 0, Y_i = 1\} - E\{\lim_{\epsilon \to +\infty} Z_{i,\epsilon} | A_i = 1, Y_i = 1\}$$

$$= E\{Z_i | A_i = 0, Y_i = 1\} - E\{Z_i | A_i = 1, Y_i = 1\}. \quad (11)$$

Equation (10) holds because $\gamma(\epsilon)$ is the summation of a finite number of continuous functions, and equation (11) holds since $Z_{i,\epsilon}$ converges surely towards Z_i .

Proof of Theorem 1:

Suppose $E\{R_i | A_i = 0, Y_i = 1\} > E\{R_i | A_i = 1, Y_i = 1\}$, and $E\{Z_i | A_i = 0, Y_i = 1\} < E\{Z_i | A_i = 1, Y_i = 1\}$. As mentioned before, $\gamma(0) = 0$. Since $E\{Z_i | A_i = 0, Y_i = 1\} < E\{Z_i | A_i = 1, Y_i = 1\}$, it is easy to see that $\gamma_{\infty} < 0$. Now, we calculate the derivative of function $\gamma(\epsilon)$ at $\epsilon = 0$.

$$\begin{split} \gamma'(\epsilon) &= \frac{d \gamma(\epsilon)}{d \epsilon} = E\left\{\frac{d}{d \epsilon} \frac{\exp\{\epsilon \frac{R_i}{2}\}}{\sum_{j=1}^n \exp\{\epsilon \frac{R_j}{2}\}} \middle| A_i = 0, Y_i = 1\right\} - E\left\{\frac{d}{d \epsilon} \frac{\exp\{\epsilon \frac{R_i}{2}\}}{\sum_{j=1}^n \exp\{\epsilon \frac{R_j}{2}\}} \middle| A_i = 1, Y_i = 1\right\} \\ &= E\left\{\frac{\frac{R_i}{2} \exp\{\epsilon \frac{R_i}{2}\} \sum_{j=1}^n \exp\{\epsilon \frac{R_j}{2}\} - \exp\{\epsilon \frac{R_i}{2}\} \sum_{j=1}^n \frac{R_j}{2} \exp\{\epsilon \frac{R_j}{2}\}}{\left(\sum_{j=1}^n \exp\{\epsilon \frac{R_j}{2}\}\right)^2} \middle| A_i = 0, Y_i = 1\right\} \\ &- E\left\{\frac{\frac{R_i}{2} \exp\{\epsilon \frac{R_i}{2}\} \sum_{j=1}^n \exp\{\epsilon \frac{R_j}{2}\} - \exp\{\epsilon \frac{R_j}{2}\} \sum_{j=1}^n \frac{R_j}{2} \exp\{\epsilon \frac{R_j}{2}\}}{\left(\sum_{j=1}^n \exp\{\epsilon \frac{R_j}{2}\right)\right)^2} \middle| A_i = 1, Y_i = 1\right\} \\ \gamma'(0) &= \frac{1}{n^2} E\left\{n \cdot \frac{R_i}{2} - \sum_{j=1}^n \frac{R_j}{2} \middle| A_i = 0, Y_i = 1\right\} - \frac{1}{n^2} E\left\{n \cdot \frac{R_i}{2} - \sum_{j=1}^n \frac{R_j}{2} \middle| A_i = 1, Y_i = 1\right\} \\ &= \frac{n-1}{2n^2} (E\{R_i | A_i = 0, Y_i = 1\} - E\{R_i | A_i = 1, Y_i = 1\}) > 0 \end{split}$$

$$(12)$$

Since $\gamma(\cdot)$ is continuous and $\gamma(0) = 0$ and $\gamma'(0) > 0$, there exists $\overline{\epsilon}$ such that $\gamma(\overline{\epsilon}) > 0$. As $\gamma(+\infty) < 0$ and $\gamma(\overline{\epsilon}) > 0$, by the intermediate value theorem there exists $\epsilon_o > \overline{\epsilon}$ such that $\gamma(\epsilon_o) = 0$, and $\mathscr{A}_{\epsilon_o}(\cdot)$ is perfectly fair.

Proof of Theorem 2:

We simplify the derivative of function $\gamma(\epsilon)$ calculated in equation (12).

$$\begin{split} \gamma'(\epsilon) &= E\left\{\frac{\frac{R_i}{2}\exp\{\epsilon\frac{R_i}{2}\}\sum_{j=1}^n\exp\{\epsilon\frac{R_j}{2}\}-\exp\{\epsilon\frac{R_i}{2}\}\sum_{j=1}^n\frac{R_j}{2}\exp\{\epsilon\frac{R_j}{2}\}}{\left(\sum_{j=1}^n\exp\{\epsilon\frac{R_j}{2}\}\right)^2}\middle|A_i=0,Y_i=1\right\}\\ &- E\left\{\frac{\frac{R_i}{2}\exp\{\epsilon\frac{R_i}{2}\}\sum_{j=1}^n\exp\{\epsilon\frac{R_j}{2}\}-\exp\{\epsilon\frac{R_i}{2}\}\sum_{j=1}^n\frac{R_j}{2}\exp\{\epsilon\frac{R_j}{2}\}}{\left(\sum_{j=1}^n\exp\{\epsilon\frac{R_j}{2}\}\right)^2}\middle|A_i=1,Y_i=1\right\}\\ &= E\left\{\frac{\sum_{j=1}^n\frac{R_i-R_j}{2}\exp\{\epsilon\frac{R_i+R_j}{2}\}}{\left(\sum_{j=1}^n\exp\{\epsilon\frac{R_j}{2}\}\right)^2}\middle|A_i=0,Y_i=1\right\}-E\left\{\frac{\sum_{j=1}^n\frac{R_i-R_j}{2}\exp\{\epsilon\frac{R_i+R_j}{2}\}}{\left(\sum_{j=1}^n\exp\{\epsilon\frac{R_j}{2}\}\right)^2}\middle|A_i=1,Y_i=1\right\}\\ &= \sum_{(r_1,\cdots,r_n)\in\mathcal{R}^n}\frac{\sum_{j=1}^n(r_i-r_j)\exp\{\frac{\epsilon\cdot(r_i+r_j)}{2}\}}{\left(\sum_{j=1}^n\exp\{\epsilon\cdot\frac{r_j}{2}\}\right)^2}\left(\prod_{j\neq i}f_R(r_j)\right)\left(f_{R|A=0,Y=1}(r_i)-f_{R|A=1,Y=1}(r_i)\right)\\ \end{split}$$

The derivative of $\gamma(\epsilon)$ consists of $n \cdot (n')^n$ terms. Consider one of these terms associated with $\underline{r} = (\underline{r}_1, \dots, \underline{r}_n)$, where $\underline{r}_i = t$ and $\underline{r}_k = l$:

$$\Gamma_{1} = \frac{(t-l)\exp\{\frac{\epsilon \cdot (t+l)}{2}\}}{\left(\sum_{j=1}^{n}\exp\{\epsilon \cdot \frac{\underline{r}_{j}}{2}\}\right)^{2}} \left(\prod_{j \neq i} f_{R}(\underline{r}_{j})\right) \left(f_{R|A=0,Y=1}(t) - f_{R|A=1,Y=1}(t)\right)$$

Corresponding to this term, there exists another term associated with $\overline{r} = (\overline{r}_1, \dots, \overline{r}_n)$, where $\overline{r}_i = l$ and $\overline{r}_k = t$ and $\overline{r}_j = \underline{r}_j, \forall j \neq i, k$:

$$\Gamma_{2} = \frac{(l-t)\exp\{\frac{\epsilon \cdot (t+l)}{2}\}}{\left(\sum_{j=1}^{n}\exp\{\epsilon \cdot \frac{\overline{r}_{j}}{2}\}\right)^{2}} \left(\prod_{j\neq i} f_{R}(\overline{r}_{j})\right) \left(f_{R|A=0,Y=1}(l) - f_{R|A=1,Y=1}(l)\right)$$

Let t > l. If we show that $(t-l)f_R(l)(f_{R|A=0,Y=1}(t) - f_{R|A=1,Y=1}(t)) + (l-t)f_R(t)(f_{R|A=0,Y=1}(l) - f_{R|A=1,Y=1}(l)) > 0$, $\forall 1 \ge t > l \ge 0$, then $\Gamma_1 + \Gamma_2$ would be positive. Consequently, the derivative would be positive. It is easy to see that if $f_R(\rho)$ is strictly decreasing and $f_{R|A=0,Y=1}(\rho) - f_{R|A=1,Y=1}(\rho)$ is strictly increasing and $f_{R|A=0,Y=1}(\rho) - f_{R|A=1,Y=1}(\rho) \ge 0$ for $\rho = \rho_2, \ldots, \rho_{n'}$, then $(t-l)f_R(l)(f_{R|A=0,Y=1}(t) - f_{R|A=1,Y=1}(t)) + (l-t)f_R(t)(f_{R|A=0,Y=1}(l) - f_{R|A=1,Y=1}(l)) > 0$, $\forall 1 \ge t > l \ge 0$, and $\gamma'(\epsilon)$ is positive, and $\gamma(\epsilon)$ is strictly increasing. Therefore, $0 = \gamma(0) < \gamma(\epsilon) < \gamma_{\infty}$.

Proof of Theorem 3:

As we showed in the proof of Theorem 1, $\gamma(\epsilon)$ is continuous and $\lim_{\epsilon \to +\infty} \gamma(\epsilon)$ exists. Since $\gamma(0) = 0$ and $|\gamma_{\infty}| > 0$ and $\gamma(\epsilon)$ is continuous, for any arbitrary positive value $v < |\gamma_{\infty}|$, there exists a privacy loss ϵ' such that $|\gamma(\epsilon')| = v$. This proves the theorem.

Proof of Theorem 4:

In order to show that $\theta(\epsilon)$ is increasing, we should show that $E\{Z_{i,\epsilon}|Y_i=1\}$ is increasing. We have,

$$l(\epsilon) = E\{Z_{i,\epsilon}|Y_i = 1\} = \sum_{(r_1,...,r_n)\in\mathcal{R}^n} \frac{\exp\{\epsilon \cdot \frac{r_i}{2}\}}{\sum_{k\in\mathcal{N}} \exp\{\epsilon \cdot \frac{r_k}{2}\}} \left(\prod_{k\neq i} f_R(r_k)\right) f_{R|Y=1}(r_i)$$
$$l'(\epsilon) = \sum_{(r_1,...,r_n)\in\mathcal{R}^n} \frac{\sum_{k=1}^n \frac{r_i - r_k}{2} \exp\{\epsilon \cdot \frac{r_i + r_k}{2}\}}{(\sum_{k\in\mathcal{N}} \exp\{\epsilon \cdot \frac{r_k}{2}\})^2} \left(\prod_{k\neq i} f_R(r_k)\right) f_{R|Y=1}(r_i)$$

In order to show that $l'(\epsilon) \geq 0$, it is sufficient to show that $\frac{\rho'-\rho}{2}f_R(\rho) \cdot f_{R|Y=1}(\rho') + \frac{\rho-\rho'}{2}f_R(\rho') \cdot f_{R|Y=1}(\rho) \geq 0$, or equivalently, $f_R(\rho') \cdot f_{R|Y=1}(\rho) \geq f_R(\rho) \cdot f_{R|Y=1}(\rho')$ for $\rho > \rho'$.

We have,

$$f_{R}(\rho') \cdot f_{R|Y=1}(\rho) \ge f_{R}(\rho) \cdot f_{R|Y=1}(\rho')$$

$$\iff f_{R|Y=1}(\rho)(\Pr(Y=0)f_{R|Y=0}(\rho') + \Pr(Y=1)f_{R|Y=1}(\rho'))$$

$$\ge f_{R|Y=1}(\rho')(\Pr(Y=0)f_{R|Y=0}(\rho) + \Pr(Y=1)f_{R|Y=1}(\rho))$$

$$\iff f_{R|Y=1}(\rho)f_{R|Y=0}(\rho') \ge f_{R|Y=1}(\rho')f_{R|Y=0}(\rho)$$
(13)

Equation (13) holds under Assumption 1. Therefore, $\theta(\epsilon)$ is an increasing function.

Proof of Corollary 1:

By Theorem 4, $\theta(\epsilon)$ is an increasing function. Therefore, if $\gamma(\epsilon_{\max}) \leq \gamma_{\max}$, then $\epsilon^* = \epsilon_{\max}$. Otherwise, the decision maker has to find the largest privacy loss with fairness level γ_{\max} . Note that $\{\epsilon \leq \epsilon_{\max} | \gamma(\epsilon) = \gamma_{\max}\}$ is a non-empty set because $\gamma(\epsilon)$ is a continuous function and $\gamma(0) = 0$ and $\gamma(\epsilon_{\max}) > \gamma_{\max}$. Therefore, the largest value in set $\{\epsilon \leq \epsilon_{\max} | \gamma(\epsilon) = \gamma_{\max}\}$ would be the solution to optimization problem (5).

Proof of Theorem 5:

Similar to Lemma 1, we can show that $W_{i,\epsilon}$ converges surly towards W_i . Moreover, we can show that $\lim_{\epsilon \to \infty} \gamma(\epsilon) = E\{W_i | A_i = 0, Y_i = 1\} - E\{W_i | A_i = 1, Y_i = 1\}$.

Now suppose that $E\{W_i | A_i = 0, Y_i = 1\} < E\{W_i | A_i = 1, Y_i = 1\}$ and $E\{R_i | A_i = 0, Y_i = 1\} > E\{R_i | A_i = 1, Y_i = 1\}$. Note that,

$$\gamma_{\infty} = E\{W_i | A_i = 0, Y_i = 1\} - E\{W_i | A_i = 1, Y_i = 1\} < 0$$

Next we calculate $\gamma'(0)$. Let $S_i = \{ \mathcal{G} | \mathcal{G} \in S, i \in \mathcal{G} \}$. Similar to equation (12), we have,

$$\gamma'(\epsilon) = E\left\{\frac{\sum_{\mathcal{G}\in\mathcal{S}_{i},\mathcal{G}'\in\mathcal{S}} \frac{v(\mathcal{G},\mathbf{D})-v(\mathcal{G}',\mathbf{D})}{2} \exp\{\epsilon \frac{v(\mathcal{G},\mathbf{D})+v(\mathcal{G}',\mathbf{D})}{2}\}}{\left(\sum_{\mathcal{G}'\in\mathcal{S}} \exp\{\epsilon \frac{v(\mathcal{G}',\mathbf{D})}{2}\}\right)^{2}} \middle| A_{i} = 0, Y_{i} = 1\right\}$$

$$- E\left\{\frac{\sum_{\mathcal{G}\in\mathcal{S}_{i},\mathcal{G}'\in\mathcal{S}} \frac{v(\mathcal{G},\mathbf{D})-v(\mathcal{G}',\mathbf{D})}{2} \exp\{\epsilon \frac{v(\mathcal{G},\mathbf{D})+v(\mathcal{G}',\mathbf{D})}{2}\}}{\left(\sum_{\mathcal{G}\in\mathcal{S}} \exp\{\epsilon \frac{v(\mathcal{G}',\mathbf{D})}{2}\}\right)^{2}} \middle| A_{i} = 1, Y_{i} = 1\right\}$$

$$\gamma(0) = E\left\{\frac{\sum_{\mathcal{G}\in\mathcal{S}_{i},\mathcal{G}'\in\mathcal{S}} \frac{v(\mathcal{G},\mathbf{D})-v(\mathcal{G}',\mathbf{D})}{2}}{\left(\binom{n}{m}\right)^{2}} \middle| A_{i} = 0, Y_{i} = 1\right\} - E\left\{\frac{\sum_{\mathcal{G}\in\mathcal{S}_{i},\mathcal{G}'\in\mathcal{S}} \frac{v(\mathcal{G},\mathbf{D})-v(\mathcal{G}',\mathbf{D})}{2}}{\left(\binom{n}{m}\right)^{2}} \middle| A_{i} = 0, Y_{i} = 1\right\}$$

$$= \frac{\binom{n-1}{m-1}\binom{n-1}{m}}{2m\binom{n}{m}^{2}} (E(R_{i}|A_{i} = 0, Y_{i} = 1) - E(R_{i}|A_{i} = 1, Y_{i} = 1)) > 0,$$
(15)

Since $\gamma(0) = 0$ and $\gamma'(0) > 0$, there exists $\overline{\epsilon} > 0$ such that $\gamma(\overline{\epsilon}) > 0$. By the Intermediate Value Theorem, there exists $\epsilon_o > \overline{\epsilon}$ such that $\gamma(\epsilon_o) = 0$.

For any $m \ge 1$, accuracy $\theta(\epsilon)$ is increasing under Assumption 1

In Theorem 4, we showed that accuracy $\theta(\epsilon)$ is increasing for m = 1. Here we show that $\theta(\epsilon)$ is increasing for all $m \ge 1$. In order to do so, we need to prove that $E\{W_{i,\epsilon}|Y_i = 1\}$ is increasing in ϵ .

$$\begin{split} l(\epsilon) &= E\left\{W_{i,\epsilon}|Y_i=1\right\} = \sum_{\mathcal{G}\in\mathcal{S}_i} E\left\{\frac{\exp\{\epsilon \cdot \frac{\sum_{j\in\mathcal{G}}R_j}{2}\}}{\sum_{\mathcal{G}'\in\mathcal{S}}\exp\{\epsilon \cdot \frac{\sum_{j\in\mathcal{G}'R_j}}{2}\}} \middle| Y_i=1\right\} \\ l'(\epsilon) &= E\left\{W_{i,\epsilon}|Y_i=1\right\} = \sum_{\mathcal{G}\in\mathcal{S}_i,\mathcal{G}''\in\mathcal{S}} E\left\{\frac{\frac{\sum_{j\in\mathcal{G}}R_j - \sum_{j\in\mathcal{G}''}R_j}{2}\exp\{\epsilon \cdot \frac{\sum_{j\in\mathcal{G}}R_j + \sum_{j\in\mathcal{G}''}R_j}{2}\}}{\sum_{\mathcal{G}'\in\mathcal{S}}\exp\{\epsilon \cdot \frac{\sum_{j\in\mathcal{G}}R_j + \sum_{j\in\mathcal{G}''}R_j}{2}\}} \middle| Y_i=1\right\} \\ (R_j 's \ are \ i.i.d.) &= \sum_{\mathcal{G}\in\mathcal{S}_i,\mathcal{G}''\in\mathcal{S}\setminus\mathcal{S}_i} E\left\{\frac{\frac{\sum_{j\in\mathcal{G}}R_j - \sum_{j\in\mathcal{G}''}R_j}{2}\exp\{\epsilon \cdot \frac{\sum_{j\in\mathcal{G}}R_j + \sum_{j\in\mathcal{G}''}R_j}{2}\}}{\sum_{\mathcal{G}'\in\mathcal{S}}\exp\{\epsilon \cdot \frac{\sum_{j\in\mathcal{G}''R_j}}{2}\}} \middle| Y_i=1\right\} \end{split}$$

Note that since R_j 's are i.i.d, $E\left\{\frac{\frac{R_k-R_{k'}}{2}\exp\{\epsilon,\frac{\sum_{j\in\mathcal{G}}R_j+\sum_{j\in\mathcal{G}''}R_j}{2}\}}{\sum_{\mathcal{G}'\in\mathcal{S}}\exp\{\epsilon,\frac{\sum_{j\in\mathcal{G}'}R_j}{2}\}}\right|Y_i=1\right\}=0, for \ k,k'\neq i,k\in\mathcal{G}\in S, k'\in\mathcal{G}''\in\mathcal{G}''\in\mathcal{S}, k'\in\mathcal{G}''\in\mathcal{G}''$

$$l'(\epsilon) = \sum_{\mathcal{G}\in\mathcal{S}_{i},\mathcal{G}''\in\mathcal{S}\backslash\mathcal{S}_{i}} E\left\{\frac{\frac{R_{i}-R_{k}}{2}\exp\{\epsilon \cdot \frac{\sum_{j\in\mathcal{G}}R_{j}+\sum_{j\in\mathcal{G}''}R_{j}}{2}\}}{\sum_{\mathcal{G}'\in\mathcal{S}}\exp\{\epsilon \cdot \frac{\sum_{j\in\mathcal{G}'}R_{j}}{2}\}} \middle| Y_{i}=1\right\}, k\in\mathcal{G}'', k\notin\mathcal{G}$$
$$l'(\epsilon) = \sum_{\mathcal{G}\in\mathcal{S}_{i},\mathcal{G}''\in\mathcal{S}\backslash\mathcal{S}_{i}}\sum_{(r_{1},...,r_{n})\in\mathcal{R}^{n}} \frac{\frac{r_{i}-r_{k}}{2}\exp\{\epsilon \cdot \frac{\sum_{j\in\mathcal{G}}r_{j}+\sum_{j\in\mathcal{G}''}r_{j}}{2}\}}{\sum_{\mathcal{G}'\in\mathcal{S}}\exp\{\epsilon \cdot \frac{\sum_{j\in\mathcal{G}'r_{j}}}{2}\}}\left(\prod_{j\neq i}f_{R}(r_{j})\right)f_{R|Y=1}(r_{i})$$

In order to show that $l'(\epsilon) > 0$, it is sufficient to show that $\frac{\rho'-\rho}{2}f_R(\rho) \cdot f_{R|Y=1}(\rho') + \frac{\rho-\rho'}{2}f_R(\rho') \cdot f_{R|Y=1}(\rho) > 0$, or equivalently $f_R(\rho') \cdot f_{R|Y=1}(\rho) > f_R(\rho) \cdot f_{R|Y=1}(\rho)$ for $\rho > \rho'$. The rest of the proof is similar to the proof of Theorem 4 and is omitted to avoid repetition.

Notes on the numerical example

Details about case study 1 (Figures 1, 2, 3)

In this part, we investigate whether the conditions in Theorems 1 and 5 hold or not. First, we find mean value $E(Z_i|Y_i = 1, A_i = a)$ and $E(W_i|Y_i = 1, A_i = a)$ numerically. In order to do so, we generate 10000 samples of R_1, \dots, R_n conditional on $Y_i = 1$ and $A_i = a$ and calculate samples of Z_i and W_i and their empirical mean. We have,

Table 2: Expected values Z_i and W_i conditional on $Y_i = 1$ and $A_i = a$

	$E(Z_i Y_i=1, A_i=0)$	$E(Z_i Y_i=1, A_i=1)$	$E(Z_i Y_i = 1, A_i = 0) - E(Z_i Y_i = 1, A_i = 1)$
m = 1	0.3426	0.2392	0.1035
	$E(W_i Y_i=1, A_i=0)$	$E(W_i Y_i=1, A_i=1)$	$E(W_i Y_i = 1, A_i = 0) - E(W_i Y_i = 1, A_i = 1)$
m = 2	0.5213	0.4337	0.0875
m = 3	0.5941	0.5705	0.0236
m = 4	0.5821	0.6196	-0.0375

Based on the proof of Theorem 1 and Theorem 5, the last column of Table 2 is equal to $\lim_{\epsilon \to +\infty} \gamma(\epsilon)$ (it can be seen in figure 2). Next, we calculate $E(R_i|Y_i = 1, A_i = a)$ using the definition: $E(R_i|Y_i = 1, A_i = a) = \sum_{\rho \in \mathcal{R}} f_{R|Y=1,A=a}(\rho) \cdot \rho$. We have,

Table 3: Expected values R_i conditional on $Y_i = 1$ and $A_i = a$

$E(R_i Y_i=1, A_i=0)$	$E(R_i Y_i=1, A_i=1)$	$E(R_i Y_i = 1, A_i = 0) - E(R_i Y_i = 1, A_i = 1)$
0.68	0.72	-0.04

Note that $E(R_i|Y_i = 1, A_i = 0) - E(Z_i|Y_i = 1, A_i = 1)$ and $\gamma'(0)$ have the same sign. Given Table 2 and Table 3, we can see that the conditions in Theorems 1 and 5 hold only for $m \in \{1, 2, 3\}$, and $\gamma(\epsilon)$ crosses zero when m = 1, 2, 3 (See Figure 2).

Figure 3 illustrates accuracy $\theta(\epsilon)$. This figure implies that accuracy is increasing in this case. We noticed that Assumption 1 does not hold when $\rho = 0.2$ and $\rho' = 0$. In other words, we have,

$$\frac{\Pr(R_i = 0.2 | Y_i = 1)}{\Pr(R_i = 0 | Y_i = 1)} = \frac{0.01}{0.01} < \frac{\Pr(R_i = 0.2 | Y_i = 0)}{\Pr(R_i = 0 | Y_i = 0)} = \frac{0.3}{0.11}$$

Even though Assumption 1 does not hold, we can see $\theta(\epsilon)$ is increasing. Therefore, Assumption 1 is a sufficient condition for $\theta(\epsilon)$ to be increasing.

Details about case study 2 (Figures 4, 5, 6)

In this part, we provide details about the experiment on the FICO scores of Black and White social groups. In this example. $Pr{A = White} = 1 - Pr{A = Black} = 0.88$. By checking Table 4 and 5, we can see that the conditions of Theorem 1 do

Table 4: Expected values Z_i and W_i conditional on $Y_i = 1$ and $A_i = a$

	$E(Z_i Y_i=1, A_i=0)$	$E(Z_i Y_i=1, A_i=1)$	$E(Z_i Y_i = 1, A_i = 0) - E(Z_i Y_i = 1, A_i = 1)$
m = 1	0.1425	0.0486	0.0939
	$E(W_i Y_i=1, A_i=0)$	$E(W_i Y_i=1, A_i=1)$	$E(W_i Y_i = 1, A_i = 0) - E(W_i Y_i = 1, A_i = 1)$
m = 2	0.2851	0.1099	0.1752
m = 3	0.3765	0.1743	0.2022
m = 4	0.4142	0.2216	0.1925

Table 5: Expected values R_i conditional on $Y_i = 1$ and $A_i = a$

$E(R_i Y_i=1, A_i=0)$	$E(R_i Y_i=1, A_i=1)$	$E(R_i Y_i = 1, A_i = 0) - E(R_i Y_i = 1, A_i = 1)$
0.6445	0.4694	0.1751

not hold. Again, the forth column of Table 4 is equal to $\lim_{\epsilon \to +\infty} \gamma(\epsilon)$, and the sign of the last column in Table 5 is the same as the sign of $\gamma'(0)$ (Figure 5 confirms that).

Details about case study 2 (Figures 7, 8, 9)

In this part, we provide more details about the experiment on the FICO scores of White, Hispanic and Asian community. In this example, $\Pr\{A = \text{White or Hispanic}\} = 1 - \Pr\{A = \text{Asian}\} = 0.9634$. Since the dataset provided by [13] includes PMF functions $\Pr\{R = \rho | A = \text{White}\}$ and $\Pr\{R = \rho | A = \text{Hispanic}\}$, we calculated PMF function $\Pr\{R = \rho | A = \text{White}\}$ white or Hispanic under assumption that $\Pr\{A = \text{White} | A = \text{White}\} = 0.64$.

Figure 8 shows $\gamma(\epsilon)$ crosses zero when m = 1, 2. The reason that $\gamma(\epsilon)$ crosses zero for m = 1, 2 is that the conditions in Theorem 5 holds. Table 6 and Table 7 provides more details to check the condition in Theorem 1 and Theorem 5.

Table 6: Expected values Z_i and W_i conditional on $Y_i = 1$ and $A_i = a$

	$E(Z_i Y_i=1, A_i=0)$	$E(Z_i Y_i=1, A_i=1)$	$E(Z_i Y_i = 1, A_i = 0) - E(Z_i Y_i = 1, A_i = 1)$
m = 1	0.1462	0.1389	0.0073
	$E(W_i Y_i=1, A_i=0)$	$E(W_i Y_i=1, A_i=1)$	$E(W_i Y_i = 1, A_i = 0) - E(W_i Y_i = 1, A_i = 1)$
m = 2	0.2781	0.2778	0.0003
=	0.2701	0.2770	0.0003
$m = \overline{3}$	0.3635	0.3745	-0.0110

Table 7: Expected values R_i conditional on $Y_i = 1$ and $A_i = a$

$E(R_i Y_i=1, A_i=0)$	$E(R_i Y_i=1, A_i=1)$	$E(R_i Y_i = 1, A_i = 0) - E(R_i Y_i = 1, A_i = 1)$
0.6088	0.6213	-0.0125

Extension of our result to other score functions

In section 4, we considered the following score function for the exponential mechanism,

$$v(\mathcal{G}, \mathbf{D}) = \frac{1}{m} \sum_{j \in \mathcal{G}} R_j.$$

It is worth mentioning that other choices of score functions may be in the decision-maker's interest. For instance, he may choose one of the following score functions,

$$v(\mathcal{G}, \mathbf{D}) = \sqrt{\frac{1}{m} \sum_{j \in \mathcal{G}} R_j^2}, \text{ or } v(\mathcal{G}, \mathbf{D}) = \min_{j \in \mathcal{G}} R_j \text{ or } v(\mathcal{G}, \mathbf{D}) = \max_{j \in \mathcal{G}} R_j$$
(16)

Let algorithm $\mathscr{B}(D)$ be an algorithm which selects a set with the maximum score function. Moreover, let $\mathcal{S}_{\max} = \{\mathcal{G} \in \mathcal{S} | v(\mathcal{G}, \mathbf{D}) = \max_{\mathcal{G}'} v(\mathcal{G}', \mathbf{D}) \}$. We define random variable W_i and $W_{i,\epsilon}$ as follows,

$$W_{i,\epsilon} = \sum_{\mathcal{G}\in\mathcal{S}_i} \frac{\exp\{\epsilon \cdot \frac{v(\mathcal{G},\mathbf{D})}{2}\}}{\sum_{\mathcal{G}'\in\mathcal{S}} \exp\{\epsilon \cdot \frac{v(\mathcal{G}',\mathbf{D})}{2}\}}$$

$$W_i = \begin{cases} 0 & \text{if } \mathcal{S}_i \cap \mathcal{S}_{\max} = \emptyset \\ \frac{1}{|\mathcal{S}_{\max}|} & o.w. \end{cases}$$

Again, we can show that under a set of sufficient conditions, perfect fairness is achievable even if we use score functions defined in (16).

Theorem 6. There exists $\epsilon_o > 0$ such that $\gamma(\epsilon_o) = 0$ under $\mathscr{B}_{\epsilon}(.)$ if both of the following constraints are satisfied: (1) $E\{W_i|A_i = a, Y_i = 1\} < E\{W_i|A_i = \neg a, Y_i = 1\};$ (2) $E\{v(\mathcal{G}, \mathbf{D})|A_i = a, Y_i = 1\} > E\{v(\mathcal{G}, \mathbf{D})|A_i = \neg a, Y_i = 1\}, \text{ for } \mathcal{G} \in \mathcal{S}_i .$

Since the proof is similar to the proof of Theorem 5, we do not repeat the proof here.

Privacy guarantee with respect to the training dataset

In this paper, we studied the privacy guarantee with respect to the data of applicants. Note that an attacker can infer some information about data $\mathbf{D} = (X_1...X_n)$ by observing the selection outcome if we do not use the exponential mechanism.

In addition to the privacy gaurantee for the applicants, our selection mechanism can provide a privacy guarantee for the training dataset used to train function $r(\cdot)$. Define $D_{all} = [D_{train}, D]$ a new dataset including both training dataset D_{train} and dataset of applicants D. Consider an exponential mechanism with a score function defined w.r.t. D_{all} , i.e., $v(i, D_{all}) = r(x_i)$. Note that $v(i, D_{all})$ depends on D_{train} via supervised learning model r(.). Because $r(x) \in [0, 1]$ for all D_{train} and x, the sensitivity of score function w.r.t. D_{all} is 1, implying that the privacy of training dataset is preserved through the exponential mechanism. In other words, changing any single data point in D_{train} cannot change the selection outcome significantly.

Demographic parity fairness notion

Demographic parity fairness notion in classification implies that the positive rate should be independent of sensitive attribute [10]. In other words, if \hat{Y} is the predicted label, under demographic parity fairness constraint, \hat{Y} should satisfy the following,

$$\Pr(\hat{Y} = 1 | A = 1) = \Pr(\hat{Y} = 1 | A = 0)$$

In our setting, we can adopt a fairness notion similar to demographic parity. We say algorithm $\mathcal{M}(\cdot)$ is γ -fair under demographic parity if,

$$\Pr\{K_i = 1 | A_i = 0\} - \Pr\{K_i = 1 | A_i = 1\} = \gamma,$$

where K_i is a Bernoulli random variable, and $K_i = 1$ is an event indicating that individual *i* has been selected. Algorithm $\mathscr{A}_{\epsilon}(\cdot)$ is $\hat{\gamma}(\epsilon)$ -fair under demographic parity fairness notion if we have,

$$\hat{\gamma}(\epsilon) = E\{Z_{i,\epsilon} | A_i = 0\} - E\{Z_{i,\epsilon} | A_i = 1\}.$$

The following theorem finds conditions under which there exists $\epsilon_o > 0$ such that $\hat{\gamma}(\epsilon_o) = 0$.

Theorem 7. There exists $\epsilon_o > 0$ such that $\hat{\gamma}(\epsilon_o) = 0$ under $\mathscr{A}_{\epsilon_o}(.)$ if both of the following constraints are satisfied:

- (1) $E\{Z_i | A_i = a\} < E\{Z_i | A_i = \neg a\},\$
- (2) $E\{R_i|A_i=a\} > E\{R_i|A_i=\neg a\}.$

Proof. The proof is very similar to the proof of Theorem 1. Suppose $E\{R_i|A_i=0\} > E\{R_i|A_i=1\}$, and $\mathbb{E}\{Z_i|A_i=0\} < \mathbb{E}\{Z_i|A_i=1\}$. As mentioned before, $\gamma(0) = 0$. Since $E\{Z_i|A_i=0\} < E\{Z_i|A_i=1\}$, it is easy to see that $\hat{\gamma}(+\infty) < 0$.

Now, we calculate the derivative of function $\hat{\gamma}(\epsilon)$ at $\epsilon = 0$.

$$\begin{split} \hat{\gamma}'(\epsilon) &= \left. \frac{d\,\hat{\gamma}(\epsilon)}{d\,\epsilon} = E\left\{ \frac{d}{d\,\epsilon} \frac{\exp\{\epsilon\frac{R_i}{2}\}}{\sum_{j=1}^n \exp\{\epsilon\frac{R_j}{2}\}} \middle| A_i = 0 \right\} - E\left\{ \frac{d}{d\,\epsilon} \frac{\exp\{\epsilon\frac{R_i}{2}\}}{\sum_{j=1}^n \exp\{\epsilon\frac{R_j}{2}\}} \middle| A_i = 1 \right\} \\ &= E\left\{ \frac{\frac{R_i}{2} \exp\{\epsilon\frac{R_i}{2}\} \sum_{j=1}^n \exp\{\epsilon\frac{R_j}{2}\} - \exp\{\epsilon\frac{R_i}{2}\} \sum_{j=1}^n \frac{R_j}{2} \exp\{\epsilon\frac{R_j}{2}\}\}}{\left(\sum_{j=1}^n \exp\{\epsilon\frac{R_j}{2}\}\right)^2} \middle| A_i = 0 \right\} \\ &- E\left\{ \frac{\frac{R_i}{2} \exp\{\epsilon\frac{R_i}{2}\} \sum_{j=1}^n \exp\{\epsilon\frac{R_j}{2}\} - \exp\{\epsilon\frac{R_j}{2}\} \sum_{j=1}^n \frac{R_j}{2} \exp\{\epsilon\frac{R_j}{2}\}}{\left(\sum_{j=1}^n \exp\{\epsilon\frac{R_j}{2}\}\right)^2} \middle| A_i = 1 \right\} \\ &\gamma'(0) &= \left. \frac{1}{n^2} E\left\{ n \cdot \frac{R_i}{2} - \sum_{j=1}^n \frac{R_j}{2} \middle| A_i = 0 \right\} - \frac{1}{n^2} E\left\{ n \cdot \frac{R_i}{2} - \sum_{j=1}^n \frac{R_j}{2} \middle| A_i = 1 \right\} \right\} \\ &= \left. \frac{n-1}{2n^2} (E\{R_i | A_i = 0\} - E\{R_i | A_i = 1\}) > 0 \end{split}$$

Since $\hat{\gamma}(\cdot)$ is continuous and $\hat{\gamma}(0) = 0$ and $\hat{\gamma}'(0) > 0$, there exists $\overline{\epsilon}$ such that $\hat{\gamma}(\overline{\epsilon}) > 0$. As $\hat{\gamma}(+\infty) < 0$ and $\hat{\gamma}(\overline{\epsilon}) > 0$, by the Intermediate Value Theorem there exists $\epsilon_o > \overline{\epsilon}$ such that $\hat{\gamma}(\epsilon_o) = 0$, and $\mathscr{A}_{\epsilon_o}(\cdot)$ is perfectly fair.