Production of ⁴Li and $p-{}^{3}$ He correlation function in relativistic heavy-ion collisions

Sylwia Bazak^{1*} and Stanisław Mrówczyński^{1,2†}

¹Institute of Physics, Jan Kochanowski University, ul. Universytecka 7, PL-25-406 Kielce, Poland

²National Centre for Nuclear Research, ul. Pasteura 7, PL-02-093 Warsaw, Poland

(Dated: June 5, 2020)

The thermal and coalescence models both describe well yields of light nuclei produced in relativistic heavy-ion collisions at LHC. We propose to measure the yield of ⁴Li and compare it to that of ⁴He to falsify one of the models. Since the masses of ⁴He and ⁴Li are almost equal, the yield of ⁴Li is about 5 times bigger than that of ⁴He in the thermal model because of different numbers of spin states of the two nuclides. Their internal structures are, however, very different: the alpha particle is well bound and compact while ⁴Li is weakly bound and loose. Consequently, the ratio of yields of ⁴Li to ⁴He is significantly smaller in the coalescence model and it strongly depends on the collision centrality. Since the nuclide ⁴Li is unstable and it decays into ³He and *p*, the yield of ⁴Li can be experimentally obtained through a measurement of the p-³He correlation function. The function carries information not only about the yield of ⁴Li but also about the source of ³He and allows one to determine through a source-size measurement whether of ³He is directly emitted from the fireball or it is formed afterwards. We compute the correlation function taking into account the *s*-wave scattering and Coulomb repulsion together with the resonance interaction responsible for the ⁴Li nuclide. We discuss how to infer information about an origin of ³He from the correlation function, and finally a method to obtain the yield of ⁴Li is proposed.

I. INTRODUCTION

Production of light nuclei in nucleus-nucleus collisions has been studied for decades but experimental data from Relativistic Heavy Ion Collider (RHIC) [1, 2] and Large Hadron Collider (LHC) [3–5] have revived an interest in the problem and attracted a lot of attention. In heavy-ion collisions at low energies, light nuclei occur as remnants of incoming nuclei. At high collision energies we also deal with a genuine production process – the energy released in a collision is converted into masses of baryons and antibaryons which form nuclei and antinuclei. This is the only production mechanism in proton-proton collisions and the dominant mechanism in heavy-ion collisions when light nuclei are produced at midrapidity where fragments of the projectile and target do not show up. The numbers of the nuclei and antinuclei at midrapidity are approximately equal to each other at RHIC and are exactly equal at LHC. This clearly shows that the matter created in the collisions is (almost) baryonless - there is no net baryon charge. Together with deuterons and antideuterons, tritons and antitritons, ³He and ³He, ⁴He and ⁴He there are also produced hypertritons and antihypertritons at RHIC and LHC [6, 7].

According to the coalescence model [8, 9] proposed over half a century ago production of light nuclei is a two step process: production of nucleons and formation of nuclei. A distinction of the two steps is well-founded if the energy scale of the first step is much higher than that of the second one. This is the case of nuclei produced at midrapidity in collider experiments. A characteristic energy scale of nucleon production is the double nucleon mass while the energy scale of formation of a nucleus is its binding energy. The very different energy scales of two steps correspond to the very different temporal scales. Therefore, one can indeed say that nucleons are produced at first and nuclei are formed later on due to final state interactions among nucleons which are close neighbors in the phase-space.

We note that the coalescence model is much better justified at RHIC or LHC than at low energies where light nuclei occur as fragments of incoming nuclei. In the latter case there is hardly any separation of the energy scales of the two steps. Nevertheless the model is known to work well in a broad range of collision energies and thus it is not surprising that it properly describes production of light nuclei and antinuclei at LHC [10–14].

The thermodynamical model of particle production, see the review [15], is also more reliable and simpler at the highest available collision energies than at lower ones. At LHC thousands of hadrons are produced and thus it is easier to justify the statistical assumption of equipartition of energy. The model is also simpler because the matter created in the collisions is, as mentioned above, baryonless. Therefore, the baryon chemical potential vanishes and particle's yields are determined by their masses and spin degeneracy factors together with solely two thermodynamical parameters: the temperature and system's volume at the chemical freeze-out. The model describes very well not only

^{*} e-mail: sylwia.bazak@gmail.com

[†] e-mail: stanislaw.mrowczynski@ncbj.gov.pl

the yields of hadron species measured at LHC but it describes at the same time the yields of light nuclei and hypernuclei [16–18]. The simplicity of the model makes its success very impressive but very puzzling as well.

It is hard to assume that nuclei exist in a hot and dense fireball. The temperature, which at the chemical freeze-out is 156 MeV [18], is much bigger than the nuclear binding energy per nucleon which is a few MeV. The inter-particle spacing (typically 1–2 fm) is smaller than the radii of light nuclei of interest (2–3 fm).

Since the interaction cross sections of light nuclei exceeds typical hadron-hadron cross sections, the light nuclei can be still disintegrated after the chemical freeze-out. So, one asks why the yields of light nuclei are given by the temperature at chemical freeze-out not by that of thermal freeze-out which is 100–120 MeV. It has been argued [19–21] that the numbers of light nuclei remain approximately constant when the hadron fireball evolves from the chemical to thermal freeze-out because light nuclei are repeatedly formed and dissociated during this time interval. However, except the problem that the characteristic size of light nuclei is not much smaller than inter-hadron spacing in the fireball, one faces another difficulty here. The characteristic time of, say, deuteron formation, which is of the order of its inverse binding energy, is roughly 100 fm/c. So, it is hard to assume that a deuteron is repeatedly formed and dissociated in the time interval much shorter than the formation rate. Proponents of the thermal model resolve the difficulties related to the spacial and temporal scales of interest assuming that the final state nuclei originate from compact colorless states of quarks and gluons present in the fireball [18].

The thermal and coalescence models, which are physically quite different, were observed long ago to give rather similar yields of light nuclei [22]. Recently the observation has been confirmed [12, 23] with a refined version of the coalescence model [24–28] which properly takes into account a quantum-mechanical character of the formation process of light nuclei.

The question arises whether the final state formation of light nuclei can be quantitatively distinguished from the creation in a fireball. One thus asks whether the thermal approach to the production of light nuclei or the coalescence model can be falsified.

It has been recently suggested [23] and worked out in [29] to compare the yield of ⁴He already measured at RHIC [2] and LHC [3] to the yield of exotic nuclide ⁴Li which was discovered in Brekeley in 1965 [30]. Since the mass of ⁴He is smaller than that of ⁴Li by only 20 MeV, the yield of ⁴Li, which has spin 2, is according to the thermal model about five times bigger than that of ⁴He because of five spin states of ⁴Li and only one of ⁴He. Taking into account the mass difference of ⁴Li and ⁴He, the factor is reduced from 5 to 4.3 at the temperature of chemical freeze-out of 156 MeV.

The alpha particle is well bound and compact while the nuclide ${}^{4}\text{Li}$ is weakly bound and loose. Consequently, the coalescence model predicts the ratio of the yields of ${}^{4}\text{Li}$ to ${}^{4}\text{He}$ which is significantly smaller than 5 but more importantly the ratio of the yields strongly depends, in contrast to the thermal model, on the fireball size that is on the collision centrality, see Sec. II. This is the distinctive feature of the coalescence model. We note that a search of ${}^{4}\text{Li}$ production at RHIC has been recently advocated in [35].

The nuclide ⁴Li is unstable and it decays into $p + {}^{3}$ He with the width of 6 MeV [31], see also [32]. Since the lifetime of ⁴Li is about 30 fm/c its yield can be experimentally obtained through the $p - {}^{3}$ He correlation function which was measured in ⁴⁰Ar-induced reaction on ¹⁹⁷Au at laboratory energy 60 MeV per nucleon [33]. The correlation function was also measured at relativistic collision energies at AGS and the yield of ⁴Li was estimated [34].

The aim of this study is to compute the $p-{}^{3}$ He correlation function which is needed to obtain the yield of ⁴Li. However, it is not straightforward to infer the yield from a measured correlation function because the resonance, which corresponds to ⁴Li, is not the only interaction channel of ³He and p at low relative momenta. There is also the s-wave scattering and Coulomb repulsion. Therefore, the resonance peak of ⁴Li is strongly deformed. We propose a special procedure to obtain the yield of ⁴Li.

When p-D or p^{-3} He correlation functions are computed the problem is how to choose a source function of light nuclei. It has been observed in our recent paper [36] that the proton-deuteron correlation function gets a different form in dependence whether deuterons are directly emitted from the fireball as all other hadrons or deuterons are formed later on due to final state interactions. Specifically, there are different source functions of deuterons, which enter the formulas of the p-D correlation function, in the two cases. Consequently, the source radii inferred from the correlation functions differ by the factor $\sqrt{4/3}$. There is an analogous situation when the p^{-3} He correlation function is considered but the computation presented in Sec. III is more complicated because we deal with a four-body problem. If one assumes that ³He is emitted directly from the fireball the source radius inferred from the correlation function is smaller by the factor $\sqrt{3/2}$ than that corresponding to the scenario where nucleons emitted from the fireball form the nuclide ³He due to final state interactions. When the p-D or p^{-3} He correlation function. However, there is also a much more interesting consequence of our finding: knowing the nucleon source radius from the proton-proton correlation function, which can be precisely measured, see [37, 38], we can quantitatively distinguish the emission of a nucleus from the fireball from the formation of the nucleus afterwards.

The $p-{}^{3}$ He correlation function has been recently computed [35]. However, the resonance interaction has not

been taken into account in the correlation function but the p^{-3} He pairs coming from the two-body decays of ⁴Li have been generated by means of a Monte Carlo method and added to the correlation function which includes the *s*-wave scattering and Coulomb repulsion. Therefore, there is no interference of the incoming and outgoing waves modified by the resonance interaction and the resonance contribution to the correlation function does not depend on the source radius. The computation [35] is not only oversimplified but the resonance peak seems to be far too narrow. Consequently the shape of the correlation function is very different from that of the measured function [33]. The p^{-3} He correlation functions presented in [35] are further compared with ours at the end of Sec IV.

Although the main objective of this paper is the $p-{}^{3}$ He correlation function we repeat to some extend our considerations from [29] where the formation of 4 He and 4 Li was studied. The repetition is not only for the completeness of the present paper. We have refined some arguments and added a figure. It is also notable that some formulas introduced in the context of formation of 4 He and 4 Li are used in our subsequent considerations.

The paper is organized as follows. The formation of light nuclei, in particular ⁴He and ⁴Li, is discussed in Sec. II. In Sec. III we derive a general formula of the $p-{}^{3}$ He correlation function which is considered first as a two and then as a four body problem. In the first case one assumes that the nuclides ³He are emitted directly from the fireball and in the second one that the nuclides are formed afterwards. In Sec. IV the $p-{}^{3}$ He correlation function is computed taking into account the resonance interaction, s-wave scattering and Coulomb repulsion. We discuss how to infer the information about an origin of ³He from the correlation function, and finally in Sec. V we propose a method to obtain the yield of ⁴Li. The paper is closed with the summary of our results and conclusions.

II. FORMATION RATE OF LIGHT NUCLEI

According to the coalescence model [8, 9], the momentum distribution of a final state nucleus of A nucleons is expressed through the nucleon momentum distribution as

$$\frac{dP_A}{d^3p_A} = \mathcal{A}_A \left(\frac{dP_N}{d^3p}\right)^A,\tag{1}$$

where $\mathbf{p}_A = A\mathbf{p}$ and \mathbf{p} is assumed to be much bigger than the characteristic internal momentum of a nucleon in the nucleus of interest, the quantity \mathcal{A}_A , which we call the *coalescence* or *formation rate*, is related to the probability that A nucleons fuse into the nucleus. It is of the dimension $p^{3(A-1)}$ with p being a momentum. As first derived in [24] and later on repeatedly discussed [25–28], the formation rate can be expressed as

$$\mathcal{A}_{A} = g_{S}g_{I}(2\pi)^{3(A-1)}V \int d^{3}r_{1} d^{3}r_{2} \dots d^{3}r_{A}D(\mathbf{r}_{1}) D(\mathbf{r}_{2}) \dots D(\mathbf{r}_{A}) |\Psi(\mathbf{r}_{1},\mathbf{r}_{2},\dots\mathbf{r}_{A})|^{2},$$
(2)

where g_S and g_I are the spin and isospin factors to be discussed later on; the multiplier $(2\pi)^{3(A-1)}$ results from our choice of natural units where $\hbar = 1$; V is the normalization volume which disappears from the final formula; the source function $D(\mathbf{r})$ is the normalized to unity position distribution of a single nucleon at the kinetic freeze-out and $\Psi(\mathbf{r}_1, \mathbf{r}_2, \dots, \mathbf{r}_A)$ is the wave function of the nucleus of interest.

The formula (1) does not assume, as one might think, that the nucleons are emitted simultaneously. The vectors \mathbf{r}_i with i = 1, 2, ..., A denote the nucleon positions at the moment when the last nucleon is emitted from the fireball. For this reason, the function $D(\mathbf{r}_i)$ actually gives the space-time distribution and it is usually assumed to be Gaussian. We choose the isotropic form

$$D(\mathbf{r}_i) = (2\pi R_s^2)^{-3/2} e^{-\frac{\mathbf{r}_i^2}{2R_s^2}},$$
(3)

where $\sqrt{3}R_s$ is the root mean square (RMS) radius of the nucleon source. If the time duration τ of the emission is explicitly taken into account it enlarges the effective radius of the source from R_s to $\sqrt{R_s^2 + v^2\tau^2}$ where v is the velocity of the particle pair relative to the source.

The Gaussian parameterization of the source function (3) is obviously much simpler than the more realistic blastwave parameterization used in e.g. [13]. However, our aim is to perform analytic calculations of both the formation rates of ⁴He and ⁴Li and of the $p-^{3}$ He correlation function. With the blast-wave parameterization such calculations would be very difficult if possible at all. Nevertheless, it should be stressed that the Gaussian parametrization is not only convenient for analytical calculations but there is an empirical argument in favor of this choice. The imaging technique [40] allows one to infer the source function from a two-particle correlation function provided the inter-particle interaction is known. The technique applied to experimental data from relativistic heavy-ion collisions showed that the source functions are mostly Gaussian and non-Gaussian contributions are rather small, see [41]. Let us also note that the isotropic Gaussian source function (3) is frequently used, in particular when one studies correlations of particles like Λ or $\overline{\Lambda}$ which are not so copiously produced as pions or kaons, see *e.g.* [42]. Then, the correlation functions are not measured precisely enough to disentangle temporal and different spatial sizes of the source which are encoded in a source function more realistic than (3).

The source function depends in general on particle's mass and its momentum. Actually, the source radius scales with the particle's transverse mass $m_{\perp} \equiv \sqrt{m^2 + p_{\perp}^2}$. For the case of one-dimensional analysis relevant for our study, the effect is well seen in Fig. 8 of [38] where experimental data on Pb-Pb collisions at LHC are shown. The dependence of the source radius on m_{\perp} is evident when we deal with pions and $m_{\perp} \lesssim 0.9$ GeV but it is much weaker for protons when $m_{\perp} \gtrsim 1.0$ GeV. If one considers a correlation function of particles from a sufficiently small transverse momentum interval, one can use the source function (3) which implicitly depends on m_{\perp} trough the source radius R_s .

The spin and isospin factors g_S and g_I , which enter the formation rate (2), give a probability that spin and isospin quantum numbers of A nucleons match the quantum numbers of the nucleus of A nucleons under consideration. To compute the factors we assume that the nucleons are unpolarized with respect to spin and isospin. However, the spin and isospin are treated somewhat differently. If the spin of the nucleus is S, the factor g_S equals 2S + 1 divided by the number of states of A nucleons with the total spin S. In case of isospin, one must remember that a total isospin I and its third component I_3 are assigned to a given nucleus. Therefore, the factor g_I equals the inverse number of states of A nucleons with I and I_3 of the nucleus of interest.

To formulate a relativistically covariant coalescence model one usually uses the Lorentz invariant nucleon momentum distributions in the relation analogous to (1) and modifies the coalescence rate formula (2), see e.g. [24, 26]. Since we are interested mostly in the ratio of the coalescence rates of ⁴Li and ⁴He, our final result is insensitive to these heuristic modifications which are anyway not well established, as the relativistic theory of strongly interacting bound states is not fully developed.

In the center-of-mass frame of A-nucleons the formula (2) can be treated as nonrelativistic even so momenta of nucleons are relativistic in both the rest frame of the source and in the laboratory frame. The point is that the formation rate is non-negligible only for small relative momenta of the nucleons. Therefore, the relative motion can be treated as nonrelativistic and the corresponding wave function is a solution of the Schrödinger equation. The source function, which is usually defined in the source rest frame, needs to be transformed to the center-of-mass frame of the pair as discussed in great detail in [39].

Let us move to the computation of the formation rate of 4 He. The modulus squared of the wave function of 4 He is chosen as

$$|\Psi_{\rm He}(\mathbf{r}_1, \mathbf{r}_2, \mathbf{r}_3, \mathbf{r}_4)|^2 = C_{\alpha} e^{-\alpha (\mathbf{r}_{12}^2 + \mathbf{r}_{13}^2 + \mathbf{r}_{14}^2 + \mathbf{r}_{23}^2 + \mathbf{r}_{24}^2 + \mathbf{r}_{34}^2)},\tag{4}$$

where C_{α} is the normalization constant, $\mathbf{r}_{ij} \equiv \mathbf{r}_i - \mathbf{r}_j$ and α is the parameter to be related to the RMS radius of ⁴He which is denoted as R_{α} . We further use the Jacobi variables defined as

$$\begin{cases} \mathbf{R} \equiv \frac{1}{4} (\mathbf{r}_{1} + \mathbf{r}_{2} + \mathbf{r}_{3} + \mathbf{r}_{4}), \\ \mathbf{x} \equiv \mathbf{r}_{2} - \mathbf{r}_{1}, \\ \mathbf{y} \equiv \mathbf{r}_{3} - \frac{1}{2} (\mathbf{r}_{1} + \mathbf{r}_{2}), \\ \mathbf{z} \equiv \mathbf{r}_{4} - \frac{1}{3} (\mathbf{r}_{1} + \mathbf{r}_{2} + \mathbf{r}_{3}), \end{cases} \begin{cases} \mathbf{r}_{1} = \mathbf{R} - \frac{1}{2} \mathbf{x} - \frac{1}{3} \mathbf{y} - \frac{1}{4} \mathbf{z}, \\ \mathbf{r}_{2} = \mathbf{R} + \frac{1}{2} \mathbf{x} - \frac{1}{3} \mathbf{y} - \frac{1}{4} \mathbf{z}, \\ \mathbf{r}_{3} = \mathbf{R} + \frac{2}{3} \mathbf{y} - \frac{1}{4} \mathbf{z}, \\ \mathbf{r}_{4} = \mathbf{R} + \frac{3}{4} \mathbf{z}, \end{cases}$$
(5)

which have the nice property that the sum of squares of particles' positions and the sum of squares of differences of the positions are expressed with no mixed terms of the Jacobi variables that is

$$\mathbf{r}_{1}^{2} + \mathbf{r}_{2}^{2} + \mathbf{r}_{3}^{2} + \mathbf{r}_{4}^{2} = 4\mathbf{R}^{2} + \frac{1}{2}\mathbf{x}^{2} + \frac{2}{3}\mathbf{y}^{2} + \frac{3}{4}\mathbf{z}^{2},$$
(6)

$$\mathbf{r}_{12}^2 + \mathbf{r}_{13}^2 + \mathbf{r}_{14}^2 + \mathbf{r}_{23}^2 + \mathbf{r}_{24}^2 + \mathbf{r}_{34}^2 = 2\mathbf{x}^2 + \frac{8}{3}\mathbf{y}^2 + 3\mathbf{z}^2.$$
(7)

Using the relation (7), one easily finds that

$$C_{\alpha} = \frac{2^6}{V} \left(\frac{\alpha}{\pi}\right)^{9/2}, \qquad \alpha = \frac{3^2}{2^5 R_{\alpha}^2}.$$
(8)

Substituting the formulas (3) and (4) into Eq. (2), one finds the coalescence rate of ⁴He as

$$\mathcal{A}_{4}^{\mathrm{He}} = \frac{\pi^{9/2}}{2^{9/2}} \frac{1}{\left(R_{s}^{2} + \frac{4}{9}R_{\alpha}^{2}\right)^{9/2}},\tag{9}$$

where the spin and isospin factors have been included. Since 4 He is the state of zero spin and zero isospin, the factors are

$$g_S = g_I = \frac{1}{2^3},\tag{10}$$

because there are 2^4 spin and 2^4 isospin states of four nucleons and there are two zero spin and two zero isospin states. The coalescence rate of ⁴He was computed long ago in [24].

The stable isotope ⁶Li is a mixture of two cluster configurations ${}^{4}\text{He}-{}^{2}\text{H}$ and ${}^{3}\text{He}-{}^{3}\text{H}$ [43]. Since ⁴Li decays into ${}^{3}\text{He}+p$, we assume that it has the cluster structure ${}^{3}\text{He}-p$ and following [43] we parametrize the modulus squared of the wave function of ${}^{4}\text{Li}$ as

$$|\Psi_{\rm Li}(\mathbf{r}_1, \mathbf{r}_2, \mathbf{r}_3, \mathbf{r}_4)|^2 = C_{\rm Li} \, e^{-\beta(\mathbf{r}_{12}^2 + \mathbf{r}_{13}^2 + \mathbf{r}_{23}^2)} \mathbf{z}^4 e^{-\gamma \mathbf{z}^2} \, |Y_{lm}(\Omega_{\mathbf{z}})|^2, \tag{11}$$

where the nucleons number 1, 2 and 3 form the ³He cluster while the nucleon number 4 is the proton; \mathbf{z} is the Jacobi variable (5); $Y_{lm}(\Omega_{\mathbf{z}})$ is the spherical harmonics related to the rotation of the vector \mathbf{z} with quantum numbers l, m. The summation over m is included in the spin factor g_S . The nuclide ⁴Li is treated here as a stable one and consequently the normalization constant C_{Li} is a time-independent real number.

Using the Jacobi variables, one analytically computes the constant C_{Li} and expresses the parameter β , which enters the formula (11), through the RMS radius R_c of the cluster ³He as

$$C_{\rm Li} = \frac{2^4 3^{1/2} \beta^3 \gamma^{7/2}}{5\pi^{7/2} V}, \qquad \beta = \frac{1}{3R_c^2}.$$
 (12)

The parameter γ is expressed through the RMS radius $R_{\rm Li}$ of ⁴Li and the cluster radius R_c in the following way

$$\gamma = \frac{21}{2^3 (4R_{\rm Li}^2 - 3R_c^2)}.$$
(13)

Let us now discuss the spin and isopsin factors which enter the coalescence rate of ⁴Li. The nuclide has the isospin I = 1, $I_z = 1$ and thus the isospin factor is

$$g_I = \frac{3}{2^4},$$
 (14)

because there are three isospin states I = 1, $I_z = 1$ of four nucleons.

The spin of the ground state of ⁴Li is 2 which can be arranged with the orbital angular momentum l = 1 and l = 2. We assume here that the cluster ³He has spin 1/2 as the free nuclide ³He. (If the spin 3/2 of ³He were allowed, the orbital number l = 0 would be also possible.) When the spins of ³He and p are parallel or antiparallel, the orbital number is l = 1 or l = 2, respectively. However, the ground state of ⁴Li is of negative parity which suggests that l = 1. Indeed, the parity of a two-particle system is $P = \eta_1 \eta_2 (-1)^l$ where η_1 , η_2 are internal parities of the two particles. Since the parities of ¹H and ³He are both positive, the orbital momentum l must be odd. Therefore, we assume further on that l = 1.

When l = 1, the total spin of ³He and p has to be one and there are 3^2 such spin states of four nucleons. Consequently, there are 3^2 angular momentum states with 5 states corresponding to spin 2 of ⁴Li and thus

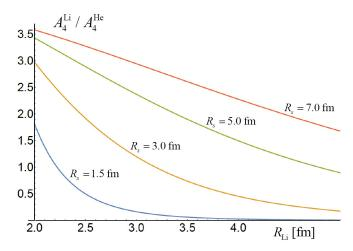
$$g_S = \frac{3^2}{2^4} \frac{5}{3^2} = \frac{5}{2^4}.$$
(15)

Substituting the formulas (3) and (11) into Eq. (2), one finds the coalescence rate of ⁴Li as

$$\mathcal{A}_{4}^{\mathrm{Li}} = \frac{15\pi^{9/2}}{2^{13/2}} \frac{R_{s}^{4}}{\left(R_{s}^{2} + \frac{1}{2}R_{c}^{2}\right)^{3} \left(R_{s}^{2} + \frac{4}{7}R_{\mathrm{Li}}^{2} - \frac{3}{7}R_{c}^{2}\right)^{7/2}}.$$
(16)

Since the source function (3) is spherically symmetric, the coalescence rate (16) depends on the orbital numbers l only through the spin factor g_S .

We note that even when $R_{\alpha} = R_{\text{Li}}$ and the spin-isospin factors are ignored, the coalescence rates of ⁴He and ⁴Li still differ from each other because the internal structure of ⁴He differs from that of ⁴Li. The rates become equal when $R_s \gg R_{\alpha}$ and $R_s \gg R_{\text{Li}}$ as then the structure of nuclei does not matter any more. One checks that our formulas indeed confirm the expectation.



3.0 2.5 2.0 1.5 2.0 $R_{Li} = 2.5 \text{ fm}$ $R_{Li} = 3.0 \text{ fm}$ $R_{Li} = 3.5 \text{ fm}$ 1.5 1.0 0.5 2 3 4 5 R_s [fm]

 $R_{\rm ti} = 2.0 \, {\rm fm}$

 $A_4^{\mathrm{Li}} / A_4^{\mathrm{He}}$

3.5

FIG. 1: The ratio of formation rates of ⁴Li to ⁴He as a function of $R_{\rm Li}$ for four values of $R_s = 1.5$, 3.0, 5.0 and 7.0 fm.

FIG. 2: The ratio of formation rates of ⁴Li to ⁴He as a function of R_s for four values of $R_{\rm Li} = 2.0, 2.5, 3.0$ and 3.5 fm.

The ratio of yields of ⁴Li and ⁴He is given by the ratio of the formation rates $\mathcal{A}_{4}^{\text{Li}}$ and $\mathcal{A}_{4}^{\text{He}}$. The latter ratio depends on four parameters: R_s , R_α , R_{Li} and R_c . The fireball radius at the kinetic freeze-out R_s is usually determined by the femtoscopic correlations of pions which are abundantly produced. Specifically, the experimentally measured radii R_{out} , R_{side} , R_{long} can be used to get the kinetic freeze-out radius as $R_s = (R_{\text{out}}R_{\text{side}}R_{\text{long}})^{1/3}$. Then, the source radius R_s varies from low-multiplicity proton-proton to central Pb-Pb collisions at LHC between, say, 1 and 7 fm [44, 45]. For our purpose it is more appropriate to use the source radii R_s obtained from the proton-proton correlation functions which have been also precisely measured at LHC [37, 38].

The RMS radius of ⁴He is $R_{\alpha} = 1.68$ fm [46] and the RMS radius of the cluster ³He is identified with the radius of a free nucleus ³He and thus $R_c = 1.97$ fm [46]. The radius R_{Li} is unknown but obviously it must be bigger than R_c . Taking into account a finite size of a proton it is fair to expect that R_{Li} is about 2.5–3.5 fm. The ratio of the formation rates $\mathcal{A}_4^{\text{Li}}$ and $\mathcal{A}_4^{\text{He}}$ is shown in Fig. 1 as a function of R_{Li} for four values of $R_s = 1.5$, 3.0, 5.0 and 7.0 fm and in Fig. 2 as a function of R_s for four values of $R_{\text{Li}} = 2.0$, 2.5, 3.0 and 3.5 fm.

As already mentioned, the ratio of yields of ⁴Li and ⁴He equals 5 according to the thermal model if one ignores the mass difference of the nuclides. The magnitude of the ratio is reduced to 4.3 when the mass difference is taken into account and the temperature of chemical freeze-out equals 156 MeV. Figs. 1 and 2 show that the ratio is significantly smaller in the coalescence model. For $R_{\rm Li} = 3$ fm and the most central collisions of the heaviest nuclei, which corresponds to $R_s \approx 7$ fm, the ratio $\mathcal{A}_4^{\rm Li}/\mathcal{A}_4^{\rm He}$ equals about 3 but it drops below 2 for the centrality of 40-60% where $R_s \approx 4$ fm. The ratio is even smaller for truly peripheral nucleus-nucleus or *p*-*p* collisions. The strong dependence of the ratio of the yields of ⁴Li to ⁴He on the collision centrality is a characteristic feature of the coalescence mechanism. Therefore, it should be possible to quantitatively distinguish the coalescence mechanism of light nuclei production from the creation in a fireball.

The yield of ⁴Li can be experimentally obtained through a measurement of the $p-{}^{3}$ He correlation function which is discussed in the remaining part of the paper.

III. GENERAL FORMULA OF $p-{}^{3}$ He CORRELATION FUNCTION

A general form of the $p-{}^{3}$ He correlation function depends on whether 3 He nuclei are emitted from a source as all other hadrons or the nuclei are formed due to final state interactions among emitted nucleons. In the first case the nuclide 3 He can be treated as an elementary particle and in the second one as a bound state of three nucleons. The two cases are discussed in the two subsequent sections

A. ³He treated as an elementary particle

When the nucleus ³He is treated as an elementary particle emitted from a source, the $p-^{3}$ He correlation function is defined as

$$\frac{dP_{p^{3}\text{He}}}{d^{3}p_{p}d^{3}p_{^{3}\text{He}}} = \mathcal{R}(\mathbf{p}_{p}, \mathbf{p}_{^{3}\text{He}}) \frac{dP_{p}}{d^{3}p_{p}} \frac{dP_{^{3}\text{He}}}{d^{3}p_{^{3}\text{He}}},$$
(17)

where $\frac{dP_p}{d^3p_p}$, $\frac{dP_{^3\text{He}}}{d^3p_{^3\text{He}}}$ and $\frac{dP_{p^3\text{He}}}{d^3p_{^3\text{He}}}$ are probability densities to observe p, ³He and p^{-3} He pair with momenta \mathbf{p}_p , $\mathbf{p}_{^3\text{He}}$ and $(\mathbf{p}_p, \mathbf{p}_{^3\text{He}})$. If the correlation is due to final state interactions, the correlation function is known to be [47, 48]

$$\mathcal{R}(\mathbf{p}_{p}, \mathbf{p}_{^{3}\mathrm{He}}) = \int d^{3}\mathbf{r}_{p} d^{3}\mathbf{r}_{^{3}\mathrm{He}} D(\mathbf{r}_{p}) D(\mathbf{r}_{^{3}\mathrm{He}}) |\psi_{p\,^{3}\mathrm{He}}(\mathbf{r}_{p}, \mathbf{r}_{^{3}\mathrm{He}})|^{2},$$
(18)

where $\psi_{p\,^{3}\text{He}}(\mathbf{r}_{p}, \mathbf{r}_{^{3}\text{He}})$ is the wave function of the $p-^{3}\text{He}$ pair and $D(\mathbf{r}_{i}), i = p, ^{3}\text{He}$ is the normalized source function which is assumed further on to be of the Gaussian form (3).

The correlation function (18), as the formation rate (2), is written as for the instantaneous emission of the two particles but the time duration of the emission process can be easily incorporated [47]. In case of an isotropic Gaussian source function, the time duration τ , as already mentioned, enlarges the effective radius of the source from R_s to $\sqrt{R_s^2 + v^2\tau^2}$ where v is the velocity of the particle pair relative to the source.

Similarly to the formation process and for the same reasons we consider the $p-{}^{3}$ He correlations in the center-of-mass frame of the pair and we treat the formula (18) as nonrelativistic even so the nuclide and proton momenta can be relativistic in both the rest frame of the source and in the laboratory frame.

We introduce the center-of-mass variables

$$\begin{cases} \mathbf{R} = \frac{\mathbf{r}_p + 3\mathbf{r}_{3_{\mathrm{He}}}}{4}, \\ \mathbf{r} = \mathbf{r}_p - \mathbf{r}_{3_{\mathrm{He}}}, \end{cases} \qquad \begin{cases} \mathbf{r}_p = \mathbf{R} + \frac{3\mathbf{r}}{4}, \\ \mathbf{r}_{3_{\mathrm{He}}} = \mathbf{R} - \frac{\mathbf{r}}{4}, \end{cases}$$
(19)

and write down the wave function as

$$\psi_{p\,^{3}\mathrm{He}}(\mathbf{r}_{p},\mathbf{r}_{^{3}\mathrm{He}}) = e^{i\mathbf{PR}}\,\phi_{\mathbf{q}}(\mathbf{r}),\tag{20}$$

where $\phi_{\mathbf{q}}(\mathbf{r})$ is the wave function of relative motion of p and ³He and $\mathbf{q} \equiv \frac{1}{4}(3\mathbf{p}_p - \mathbf{p}_{^{3}\text{He}})$ is the proton momentum in the center-of-mass frame of the pair. The correlation function then equals

$$\mathcal{R}(\mathbf{q}) = \int d^3 \mathbf{r} \, d^3 \mathbf{R} \, D\left(\mathbf{R} + \frac{3\mathbf{r}}{4}\right) D\left(\mathbf{R} - \frac{\mathbf{r}}{4}\right) |\phi_{\mathbf{q}}(\mathbf{r})|^2.$$
(21)

Defining the 'relative' source

$$D_r(\mathbf{r}) \equiv \int d^3 \mathbf{R} \ D\left(\mathbf{R} + \frac{3\mathbf{r}}{4}\right) D\left(\mathbf{R} - \frac{\mathbf{r}}{4}\right),\tag{22}$$

which for the Gaussian parametrization (3) equals

$$D_r(\mathbf{r}) = \frac{1}{\left(4\pi R_s^2\right)^{3/2}} e^{-\frac{\mathbf{r}^2}{4R_s^2}},\tag{23}$$

the correlation function acquires the well-known form

$$\mathcal{R}(\mathbf{q}) = \int d^3 \mathbf{r} \, D_r(\mathbf{r}) |\phi_{\mathbf{q}}(\mathbf{r})|^2.$$
(24)

We note that once the single particle source (3) is independent of particle's mass, the source function (23) is also mass independent even so the transformation to the center-of-mass variables (19) depends on particle masses.

Taking into account that the nucleus ³He is a bound state of (p, p, n) formed due to final state interactions at the same time when the correlation among ³He and p is generated, the correlation function is defined as

$$\frac{dP_{p^{3}\mathrm{He}}}{d^{3}p_{p}d^{3}p_{^{3}\mathrm{He}}} = \mathcal{R}(\mathbf{p}_{p}, \mathbf{p}_{^{3}\mathrm{He}}) \mathcal{A}_{3} \frac{dP_{p}}{d^{3}p_{p}} \frac{dP_{N}}{d^{3}(p_{^{3}\mathrm{He}}/3)} \frac{dP_{N}}{d^{3}(p_{^{3}\mathrm{He}}/3)} \frac{dP_{N}}{d^{3}(p_{^{3}\mathrm{He}}/3)},$$
(25)

where A_3 is the formation rate of a nucleus ³He defined through the relation (1) and given by the formula (2) both for A = 3. The product of the formation rate and correlation function is

$$\mathcal{R}(\mathbf{p}_{\rm p}, \mathbf{p}_{^{3}\rm He})\mathcal{A}_{3} = g_{S}g_{I}(2\pi)^{6} \int d^{3}\mathbf{r}_{\rm p}d^{3}\mathbf{r}_{1}d^{3}\mathbf{r}_{2}d^{3}\mathbf{r}_{3} D(\mathbf{r}_{\rm p})D(\mathbf{r}_{1})D(\mathbf{r}_{2})D(\mathbf{r}_{3})|\psi_{\rm p\,^{3}\rm He}(\mathbf{r}_{\rm p}, \mathbf{r}_{1}, \mathbf{r}_{2}, \mathbf{r}_{3})|^{2},$$
(26)

where again $D(\mathbf{r}_i)$ with i = p, 1, 2, 3 is the source function while $\psi_{p^3\text{He}}(\mathbf{r}_p, \mathbf{r}_1, \mathbf{r}_2, \mathbf{r}_3)$ is the wave function of p and ³He.

1. Formation rate

Let us first compute the formation rate of 3 He. Using the Jacobi variables for a system of three particles with equal masses which are

$$\begin{cases} \mathbf{R} \equiv \frac{1}{3}(\mathbf{r}_{1} + \mathbf{r}_{2} + \mathbf{r}_{3}), \\ \mathbf{x} \equiv \mathbf{r}_{2} - \mathbf{r}_{1}, \\ \mathbf{y} \equiv \mathbf{r}_{3} - \frac{1}{2}(\mathbf{r}_{1} + \mathbf{r}_{2}), \end{cases} \begin{cases} \mathbf{r}_{1} = \mathbf{R} - \frac{1}{2}\mathbf{x} - \frac{1}{3}\mathbf{y}, \\ \mathbf{r}_{2} = \mathbf{R} + \frac{1}{2}\mathbf{x} - \frac{1}{3}\mathbf{y}, \\ \mathbf{r}_{3} = \mathbf{R} + \frac{2}{3}\mathbf{y}, \end{cases}$$
(27)

and writing down the wave function as

$$\psi_{^{3}\mathrm{He}}(\mathbf{r}_{1},\mathbf{r}_{2},\mathbf{r}_{3}) = e^{i\mathbf{PR}} \phi_{^{3}\mathrm{He}}(\mathbf{x},\mathbf{y}), \qquad (28)$$

with $\phi_{^{3}\text{He}}(\mathbf{x}, \mathbf{y})$ being the wave function of relative motion, the formation rate (2) for A = 3 equals

$$\mathcal{A}_3 = g_S g_I (2\pi)^6 \int d^3 \mathbf{x} \, d^3 \mathbf{y} \, D_r(\mathbf{x}, \mathbf{y}) \, |\phi_{^3\text{He}}(\mathbf{x}, \mathbf{y})|^2, \tag{29}$$

where

$$D_{r}(\mathbf{x}, \mathbf{y}) \equiv \int d^{3}R D\left(\mathbf{R} - \frac{1}{2}\mathbf{x} - \frac{1}{3}\mathbf{y}\right) D\left(\mathbf{R} + \frac{1}{2}\mathbf{x} - \frac{1}{3}\mathbf{y}\right) D\left(\mathbf{R} + \frac{2}{3}\mathbf{y}\right) = \frac{1}{\left(2\sqrt{3}\pi R_{s}^{2}\right)^{3}} e^{-\frac{\mathbf{x}^{2}}{4R_{s}^{2}} - \frac{\mathbf{y}^{2}}{3R_{s}^{2}}}.$$
 (30)

The latter equality holds for the Gaussian parametrization (3). We note that the relative source (30) is normalized that is

$$\int d^3 \mathbf{x} \, d^3 \mathbf{y} \, D_r(\mathbf{x}, \mathbf{y}) = 1. \tag{31}$$

Let us derive an explicit formula of the formation rate of ³He that will be needed later on. Using the source function (30) and choosing the wave function of ³He in the Gaussian form such that

$$\phi_{^{3}\mathrm{He}}(\mathbf{x},\mathbf{y})|^{2} = \left(\frac{\beta}{\pi}\right)^{3} e^{-\beta\left((\mathbf{r}_{1}-\mathbf{r}_{2})^{2}+(\mathbf{r}_{2}-\mathbf{r}_{3})^{2}+(\mathbf{r}_{1}-\mathbf{r}_{3})^{2}\right)} = 3^{3/2} \left(\frac{\beta}{\pi}\right)^{3} e^{-\beta\left(\frac{3}{2}\mathbf{x}^{2}+2\mathbf{y}^{2}\right)},\tag{32}$$

where the root-mean-square radius of ³He equals $R_3 = 1/\sqrt{3\beta}$, the formation rate (29) is

$$\mathcal{A}_3 = \frac{\pi^3}{3^{3/2}} \frac{1}{(R_s^2 + \frac{1}{2}R_3^2)^3}.$$
(33)

The spin and isospin factors, which are $g_S = 1/2$ and $g_I = 1/4$, are included here.

2. Correlation function

To compute the $p-{}^{3}$ He correlation function we use the Jacobi variables for a system of four particles defined by Eqs. (5) and we write down the wave function as

$$\psi_{\mathbf{p}\,^{3}\mathrm{He}}(\mathbf{r}_{\mathbf{p}},\mathbf{r}_{1},\mathbf{r}_{2},\mathbf{r}_{3}) = e^{i\mathbf{PR}}\,\varphi_{\mathbf{q}}(\mathbf{z})\,\phi_{^{3}\mathrm{He}}(\mathbf{x},\mathbf{y}),\tag{34}$$

where $\varphi_{\mathbf{q}}(\mathbf{z})$ is the wave function of relative motion in the center of mass of $p-{}^{3}\text{He}$ system. The integral expression (26) then equals

$$\mathcal{R}(\mathbf{q}) \mathcal{A}_{3} = g_{S} g_{I} (2\pi)^{6} \int d^{3} \mathbf{R} \, d^{3} \mathbf{x} \, d^{3} \mathbf{y} \, d^{3} \mathbf{z} \, D \left(\mathbf{R} - \frac{1}{2} \mathbf{x} - \frac{1}{3} \mathbf{y} - \frac{1}{4} \mathbf{z} \right) D \left(\mathbf{R} + \frac{1}{2} \mathbf{x} - \frac{1}{3} \mathbf{y} - \frac{1}{4} \mathbf{z} \right)$$
(35)

$$\times D\left(\mathbf{R} + \frac{2}{3}\mathbf{y} - \frac{1}{4}\mathbf{z}\right) D\left(\mathbf{R} + \frac{3}{4}\mathbf{z}\right) |\varphi_{\mathbf{q}}(\mathbf{z})|^2 |\phi_{^{3}\mathrm{He}}(\mathbf{x}, \mathbf{y})|^2.$$

Further on calculations are performed using the Gaussian parametrization (3). Since the Jacobi variables have the property (6), the elementary integral over \mathbf{R} factors out and the formula (35) equals

$$\mathcal{R}(\mathbf{q})\,\mathcal{A}_3 = g_S g_I (2\pi)^6 \int d^3 \mathbf{x} \, d^3 \mathbf{y} \, d^3 \mathbf{z} \, D_r(\mathbf{x}, \mathbf{y}) \, D_{4r}(\mathbf{z}) \, |\varphi_{\mathbf{q}}(\mathbf{z})|^2 \, |\phi_{^3\mathrm{He}}(\mathbf{x}, \mathbf{y})|^2, \tag{36}$$

where $D_r(\mathbf{x}, \mathbf{y})$ is, as previously, given by Eq. (30) and

$$D_{4r}(\mathbf{z}) = \left(\frac{3}{8\pi R_s^2}\right)^{3/2} e^{-\frac{3\mathbf{z}^2}{8R_s^2}},\tag{37}$$

which is also normalized to unity. Since one recognizes the formation rate (29) in the right-hand-side of Eq. (36), the rate A_3 factors out and the correlation function simplifies to the form

$$\mathcal{R}(\mathbf{q}) = \int d^3 \mathbf{r} \, D_{4r}(\mathbf{r}) \, |\varphi_{\mathbf{q}}(\mathbf{r})|^2, \tag{38}$$

where we have changed the integral variable \mathbf{z} into \mathbf{r} .

The formulas (38) and (24) are almost the same but the source functions differ. The source radius of nuclei ³He treated as bound states is bigger by the factor $\sqrt{3/2} \approx 1.22$ than that of the 'elementary' nuclides ³He. When the source radius inferred from the p-p correlation function is the same as the radius obtained from the p-3He correlation function, it means that the nuclides ³He are directly emitted from the fireball. If the radius is bigger by $\sqrt{3/2}$, the nuclides are formed due to final state interactions. The question is, however, whether the p-3He correlation function is sensitive enough to the change of source radius from R_s to $\sqrt{3/2} R_s$. The question is discussed in the next section.

IV. $p-{}^{3}\text{He}$ CORRELATION FUNCTION

To compute the correlation function (24) or (38) we have to specify the wave function $\varphi_{\mathbf{q}}(\mathbf{r})$. Following Lednický and Luboshitz [48], we choose the function in the asymptotic scattering form that is

$$\varphi_{\mathbf{q}}(\mathbf{r}) = e^{i\mathbf{q}\mathbf{r}} + f(q,\theta)\frac{e^{iqr}}{r},\tag{39}$$

where the amplitude $f(q, \theta)$ depends in general on the momentum q and scattering angle θ . The correlation function (38), which assumes that the nuclides ³He are formed after the nucleons are emitted from the source, is then expressed as

$$\mathcal{R}(\mathbf{q}) = 1 + \left(\frac{3}{8\pi R_s^2}\right)^{3/2} \int d^3 \mathbf{r} \, e^{-\frac{3\mathbf{r}^2}{8R_s^2}} \left(\frac{|f(q,\theta)|^2}{r^2} + 2\Re\left(f(q,\theta)\frac{e^{i(qr-\mathbf{qr})}}{r}\right)\right),\tag{40}$$

where the source function (37) is used. The expression analogous to Eq. (40) corresponding to the correlation function (24), which assumes that the nuclides ³He are directly emitted from the source, can be obtained from the formula (40) by means of the replacement $R_s \to \sqrt{3/2} R_s$.

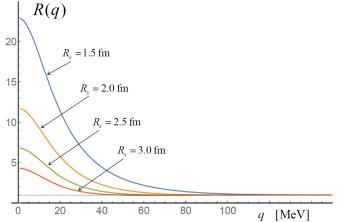


FIG. 3: The spin-average $p-{}^{3}$ He correlation function which takes into account only the *s*-wave scattering.

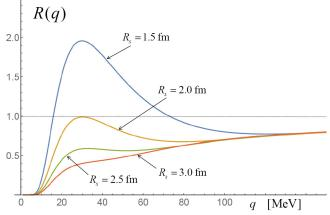


FIG. 4: The spin-average $p-{}^{3}$ He correlation function which takes into account the s-wave scattering and Coulomb repulsion.

A. Scattering in *s*-wave

The correlation function significantly differs from unity only in the domain of small momenta q, and thus the amplitude $f(q, \theta)$ can be approximated by its *s*-wave contribution $f_0(q)$ which is isotropic and thus the amplitude is independent of θ . The angular integral in Eq. (40) becomes elementary and the correlation function thus equals

$$\mathcal{R}_{0}(\mathbf{q}) = 1 + \frac{3}{4R_{s}^{2}}|f_{0}(q)|^{2} - \frac{3}{4R_{s}^{2}q} \left(1 - e^{-\frac{8q^{2}R_{s}^{2}}{3}}\right)\Im f_{0}(q) + \frac{3^{3/2}}{2^{5/2}\pi^{1/2}R_{s}^{3}q}\,\Re f_{0}(q) \int_{0}^{\infty} dr \, e^{-\frac{3r^{2}}{8R_{s}^{2}}}\,\sin(2qr). \tag{41}$$

The remaining integral in Eq. (41) needs to be taken numerically.

Since both proton and ³He have spin 1/2, there is a singlet (spin zero) and a triplet (spin one) channel of the $p-^{3}$ He scattering. The corresponding scattering lengths are sizable [49], see also [50], and are equal to

$$a_s = 11.1 \text{ fm}, \qquad a_t = 9.05 \text{ fm}.$$
 (42)

According to the analysis [51], the effective ranges in both channels do not exceed 2 fm and are significantly smaller than the corresponding scattering lengths. Therefore, the effective ranges can be ignored and the s-wave amplitude is written as

$$f_0^{s,t}(q) = \frac{-a_{s,t}}{1 + iq \, a_{s,t}}.$$
(43)

The correlation function (41) of the singlet and triplet channel thus equals

$$\mathcal{R}_{0}^{s,t}(\mathbf{q}) = 1 + \frac{3}{4R_{s}^{2}} \frac{a_{s,t}^{2}}{1 + q^{2}a_{s,t}^{2}} e^{-\frac{8q^{2}R_{s}^{2}}{3}} - \left(\frac{3^{3}}{2^{5}\pi}\right)^{1/2} \frac{a}{qR_{s}^{3}(1 + q^{2}a_{s,t}^{2})} \int_{0}^{\infty} dr \, e^{-\frac{3r^{2}}{8R_{s}^{2}}} \sin(2qr). \tag{44}$$

Protons and ³He nuclei, which are emitted from a fireball, are assumed to be unpolarized, and consequently the spin-average correlation function is

$$\mathcal{R}(\mathbf{q}) = \frac{1}{4} \mathcal{R}_0^s(\mathbf{q}) + \frac{3}{4} \mathcal{R}_0^t(\mathbf{q}), \tag{45}$$

where the weight factors 1/4 and 3/4 reflect the numbers of singlet and triplet states. In Fig. 3 we show the spinaverage $p-{}^{3}$ He correlation function which takes into account only the *s*-wave scattering. There is a strong positive correlation due to the attractive interaction of 3 He and *p*.

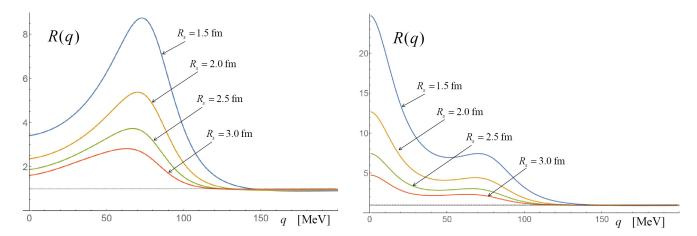


FIG. 5: The $p-{}^{3}$ He correlation function which takes into account only the resonance of 4 Li.

FIG. 6: The spin-average $p-{}^{3}$ He correlation function which takes into account the *s*-wave scattering and the resonance of 4 Li in the triplet channel.

B. Coulomb effects

When one deals with charged particles, the formula (39) needs to be modified as the long-range electrostatic interaction influences both the incoming and outgoing waves, see the formula (135.8) of the textbook [53]. However, the Coulomb effect can be approximately taken into account [52] by multiplying the correlation function by the Gamow factor which for repelling particles equals

$$G(q) = \frac{2\pi}{a_B q} \frac{1}{\exp(\frac{2\pi}{a_B q}) - 1},$$
(46)

where $a_B = 1/(2\mu\alpha)$ is the Bohr radius of the ³He-*p* system with $\mu = 703.3$ MeV and $\alpha = 1/137$ being the reduced mass and the fine structure constant. The factor of 2 takes into account the double charge of ³He.

In Fig. 4 we show the spin-average $p-{}^{3}$ He correlation function which takes into account the *s*-wave scattering and Coulomb repulsion. As seen, the electrostatic interaction strongly modifies the correlation.

C. Resonance interaction

The nuclide ⁴Li, which presumably has a cluster structure of p^{-3} He, manifests itself as a resonances in the p^{-3} He scattering. The resonance mass equals $\Delta_E = 4,07$ MeV above the sum of masses of proton and ³He and its width is $\Gamma = 6,03$ MeV [32].

The amplitude, which takes into account the resonance scattering, is (see the formula (134.12) of the textbook [53])

$$f(q,\theta) = f_0(q) + f_l^r(q) P_l(\cos\theta), \tag{47}$$

where $f_0(q)$ is the *s*-wave scattering amplitude, and $f_l^r(q)$ is the resonance contribution with *l* being the orbital momentum of the resonance state, $P_l(\cos \theta)$ is the Legendre polynomial which for l = 1 equals $P_1(\cos \theta) = \cos \theta$.

The resonance amplitude is of the Breit-Wigner form

$$f_l^r(q) \equiv -\lambda_R \; \frac{2l+1}{q_0} \frac{\frac{1}{2}\Gamma}{E - E_0 + \frac{1}{2}i\Gamma},\tag{48}$$

where E_0 and Γ are the resonance energy and its width and the parameter λ_R , which is assumed to be real, controls a strength of the resonance. In our numerical calculations we put $\lambda_R = 1$ but, as we discuss further on, the parameter λ_R can be and should be inferred from experimental data.

When compared to the original formula (134.12) from the textbook [53], we have introduced the parameter λ_R and we have replaced the factor (2l+1)/q by $(2l+1)/q_0$, where q_0 corresponds to the energy E_0 , to avoid the divergence of the amplitude at q = 0. The modification is legitimate as, strictly speaking, the amplitude is valid only in the vicinity

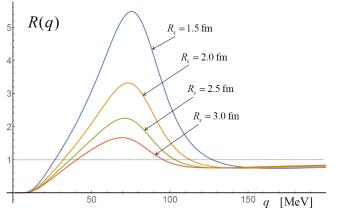


FIG. 7: The $p-{}^{3}$ He correlation function which takes into account the resonance 4 Li and the Coulomb repulsion.

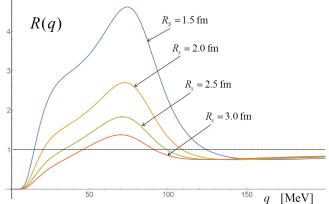


FIG. 8: The spin-average $p-{}^{3}$ He correlation function which takes into account the *s*-wave scattering, the resonance 4 Li in the triplet channel and the Coulomb repulsion.

of the resonance. However, it would be more appropriate to include a momentum dependence of the resonance width. Actually, our prescription to regulate the divergence is close to the assumption that the momentum-dependent width equals $\Gamma(q) = q\Gamma_0/q_0$ where Γ_0 is the width in the vicinity of the peak. The width of a resonance of orbital angular momentum l = 1 behaves as $\Gamma(q) \sim q^3$ when $q \to 0$, see the formula (10.58) from the textbook [54], and the divergence at q = 0 is again removed. However, it is unclear how to parameterize the width of ⁴Li in a broader domain of q because experimental information on the ⁴Li resonance is rather scarce. Nevertheless, it is important to realize that the $p-{}^{3}$ He correlation function is heavily dominated by the Coulomb repulsion in the domain of $q \lesssim 20$ MeV, see Fig. 7. Therefore, it does not much matter how the resonance contribution is parameterized in this domain.

In case of the ⁴Li resonance, the energy difference, which enters the amplitude, is

$$E - E_0 = \frac{q^2}{2\mu} - \Delta_E,\tag{49}$$

and the momentum q_0 , which corresponds to the resonance peak, is $q_0 = 75.7$ MeV.

The correlation function, which takes into account the resonance interaction, is found as

$$\mathcal{R}(\mathbf{q}) = \mathcal{R}_0(\mathbf{q}) + \left(\frac{3}{8\pi R_s^2}\right)^{3/2} |f_l^r(q)|^2 J_l + 2\left(\frac{3}{8\pi R_s^2}\right)^{3/2} \left(\Re f_l^r(q)\,\Re K_l(q) - \Im f_l^r(q)\,\Im K_l(q)\right),\tag{50}$$

where $\mathcal{R}_0(\mathbf{q})$ is given by Eq. (41). For l = 1 the coefficient J_l and the function $K_l(q)$ are

$$J_1 = \frac{2^{5/2} \pi^{3/2}}{3^{3/2}} R_s, \tag{51}$$

$$\Re K_1(q) = -\frac{2\pi}{q} \int_0^\infty dr \, e^{-\frac{3r^2}{8R_s^2}} \sin(2qr) + \frac{4\pi}{q^2} \int_0^\infty dr \, e^{-\frac{3r^2}{8R_s^2}} \frac{\sin^2(qr)}{r}, \tag{52}$$

$$\Im K_1(q) = \frac{2^{3/2} \pi^{3/2} R_s}{3^{1/2} q} \left(1 + e^{-\frac{8q^2 R_s^2}{3}} \right) - \frac{2\pi}{q^2} \int_0^\infty dr \, e^{-\frac{3r^2}{8R_s^2}} \, \frac{\sin(2qr)}{r}. \tag{53}$$

A computation of $\Im K_1(q)$ requires some care as both terms in Eq. (53) diverge when $q \to 0$. However, the divergences cancel out and $\Im K_1(q)$ vanishes for q = 0.

In Fig. 5 we show the $p-{}^{3}$ He correlation function which takes into account only the resonance interaction. The peak at $q = q_0 = 75.7$ MeV is well seen. Fig. 6 presents the spin-average correlation function which includes the s-wave scattering and the resonance 4 Li. The resonance contributes only to the triplet correlation function and the spin-average correlation function is obtained summing up the singlet and triplet functions with the weights 1/4 and 3/4, respectively. The resonance correlation function which additionally takes into account the Coulomb repulsion is shown in Fig. 7. Finally, we show in Fig. 8 the spin-average correlation function which takes into account the s-wave

scattering, the resonance in the triplet channel and the Coulomb repulsion. One observes that the s-wave scattering and Coulomb repulsion strongly deform the resonance peak.

As already mentioned, the $p-{}^{3}$ He correlation function was measured in 40 Ar-induced reactions on 197 Au at the collision energy per nucleon of 60 MeV [33]. The shape of the $p-{}^{3}$ He correlation function with the peak of 4 Li well seen, which is shown in Fig. 6 of Ref. [33], is very similar to that presented in our Fig. 8 for $R_{s} = 3.0$ fm. However, a quantitative comparison is not possible because the measurement is not very precise and its details are not given.

As noted in the Introduction, the calculation of the p^{-3} He correlation function has been recently presented in [35]. The correlation function, which includes the *s*-wave scattering and Coulomb repulsion, has been obtained, as we have done, using the method by Lednický and Luboshitz [48]. The resonance interaction, however, has not been taken into account in the correlation function but the p^{-3} He pairs coming from the two-body decays of ⁴Li have been generated by means of a Monte Carlo method and added to the correlation function. Therefore, there is no interference of the incoming and outgoing waves modified by the resonance interaction and the resonance contribution to the correlation function does not depend on the source radius.

Since the authors of Ref. [35] used the "spherically symmetric Gaussian distribution source with a radius of 5.5 fm", which we identify with the RMS radius, their results presented in Figs. 2 and 3 are directly comparable to the $p-{}^{3}$ He correlation function shown in our Fig. 8 for $R_{s} = 3$ fm, which corresponds to the RMS equal $\sqrt{3}R_{s} = 5.2$ fm. The correlation functions evidently differ, the general shape is different. The width of the resonance peak of Ref. [35] is less than 10 MeV while ours is a few tens of MeV. As already mentioned, our correlation function is very similar to the measured one [33].

A measurement of the $p-{}^{3}$ He correlation function in relativistic heavy-ion collisions at LHC is difficult but feasible [55]. The main problem is to collect a sufficient statistics. The number of correlated $p-{}^{3}$ He pairs is of the same order as that of 4 He nuclides which are registered at midrapidity roughly one per million central Pb-Pb collisions at LHC. Therefore, millions of central events are needed to construct the correlation function.

V. YIELD OF ⁴Li

As discussed in the previous section, the resonance peak of the correlation function is distorted by the Coulomb repulsion and s-wave scattering. So, it is not evident how to infer the resonance yield from the distribution of the $p-{}^{3}$ He pairs.

To derive the formula, which gives the yield of ${}^{4}Li$, we write Eq. (17) as

$$\frac{dN_{p^{3}\mathrm{He}}}{d^{3}p_{p}d^{3}p_{^{3}\mathrm{He}}} = \mathcal{R}(\mathbf{p}_{p}, \mathbf{p}_{^{3}\mathrm{He}}) \frac{dN_{p}}{d^{3}p_{p}} \frac{dN_{^{3}\mathrm{He}}}{d^{3}p_{^{3}\mathrm{He}}},$$
(54)

where the probability densities $\frac{dP_p}{d^3p_p}$, $\frac{dP_{3_{\text{He}}}}{d^3p_p d^3p_{3_{\text{He}}}}$ and $\frac{dP_{p^3_{\text{He}}}}{d^3p_p d^3p_{3_{\text{He}}}}$ are replaced by the particle number distributions $\frac{dN_p}{d^3p_p}$, $\frac{dN_{3_{\text{He}}}}{d^3p_{3_{\text{He}}}}$ and $\frac{dN_{p^3_{\text{He}}}}{d^3p_{p^3_{\text{He}}}}$. We introduce the total momentum of the p-3He pair, which is $\mathbf{P} \equiv \mathbf{p}_p + \mathbf{p}_{3_{\text{He}}}$, and the relative momentum $dN_p dN_p$.

We introduce the total momentum of the $p-{}^{3}$ He pair, which is $\mathbf{P} \equiv \mathbf{p}_{p} + \mathbf{p}_{{}^{3}\text{He}}$, and the relative momentum $\mathbf{q} \equiv \frac{1}{4}(3\mathbf{p}_{p} - \mathbf{p}_{{}^{3}\text{He}})$. The correlation function strongly depends on \mathbf{q} but the dependence of the product $\frac{dN_{p}}{d^{3}p_{p}}\frac{dN_{{}^{3}\text{He}}}{d^{3}p_{{}^{3}\text{He}}}$ on \mathbf{q} is rather weak in the momentum domain of the resonance. Therefore, the formula (54) can be written as

$$\frac{dN_{p^{3}\mathrm{He}}}{d^{3}qd^{3}P} = \mathcal{R}(\mathbf{q}) \left. \frac{dN_{p}}{d^{3}p_{p}} \frac{dN_{^{3}\mathrm{He}}}{d^{3}p_{^{3}\mathrm{He}}} \right|_{\mathbf{q}=0},\tag{55}$$

where the product $\frac{dN_p}{d^3p_p}\frac{dN_{^3\text{He}}}{d^3p_{^3\text{He}}}$ is taken at $\mathbf{q} = 0$.

To get the yield of ⁴Li, one should sum up the number of correlated p-³He pairs within the resonance peak. However, the peak is deformed by the Coulomb repulsion and *s*-wave scattering. So, we suggest to fit an experimentally obtained correlation function with the theoretical formula (50) where λ_R , which enters the amplitude (48) to control a strength of the resonance, is treated as a free parameter. Then, the contribution from the resonance can be disentangled. Denoting the correlation function shown in Fig. 5, which differs from unity solely due to the resonance interaction, as $\mathcal{R}_R(\mathbf{q})$, the yield of ⁴Li of the momentum **P** equals

$$\frac{dN_{^{4}\mathrm{Li}}}{d^{3}P} = \frac{3}{4} S_{R} \frac{dN_{p}}{d^{3}p_{p}} \frac{dN_{^{3}\mathrm{He}}}{d^{3}p_{^{3}\mathrm{He}}} \bigg|_{\mathbf{q}=0},\tag{56}$$

where the factor 3/4 takes into account that ⁴Li is produced only in the triplet channel and

$$S_R \equiv 4\pi \int_0^{q_{\max}} \left(\mathcal{R}_R(q) - 1 \right) q^2 dq.$$
(57)

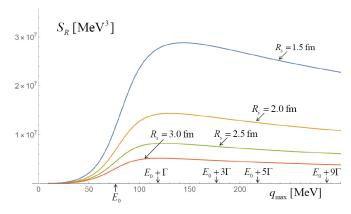


FIG. 9: The quantity S_R as a function of q_{\max} for four values of R_s .

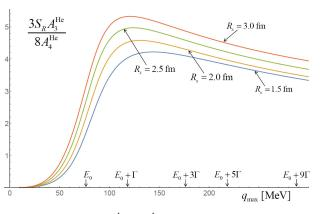


FIG. 10: The ratio of ⁴Li to ⁴He yields as a function of q_{max} for four values of R_s .

Since the source function is assumed to be isotropic and the correlation function depends on **q** only through q, the trivial angular integration has been performed in Eq. (57). The upper limit of the integral (57) should be chosen in a such way that the integral covers the resonance peak centered at $q_0 \approx 76 \text{ MeV}/c$. As we already noted, our treatment of the resonance amplitude is not accurate beyond the vicinity of the resonance peak. However, the inaccuracy in the domain of small q, does not influence of the integral S_R because the integrand is suppressed by the Jacobian q^2 in this domain.

In Fig 9 we show S_R as a function of q_{\max} for $\lambda_R = 1$ and four values of R_s . There are indicted the values of relative momenta of ³He and p (in the center-of-mass frame) which correspond to the energy of the resonance peak E_0 , to $E_0 + \Gamma$, to $E_0 + 3\Gamma$, etc. Fig 9 shows that the integral (57) changes rather slowly for q_{\max} bigger than, say, 150 MeV but it is not clear whether the integral saturates when $q_{\max} \to \infty$. As observed in Ref. [56] and further studied in [57], the analogous integrals of correlation functions usually diverge as $q_{\max} \to \infty$ because the correlation functions tend to unity as q^{-3} or slower. However, it is not physically reasonable to extend the integral (57) to a value of q_{\max} higher than, say, $q_{\max} = 177$ MeV which corresponds to $E_0 + 3\Gamma$. The value of S_R does not change very much when q_{\max} is increased from 177 MeV to 286 MeV with the latter value corresponding to $E_0 + 9\Gamma$.

To get the ratio of the yields of ⁴Li to ⁴He one has to express the yields of ³He and of protons through the yields of nucleons. Keeping in mind the coalescence formula (1), Eq. (56) is written as

$$\frac{dN_{^4\mathrm{Li}}}{d^3P} = \frac{3}{8} S_R \mathcal{A}_3 \left(\frac{dN_N}{d^3p_N}\right)^4,\tag{58}$$

where the additional factor 1/2 takes into account that half of nucleons are protons. Consequently, the ratio of ⁴Li to ⁴He yields equals

$$\frac{\text{Yield}(^{4}\text{Li})}{\text{Yield}(^{4}\text{He})} = \frac{3 S_{R} \mathcal{A}_{3}}{8 \mathcal{A}_{4}^{\text{He}}},$$
(59)

and it is shown in Fig. 10 as a function of q_{max} for $\lambda_R = 1$ and four values of R_s . One sees that for $\lambda_R = 1$ and $q_{\text{max}} \approx 150$ MeV the ratio varies between 4.0 and 5.5.

VI. SUMMARY AND CONCLUSIONS

We propose to measure the yield of ⁴Li and compare it to that of ⁴He to falsify either the thermal or coalescence model which both properly describe yields of light nuclei produced in relativistic heavy-ion collisions at LHC. The nuclides ⁴Li and ⁴He have spins 2 and 0, respectively, while their masses are almost equal. Therefore, the ratio of their yields in the thermal model equals about 5 which reflects the different numbers of spin states of the two nuclides.

In the coalescence model the yield of a nucleus depends on its internal structure. Since ${}^{4}Li$ is weakly bound and loose while ${}^{4}He$ is well bound and compact the ratio of yields of ${}^{4}Li$ to ${}^{4}He$ is significantly smaller than 5 and it strongly increases when the source radius grows. Consequently, the ratio in the coalescence model depends, in contrast to that in the thermal model, on the collision centrality.

The nuclide ⁴Li is unstable and it decays into ³He and p. Therefore, the yield of ⁴Li is accessible through a measurement of the p-³He correlation function. We have computed the function taking into account the resonance interaction

responsible for the ⁴Li nuclide together with the s-wave scattering and Coulomb repulsion which significantly deform the resonance peak. Consequently, it is not evident how to infer the yield of the resonance from the correlation function. We propose to fit the experimentally obtained correlation function with the theoretical one where the resonance strength is a free parameter. Then, using Eq. (56) the yield of ⁴Li at a given momentum can be obtained once the yields of ³He and p are known at the appropriate momenta.

The $p-{}^{3}$ He correlation function carries the information encoded in a magnitude of the source radius whether 3 He is emitted directly from the source or it is formed afterwards due final state interactions. If the source radius is accurately inferred from the p-p correlation function and the $p-{}^{3}$ He correlation function is precisely measured, the information will be accessible. The measurement is challenging but not impossible.

Acknowledgments

We are grateful to Thomas Neff for a discussion on parity of nuclear states. This work was partially supported by the National Science Centre, Poland under grant 2018/29/B/ST2/00646.

- [1] C. Adler et al. [STAR Collaboration], Phys. Rev. Lett. 87, 262301 (2001).
- [2] H. Agakishiev et al. [STAR Collaboration], Nature 473, 353 (2011), Erratum: [Nature 475, 412 (2011)].
- [3] J. Adam et al. [ALICE Collaboration], Phys. Rev. C 93, 024917 (2016).
- [4] S. Acharya et al. [ALICE Collaboration], Phys. Rev. C 97, 024615 (2018).
- [5] S. Acharya et al. [ALICE Collaboration], Nucl. Phys. A 971, 1 (2018).
- [6] B. I. Abelev et al. [STAR Collaboration], Science 328, 58 (2010).
- [7] J. Adam et al. [ALICE Collaboration], Phys. Lett. B 754, 360 (2016).
- [8] S. T. Butler and C. A. Pearson, Phys. Rev. **129**, 836 (1963).
- [9] A. Schwarzschild and C. Zupancic, Phys. Rev. 129, 854 (1963).
- [10] K. J. Sun and L. W. Chen, Phys. Rev. C 93, 064909 (2016).
- [11] K. J. Sun and L. W. Chen, Phys. Rev. C 95, 044905 (2017).
- [12] L. Zhu, C. M. Ko and X. Yin, Phys. Rev. C 92, 064911 (2015).
- [13] L. Zhu, H. Zheng, C. Ming Ko and Y. Sun, Eur. Phys. J. A 54, 175 (2018).
- [14] R. q. Wang, J. Song, G. Li and F. l. Shao, Chin. Phys. C 43, 024101 (2019).
- [15] P. Braun-Munzinger, K. Redlich and J. Stachel, in *Quark gluon plasma 3*, edited by R.C. Hwa and X.N. Wang, World Scientific, Singapore, 2004, pp 491-599.
- [16] A. Andronic, P. Braun-Munzinger, J. Stachel and H. Stocker, Phys. Lett. B 697, 203 (2011).
- [17] J. Cleymans, S. Kabana, I. Kraus, H. Oeschler, K. Redlich and N. Sharma, Phys. Rev. C 84, 054916 (2011).
- [18] A. Andronic, P. Braun-Munzinger, K. Redlich and J. Stachel, Nature 561, 321 (2018).
- [19] X. Xu and R. Rapp, Eur. Phys. J. A 55, 68 (2019).
- [20] D. Oliinychenko, L. G. Pang, H. Elfner and V. Koch, Phys. Rev. C 99, 044907 (2019).
- [21] V. Vovchenko, K. Gallmeister, J. Schaffner-Bielich and C. Greiner, Phys. Lett. B 800, 135131 (2020).
- [22] S. Das Gupta and A. Mekjian, Phys. Rept. 72, 131-183 (1981).
- [23] St. Mrówczyński, Acta Phys. Polon. B 48, 707 (2017).
- [24] H. Sato and K. Yazaki, Phys. Lett. B 98, 153 (1981).
- [25] M. Gyulassy, K. Frankel and E. A. Remler, Nucl. Phys. A 402, 596 (1983).
- [26] St. Mrówczyński, J. Phys. G 13, 1089 (1987).
- [27] V.L. Lyuboshitz, Sov. J. Nucl. Phys. 48, 956 (1988) [Yad. Fiz. 48, 1501 (1988)].
- [28] St. Mrówczyński, Phys. Lett. B 277, 43 (1992).
- [29] S. Bazak and St. Mrówczyński, Mod. Phys. Lett. A 33, 1850142 (2018).
- [30] J. Cerny, C. Détraz and R. H. Pehl, Phys. Rev. Lett. 15, 300 (1965).
- [31] National Nuclear Data Center, Chart of Nuclides, http://www.nndc.bnl.gov.
- [32] D. R. Tilley, H. R. Weller and G. M. Hale, Nucl. Phys. A 541, 1 (1992).
- [33] J. Pochodzalla et al., Phys. Rev. C 35, 1695 (1987).
- [34] T. A. Armstrong et al., Phys. Rev. C 65, 014906 (2002).
- [35] B. S. Xi, Z. Q. Zhang, S. Zhang and Y. G. Ma, arXiv:1909.03157 [nucl-th].
- [36] St. Mrówczyński and P. Slon, arXiv:1904.08320 [nucl-th], Acta Phys. Pol. B in print.
- [37] S. Acharya et al. [ALICE Collaboration], Phys. Rev. C 99, 024001 (2019).
- [38] J. Adam et al. [ALICE Collaboration], Phys. Rev. C 92, no. 5, 054908 (2015).
- [39] R. Maj and St. Mrówczyński, Phys. Rev. C 80, 034907 (2009).
- [40] D. A. Brown and P. Danielewicz, Phys. Lett. B 398, 252 (1997).
- [41] C. Alt et al. [NA49 Collaboration], Phys. Lett. B 685, 41 (2010).
- [42] S. Acharya et al. [ALICE Collaboration], Phys. Lett. B 802, 135223 (2020).

- [43] J. C. Bergstrom, Nucl. Phys. A **327**, 458 (1979).
- [44] K. Aamodt et al. [ALICE Collaboration], Phys. Rev. D 84, 112004 (2011).
- [45] J. Adam et al. [ALICE Collaboration], Phys. Rev. C 93, 024905 (2016).
- [46] I. Angeli and K. P. Marinova, Atom. Data Nucl. Data Tabl. 99, 69 (2013).
- [47] S. E. Koonin, Phys. Lett. **70B**, 43 (1977).
- [48] R. Lednicky and V. L. Lyuboshits, Sov. J. Nucl. Phys. 35, 770 (1982) [Yad. Fiz. 35, 1316 (1981)].
- [49] T. V. Daniels, C. W. Arnold, J. M. Cesaratto, T. B. Clegg, A. H. Couture, H. J. Karwowski and T. Katabuchi, Phys. Rev. C 82, 034002 (2010).
- [50] J. Kirscher, Phys. Lett. B **721**, 335 (2013).
- [51] V. P. Levashev, Ukr. J. Phys. **52**, 436 (2007).
- [52] M. Gmitro, J. Kvasil, R. Lednicky and V. L. Lyuboshitz, Czech. J. Phys. B 36, 1281 (1986).
- [53] L.D. Landau and E.M. Lifshitz, *Quantum Mechanics* (Pergamon Press, Oxford, 1988).
- [54] R.G. Sachs, Nuclear Theory (Addison-Wesley Publishing Company, Cambridge, 1955).
- [55] L. Graczykowski, A. Kisiel and J. Schukraft, private communication.
- [56] R. Maj and St. Mrówczyński, Phys. Rev. C 71, 044905 (2005).
- [57] R. Maj and St. Mrówczyński, Phys. Rev. C 101, 014901 (2020).