Imaging of locally rough surfaces from intensity-only far-field or near-field data

Bo Zhang and Haiwen Zhang LSEC and Institute of Applied Mathematics, AMSS Chinese Academy of Sciences, Beijing 100190, China (emails: b.zhang@amt.ac.cn and zhanghaiwen@amss.ac.cn)

Abstract

This paper is concerned with a nonlinear imaging problem, which aims to reconstruct a locally perturbed, perfectly reflecting, infinite plane from intensity-only (or phaseless) far-field or near-field data. A recursive Newton iteration algorithm in frequencies is developed to reconstruct the locally rough surface from multi-frequency intensity-only far-field or near-field data, where the fast integral equation solver developed in [39] is used to solve the direct scattering problem in each iteration. For the case with far-field data, a main feature of our work is that the incident field is taken as a superposition of two plane waves with different directions rather than one plane wave, so the location and shape of the local perturbation of the infinite plane can be reconstructed simultaneously from intensity-only far-field data, where only the shape reconstruction was considered due to the translation invariance property of the phaseless far-field pattern corresponding to one plane wave as the incident field. Finally, numerical examples are carried out to demonstrate that our reconstruction algorithm is stable and accurate even for the case of multiple-scale profiles.

1 Introduction

We consider problems of scattering of time-harmonic electromagnetic waves by a locally perturbed infinite plane (which is called a locally rough surface). Such problems occurs in many applications such as radar, remote sensing, geophysics, medical imaging and nondestructive testing (see, e.g. [32, 36, 37]).

In this paper, we are restricted to the two-dimensional transverse electric (TE) case for a perfectly reflecting, locally rough surface by assuming that the local perturbation is invariant in the x_3 direction. Denote by $\Gamma := \{(x_1, x_2) : x_2 = h_{\Gamma}(x_1), x_1 \in \mathbb{R}\}$ the locally rough surface with a smooth surface profile function $h_{\Gamma} \in C^2(\mathbb{R})$ having a compact support in \mathbb{R} , and by D_+ the unbounded domain above Γ . Let $\mathbb{S}^1_{\pm} := \{x = (x_1, x_2) : |x| = 1, x_1 \ge 0\}$ be the upper and lower parts of the unit circle $\mathbb{S}^1 := \{x = (x_1, x_2) : |x| = 1\}$. Suppose a time-harmonic $(e^{-i\omega t}$ time dependence) plane wave

$$u^{i} = u^{i}(x; d, k) := \exp(ikd \cdot x)$$

is incident on the locally rough surface from the upper unbounded domain D_+ , where $d = (\sin \theta, -\cos \theta)^T \in \mathbb{S}^1_-$ is the incident direction with $\theta \in (-\pi/2, \pi/2)$ the angle of incidence, $k = \omega/c > 0$ is the wave number, ω and c are the wave frequency and speed in D_+ , respectively. Then the total field

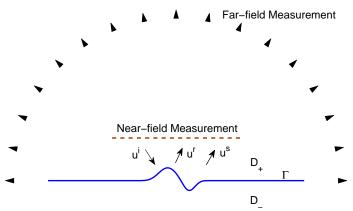


Figure 1: The scattering problem from a locally rough surface

u(x) is given as the sum of the incident wave $u^{i}(x)$, the reflected wave $u^{r}(x)$ and the unknown scattered wave $u^{s}(x)$. Here, u^{r} is the reflected wave with respect to the infinite plane $x_{2} = 0$ given by

$$u^{r} = u^{r}(x; d, k) := -\exp(ikd' \cdot x)$$

where $d' = (\sin \theta, \cos \theta) \in \mathbb{S}^1_+$ is the reflected direction. Furthermore, the scattered field u^s is required to satisfy the Helmholtz equation in D_+ , the boundary condition on Γ and the so-called Sommerfeld radiation condition at infinity, respectively:

$$\Delta u^s + k^2 u^s = 0 \quad \text{in } D_+ \tag{1.1}$$

$$u^s = f \quad \text{on} \ \Gamma \tag{1.2}$$

$$\lim_{r \to \infty} r^{\frac{1}{2}} \left(\frac{\partial u^s}{\partial r} - iku^s \right) = 0 \quad r = |x|$$
(1.3)

where $f = -(u^i + u^r)$ has a compact support on Γ . Here, $u^{near} := u^r + u^s$ is called the near field. In addition, (1.3) implies that u^s has the following asymptotic behavior (see [35, 39]):

$$u^{s}(x;d,k) = \frac{e^{ik|x|}}{\sqrt{|x|}} \left(u^{\infty}(\hat{x};d,k) + O\left(\frac{1}{|x|}\right) \right), \qquad |x| \to \infty,$$
(1.4)

uniformly for all observation directions $\hat{x} = x/|x| \in \mathbb{S}^1_+$, where u^{∞} is called the far-field pattern of the scattered field u^s . The geometry of the scattering problem is presented in Figure 1.

The existence and uniqueness of solutions to the scattering problem (1.1)-(1.3) has been studied by using the integral equation method in [35] and a variational method in [2]. Recently in [39], a novel integral equation formulation was proposed for this scattering problem, which leads to a fast numerical solution of the scattering problem including the case with a large wave number. It should be noted that, in the past years, the mathematical and computational aspects of the scattering problem (1.1)-(1.3) and other boundary conditions have been studied extensively by using the integral equation method and variational approaches for the case when the surface Γ is a non-local (or global) perturbation of the infinite plane $x_2 = 0$ (which is called the rough surface scattering in the engineering community) (see, e.g. [11, 12, 13, 14, 15, 32, 36, 37, 38]).

On the other hand, many reconstruction algorithms have been developed for the inverse problem of reconstructing locally rough surfaces from the scattered near-field or far-field data, corresponding to incident point sources or plane waves (see, e.g. [1, 2, 3, 17, 20, 29, 30]). For example, a Newton method was proposed in [29] to reconstruct a locally rough surface from the far-field pattern under the condition that the local perturbation is both star-like and *above* the infinite plane. An optimization method was introduced in [3] to recover a mild, locally rough surface from the scattered field measured on a straight line within one wavelength above the locally rough surface, under the assumption that the local perturbation is *above* the infinite plane. In [2], a continuation approach over the wave frequency was developed for reconstructing a general, locally rough surface from the scattered field measured on an upper half-circle enclosing the local perturbation, based on the choice of the descent vector field. A regularized Newton method was proposed in [39] to reconstruct a general, locally rough surface from multi-frequency far-field data, where the novel integral equation introduced in [39] is used to solve the forward scattering problem in each iteration. The reconstruction results obtained in [2, 39] are stable and accurate even for multi-scale surface profiles in view of using multiple frequency data and considering multiple scattering. We point out that many reconstruction algorithms have also been developed for reconstructing non-locally rough surfaces from the scattered near-field data (see, e.g. [4, 5, 9, 10, 16, 21, 22, 31]).

In practical applications, it is much harder to obtain data with accurate phase information compared with just measuring the intensity (or the modulus) of the data, and therefore it is often desirable to reconstruct the scattering surface profile from the phaseless near-field or far-field data. However, not many results are available for such problems both mathematically and numerically. Kress and Rundell first studied such inverse problems in [28] and proved that for the sound-soft bounded obstacle case with one incidence plane wave, the modulus of the far-field pattern is invariant under translations of the obstacle, and therefore it is impossible to reconstruct the location of the obstacle from the phaseless far-field data for one incident plane wave. It was further proved in [28] that this ambiguity cannot be remedied by using the phaseless far-field pattern for finitely many incident plane waves with different wave numbers or different incident directions. Regularized Newton and Landweber iteration methods have also been discussed in [28] for recovering the shape of the obstacle from the phaseless far-field data. In [25, 26], a nonlinear integral equation method was proposed to reconstruct the shape of the obstacle from the phaseless far-field data. Further, in [26] after the shape of the obstacle is reconstructed from the phaseless far-field data, an algorithm is proposed for the localization of the obstacle by utilizing the translation invariance property together with several full far-field measurements at the backscattering direction. In [27], a nonlinear integral equation method was developed to reconstruct the real-valued surface impedance function from the phaseless far-field data provided that the bounded obstacle is known in advance. Recently, a continuation algorithm was proposed in [6] to reconstruct the shape of a perfectly reflecting periodic surface from the phaseless near-field data, in [7] to deal with the phaseless measurements for an inverse source problem, and in [8] to recover the shape of multi-scale sound-soft large rough surfaces from phaseless measurements of the scattered field generated by tapered waves with multiple frequencies. Recently, for inverse acoustic scattering with bounded obstacles it was proved in [40] that the translation invariance property of the phaseless far-field pattern can be broken by using superpositions of two plane waves as the incident fields in conjunction with all wave numbers in a finite interval. Further, a recursive Newton-type iteration algorithm in frequencies was developed in [40] to numerically reconstruct both the location and the shape of the obstacle simultaneously from multi-frequency phaseless far-field data.

The purpose of this paper is to develop an efficient imaging algorithm to reconstruct the locally rough surface Γ from phaseless data associated with incident plane waves. Two types of phaseless data will be considered: the phaseless far-field data and the phaseless near-field data (see Figure 1). Similarly as in the bounded obstacle case, the phaseless far-field pattern, $|u^{\infty}(\hat{x}; d, k)|$, is also invariant

under translations of the local perturbation along the x_1 direction for one incident plane wave, that is, $|u_{\ell}^{\infty}(\hat{x};d,k)| = |u^{\infty}(\hat{x};d,k)|, \hat{x} \in \mathbb{S}^{1}_{+}$ for all $\ell \in \mathbb{R}$, where $u_{\ell}^{\infty}(\hat{x};d,k)$ is the far-field pattern of the scattering solution with respect to the shifted surface $\Gamma^{\ell} := \{(x_1 + \ell, h_{\Gamma}(x_1)) : x_1 \in \mathbb{R}\}$ of Γ along the x_1 direction (see Theorem 3.1 below). Thus, it is impossible to recover the location of the locally rough surface Γ from phaseless far-field data corresponding to one incident plane wave. To overcome this difficulty, motivated by [40], we will use the following superposition of two plane waves rather than one plane wave as the incident field:

$$u^{i} = u^{i}(x; d_{1}, d_{2}, k) := \exp(ikd_{1} \cdot x) + \exp(ikd_{2} \cdot x)$$
(1.5)

where, for $l = 1, 2, \theta_l \in (-\pi/2, \pi/2)$ is the incidence angle and $d_l = (\sin \theta_l, -\cos \theta_l)^T \in \mathbb{S}^1_-$ is the incident direction. Then the reflected wave with respect to the infinite plane $x_2 = 0$ will be given by

$$u^{r} = u^{r}(x; d_{1}, d_{2}, k) := -\exp(ikd'_{1} \cdot x) - \exp(ikd'_{2} \cdot x)$$

where, for $l = 1, 2, d'_l = (\sin \theta_l, \cos \theta_l) \in \mathbb{S}^1_+$ is the reflected direction, and the scattered field u^s will have the asymptotic behavior

$$u^{s}(x;d_{1},d_{2},k) = \frac{e^{ik|x|}}{\sqrt{|x|}} \left(u^{\infty}(\hat{x};d_{1},d_{2},k) + O\left(\frac{1}{|x|}\right) \right), \qquad |x| \to \infty,$$
(1.6)

uniformly for all observation directions $\hat{x} = x/|x| \in \mathbb{S}^1_+$.

.

We will prove that, if the incident field is taken as $u^i = u^i(x; d_1, d_2, k)$ with $d_1 \neq d_2$ and all wave numbers k in a finite interval, then the translation invariance property of the phaseless far-field pattern does not hold for non-trivial locally rough surfaces (that is, $h_{\Gamma} \neq 0$) (see Theorem 3.2 below). Thus, both the location and the shape of the local perturbation of the surface Γ can be reconstructed from the phaseless far-field data, corresponding to such incident fields with multiple wave numbers (see the numerical experiments in Section 5). Furthermore, a recursive Newton iteration algorithm in frequencies is developed to reconstruct both the location and the shape of the surface Γ simultaneously from multi-frequency phaseless far-field data. A similar Newton iteration algorithm is also developed for reconstructing the location and shape of the surface Γ from multi-frequency phaseless near-field data. In our reconstruction algorithms the fast integral equation solver developed in [39] is used to solve the forward scattering problem in each iteration.

This paper is organized as follows. Section 2 gives a brief introduction to the integral equation formulation of the forward problem proposed in [39], and the inverse scattering problem is studied in Section 3 with phaseless far-field and near-field data. In Section 4, a recursive Newton-type iteration algorithm in frequencies is proposed to solve the inverse problems. Numerical examples are carried out in Section 5 to illustrate the effectiveness of our inversion algorithm. Concluding remarks are presented in Section 6.

2 The integral equation formulation for the scattering problem

In this section we give a brief introduction to the integral equation formulation proposed in [39] for the scattering problem (1.1)-(1.3) which leads to a fast numerical solution of the problem and will be used in our inversion algorithm. To this end, we need the following notations.

Let $B_R := \{x = (x_1, x_2) \mid |x| < R\}$ be a circle with R > 0 large enough so that the local perturbation $\{(x_1, h_{\Gamma}(x_1)) \mid x_1 \in \text{supp}(h_{\Gamma})\} \subset B_R$. Then $\Gamma_R := \Gamma \cap B_R$ represents the part of Γ containing the local

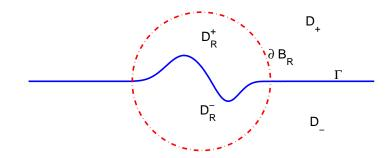


Figure 2: Problem geometry

perturbation of the infinite plane. Denote by $x_A := (-R, 0), x_B := (R, 0)$ the endpoints of Γ_R . Write $\mathbb{R}^2_{\pm} := \{(x_1, x_2) \in \mathbb{R}^2 \mid x_2 \ge 0\}, D_R^{\pm} := B_R \cap D_{\pm} \text{ and } \partial B_R^{\pm} := \partial B_R \cap D_{\pm}, \text{ where } D_- := \{(x_1, x_2) \mid x_2 < h_{\Gamma}(x_1), x_1 \in \mathbb{R}\}$. See Figure 2 for the problem geometry.

For $\varphi \in C(\partial D_R^-)$, define $S_k, S_k^{re}, K_k, K_k^{re}$ to be the boundary integral operators of the following form:

$$(S_{k}\varphi)(x) := \int_{\partial D_{R}^{-}} \Phi_{k}(x, y)\varphi(y)ds(y), \quad x \in \partial D_{R}^{-}$$

$$(S_{k}^{re}\varphi)(x) := \begin{cases} \int_{\partial D_{R}^{-}} \Phi_{k}(x, y)\varphi(y)ds(y), \quad x \in \Gamma_{R} \\ \int_{\partial D_{R}^{-}} \Phi_{k}(x^{re}, y)\varphi(y)ds(y), \quad x \in \partial B_{R}^{-} \cup \{x_{A}, x_{B}\} \end{cases}$$

$$(K_{k}\varphi)(x) := \int_{\partial D_{R}^{-}} \frac{\partial \Phi_{k}(x, y)}{\partial \nu(y)}\varphi(y)ds(y), \quad x \in \partial D_{R}^{-}$$

$$(K_{k}^{re}\varphi)(x) := \begin{cases} \int_{\partial D_{R}^{-}} \frac{\partial \Phi_{k}(x, y)}{\partial \nu(y)}\varphi(y)ds(y), \quad x \in \Gamma_{R} \\ \int_{\partial D_{R}^{-}} \frac{\partial \Phi_{k}(x^{re}, y)}{\partial \nu(y)}\varphi(y)ds(y), \quad x \in \partial B_{R}^{-} \cup \{x_{A}, x_{B}\} \end{cases}$$

where $x^{re} = (x_1, -x_2)$ is the reflection of $x = (x_1, x_2)$ about the x_1 -axis, $\Phi_k(x, y)$ is the fundamental solution of the Helmholtz equation $\Delta w + k^2 w = 0$ with the wavenumber k, and v is the unit outward normal on ∂D_R^- .

It was proved in [39] that the scattering solution u^s of the scattering problem (1.1)-(1.3) is given as follows

$$u^{s}(x) = \int_{\partial D_{R}^{-}} \left[\frac{\partial \Phi_{k}(x, y)}{\partial v(y)} - i\eta \Phi_{k}(x, y) \right] \varphi(y) ds(y), \quad x \in \partial D_{R}^{-},$$
(2.1)

with $\eta \neq 0$ a real coupling parameter, if and only if $\varphi \in C(\partial D_R^-)$ is the solution of the integral equation $P\varphi(x) = g(x)$. Here,

$$P\varphi := \begin{cases} \varphi + (K_k\varphi - i\eta S_k\varphi) + (K_k^{re}\varphi - i\eta S_k^{re}\varphi), & x \in \Gamma_R \\ \frac{1}{2}\varphi + (K_k\varphi - i\eta S_k\varphi) + (K_k^{re}\varphi - i\eta S_k^{re}\varphi), & x \in \partial B_R^- \cup \{x_A, x_B\} \end{cases}$$
(2.2)

and

$$g(x) := \begin{cases} -2(u^{i}(x) + u^{r}(x)), & x \in \Gamma_{R} \\ 0, & x \in \partial B_{R}^{-} \cup \{x_{A}, x_{B}\} \end{cases}$$
(2.3)

In [39, theorem 2.4], it was shown that the integral equation $P\varphi = g$ is uniquely solvable in $C(\partial D_R^-)$, which is solved numerically by using the Nyström method with a graded mesh introduced in [18, Section 3.5] (see [39] for details).

Remark 2.1. By (2.1) and the asymptotic behavior of the fundamental solution Φ_k , it follows that the far-field pattern of the scattered field u^s is given by

$$u^{\infty}(\hat{x}; d_1, d_2, k) = \frac{e^{-i\pi/4}}{\sqrt{8\pi k}} \int_{\partial D_R^-} [kv(y) \cdot \hat{x} + \eta] e^{-ik\hat{x} \cdot y} \varphi(y) ds(y), \qquad \hat{x} \in \mathbb{S}^1_+,$$
(2.4)

which is an analytic function on the unit circle \mathbb{S}^1_+ , where φ is the solution of the integral equation $P\varphi = g$.

3 The inverse problems

In this paper we consider two types of scattered field measurement data without phase information: the phaseless far-field data and the phaseless near-field data (see Figure 1). The far-field pattern u^{∞} is already defined in (1.4), while the near-field u^{near} is defined as $u^{near}(x; d, k) = u^r(x; d, k) + u^s(x; d, k)$, $x \in \Gamma_{H,L}$ for positive constants H and L, where $\Gamma_{H,L} := \{(x_1, H), x_1 \in [-L, L]\}$ is the measurement straight line segment above the surface Γ .

We first study properties of the phaseless far-field pattern and the phaseless near-field under translations of the locally rough surface. To this end, for $\ell \in \mathbb{R}$ define $\Gamma^{\ell} := \{(x_1 + \ell, h_{\Gamma}(x_1)) : x_1 \in \mathbb{R}\}$ to be the shifted surface of Γ along the x_1 direction. Then we have the following theorem.

Theorem 3.1. Given the wavenumber k > 0, let the incident wave be given by $u^i = u^i(x; d, k)$ with the incident direction $d = (\sin \theta, -\cos \theta)$ and the incident angle $\theta \in (-\pi/2, \pi/2)$ and let $u^s(x; d, k), u^s_{\ell}(x; d, k)$ be the scattering solutions of the scattering problem (1.1) - (1.3), corresponding to the locally rough surface Γ and the shifted one Γ^{ℓ} , respectively. Assume that $u^{\infty}(\hat{x}; d, k), u^{\infty}_{\ell}(\hat{x}; d, k)$ $(u^{near}(x; d, k), u^{near}_{\ell}(x; d, k))$ are the far-field pattern (the near-field) of the scattering solutions u^s, u^s_{ℓ} , respectively. Then we have $u^s_{\ell}(x^{\ell}; d, k) = e^{ik\ell \sin \theta} u^s(x; d, k), u^{near}_{\ell}(x^{\ell}; d, k) = e^{ik\ell \sin \theta} u^{near}(x; d, k), x \in D_+$ and $u^{\infty}_{\ell}(\hat{x}; d, k) = e^{ik\ell(\sin \theta - \hat{x}_1)} u^{\infty}(\hat{x}; d, k), \hat{x} \in \mathbb{S}^1_+$ where $x^{\ell} := x + (\ell, 0)^T$ for $x \in \mathbb{R}^2$ and \hat{x}_1 is the first component of \hat{x} .

Proof. Assume that D_+^{ℓ} is the unbounded domain above Γ^{ℓ} . Let $v(x) := e^{ik\ell \sin \theta} u^s(x^{-\ell}; d, k)$ for $x \in D_+^{\ell}$. Then it is easily seen that v is well defined in D_+^{ℓ} . Thus, by the properties of the scattered field u^s it follows that v satisfies the Helmholtz equation (1.1) in D_+^{ℓ} and the Sommerfeld radiation condition (1.3). Further, it can be seen that

$$u^{i}(x, d, k) = e^{ik\ell\sin\theta} u^{i}(x^{-\ell}, d, k), \quad u^{r}(x, d, k) = e^{ik\ell\sin\theta} u^{r}(x^{-\ell}, d, k)$$

Then from the boundary condition (1.2) on u^s , we have that $u^i(x, d, k) + u^r(x, d, k) + v(x) = 0$ for $x \in \Gamma^{\ell}$. Now, the uniqueness result of the scattering problem (1.1)-(1.3) implies that $v(x) = u^s_{\ell}(x; d, k)$ for $x \in D^{\ell}_+$. Therefore, we obtain that $u^s_{\ell}(x^{\ell}; d, k) = e^{ik\ell \sin \theta} u^s(x; d, k)$, $u^{near}_{\ell}(x^{\ell}; d, k) = e^{ik\ell \sin \theta} u^{near}(x; d, k)$ for $x \in D_+$. Finally, from the asymptotic behavior (1.4) of the scattered field and the fact that for $a \in \mathbb{R}^2$,

$$|x-a| - |x| = -a \cdot \hat{x} + O\left(\frac{1}{|x|}\right), \quad |x| \to \infty$$

uniformly for all directions $\hat{x} = x/|x| \in \mathbb{S}^1$, it is derived that $u_{\ell}^{\infty}(\hat{x}; d, k) = e^{ik\ell(\sin\theta - \hat{x}_1)}u^{\infty}(\hat{x}; d, k)$ for $\hat{x} \in \mathbb{S}^1_+$. The proof is thus completed.

Theorem 3.1 indicates that the modulus of the far field pattern (or the phaseless far-field pattern) for one incident plane wave is invariant under translations along the x_1 direction of the boundary, that is, $|u_{\ell}^{\infty}(\hat{x}; d, k)| = |u^{\infty}(\hat{x}; d, k)|$, $\hat{x} \in \mathbb{S}^1_+$ for all $\ell \in \mathbb{R}$. This means that the location of the local perturbation on the boundary Γ can not be determined from the phaseless far-field pattern for one incident plane wave, as shown in Example 3. In the next theorem we prove that, if the locally rough surface is non-trivial (that is, $x_2 \neq 0$) then the translation invariance property of the phaseless far-field pattern only holds for a countably infinite number of real numbers ℓ in the case when the incident field is taken as a superposition of two plane waves with different directions, that is, $u^i = u^i(x; d_1, d_2, k)$ with $d_1 \neq d_2$.

Theorem 3.2. Let the incident wave be given by $u^i = u^i(x; d_1, d_2, k)$ with $d_j = (\sin \theta_j, -\cos \theta_j)$, $\theta_j \in (-\pi/2, \pi/2)$, j = 1, 2 and $\theta_1 \neq \theta_2$. Assume that $u^s(x; d_1, d_2, k)$, $u_l^s(x; d_1, d_2, k)$ are the scattering solutions of the problem (1.1) – (1.3), corresponding to the locally rough surface Γ and the shifted one Γ^ℓ , respectively, with $u^{\infty}(\hat{x}; d_1, d_2, k)$, $u_\ell^{\infty}(\hat{x}; d_1, d_2, k)$ the corresponding far-field patterns. Assume further that the locally rough surface Γ is non-trivial (that is, $x_2 \neq 0$ or $h_{\Gamma} \neq 0$). Then we have

$$|u^{\infty}(\hat{x}; d_1, d_2, k)| = |u^{\infty}_{\ell}(\hat{x}; d_1, d_2, k)|, \quad \hat{x} \in \mathbb{S}^1_+$$
(3.1)

for all $\ell = \ell_n := 2\pi n/[k(\sin \theta_1 - \sin \theta_2)]$ with any $n \in \mathbb{Z}$. Further, except for ℓ_n , there may exist at most one real constant τ with $0 < \tau < 2\pi$ such that (3.1) holds for $\ell = \ell_{n\tau} := (2\pi n + \tau)/[k(\sin \theta_1 - \sin \theta_2)]$ with any $n \in \mathbb{Z}$.

Proof. Let $v_j(\hat{x}) := u^{\infty}(\hat{x}; d_j, k)$, where $u^{\infty}(\hat{x}; d_j, k)$ is the far-field pattern of the solution $u^s(x; d_j, k)$ to the scattering problem (1.1)-(1.3), corresponding to the incident field $u^i = u^i(x; d_j, k)$, j = 1, 2. From the linearity of the scattering problem and the definition of $u^i(x; d_1, d_2, k)$, we have that $u^{\infty}(\hat{x}; d_1, d_2, k) = v_1(\hat{x}) + v_2(\hat{x})$. Further, by Theorem 3.1 it follows that

$$u_{\ell}^{\infty}(\hat{x}; d_1, d_2, k) = e^{ik\ell(\sin\theta_1 - \hat{x}_1)} v_1(\hat{x}) + e^{ik\ell(\sin\theta_2 - \hat{x}_1)} v_2(\hat{x}).$$

Then (3.1) becomes

$$|v_1(\hat{x}) + v_2(\hat{x})| = |e^{ik\ell(\sin\theta_1 - \hat{x}_1)}v_1(\hat{x}) + e^{ik\ell(\sin\theta_2 - \hat{x}_1)}v_2(\hat{x})|, \quad \hat{x} \in \mathbb{S}^1_+$$

for $\ell \in \mathbb{R}$. By a direct calculation, the above equation is reduced to

$$\operatorname{Re}\left(v_{1}(\hat{x})\overline{v_{2}(\hat{x})}\right) = \operatorname{Re}\left(e^{ik\ell(\sin\theta_{1} - \sin\theta_{2})}v_{1}(\hat{x})\overline{v_{2}(\hat{x})}\right), \quad \hat{x} \in \mathbb{S}^{1}_{+}$$
(3.2)

for $\ell \in \mathbb{R}$.

We can claim that $v_1(\hat{x})\overline{v_2(\hat{x})} \neq 0$, $\hat{x} \in \mathbb{S}^1_+$. In fact, if this is not true, then we have

$$v_1(\hat{x})\overline{v_2(\hat{x})} = 0, \quad \hat{x} \in \mathbb{S}^1_+$$
 (3.3)

We now distinguish between the following two cases.

Case 1. $v_1 \equiv 0$ on \mathbb{S}^1_+ . Since $v_1(\hat{x})$ is the far-field pattern of $u^s(x; d_1, k)$, then, by [23, Lemma 3.2] we have that $u^s(x; d_1, k) \equiv 0$ in D_+ . Further, from the boundary condition (1.2) for $u^s(x; d_1, k)$ it follows that $u^i(x; d_1, k) + u^r(x; d_1, k) \equiv 0$ on Γ . This implies that $\exp(2ikh_{\Gamma}(x_1)\cos\theta_1) \equiv 1$ for all $x_1 \in \mathbb{R}$. Thus, $kh_{\Gamma}(x_1)\cos\theta_1 \equiv n\pi$ for all $x_1 \in \mathbb{R}$, where $n = 0, \pm 1, \pm 2, \cdots$, so $h_{\Gamma} \equiv 0$. This is a contradiction.

Case 2. There exists an $\hat{x}_0 \in \mathbb{S}^1_+$ such that $v_1(\hat{x}_0) \neq 0$. Then we have $v_1 \neq 0$ in a neighborhood of x_0 , which, together with (3.3), implies that $v_2 = 0$ in a neighborhood of x_0 . Since v_2 is an analytic function on \mathbb{S}^1_+ (see Remark 2.1), we have $v_2 \equiv 0$ on \mathbb{S}^1_+ . Arguing similarly as in Case 1 gives that $h_{\Gamma} \equiv 0$, contradicting to the assumption of the theorem.

Now, by (3.2) it is easy to see that (3.2) or equivalently (3.1) holds if ℓ satisfies the condition

$$k\ell(\sin\theta_1 - \sin\theta_2) = 2\pi n, \qquad n \in \mathbb{Z},\tag{3.4}$$

or if $\ell = 2\pi n/[k(\sin \theta_1 - \sin \theta_2)]$ with any $n \in \mathbb{Z}$. Further, assume that $v_1(\hat{x}_0)\overline{v_2(\hat{x}_0)} \neq 0$ for some $\hat{x}_0 \in \mathbb{S}^1_+$ and write $v_1(\hat{x}_0)\overline{v_2(\hat{x}_0)} = |v_1(\hat{x}_0)\overline{v_2(\hat{x}_0)}| \exp(i\theta(\hat{x}_0))$ with $0 < \theta(\hat{x}_0) < \pi$. Then (3.2) is reduced to the equation

$$\cos[k\ell(\sin\theta_1 - \sin\theta_2) + \theta(\hat{x}_0)] - \cos[\theta(\hat{x}_0)] = 0.$$
(3.5)

By (3.5) we know that, except for the above ℓ satisfying the condition (3.4), (3.2) or equivalently (3.1) also holds for ℓ satisfying the condition

$$k\ell(\sin\theta_1 - \sin\theta_2) = 2\pi n - 2\theta(\hat{x}_0), \qquad n \in \mathbb{Z},$$
(3.6)

or equivalently for

$$\ell = \frac{2\pi n - 2\theta(\hat{x}_0)}{k(\sin\theta_1 - \sin\theta_2)}, \quad n \in \mathbb{Z}.$$
(3.7)

Thus, except for $\ell = \ell_n$, there may exist at most one real number τ with $0 < \tau < 2\pi$ such that (3.2) or equivalently (3.1) holds for $\ell = (2\pi n + \tau)/[k(\sin \theta_1 - \sin \theta_2)]$ with any $n \in \mathbb{Z}$. In fact, by (3.7) we have $\tau = 2\pi - 2\theta(\hat{x}_0)$. The proof is thus complete.

Theorem 3.2 indicates that the translation invariance property of the phaseless far-field pattern can be broken for non-trivial locally rough surfaces if the incident field is taken as $u^i = u^i(x; d_1, d_2, k)$ with $d_1 \neq d_2$ and all wave numbers $k \in [k_1, k_N]$ for some wave numbers $k_N > k_1 > 0$. Then it is expected that both the location and the shape of the local perturbation part of the boundary Γ can be reconstructed simultaneously from the phaseless far-field data, corresponding to such incident fields with multiple wave numbers, as demonstrated in the numerical experiments.

On the other hand, from Theorem 3.1 and Figure 9 it is expected that the translation invariance property of the phaseless near-field data measured on the line segment $\Gamma_{H,L}$ does not hold even for one incident plane wave though we can not prove this rigorously. Thus, both the location and the shape of the local perturbation part of the boundary Γ can also be reconstructed from the phaseless near-field data, corresponding to one incident plane wave (see the numerical examples).

Based on the above discussions, we consider the following two inverse problems.

Inverse problem (IP1): Given the incident fields $u^i = u^i(x; d_1, d_2, k)$ with multiple wave numbers $k = k_1, \dots, k_N$, where $d_1, d_2 \in \mathbb{S}^1_-$ and $d_1 \neq d_2$, to reconstruct the locally rough surface Γ from the corresponding intensity-only far-field data $|u^{\infty}(\hat{x}; d_1, d_2, k)|^2$, $\hat{x} \in \mathbb{S}^1_+$, $k = k_1, \dots, k_N$.

Inverse problem (IP2): Given the wave number k > 0 and the incident field $u^i = u^i(x; d, k)$ with $d \in \mathbb{S}^1_+$, to reconstruct the locally rough surface Γ from the corresponding intensity-only near-field data $|u^{near}(x; d, k)|^2$, $x \in \Gamma_{H,L}$.

In the next section we develop a recursive Newton-type iteration algorithm in frequencies for solving the inverse problems (IP1) and (IP2). To this end, given the incident wave $u^i = u^i(x; d_1, d_2, k)$ with $d_1, d_2 \in \mathbb{S}^1_-$ and $d_1 \neq d_2$, define the far-field operator $\mathcal{F}_{(d_1, d_2, k)}$ mapping the function h_{Γ} which describes the locally rough surface Γ to the intensity of the corresponding far-field pattern, $|u^{\infty}(\hat{x}; d_1, d_2, k)|^2$ in $L^2(\mathbb{S}^1_+)$ of the scattered wave $u^s(x; d_1, d_2, k)$ of the scattering problem (1.1)-(1.3), that is,

$$(\mathcal{F}_{(d_1,d_2,k)}[h_{\Gamma}])(\hat{x}) = |u^{\infty}(\hat{x};d_1,d_2,k)|^2, \quad \hat{x} \in \mathbb{S}^1_+$$
(3.8)

Similarly, given the incident wave $u^i = u^i(x; d, k)$ with $d \in \mathbb{S}^1_-$, define the near-field operator $\mathcal{N}_{(d,k)}$ mapping the function h_{Γ} to the intensity of the corresponding near-field, $|u^{near}(x; d, k)|^2$ in $L^2(\Gamma_{H,L})$, of the scattering problem (1.1)-(1.3), that is,

$$(\mathcal{N}_{(d,k)}[h_{\Gamma}])(x) = |u^{near}(x;d,k)|^2, \quad x \in \Gamma_{H,L}$$
(3.9)

Our Newton-type iterative algorithm consists in solving the nonlinear and ill-posed equation (3.8) or (3.9) for the unknown h_{Γ} . To this end, we need to investigate the Frechet differentiability of $\mathcal{F}_{(d_1,d_2,k)}$ and $\mathcal{N}_{(d,k)}$ at h_{Γ} . Now, let $\Delta h \in C^2_{0,R}(\mathbb{R}) := \{h \in C^2(\mathbb{R}) : \operatorname{supp}(h) \subset (-R, R)\}$ be a small perturbation and let $\Gamma_{\Delta h} := \{(x_1, h_{\Gamma}(x) + \Delta h(x)) : x_1 \in \mathbb{R}\}$ denote the corresponding boundary for $h_{\Gamma}(x) + \Delta h(x)$. Then $\mathcal{F}_{(d_1,d_2,k)}$ is said to be Frechet differentiable at h_{Γ} if there exists a linear bounded operator $\mathcal{F}'_{(d_1,d_2,k)} : C^2_{0,R}(\mathbb{R}) \to L^2(\mathbb{S}^1_+)$ such that

$$\left\|\mathcal{F}_{(d_1,d_2,k)}[h_{\Gamma}+\triangle h]-\mathcal{F}_{(d_1,d_2,k)}[h_{\Gamma}]-\mathcal{F}_{(d_1,d_2,k)}'[h_{\Gamma};\triangle h]\right\|_{L^2(\mathbb{S}^1_+)}=o\left(\|\triangle h\|_{C^2(\mathbb{R})}\right)$$

The Frechet differentiable at h_{Γ} of $\mathcal{N}_{(d,k)}$ is defined similarly. We have the following theorem.

Theorem 3.3. (i) Given the incident wave $u^i = u^i(x; d_1, d_2, k)$ with $d_1, d_2 \in \mathbb{S}_-^1$ and $d_1 \neq d_2$, let $u(x) = u^i(x) + u^r(x) + u^s(x)$, where u^s solves the scattering problem (1.1) - (1.3) with the boundary data $f = -(u^i + u^r)$. If $h_{\Gamma} \in C^2(\mathbb{R})$, then $\mathcal{F}_{(d_1,d_2,k)}$ is Frechet differentiable at h_{Γ} with the derivative given by $\mathcal{F}'_{(d_1,d_2,k)}[h_{\Gamma}; \Delta h] = 2\operatorname{Re}\left[\overline{u^{\infty}(u')^{\infty}}\right]$ for $\Delta h \in C^2_{0,R}(\mathbb{R})$. Here, $(u')^{\infty}$ is the far-field pattern of u' which solves the scattering problem (1.1) - (1.3) with the boundary data $f = -(\Delta h \cdot v_2)\partial u/\partial v$, where v_2 is the second component of the unit normal v on Γ directed into the infinite domain D_+ .

(ii) Given the incident wave $u^i = u^i(x; d, k)$ with $d \in \mathbb{S}^1_-$, let u and u^{near} be the total and near-field, respectively, corresponding to the scattering problem (1.1) – (1.3). If $h_{\Gamma} \in C^2(\mathbb{R})$, then $\mathcal{N}_{(d,k)}$ is Frechet differentiable at h_{Γ} with the derivative given by $\mathcal{N}'_{(d,k)}[h_{\Gamma}; \Delta h] = 2\operatorname{Re}\left[\overline{u^{near}}u'\right]$ for $\Delta h \in C^2_{0,R}(\mathbb{R})$, where u' is the solution of the problem ((1.1) – (1.3) with the boundary data $f = -(\Delta h \cdot v_2)\partial u/\partial v$.

Proof. The proof is similar to that of Theorems 2.1 and 2.2 in [6] for inverse diffraction grating problems with appropriate modifications.

4 **Reconstruction algorithm**

In this section, we describe the Newton-type iteration algorithm for the inverse problem (IP1). For the inverse problem (IP2), the approach is similar, so we omit it.

Let $d_{1l}, d_{2l} \in \mathbb{S}^1_{-}, l = 1, 2, ..., n_d$, be the incident directions and let k > 0 be the fixed wave number. Assume that h^{app} is an approximation to the function h_{Γ} . We replace (3.8) by the linearized equations:

$$(\mathcal{F}_{(d_{1l},d_{2l},k)}[h^{app}])(\hat{x}) + (\mathcal{F}'_{(d_{1l},d_{2l},k)}[h^{app}; \Delta h])(\hat{x}) \approx |u^{\infty}(\hat{x}; d_{1l}, d_{2l}, k)|^2, \quad l = 1, 2, \dots, n_d,$$
(4.1)

where Δh is the update function to be determined. Our Newton iterative algorithm consists in iterating the equations (4.1) by using the Levenberg-Marquardt algorithm (see, e.g. [24]).

In the numerical examples, the noisy phaseless far-field pattern $|u_{\delta}^{\infty}(\hat{x}_j; d_{1l}, d_{2l}, k)|, j = 1, 2, ..., n_f, l = 1, 2, ..., n_d$, are considered as the measurement data which satisfies

$$\left\| \left| u_{\delta}^{\infty}(\cdot; d_{1l}, d_{2l}, k) \right|^{2} - \left| u^{\infty}(\cdot; d_{1l}, d_{2l}, k) \right|^{2} \right\|_{L^{2}(\mathbb{S}^{1}_{+})} \leq \delta \left\| \left| u^{\infty}(\cdot; d_{1l}, d_{2l}, k) \right|^{2} \right\|_{L^{2}(\mathbb{S}^{1}_{+})}, \quad l = 1, 2, \dots, n_{d},$$

where $\delta > 0$ is called the noise ratio and the observation directions \hat{x}_j , $j = 1, 2, ..., n_f$, are the equidistant points on \mathbb{S}^1_+ . In practical computation, h^{app} has to be taken from a finite-dimensional subspace R_M . Here, $R_M = \text{span}\{\phi_{1,M}, \phi_{2,M}, \cdots, \phi_{M,M}\}$ is a subspace of $C^2_{0,R}(\mathbb{R})$, where $\phi_{j,M}$, j = 1, 2, ..., M, are spline basis functions with support in (-R, R) (see Remark 4.1). Then, by the strategy in [24], we seek an updated function $\Delta h = \sum_{i=1}^M \Delta a_i \phi_{i,M}$ in R_M so as to solve the minimization problem:

$$\min_{\Delta a_{i}} \left\{ \sum_{l=1}^{n_{d}} \sum_{j=1}^{n_{f}} \left| (\mathcal{F}_{(d_{1l}, d_{2l}, k)}[h^{app}])(\hat{x}_{j}) + (\mathcal{F}_{(d_{1l}, d_{2l}, k)}'[h^{app}; \Delta h])(\hat{x}_{j}) - |u_{\delta}^{\infty}(\hat{x}_{j}; d_{1l}, d_{2l}, k)|^{2} \right|^{2} + \beta \sum_{i=1}^{M} |\Delta a_{i}|^{2} \right\}$$
(4.2)

where $\beta > 0$ is chosen such that

$$\left[\sum_{l=1}^{n_d}\sum_{j=1}^{n_f} \left| (\mathcal{F}_{(d_{1l},d_{2l},k)}[h^{app}])(\hat{x}_j) + (\mathcal{F}'_{(d_{1l},d_{2l},k)}[h^{app};\Delta h])(\hat{x}_j) - |u_{\delta}^{\infty}(\hat{x}_j;d_{1l},d_{2l},k)|^2 \right|^2 \right]^{\frac{1}{2}} = \rho \left[\sum_{l=1}^{n_d}\sum_{j=1}^{n_f} \left| (\mathcal{F}_{(d_{1l},d_{2l},k)}[h^{app}])(\hat{x}_j) - |u_{\delta}^{\infty}(\hat{x}_j;d_{1l},d_{2l},k)|^2 \right|^2 \right]^{\frac{1}{2}}$$
(4.3)

for a given constant $\rho \in (0, 1)$. Then the approximation function h^{app} is updated by $h^{app} + \Delta h$. Further, define the error function

$$Err_{k} := \frac{1}{n_{d}} \sum_{l=1}^{n_{d}} \frac{\left[\sum_{j=1}^{n_{f}} \left| (\mathcal{F}_{(d_{1l}, d_{2l}, k)}[h^{app}])(\hat{x}_{j}) - |u_{\delta}^{\infty}(\hat{x}_{j}; d_{1l}, d_{2l}, k)|^{2} \right|^{2} \right]^{1/2}}{\left[\sum_{j=1}^{n_{f}} |u_{\delta}^{\infty}(\hat{x}_{j}; d_{1l}, d_{2l}, k)|^{4} \right]^{1/2}}$$

Then the iteration is stopped if $Err_k < \tau \delta$, where $\tau > 1$ is a fixed constant.

Remark 4.1. For a positive integer $M \in \mathbb{N}^+$ let h = 2R/(M + 5) and $t_i = (i + 2)h - R$. Then the spline basis functions of R_M are defined by $\phi_{i,M}(t) = \phi((t - t_i)/h), i = 1, 2, ..., M$, where

$$\phi(t) := \sum_{j=0}^{k+1} \frac{(-1)^j}{k!} \binom{k+1}{j} \left(t + \frac{k+1}{2} - j \right)_+^k$$

with $z_{+}^{k} = z^{k}$ for $z \ge 0$ and z = 0 for z < 0. In this paper, we choose k = 4, that is, ϕ is the quartic spline function. Note that $\phi_{i,M} \in C^{3}(\mathbb{R})$ with support in (-R, R). See [19] for details.

Remark 4.2. The integral equation method proposed in [39] (cf. Section 2) is used to solve the direct scattering problem in each iteration.

Our recursive Newton iteration algorithm in frequencies is given in Algorithm 4.1 for the inverse problem (IP1).

Algorithm 4.1. Given the phaseless far-field data $|u_{\delta}^{\infty}(\hat{x}_{j}; d_{1l}, d_{2l}, k_{m})|$, $j = 1, 2, ..., n_{f}$, $l = 1, 2, ..., n_{d}$, m = 1, 2, ..., N with $d_{1l}, d_{2l} \in \mathbb{S}^{1}_{-}$, $d_{1l} \neq d_{2l}$ and $k_{1} < k_{2} < \cdots < k_{N}$.

1) Let h^{app} be the initial guess of h_{Γ} . Set i = 0 and go to Step 2).

2) Set i = i + 1. If i > N, then stop the iteration; otherwise, set $k = k_i$ and go to Step 3).

3) If $Err_k < \tau \delta$, go to Step 2); otherwise, go to Step 4).

4) Solve (4.2) with the strategy (4.3) to get an updated function $\triangle h$. Let h^{app} be updated by $h^{app} + \triangle h$ and go to Step 3).

Remark 4.3. Since $\mathcal{F}'_{(d_1,d_2,k)}[0; \Delta h] = 0$ for any $d_1, d_2 \in \mathbb{S}^1_-$, k > 0 and $\Delta h \in C^2_{0,R}(\mathbb{R}^2)$, then the initial guess h^{app} should not be zero for the inverse problem (IP1). However, in all the numerical examples for the inverse problem (IP2), the initial guess of h_{Γ} is chosen to be $h^{app} = 0$.

5 Numerical experiments

In this section, several numerical experiments are carried out to illustrate the effectiveness of the inversion algorithm. The following assumptions are made in all numerical experiments.

1) For each example we use multi-frequency data with the wave numbers k = 1, 3, ..., 2N - 1, where N is the total number of frequencies.

2) To generate the synthetic data, the integral equation method is used to the direct scattering problem. For the inverse problem (IP1), the intensity of the far-field pattern is measured along the upper half-aperture (that is, the measurement angle is between 0 and π) with 200 equidistant measurement points. For the inverse problem (IP2), the intensity of the near-field is measured on the straight line segment $\Gamma_{1,1} := \{(x_1, 1) : x_1 \in [-1, 1]\}$ also with 200 equidistant measurement points. The corresponding noisy data $|u_{\delta}^{\infty}|$ and $|u_{\delta}^{near}|$ are simulated as $|u_{\delta}^{\infty}|^2 = |u^{\infty}|^2(1 + \delta\zeta)$ and $|u_{\delta}^{near}|^2 = |u^{near}|^2(1 + \delta\zeta)$, respectively, where ζ is a normally distributed random number in [-1, 1]. In all the numerical examples, the noise level is taken as $\delta = 5\%$.

3) The parameters are taken as $\rho = 0.8$ and $\tau = 1.5$.

4) In all the numerical examples, the local perturbation of the infinite plane is assumed to be restricted to the range $-1 < x_1 < 1$, that is, supp $(h_{\Gamma}) \in (-1, 1)$.

Example 1 (Shape reconstruction). We first demonstrate numerically that the location of the local perturbation on the infinite plane can not be determined from the intensity far-field data if only one plane wave is used as the incident field, that is, $u^i(x) = u^i(x; d, k)$. The locally rough surface is given by

$$h_{\Gamma}(x_1) = \phi((x_1 + 0.2)/0.3),$$

where ϕ is defined as in Remark 4.1, and the incident direction is taken as $d = (\sin(-\pi/6), -\cos(-\pi/6))$. The number of the spline basis functions is chosen to be M = 10, and the total number of frequencies used is N = 10. Further, we choose two different initial guesses for the iteration inversion algorithm: 1) $h^{app} = 0.1 \sum_{i=2}^{4} \phi_{i,M}$, and 2) $h^{app} = 0.1 \sum_{i=5}^{7} \phi_{i,M}$, where the corresponding reconstructed curves are denoted as "Reconstructed curve 1" and "Reconstructed curve 2". Figure 3 presents the initial curves and the reconstructed curves at the wavenumbers k = 1, 7, 19. From the reconstructed numerically, but its reconstructed location is translated along the x_1 direction, depending on the choice of initial guess. This

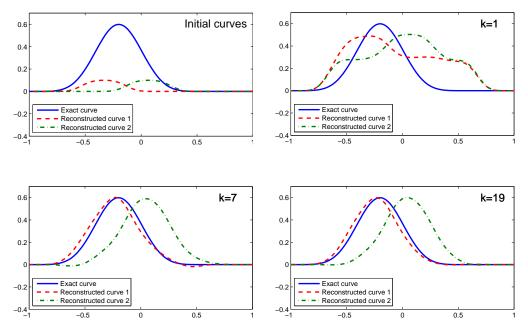


Figure 3: Shape reconstruction of a locally rough surface from 5% noisy intensity far-field data with one incident plane wave $u^i = u^i(x; d, k)$, where $d = (\sin(-\pi/6), -\cos(-\pi/6))$. Here, the initial and reconstructed curves are presented at the wave numbers k = 1, 7, 19.

means that the location of the local perturbation can not be recovered from the intensity far-field data if one plane wave is taken as the incident field.

Example 2 (Shape and location reconstruction). We consider the same locally rough surface as in Example 1. Here, we demonstrate that by using a superposition of two plane waves with different directions as the incident field, that is, $u^i = u^i(x; d_1, d_2, k)$ with $d_1 \neq d_2$, both the location and the shape of the local perturbation on the rough surface can be reconstructed from the corresponding intensity far-field data. In the numerical experiment, the two incident directions are taken as $d_1 = (\sin(-\pi/6), -\cos(-\pi/6))$ and $d_2 = (\sin(\pi/6), -\cos(\pi/6))$, the number of the spline basis functions is chosen to be M = 10, and the total number of frequencies used is N = 13. Further, we use the same initial guesses and the same terms for the corresponding reconstructed curves of h_{Γ} as in Example 1. The initial and reconstructed curves are presented in Figure 4, at the wavenumbers k = 1, 7, 25, respectively. From Figures 3 and 4 it can be seen that both the location and the shape of the local perturbation are accurately reconstructed with two different initial guesses.

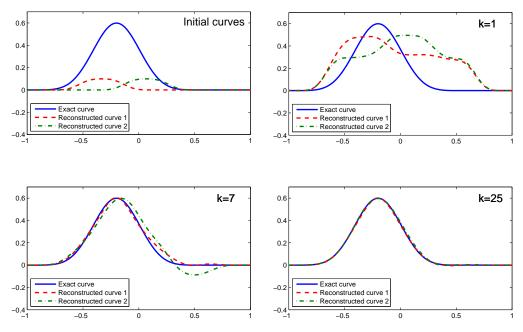


Figure 4: Location and shape reconstruction of a locally rough surface from 5% noisy intensity farfield data with a superposition of two plane waves as the incident field $u^i = u^i(x; d_1, d_2, k)$, where $d_1 = (\sin(\pi/6), -\cos(\pi/6))$ and $d_2 = (\sin(\pi/6), -\cos(\pi/6))$. Here, the initial and reconstructed curves are presented at the wave numbers k = 1, 7, 25.

Example 3 (Piecewise linear curve). We now consider the inverse problem (IP1) with a piecewise linear local perturbation (the solid line in Figure 5). The number of the spline basis functions is chosen as M = 40, the total number of frequencies used is taken to be N = 18, and the initial guess for the rough surface profile h_{Γ} is chosen as $h^{app} = 0.05 \sum_{i=5}^{15} \phi_{i,M}$. Figure 5 presents the initial and reconstructed curves at the wavenumbers k = 7, 21, 35, respectively, obtained by using the intensity far-field data with 5% noise, corresponding to the incident wave $u^i = u^i(x; d_1, d_2, k)$ with $d_1 = (\sin(-\pi/6), -\cos(-\pi/6))$ and $d_2 = (\sin(\pi/6), -\cos(\pi/6))$. The reconstruction results show that the piecewise linear surface profile is

very accurately reconstructed even at the corners of the boundary.

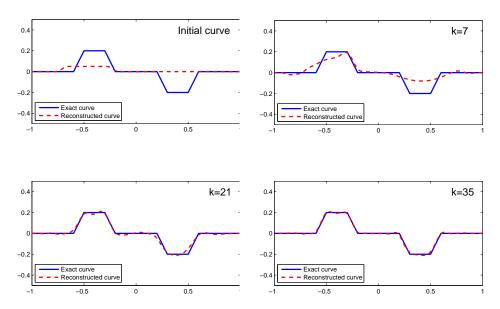


Figure 5: Location and shape reconstruction of a piecewise linear local perturbation from 5% noisy intensity far-field data with a superposition of two plane waves as the incident field $u^i = u^i(x; d_1, d_2, k)$, where $d_1 = (\sin(-\pi/6), -\cos(-\pi/6))$ and $d_2 = (\sin(\pi/6), -\cos(\pi/6))$. Here, the initial and reconstructed curves are presented at the wave numbers k = 7, 21, 35.

Example 4 (multi-scale curve). Consider the inverse problem (IP1) again with a multi-scale surface profile given by

$$h_{\Gamma}(x_1) = \begin{cases} \exp\left[16/(25x_1^2 - 16)\right] [0.5 + 0.1\sin(16\pi x_1)], & |x_1| < 4/5\\ 0, & |x_1| \ge 4/5. \end{cases}$$

This function has two scales: the macro-scale represented by the function $0.5 \exp[16/(25x_1^2 - 16)]$ and the micro-scale represented by the function $0.1 \exp[16/(25x_1^2 - 16)] \sin(16\pi x_1)$. For the inverse problem, the number of the spline basis functions is chosen to be M = 40, the total number of frequencies used is N = 30, and the initial guess for h_{Γ} is $0.05 \sum_{i=10}^{30} \phi_{i,M}$. Figure 6 presents the initial curve and the reconstructed curves at k = 19, 33, 39, 49, 59, obtained by using the intensity far-field data with 5% noise, with respect to the incident wave $u^i = u^i(x; d_1, d_2, k)$, where $d_1 = (\sin(-\pi/6), -\cos(-\pi/6))$ and $d_2 = (\sin(\pi/6), -\cos(\pi/6))$. It is observed from Figure 6 that the macro-scale of h_{Γ} is recovered at low frequencies (e.g. k = 19), but the micro-scale of h_{Γ} is not recovered completely even in the case when data with higher frequencies are used.

In order to get a better reconstruction, more measurement data are used. Figure 7 presents the initial and reconstructed curves at k = 19, 33, 39, 49, 59, obtained by using more intensity far-field data generated with the incident waves $u^i(x) = u^i(x; d_{1l}, d_{2l}, k)$, l = 1, 2, where $d_{11} = (\sin(-\pi/6), -\cos(-\pi/6)), d_{21} = (0, -1), d_{12} = (\sin(\pi/6), -\cos(\pi/6))$ and $d_{22} = (0, -1)$. Compared with Figure 6, the micro-scale of the surface profile h_{Γ} is accurately recovered.

Example 5 (multi-scale curve). We consider the inverse problem (IP1) again with the multi-scale

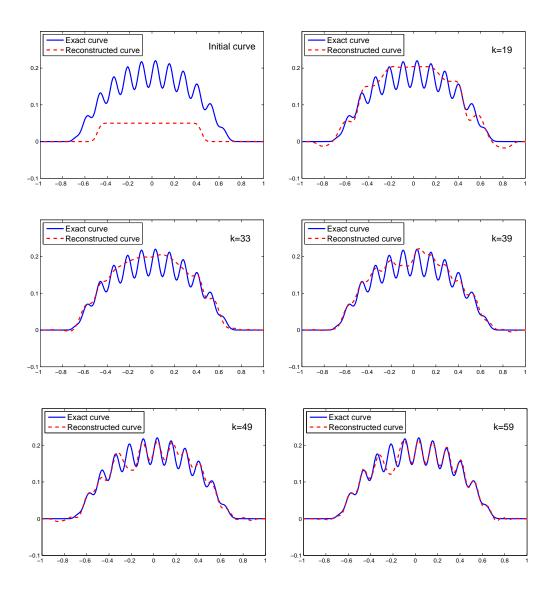


Figure 6: Reconstruction of a two-scale surface profile from 5% noisy intensity far-field data with a superposition of two plane waves as the incident field $u^i = u^i(x; d_1, d_2, k)$, where $d_1 = (\sin(-\pi/6), -\cos(-\pi/6))$ and $d_2 = (\sin(\pi/6), -\cos(\pi/6))$. Here, the initial and reconstructed curves are presented at the wave numbers k = 19, 33, 39, 49, 59.

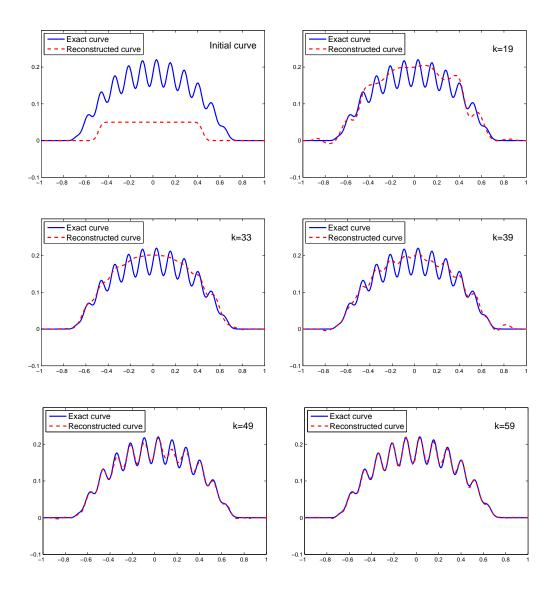


Figure 7: Reconstruction of a two-scale surface profile from 5% noisy intensity far-field data generated with two superpositions of two plane waves as the incident fields $u^i = u^i(x; d_{1l}, d_{2l}, k), l = 1, 2$, where $d_{11} = (\sin(-\pi/6), -\cos(-\pi/6)), d_{21} = (0, -1), d_{12} = (\sin(\pi/6), -\cos(\pi/6))$ and $d_{22} = (0, -1)$. Here, the initial and reconstructed curves are presented at the wave numbers k = 19, 33, 39, 49, 59.

surface profile given by

$$h_{\Gamma}(x_1) = \begin{cases} \exp\left[16/(25x_1^2 - 16)\right] [0.5 + 0.1\sin(16\pi x_1)]\sin(\pi x_1), & |x_1| < 4/5\\ 0, & |x_1| \ge 4/5 \end{cases}$$

This profile consists of a macro-scale represented by $0.5 \exp \left[\frac{16}{25x_1^2 - 16} \right] \sin(\pi x_1)$ and a micro-scale represented by $0.1 \exp \left[\frac{16}{25x_1^2 - 16} \right] \sin(16\pi x_1) \sin(\pi x_1)$. For the inverse problem, the number of the spline basis functions is chosen to be M = 40, the total number of frequencies used is N = 35, and the initial guess for h_{Γ} is $0.05 \sum_{i=25}^{35} \phi_{i,M}$. Figure 8 presents the initial and reconstructed curves at k = 19, 39, 49, 59, 69, respectively, obtained by using 5% noisy intensity far-field data generated with the incident wave $u^i = u^i(x; d_1, d_2, k)$, where $d_1 = (\sin(-\pi/6), -\cos(-\pi/6))$ and $d_2 = (\sin(\pi/6), -\cos(\pi/6))$. From Figure 8 it is observed that the macro-scale features are captured at k = 19 and the reconstruction improves as the measurement data with higher frequencies are used. Finally, the whole locally rough surface (including the micro-scale features of the boundary) is accurately recovered at k = 69.

Example 6 (piecewise linear curve). We now consider the inverse problem (IP2) with the locally rough surface given as in Example 3. For the inverse problem, the number of the spline basis functions is chosen to be M = 40, the total number of frequencies is assumed to be N = 18, and the initial guess for the reconstructed curve is taken as the infinite plane $x_2 = 0$. In Figure 9, we present the initial curve and the reconstructed curves at k = 7, 15, 31, respectively, which are obtained from the 5% intensity near-field data generated with the incident wave $u^i = u^i(x; d, k)$, where $d = (\sin(-\pi/6), -\cos(-\pi/6))$. It can be seen that the reconstruction at the illuminated part of the boundary is better than that at the shadowed part. Thus, in order to improve the reconstruction, more measurement data are needed. Figure 10 presents the initial curve and the reconstructed curves at k = 7, 15, 35, respectively, obtained by using the 5% intensity near-field data corresponding to two incident waves $u^i = u^i(x; d_l, k), l = 1, 2$, where $d_1 = (\sin(-\pi/6), -\cos(-\pi/6))$ and $d_2 = (\sin(\pi/6), -\cos(\pi/6))$. It is found that the piecewise linear surface profile is accurately reconstructed even at the corners of the surface by using two incident plane waves with different directions.

Example 7 (multi-scale curve). We consider the inverse problem (IP2) again with the multi-scale surface profile given as in Example 5. For the inverse problem, the number of the spline basis functions is chosen to be M = 40, the total number of frequencies is set to be N = 30, and the initial guess for the reconstructed curve is taken as the infinite plane $x_2 = 0$. In Figure 11, we present the initial curve and the reconstructed curves at k = 13, 29, 39, 49, 59, obtained from the 5% noisy intensity near-field data generated with one incident plane wave $u^i = u^i(x; d, k)$, where d = (0, -1). It is observed that the micro-scale of the boundary surface is not recovered accurately. Figure 12 presents the initial curve and the reconstructed curves at k = 13, 29, 39, 49, 59, respectively, obtained from the 5% noisy intensity near-field data corresponding to two incident plane waves $u^i = u^i(x; d_l, k), l = 1, 2$, with two different directions $d_1 = (\sin(-\pi/6), -\cos(-\pi/6))$ and $d_2 = (\sin(\pi/6), -\cos(\pi/6))$. Compared with Figure 11 it can be seen that the multi-scale surface profile can be accurately recovered by using two incident plane waves with different directions.

6 Conclusion

In this paper, it is proved that the translation invariance along the x_1 -direction of the phaseless far-field pattern can be broken down if superpositions of two plane waves with different directions are used as the incident fields. An efficient multi-frequency Newton iterative algorithm is then proposed for reconstructing the locally rough surface profile from the intensity of the far-field patterns (called the intensity-only

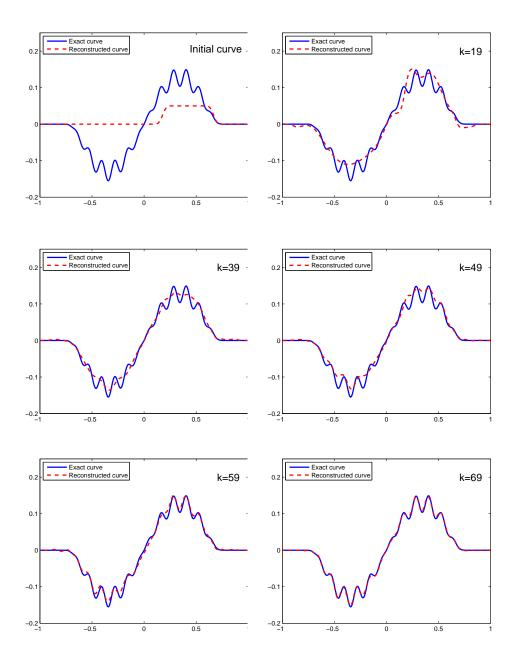


Figure 8: Reconstruction of a two-scale surface profile from 5% noisy intensity far-field data generated with a superposition of two plane waves as the incident field $u^i = u^i(x; d_1, d_2, k)$, where $d_1 = (\sin(-\pi/6), -\cos(-\pi/6))$ and $d_2 = (\sin(\pi/6), -\cos(\pi/6))$. Here, the initial and reconstructed curves are presented at the wave numbers k = 19, 39, 49, 59, 69.

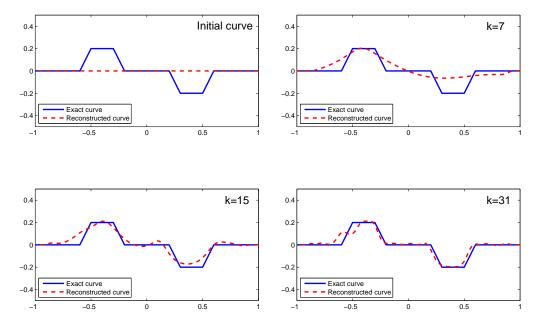


Figure 9: Reconstruction of a piecewise linear surface profile from 5% noisy intensity near-field data generated with one incident plane wave $u^i = u^i(x; d, k)$, where $d = (\sin(-\pi/6), -\cos(-\pi/6))$. Here, the initial and reconstructed curves are presented at the wavenumbers k = 7, 15, 31, respectively.

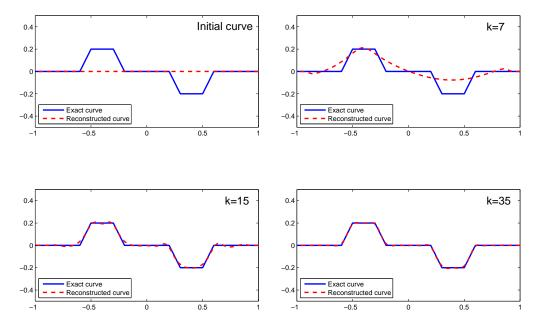


Figure 10: Reconstruction of a piecewise linear surface profile from 5% noisy intensity near-field data generated with two incident plane waves $u^i = u^i(x; d_l, k), l = 1, 2$, where $d_1 = (\sin(-\pi/6), -\cos(-\pi/6))$ and $d_2 = (\sin(\pi/6), -\cos(\pi/6))$. Here, the initial and reconstructed curves are presented at the wave numbers k = 7, 15, 35.

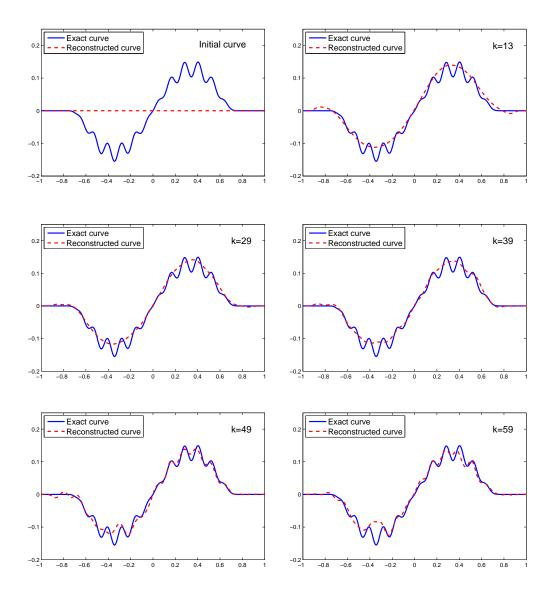


Figure 11: Reconstruction of a multi-scale surface profile from 5% noisy intensity near-field data generated by one incident plane wave $u^i = u^i(x; d, k)$ with a normal incidence (d = (0, -1)). Here, the initial and reconstructed curves are presented at k = 13, 29, 39, 49, 59.

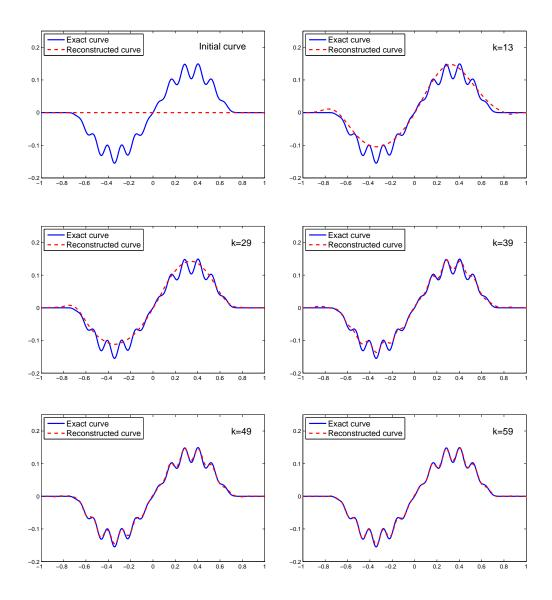


Figure 12: Reconstruction of a multi-scale surface profile from 5% noisy intensity near-field data generated by two incident plane waves $u^i = u^i(x; d_l, k), l = 1, 2$ with different directions $d_1 = (\sin(-\pi/6), -\cos(-\pi/6))$ and $d_2 = (\sin(\pi/6), -\cos(\pi/6))$. Here, the initial and reconstructed curves are presented at k = 13, 29, 39, 49, 59.

far-field data) generated by such incident fields. The algorithm can also be applied to recover the locally rough surface profile from the intensity of the scattering waves measured at a straight line segment with a constant height above the surface (called the intensity-only near-field data), generated by one incident plane wave. At each iteration, an efficient integral equation solver is used to solve the direct scattering problem which was proposed previously in [39], so multiple scattering is considered. Several numerical examples presented here indicate that our inversion algorithm with multi-frequency phaseless far-field and near-field data gives a stable and accurate reconstruction of the local perturbation of the infinite plane, even in the multi-scale case. The reconstruction results are similar to those obtained by the inversion algorithms in [2, 3, 39] with using the full far-field and near-field data (including the phase information). The main reason for this, we think, is that our inversion algorithm considers both multiple scattering (through the use of the fast integral equation solver for the direct problem) and multiple frequency data. It was indicated in [33, 34] that multiple scattering plays a key role in subwavelength imaging from far-field data. Our reconstruction results here together with those given in [2, 3, 39] illustrate that multiple scattering in conjunction with using multiple frequency data plays an essential role in subwavelength imaging from both far-field and near-field data.

Acknowledgements

This work was partly supported by the NNSF of China grants 61379093, 91430102 and 11501558.

References

- I. Akduman, R. Kress, and A. Yapar, "Iterative reconstruction of dielectric rough surface profiles at fixed frequency," *Inverse Problems* 22 (2006), 939-954.
- [2] G. Bao and J. Lin, "Imaging of local surface displacement on an infinite ground plane: the multiple frequency case," *SIAM J. Appl. Math.* **71** (2011), 1733-1752.
- [3] G. Bao and J. Lin, "Near-field imaging of the surface displacement on an infinite ground plane," *Inverse Problems Imaging* **7** (2013), 377-396.
- [4] G. Bao and P. Li, "Near-field imaging of infinite rough surfaces," *SIAM J. Appl. Math.* **73** (2013), 2162-2187.
- [5] G. Bao and P. Li, "Near-field imaging of infinite rough surfaces in dielectric media," SIAM J. Imaging Sci. 7 (2014), 867-899.
- [6] G. Bao, P. Li, and J. Lv, "Numerical solution of an inverse diffraction grating problem from phaseless data," J. Opt. Soc. Am. A30 (2013), 293-299.
- [7] G. Bao, J. Lin, and F. Triki, "Numerical solution of the inverse source problem for the Helmholtz equation with multiple frequency data," *Contemp. Math.* **548** (2011), 45-60.
- [8] Bao G and Zhang L 2016 Shape reconstruction of the multi-scale rough surface from multifrequency phaseless data *Inverse Problems* 32 (2016), 085002(16pp).
- [9] C. Burkard and R. Potthast, "A multi-section approach for rough surface reconstruction via the Kirsch–Kress scheme," *Inverse Problems* **26** (2010), 045007.

- [10] C. Burkard and R. Potthast, "A time-domain probe method for three-dimensional rough surface reconstructions," *Inverse Problems Imaging* 3 (2009), 259-274.
- [11] S.N. Chandler-Widle and B. Zhang, "A uniqueness result for scattering by infinite rough surfaces," SIAM J. Appl. Math. 58 (1998), 1774-1790.
- [12] S.N. Chandler-Wilde, C.R. Ross, and B. Zhang, "Scattering by infinite one-dimensional rough surfaces," Proc. R. Soc. London A455 (1999), 3767-3787.
- [13] S.N. Chandler-Wilde and P. Monk, "Existence, uniqueness and variational methods for scattering by unbounded rough surfaces," *SIAM J. Math. Anal.* 37 (2005), 598-618.
- [14] S.N. Chandler-Wilde, E. Heinemeyer, and R. Potthast, "A well-posed integral equation formulation for three-dimensional rough surface scattering," *Proc. R. Soc. London A*462 (2006), 3683-3705.
- [15] S.N. Chandler-Wilde and J. Elschner, "Variational approach in weighted Sobolev spaces to scattering by unbounded rough surfaces," SIAM J. Math. Anal. 42 (2010), 2554-2580.
- [16] S.N. Chandler-Wilde and C. Lines, "A time domain point source method for inverse scattering by rough surfaces," *Computing* 75 (2005), 157-180.
- [17] R. Coifman, M. Goldberg, T. Hrycak, M. Israeli and V. Rokhlin, "An improved operator expansion algorithm for direct and inverse scattering computations," *Waves Random Media* 9 (1999), 441-457.
- [18] D. Colton and R. Kress, *Inverse Acoustic and Electromagnetic Scattering Theory*, 3rd ed. (Springer, New York, 2013).
- [19] C. de Boor, A Practical Guide to Splines (Springer, New York, 2001).
- [20] G. Derveaux, G. Papanicolaou and C. Tsogka, "Resolution and denoising in near-field imaging," *Inverse Problems* 22 (2006), 1437-1456.
- [21] J.A. DeSanto and R.J. Wombell, "Reconstruction of rough surface profiles with the Kirchhoff approximation," J. Opt. Soc. Amer. A8 (1991), 1892-1897.
- [22] J.A. DeSanto and R.J. Wombell, "The reconstruction of shallow rough-surface profiles from scattered field data," *Inverse Problems* 7 (1991), L7-L12.
- [23] L. Feng and F. Ma, "Uniqueness and local stability for the inverse scattering problem of determining the cavity," Sci. China A Math. 48 (2005), 1113-1123.
- [24] T. Hohage, "Iterative Methods in Inverse Obstacle Scattering: Regularization Theory of Linear and Nonlinear Exponentially Ill-Posed Problems," Ph.D. thesis (University of Linz, 1999).
- [25] O. Ivanyshyn, "Shape reconstruction of acoustic obstacles from the modulus of the far field pattern," *Inverse Problems Imaging* 1 (2007), 609-622.
- [26] O. Ivanyshyn and R. Kress, "Identification of sound-soft 3D obstacles from phaseless data," *Inverse Problems Imaging* **4** (2010), 131-149.
- [27] O. Ivanyshyn and R. Kress, "Inverse scattering for surface impedance from phaseless far field data," *J. Comput. Phys.* 230 (2011), 3443-3452.

- [28] R. Kress and W. Rundell, "Inverse obstacle scattering with modulus of the far field pattern as data," in: *Inverse Problems in Medical Imaging and Nondestructive Testing*, (Springer, Wien, 1997), pp. 75-92.
- [29] R. Kress and T. Tran, "Inverse scattering for a locally perturbed half-plane," *Inverse Problems* 16 (2000), 1541-1559.
- [30] J. Li, G. Sun and B Zhang, "The Kirsch-Kressmethod for inverse scattering by infinite locally rough interfaces," *Applicable Analysis*, 2016, published online, doi:10.1080/00036811.2016.1192141.
- [31] J. Li and G. Sun, "A nonlinear integral equation method for the inverse scattering problem by sound-soft rough surfaces," *Inverse Problems Sci. Eng.* 23 (2015), 557-577.
- [32] M. Saillard and A. Sentenac, "Rigorous solutions for electromagnetic scattering from rough surfaces," Waves Random Media 11 (2001), R103-R137.
- [33] F. Simonetti, "Multiple scattering: The key to unravel the subwavelength world from the far-field pattern of a scattered wave," *Phys. Rev. E***73** (2006), 036619.
- [34] F. Simonetti, M. Fleming and E.A. Marengo, "Illustration of the role of multiple scattering in subwavelength imaging from far-field measurements," J. Opt. Soc. Am. A25 (2008), 292-303.
- [35] A. Willers, "The Helmholtz equation in disturbed half-spaces," *Math. Methods Appl. Sci.* **9** (1987), 312-323.
- [36] A. G. Voronovich, Wave Scattering from Rough Surfaces, 2nd Ed. (Springer, 1999).
- [37] K. Warnick and W. C. Chew, "Numerical simulation methods for rough surface scattering," Waves Random Media 11 (2001), R1-R30.
- [38] B. Zhang and S.N. Chandler-Wilde, "Integral equation methods for scattering by infinite rough surfaces," *Math. Methods Appl. Sci.* 26 (2003), 463-488.
- [39] H. Zhang and B. Zhang, "A novel integral equation for scattering by locally rough surfaces and application to the inverse problem," *SIAM J. Appl. Math.* **73** (2013), 1811-1829.
- [40] B. Zhang and H. Zhang, "Recovering scattering obstacles by multi-frequency phaseless far-field data," Submitted, 2016.