Evgeny Andronov^{1,a}, On behalf of the NA61/SHINE Collaboration

¹Saint Petersburg State University, ul. Ulyanovskaya 1, 198504, Petrodvorets, Saint Petersburg, Russia

Abstract. The NA61/SHINE experiment aims to discover the critical point of strongly interacting matter and study the properties of the onset of deconfinement. For these goals a scan of the two dimensional phase diagram $(T-\mu_B)$ is being performed at the SPS by measurements of hadron production in proton-proton, proton-nucleus and nucleus-nucleus interactions as a function of collision energy and system size.

In this contribution intriguing results on the energy dependence of hadron spectra and yields in inelastic p+p and centrality selected Be+Be collisions will be presented. In particular, the energy dependence of the signals of deconfinement, the 'horn', 'step' and 'kink', in p+p interactions will be presented and compared with the corresponding results

Proposed Proposed International State Proposed International State University, ul. Ulyanovskaya 1, Abstract. The NA61/SHINE experiment aims of teracting matter and study the properties of the scan of the two dimensional phase diagram (T_r, surements of hadron production in proton-prointeractions as a function of collision energy and in this contribution intriguing results on the experiment aim of the scan of the two dimensional phase diagram (T_r, surements of hadron production in proton-prointeractions as a function of collision energy and in this contribution intriguing results on the experiment of the scan of the two dimensional phase diagram (T_r, surements of hadron production in proton-prointeractions as a function of collision energy and in this contribution intriguing results on the experiment of the two dimensions of the signal 'kink', in p+p interactions will be presented and from central Pb+Pb collisions from NA49.
1 Introduction NA61/SHINE [1] is a fixed target experiment at the SOrganization for Nuclear Research (CERN). The lay fig. 1. It consists of a large acceptance hadron spectro icle momentum measurements and identification by as Time-of-Flight detectors. The high resolution motor to Detector, measures energy flow around the beam primarily a measure of the number of spectator (non-trality of the collision. Both primary and secondary data taking with projectile sizes ranging from proton-traditional proton and the size of the size of the number of spectator (non-trality of the collision. Both primary and secondary data taking with projectile sizes ranging from proton-traditional proton-traditional proton proton proton-traditional proton proton-traditional proton-traditional proton-traditional proton-traditional proton-traditional primary and secondary data taking with projectile sizes ranging from proton-traditional proton-traditional proton-traditional proton-traditional proton-traditional proton-traditional proton-traditional proton-NA61/SHINE [1] is a fixed target experiment at the Super Proton Synchrotron (SPS) of the European Organization for Nuclear Research (CERN). The layout of the NA61/SHINE detector is sketched in fig. 1. It consists of a large acceptance hadron spectrometer with excellent capabilities in charged particle momentum measurements and identification by a set of five Time Projection Chambers as well as Time-of-Flight detectors. The high resolution modular forward calorimeter, the Projectile Spectator Detector, measures energy flow around the beam direction, which in nucleus-nucleus reactions is primarily a measure of the number of spectator (non-interacted) nucleons and thus related to the centrality of the collision. Both primary and secondary beams are available to the experiment, allowing data taking with projectile sizes ranging from proton to lead, as well as with pions and kaons. An array of beam detectors identifies beam particles, secondary hadrons and ions as well as primary ions, and measures precisely their trajectories.

The main goal of the strong interaction programme of the experiment is to discover the Critical Point (CP) [2] of strongly interacting matter and study the properties of the onset of deconfinement (OD) [3, 4]. To achieve this goal a two-dimensional phase diagram scan - energy versus system size is being performed by NA61/SHINE. It includes measurements of hadron production in collisions of protons and various nuclei (p+p, Be+Be, Ar+Sc, Xe+La) at a range of beam momenta (13A - 158A GeV/c). Figure 2 shows for which systems and energies data has already been collected (green), is scheduled for recording (red) or is planned (gray). Besides studying strong interactions, the experiment also performs precise hadron production reference measurements for neutrino (Fermilab and T2K) and cosmic-ray (KASCADE and Pierre Auger Observatory) physics.

^ae-mail: evgeny.andronov@cern.ch

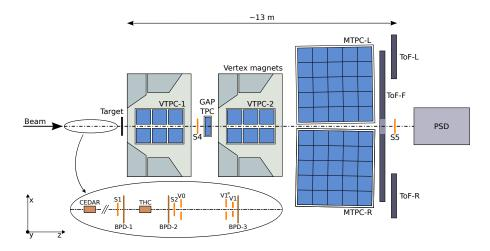


Figure 1. Schematic layout of the NA61/SHINE experiment at the CERN SPS (horizontal cut in the beam plane, not to scale).

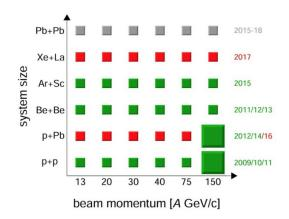


Figure 2. Data taking status of the strong interaction programme of NA61/SHINE.

2 Analysis of identified hadron spectra

The identification of particles was performed for inelastic p+p interactions and centrality selected Be+Be collisions using such techniques as the h⁻ method [5], dE/dx and tof - dE/dx measurements. The h⁻ method is based on the fact that the majority of negatively charged hadrons produced in inelastic interactions at SPS energies are pions. The remaining small contamination ($\approx 10\%$) of other hadrons (K^- and \overline{p}) is subtracted using models of particle production (e.g. EPOS1.99 [6]). The dE/dx method is based on the particle energy loss in the TPC gas. It can be applied for π^+ , π^- , K^+ , K^- , p and \overline{p} with total momentum (p_{tot}) in the momentum range 4 – 100 GeV/c and with transverse momentum (p_T) in the momentum measured by the TPCs allow to calculate its mass m. Combined tof - dE/dx analysis provides excellent separation of different hadron species close to

ICNFP 2015

mid-rapidity. It is performed for π^+ , π^- , K^+ , K^- , p and \overline{p} with p_{tot} in the momentum range 2 – 10 GeV/c and with p_T in the momentum range 0–2 GeV/c. The acceptances in rapidity versus transverse momentum phase space for these methods are shown in fig. 3 for p+p interactions at 158 GeV/c.

The results presented in this paper are corrected for detector inefficiencies, feed-down from weak decays and secondary interactions, contribution from non-target interactions, as well as trigger and event selection biases. The detailed simulation of the NA61/SHINE detector response was based on GEANT3.

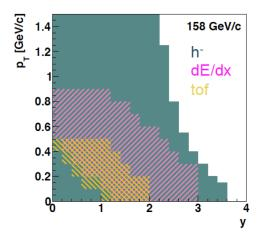


Figure 3. Acceptance for various data analysis methods for π^- from inelastic p+p interactions at 158 GeV/c. Blue, solid area: h⁻; magenta shading: dE/dx; yellow shading: time-of-flight.

3 p+p results

This section presents inclusive spectra of identified hadrons produced in inelastic p+p interactions at 20, 31, 40, 80, 158 GeV/c and observables, that are usually treated as signals of the onset of deconfinement [7].

Figure 4 (left) shows spectra of transverse mass of negatively and positively charged π , K, p and Λ [8] produced in inelastic p+p interactions at mid-rapidity. Corresponding NA49 measurements [4, 9, 10] for central Pb+Pb collisions are shown in fig. 4 (right). The data was fitted using a blast wave model parametrisation [11] $\frac{dN_i}{m_T dm_T dy} = A_i m_T K_1 \left(\frac{m_T \cosh \rho}{T}\right) I_0 \left(\frac{p_T \sinh \rho}{T}\right)$, where the parameter ρ is related to the transverse flow velocity β_T by $\rho = \tanh^{-1} \beta_T$. One finds that β_T is significantly smaller in p+p than Pb+Pb collisions. While the spectra are approximately exponential in p+p reactions with inverse slope parameter of the order 150 MeV as expected from the Hagedorn statistical bootstrap model [12], this exponential dependence is possibly modified in Pb+Pb interactions by the transverse flow.

The analysis of particle spectra is an important step towards the study of the system size dependence of signals of the onset of deconfinement observed in central Pb+Pb collisions ('kink', 'horn' and 'step') [4]. These signatures were predicted in the Statistical Model of the Early Stage (SMES) [13], which suggests that the phase transition line is crossed by heavy ion collisions between the top AGS energy (beam energy 11.7A GeV) and the top SPS energy (beam energy 158A GeV).

Figure 5 shows that the energy dependence of mean π multiplicity increases slower in p+p than in Pb+Pb collisions ('kink'). Hence, the two dependences cross each other at around 40A GeV/c, slightly violating the prediction of the Wounded Nucleon Model [16] $\langle \pi \rangle_{(AA)} / \langle N_W \rangle = \langle \pi \rangle_{pp} / 2$, while the SMES model predicts that the creation of the QGP leads to the increase of entropy and, consequently, to the

rise of the slope for the plotted dependence. The way of obtaining the mean π multiplicity in inelastic p+p interactions is described in detail in ref. [5].

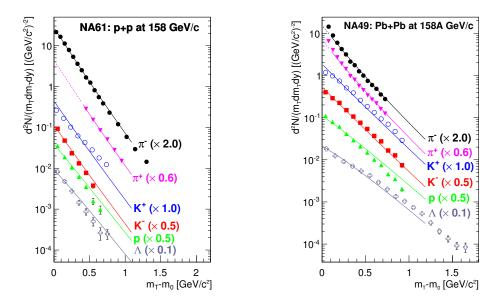


Figure 4. Transverse mass spectra at mid-rapidity. Left: NA61/SHINE inelastic p+p interactions at 158 GeV/c; right: NA49 central Pb+Pb collisions at 158A GeV/c. Lines show fits based on the blast wave model.

The new measurements of NA61/SHINE significantly improve the world data for the inverseslope parameter *T* of m_T spectra of kaons. The m_T spectra were fitted to the exponential function $\frac{d^2n}{dp_T dy} = \frac{S_{PT}}{T^2 + m_K T} \exp\left(-\frac{\sqrt{p_T^2 + m_K^2} - m_K}{T}\right)$, where *S* is the yield integral and m_K is the K mass. Figure 6 shows the energy dependence of *T* for K⁺ and K⁻. Surprisingly the NA61/SHINE results from inelastic p+p collisions exhibit rapid changes like observed in central Pb+Pb interactions and reproduce the 'step'like behaviour.

The energy dependence of the K^+/π^+ ratio at mid-rapidity for inelastic p+p interactions and central Pb+Pb/Au+Au collisions is presented in fig. 7 (left). Again surprisingly, the data suggests that even inelastic p+p interactions exhibit a step-like structure in the energy dependence of the K^+/π^+ ratio, which looks like a precursor of the 'horn' structure observed for Pb+Pb collisions in the same energy domain. This finding can be qualitatively explained by the modified SMES model when a phase transition is assumed in the p+p interactions and exact strangeness conservation is taken into account [29]. Furthermore, the measured ratios were compared to theoretical models, as shown in fig. 7 (right). It is evident that none of the models quantitatively describes the data, with EPOS1.99 being the most consistent.

Proton transverse momentum spectra and mean proton transverse mass $\langle m_T \rangle$, around mid-rapidity, in inelastic p+p interactions were also studied by the NA61/SHINE collaboration. The results are compared with theoretical models in fig. 8. Mean m_T of protons was calculated from the following

parametrization of data: $\frac{d^2n}{dp_T dy} = \frac{Sp_T}{T^2 + m_p T} \exp\left(-\frac{\sqrt{p_T^2 + m_p^2} - m_p}{T}\right)$. It exhibits a slow increase with the

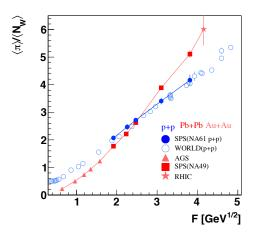


Figure 5. The ratio of mean pion multiplicity to the mean number of wounded nucleons for p+p interactions measured by the NA61/SHINE experiment (full blue circles) and other experiments (open blue circles) and central Au+Au and Pb+Pb collisions plotted as a function of collision energy $F = \left(\frac{(\sqrt{s_{NN}} - 2m_N)^3}{\sqrt{s_{NN}}}\right)^{1/4}$. World data from refs. [14, 15].

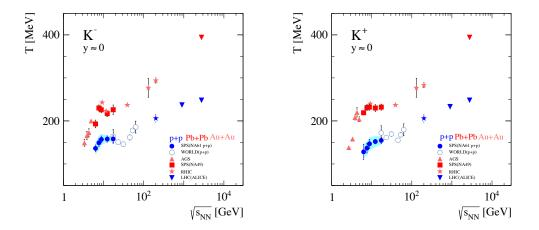


Figure 6. Energy dependence of the inverse slope parameter T of transverse mass spectra of K^- and K^+ in inelastic p+p interactions measured by the NA61/SHINE experiment (full blue circles) and other experiments (open blue circles, blue star and blue triangles) and central Au+Au and Pb+Pb interactions. World data from refs. [17–20]

collision energy in contradiction to the UrQMD or HSD models predictions, that do not reproduce this dependence neither qualitatively nor quantitatively.

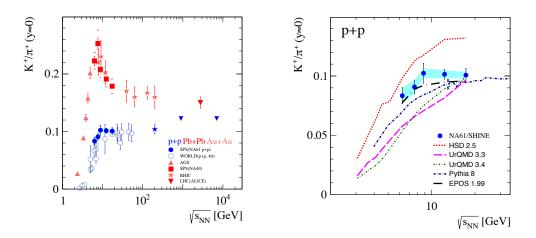


Figure 7. Energy dependence of the K^+/π^+ ratio in inelastic p+p interactions interactions measured by the NA61/SHINE experiment (full blue circles) and other experiments (open blue circles, blue star and blue triangles) compared with central Pb+Pb and Au+Au interactions (left) and theoretical model predictions (right). World data from refs. [19, 21–24], models [6, 25–28].

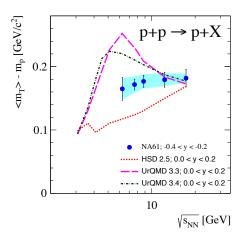


Figure 8. Comparison of energy dependence of $\langle m_T \rangle - m_p$ in inelastic p+p interactions with predictions of models [30].

4 Be+Be results

Previously, the inelastic cross section for ${}^{7}Be+{}^{9}Be$ was only measured at 1.45*A* GeV/c [31]. The new measurements of NA61/SHINE allowed to extend this to 13*A*, 20*A* and 30*A* GeV/c [32]. These measurements were performed using a round scintillator counter S4 placed on the beam-line behind the target, that measures the square of the charge of a particle passing through it. Inelastic interactions were selected by requiring a signal below that expected for an intact beam nucleus. Data was also

ICNFP 2015

taken with the target removed to be able to subtract the background caused by beam interactions with detector material.

The interaction probability in the target is given by $P_{int} = \frac{P_I - P_R}{1 - P_R}$, where P_I and P_R are the interaction probabilities when the target is inserted and removed, respectively. Using P_{int} , the cross section can be calculated from $\sigma_{inel} = \frac{1}{\rho L_{eff}N_A/A}P_{int}$, where $L_{eff} = \lambda_{abs}(1 - e^{-L/\lambda_{abs}})$ and $\lambda_{abs} = \frac{A}{\rho N_A \sigma_{inel}}$. N_A , ρ , L and A are the Avogadro constant, the target density, length and atomic number, respectively. Figure 9 shows that the new measurements are in good agreement with the previous measurement as well as the Glauber model [33] prediction.

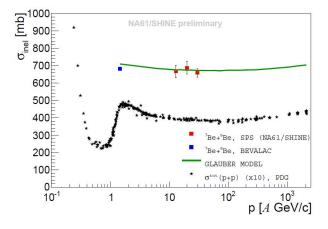


Figure 9. Inelastic cross-section of ${}^{7}Be+{}^{9}Be$ interactions as a function of beam momentum in comparison with the total cross-section of p+p interactions.

Preliminary results on spectra were obtained for ${}^{7}\text{Be+}{}^{9}\text{Be}$ interactions at beam momenta of 20A, 30A, 40A, 75A and 150A GeV/c in the centrality classes 0–5%, 5–10%, 10–15% and 15–20% [34]. The double differential spectra of π^{-} in rapidity and transverse momentum for ${}^{7}\text{Be+}{}^{9}\text{Be}$ collisions at three beam momenta and in two centrality classes are presented in fig. 10. The centrality was derived from the energy deposited in the forward calorimeter, the Projectile Spectator Detector.

To compare the shape of transverse mass spectra of negatively charged pions for ${}^{7}Be+{}^{9}Be$ and Pb+Pb reactions the ratio of normalized transverse mass spectra for ${}^{7}Be+{}^{9}Be/p+p$ and Pb+Pb/p+p was calculated. Figure 11 shows qualitatively similar behaviour for both ${}^{7}Be+{}^{9}Be$ (15% of the most central events) and Pb+Pb reactions (5% of the most central events for 150A GeV/c and 7.5% of the most central events for other energies).

The high- m_T regions of both ⁷Be+⁹Be and Pb+Pb exhibit an increase of the ratio, while for the intermediate regions a decrease is seen. This effect is stronger for central Pb+Pb collisions. Usually, this is attributed to collective flow. Also, for ⁷Be+⁹Be reactions the increase of the ratio at high values of m_T appears to be larger at higher beam momenta. This may suggest an increase of the magnitude of collective effects in ⁷Be+⁹Be collisions with increasing beam momentum. The low- m_T regions of both ⁷Be+⁹Be and Pb+Pb reactions exhibit an increase of the ratio. Possible explanations include isospin asymmetry of p+p data or electromagnetic effects.

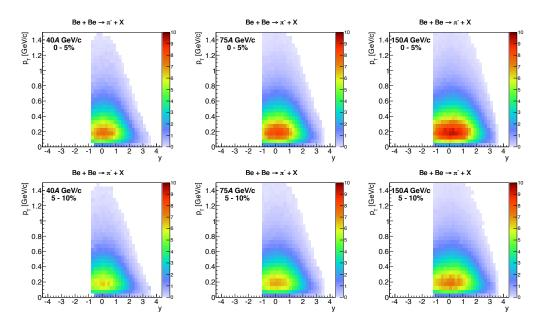


Figure 10. Double differential spectra of negatively charged pions in rapidity and transverse momentum for $^{7}\text{Be}+^{9}\text{Be}$ collisions at 40*A*, 75*A* and 150*A* GeV/c for 0-5% and 5-10% centrality classes.

5 Conclusions

The ongoing NA61/SHINE scan program covers a wide range of beam energies and collision system sizes. The analysis of the first results from inelastic p+p and ${}^7Be+{}^9Be$ interactions at CERN SPS energies showed many interesting effects. In particular, the p+p data exhibited step-like structures in the energy region where the onset of deconfinement was found in central Pb+Pb collisions. Moreover, it was observed that many of the measurements could not be explained well by theoretical models. For ${}^7Be+{}^9Be$ reactions new results on the inelastic cross section were obtained at several energies. Transverse mass and rapidity spectra were measured in the SPS energy range for several centrality classes. An indication of a transverse flow effect was found at the highest beam momenta.

Acknowledgements

This work was supported by the Federal Agency of Education of the Ministry of Education and Science of the Russian Federation, SPbSU research grant 11.38.193.2014, the Hungarian Scientific Research Fund (grants OTKA 68506 and 71989), the János Bolyai Research Scholarship of the Hungarian Academy of Sciences, the Polish Ministry of Science and Higher Education (grants 667/N-CERN/2010/0, NN 202 48 4339 and NN 202 23 1837), the Polish National Center for Science (grants 2011/03/N/ST2/03691, 2012/04/M/ST2/00816 and 2013/11/N/ST2/03879), the Foundation for Polish Science — MPD program, co-financed by the European Union within the European Regional Development Fund, the Russian Academy of Science and the Russian Foundation for Basic Research (grants 08-02-00018, 09-02-00664 and 12-02-91503-CERN), the Ministry of Education, Culture, Sports, Science and Technology, Japan, Grant-in-Aid for Scientific Research (grants 18071005, 19034011, 19740162, 20740160 and 20039012), the German Research Foundation (grant GA 1480/2-2), the EU-funded Marie Curie Outgoing Fellowship, Grant PIOF-GA-2013-624803, the Bulgarian Nuclear Regulatory

ICNFP 2015

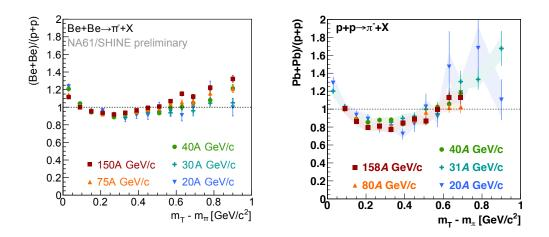


Figure 11. Ratio of normalised transverse mass spectra of π^- mesons for different system sizes. Left: (⁷Be+⁹Be)/(p+p) (15% of the most central events); right: (Pb+Pb)/(p+p) (5% of the most central events for 150A GeV/c and 7.5% of the most central events for other energies [5])

Agency and the Joint Institute for Nuclear Research, Dubna (bilateral contract No. 4418-1-15/17), Ministry of Education and Science of the Republic of Serbia (grant OI171002), Swiss Nationalfonds Foundation (grant 200020117913/1) and ETH Research Grant TH-0107-3.

References

- [1] N. Abgrall et al., JINST 9, P06005 (2014)
- [2] Z. Fodor and S.D. Katz, JHEP 0404, 050 (2004)
- [3] M. Gazdzicki and M.I. Gorenstein, Acta Phys. Polon. B 30, 2705 (1999)
- [4] C. Alt et al., Phys. Rev. C 77, 024903 (2008)
- [5] N. Abgrall et al., Eur.Phys.J. C 74, 2794 (2014)
- [6] T. Pierog and K. Werner, Nucl. Phys. Proc. Suppl. 196, 102-105 (2009)
- [7] S. Pulawski, PoS(CPOD2014)010 (2015)
- [8] A. Aduszkiewicz et al., arXiv:1510.03720 [hep-ex] (2015)
- [9] C. Alt et al., Phys.Rev. C 73, 044910 (2006)
- [10] S. Afanasiev et al., Phys.Rev. C 66, 054902 (2002)
- [11] E. Schnedermann, J. Sollfrank and U. W. Heinz, Phys.Rev. C 48, 2462-2475 (1993)
- [12] R. Hagedorn, CERN-Report 71-12 (1971)
- [13] M. Gazdzicki, M. Gorenstein and P. Seyboth, Acta Phys.Polon. B 42, 307-351 (2011)
- [14] A.I. Golokhvastov, Phys. Atom. Nucl. 64, 1841 (2001)
- [15] E. Abbas et al., Phys. Lett. B 726, 610 (2013)
- [16] A. Bialas, M. Bleszynski and W. Czyz, Nucl. Phys. B 111, 461 (1976)
- [17] M. Kliemant, B. Lungwitz and M. Gazdzicki, Phys. Rev. C 69, 044903 (2004)

- [18] B.I. Abelev et al., Phys. Rev. C 79, 034909 (2009)
- [19] K. Aamodt et al., Eur. Phys. J. C 71, 1655 (2011)
- [20] B.B. Abelev et al., Phys. Lett. B 736, 196–207 (2014)
- [21] M. Gazdzicki and D. Roehrich, Z. Phys. C 65, 215–223 (1995)
- [22] M. Gazdzicki and D. Rohrich, Z. Phys. C 71, 55-64 (1996)
- [23] I. Arsene et al., Phys. Rev. C 72, 014908 (2005)
- [24] B. Abelev et al., Phys. Rev. Lett. 109, 252301 (2012)
- [25] W. Ehehalt and W. Cassing, Nucl. Phys. A602, 449-486 (1996)
- [26] S. Bass et al., Prog.Part.Nucl.Phys. 41, 255-369 (1998)
- [27] M. Bleicher et al., J. Phys. G 25, 1859 (1999)
- [28] T. Sjostrand et al., Comput. Phys. Commun. 191, 159-177 (2015)
- [29] R.V. Poberezhnyuk, M. Gazdzicki and M.I. Gorenstein, arXiv:1502.05650 [nucl-th] (2015)
- [30] V.Y. Vovchenko, D. Anchishkin, and M. Gorenstein Phys.Rev. C90 no. 2, 024916 (2014)
- [31] I. Tanihata et al., Phys. Rev. Lett. 55, 2676 (1985)
- [32] I. Weimer, https://edms.cern.ch/file/1308546/1
- [33] W. Broniowski, M. Rybczynski and P. Bozek, Comput. Phys. Commun. 180, 69 (2009)
- [34] E. Kaptur, PoS(CPOD2014)053 (2015)