

The Chrial Magnetic Wave and Strong Field Effects in Heavy Ion Collisions

Jinfeng Liao*†

Physics Department and Center for Exploration of Energy and Matter, Indiana University, 2401 N Milo B. Sampson Lane, Bloomington, IN 47408, USA.

RIKEN BNL Research Center, Bldg. 510A, Brookhaven National Laboratory, Upton, NY 11973, USA.

E-mail: Jinfeng Liao <liaoji@indiana.edu>

A number of recent progresses in the study of strong field effects in heavy ion collisions are discussed here: 1) the Chiral Magnetic Wave (CMW) and its experimental manifestation via splitting of positive/negative pions' elliptic flow; 2) the event-by-event azimuthal fluctuations of strong EM fields and its correlations with matter geometry; 3) a new mechanism for generating axial current in external electric field, the Chiral Electric Separation Effect (CESE).

8th International Workshop on Critical Point and Onset of Deconfinement March 11-15 Napa, California, USA

^{*}Speaker

[†]The author acknowledges partial support from RIKEN BNL Research Center. He thanks his collaborators on various results reported here, including Y. Burnier, D. Kharzeev, H. Yee, X. Huang, X. Zhang, and J. Bloczynski. He is also grateful to V. Koch, N. Xu, A. Tang, G. Wang, and H. Ke for useful discussions.

1. Introduction

Recently there are strong interests in understanding the responses of a relativistic plasma with chiral fermions to externally applied Maxwell electromagnetic (EM) fields. The hot deconfined QCD matter known as the quark-gluon plasma (QGP), created in relativistic heavy ion collisions, is a good (approximate) example of such a plasma. Furthermore during the early stage of heavy ion collisions there are very strong EM fields originated from the fast moving protons inside nucleus. This therefore provides an environment for studying strong field effects in QCD plasma.

In particular, it has been found that the QCD axial anomaly could induce the following two phenomena in the QGP with the presence of an external magnetic field: the Chiral Magnetic Effect (CME) and the Chiral Separation Effect (CSE) [1, 2, 3, 4]. The CME is the generation of vector current and thus the electric charge separation along the axis of the applied magnetic field in the presence of nonzero axial charge density arising from fluctuating topological charge [1]. With an imbalance between the densities of left- and right-handed quarks, parameterized by an axial chemical potential μ_A , an external magnetic field induces the vector current $j_V^i = \langle \bar{\psi} \gamma^i \psi \rangle$:

$$\vec{j}_V = \sigma_5 \mu_A \vec{B}; \tag{1.1}$$

with chiral conductivity $\sigma_5 \equiv \frac{N_c e}{2\pi^2}$. Such an imbalance of chirality (thus nonzero μ_A) may arise in QGP via instanton and/or sphaleron transitions. The CSE on the other hand predicts the generation of an axial current, $j_A^i = \langle \bar{\psi} \gamma^i \gamma_5 \psi \rangle$, and thus separation of axial charges along the external \vec{B} field at nonzero vector charge density (parameterized by its chemical potential μ_V) [2, 3]:

$$\vec{j}_A = \sigma_5 \mu_V \vec{B}. \tag{1.2}$$

Since there are extremely strong transient \vec{E} and \vec{B} fields [5, 6, 7, 8, 9, 10, 11] across the QCD plasma in heavy ion collisions, a lot of efforts have been made to search for such strong field effects. For example there have been measurements of charge asymmetry fluctuations motivated by CME predictions from the STAR [12] and PHENIX [13] Collaborations at RHIC as well as from the ALICE [14] at LHC. The precise meaning of these data is under investigations [15].

In this contribution, I will discuss a number of recent progresses in the study of strong field effects in heavy ion collisions: 1) the Chiral Magnetic Wave (CMW) and its experimental manifestation via splitting of π^{\pm} elliptic flow [16]; 2) the event-by-event azimuthal fluctuations of strong EM fields [7] and its correlations with matter geometry; 3) a new mechanism for generating axial current in external electric field, the Chiral Electric Separation Effect (CESE) [17].

2. The Chiral Magnetic Wave

Since an external \vec{B} field can induce both CME (1.1) and CSE (1.2), it is interesting to see the interplay between the two. As first pointed out by Kharzeev and Yee [18], the combination of the CME and CSE leads to a collective excitation in QGP called Chiral Magnetic Wave (CMW). Intuitively it is not difficult to understand how such a wave arises by analogy with the electromagnetic wave in which the varying \vec{E} and \vec{B} fields mutually induce each other. For the CMW in external \vec{B} field, a fluctuation in the vector(axial) density $\mu_V(\mu_A)$ will induce axial(vector) three current $\vec{j}_A(\vec{j}_V)$

along \vec{B} via CSE(CME) correspondingly, and such three currents will transport the charge densities (as per continuity equations) along \vec{B} which induce further currents. At the end there will be two waves propagating along \vec{B} for the vector and axial charge densities respectively. These two waves can also be linearly recombined into two waves for the left-handed and right-handed densities via $j_{R/L} = j_V \pm j_A$. Mathematically the waves can be described by the following wave equation:

$$(\partial_0 \mp \nu \partial_1 - D_L \partial_1^2 - D_T \partial_T^2) j_{LR}^0 = 0, \tag{2.1}$$

with $v = \frac{N_c eB\alpha}{2\pi^2}$ the velocity of the wave and α the susceptibility connecting charge density and chemical potential. The last two terms include also the dissipative effects due to diffusion of charge densities with $D_L(D_T)$ the longitudinal (transverse) diffusion constant.

Naturally one may wonder how the CMW may manifest itself in heavy ion collisions. It was first proposed in [16] that the CMW induces an electric quadrupole moment of the created QGP. If the overlapping zone picks up nonzero vector charge density from the colliding nuclei, and starting with such density in external \vec{B} field (along the out-of-plane direction), the CMW will transport both vector and axial charge densities, eventually leading to a dipole moment of axial density while a quadrupole moment of vector density (here the electric charge density), both aligned along the \vec{B} direction. Note that such initial vector charge density on average becomes larger and larger with decreasing beam energy, while at high beam energy one can still have events with sizable initial vector density by fluctuations. By numerically solving the CMW equation (2.1) with proper initial condition and properties of QGP, it was shown in [16] that the CMW leads to the axial charge dipole and electric charge quadrupole moments: see the plots in Fig.1.

It was further predicted in [16] that such an electric charge quadrupole moment leads to a splitting between the positive/negative pions' elliptic flow. The idea is that such a spatial quadrupole charge distribution (at the end of the plasma phase) will be carried by strong radial flow and converted into azimuthal charge distribution in the final momentum space, resulting in more negative particles moving in-plane while more positive particles moving out-of-plane: see the demonstration in Fig.2 (left panel). This CMW-induced splitting between the v_2 of π^{\pm} can be quantified by:

$$v_2^- - v_2^+ = r_e A \ . ag{2.2}$$

where the splitting is linear in the net charge asymmetry $A = \frac{\bar{N}_+ - \bar{N}_-}{\bar{N}_+ + \bar{N}_-}$ with the slope r_e being the quadrupole moment determined from net charge distribution due to the CMW evolution. Such a splitting was indeed first confirmed at low beam energies by STAR [19], in agreement with the prediction from [16]. More recently the STAR has also systematically measured this v_2 difference as a function of net charge asymmetry at top RHIC energy [20], which shows a linear dependence on A_\pm just as predicted in (2.2): see the Fig.2 (middle panel). The magnitude of the extracted slope parameter r_e and its centrality trend is also in good agreement with our CMW calculations [16] assuming magnetic field lifetime $\tau = 4 \, \mathrm{fm/c}$: see the Fig.2 (right panel).

In short, we have shown that the CMW, stemming from interplay between CME and CSE, induces an electric charge quadrupole moment of QGP in heavy ion collisions and leads to a splitting of π^{\pm} elliptic flow that linearly depends on the net charge asymmetry. Recent STAR measurements provide strong quantitative evidence of this effect from the CMW (noting though there are also proposals of other effects that may also contribute to the v_2 splitting [21]). To reach a final conclusion on the origin of the measured v_2 splitting, a number of improvements on the CMW-based

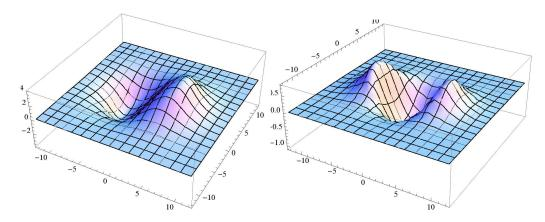


Figure 1: Axial charge density (left) and electric charge density (right) in the plane transverse to the beam axis (computed with magnetic field strength $eB = m_{\pi}^2$, lifetime of magnetic field $\tau = 10$ fm, temperature T = 165 MeV, impact parameter b = 3 fm).

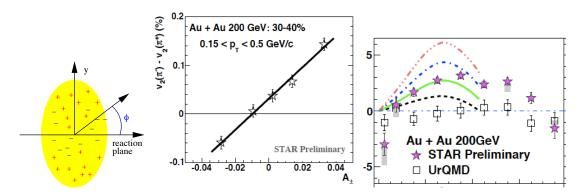


Figure 2: (left) Schematic demonstration of charge quadrupole being boosted by strong collective (radial) flow; (middle) elliptic flow splitting $v_2^{\pi^-} - v_2^{\pi^+}$ versus net charge asymmetry A_{\pm} measured by STAR at 200GeV; (right) the slope parameter $r_e(\text{in \%})$ versus centrality, with black, green, blue, red lines from CMW calculations with magnetic field lifetime $\tau = 3,4,5,6\,\text{fm/c}$ respectively.

modeling are underway, such as reducing uncertainty in the magnetic fields, better determination of the parameters in CMW model, more sophisticated simulation of the QGP evolution, etc. It will also be crucial to have more detailed measurements on the dependence of such v_2 splitting on beam energies, on particle p_t and η , as well as on particle identities (e.g. pions versus kaons), which will be important for distinguishing different models.

3. Azimuthal Fluctuations of Strong Fields in Heavy Ion Collisions

The strong EM fields during the early stage of heavy ion collisions are the essential elements for the CME,CSE and CMW effects discussed here as well as for various other strong field effects studied in the literature [22]. In order to make comparison with experimental data, it is extremely important to fully quantify such EM fields. One big issue is its time evolution which critically depends on the medium feedback to the fast decaying fields [10, 11]. A conclusive answer may require more understanding of the pre-thermal partonic system [23], in particular the electric conductivity in such off-equilibrium environment. Another important factor is the event-by-event

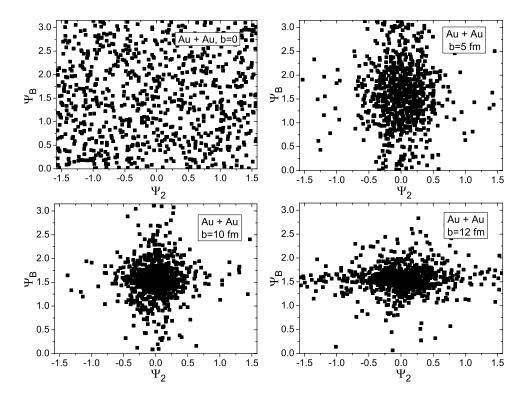


Figure 3: The scatter plots on Ψ_B - Ψ_2 plane at impact parameters b = 0, 5, 10, 12 fm for Au + Au collision at RHIC energy. Here Ψ_B is the azimuthal direction of \vec{B} field (at t = 0 and $\mathbf{r} = (0,0,0)$) and Ψ_2 is the second harmonic participant plane.

fluctuations in the initial condition which are shown to bring sizable changes to the calculated magnitudes of these fields [5, 6]. What was not known before and was first studied by us in [7], is the event-by-event azimuthal orientation of the EM fields with respect to the also fluctuating matter geometry in the same event. This information is absolutely essential for meaningful comparison between data and any effect induced by such fields.

Let us consider a heavy ion collision event. Due to fluctuations the initial matter's azimuthal distribution can be lumpy and irregular, and can be decomposed into various harmonic "participant planes" characterized by certain angles Ψ_n with respect to the ideal "reaction plane". Similarly in a given event the EM fields' transverse components \vec{B}_{\perp} (and \vec{E}_{\perp} as well) may also point toward some azimuthal direction Ψ_B other than that from the "optical geometry". What really matters for experimental measurements is the relative orientation of Ψ_B with respect to the matter geometry Ψ_n in the very same event. Such correlations between Ψ_B and Ψ_n fluctuate from event to event and typically bring in a reduction to the measured signals from the intrinsic strength of the signals (of various field induced effects) by the following factor:

$$R_n = \langle \cos(n\bar{\Psi}_{\mathbf{B}}^n) \rangle = \langle \cos[n(\Psi_{\mathbf{B}} - \Psi_n)] \rangle. \tag{3.1}$$

It is therefore necessary to study such correlations and to quantify the above factor.

In Fig. 3 we show the scatter plots from all events at given b on the $(\Psi_{\mathbf{B}}, \Psi_2)$ plane which visualize the 2D probability distribution density. As one can see for the most central collisions b = 0, the events are almost uniformly distributed indicating negligible correlation between $\Psi_{\mathbf{B}}$ and Ψ_2 .

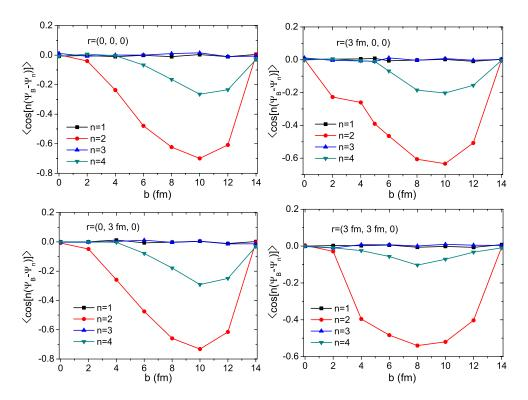


Figure 4: The correlations $\langle \cos[n(\Psi_{\bf B} - \Psi_n)] \rangle$ as functions of impact parameter for n = 1, 2, 3, 4 at four different positions on the transverse plane: (from left to right) ${\bf r} = (0, 0, 0)$ fm; ${\bf r} = (3, 0, 0)$ fm; ${\bf r} = (0, 0, 0)$ fm; ${\bf r} = (0, 0, 0)$ fm.

For b = 5, 10, and 12 fm, the event distributions evidently concentrate around $(\Psi_{\mathbf{B}}, \Psi_2) = (\pi/2, 0)$ indicating a correlation between the two. Going from b = 5 to 10 and to 12 fm, the spread in $\Psi_{\rm B}$ keeps shrinking while the spread in Ψ_2 clear grows with larger b. This is because with increase b, the Ψ_B is mostly from the spectators whose number increases and bears less fluctuations while the Ψ_2 is determined by participants whose number decreases and fluctuates more. This implies a non-monotonic trend of the azimuthal correlations between the magnetic field and the matter geometry. Indeed this can be seen by examining the centrality dependence of the factor R in (3.1). In Fig. 4, we show the computed average values of $\langle \cos[n(\Psi_{\bf B} - \Psi_n)] \rangle$ for varied centralities from event-by-event determination of the B-field direction Ψ_B (at several different spatial points) and the participants harmonics, Ψ_n , n = 1, 2, 3, 4. We find the Ψ_B are most strongly correlated with Ψ_2 , visibly correlated with Ψ_4 while not correlated with $\Psi_{1,3}$. For the angular correlation between Ψ_B and Ψ_2 (which in the optical limit would differ by $\pi/2$ with R=-1), it is smeared out significantly in the very central and very peripheral collisions while stays strong for middle-centrality collisions. This finding bears important implications on observables related with **B**-induced effects such as the charged pair azimuthal correlation due to the CME, the elliptic flow difference between π^+ and $\pi^$ caused by the CMW, and the soft photon emission from the conformal anomaly, as thoroughly discussed in [7]. Our study suggests that the optimal centrality class for search of these strong field effects is that corresponding to impact parameter range $b \sim 8-10$ fm.

4. The Chiral Electric Separation Effect

In this last part we report our recent finding of a new strong field effect called the Chiral Electric Separation Effect (CESE): the generation of axial current in external electric field [17]. It is useful to first remind ourselves of the long known Ohm's law that describes the generation of a vector current in conducting matter as a response to external electric field:

$$\vec{j}_V = \sigma \vec{E},\tag{4.1}$$

where σ is the electric conductivity of the matter with the convention that the electric current is $e\vec{j}_V$. Putting this effect (4.1) together with the CME (1.1) and CSE (1.2), one realizes that there is yet one more possibility that has not been previously discussed, namely the possible generation of an axial current in the electric field. We find this indeed can occur when the matter has both nonzero vector and axial charge density i.e. nonzero μ_V and nonzero μ_A :

$$\vec{j}_A = \chi_e \mu_V \mu_A \vec{E},\tag{4.2}$$

which can be called a *Chiral Electric Separation Effect* (CESE). With this new relation found, one can nicely combine all four effects into the following compact form:

$$\begin{pmatrix} \vec{j}_V \\ \vec{j}_A \end{pmatrix} = \begin{pmatrix} \sigma & \sigma_5 \mu_A \\ \chi_e \mu_V \mu_A & \sigma_5 \mu_V \end{pmatrix} \begin{pmatrix} \vec{E} \\ \vec{B} \end{pmatrix}. \tag{4.3}$$

To intuitively understand how the CESE (4.2) arises, let us consider a conducting system with chiral fermions. When an electric field is applied, the positively/negatively charged fermions will move parallel/anti-parallel to the \vec{E} direction and both contribute to the total vector current as in Eq.(4.1). If $\mu_V > 0$ then there will be more positive fermions (moving along \vec{E}) and if further $\mu_A > 0$ then there will be more right-handed fermions than the left-handed ones: the net result will thus be a net flux of right-handed (positive) fermions moving parallel to \vec{E} . This picture is most transparent in the extreme situation when the system contains only right-handed fermions (i.e. in the limit of $\mu_V = \mu_A > 0$), with both a vector and an axial current concurrently generated in parallel to \vec{E} . The same conclusion can be made when both μ_V and μ_A are negative. In cases with $\mu_V > 0 > \mu_A$ or $\mu_V < 0 < \mu_A$ there will be an axial current generated in anti-parallel to the \vec{E} direction. An explicit example is given in [17] for thermal QED plasma, with the computed CESE conductivity to be

$$\sigma_e = \chi_e \mu_V \mu_A \approx 20.499 \frac{\mu_V \mu_A}{T^2} \frac{T}{e^3 \ln(1/e)}$$
 (4.4)

As seen in Eq.(4.3), with the presence of external electromagnetic fields, the vector and axial densities/currents can mutually induce each other and get entangled together. In particular the new CESE effect introduces nonlinearity (aka the $\mu_V \mu_A$ term) and makes the problem more nontrivial. An linearized analysis of the coupled evolution of the small fluctuations in vector and axial charge densities in the static and homogeneous external \vec{E} , \vec{B} fields shows that in addition to the CMW modes, there are new collective excitations such as the Chiral Electric Wave (CEW) as well as vector and axial density waves: see more details in [17].

Finally we point out that the CESE may induce specific charge azimuthal distribution pattern for created QGP in Cu-Au collisions at RHIC where there is strong in-plane electric field pointing from Au to Cu [24]. Such pattern could in principle be measured.

References

- D. Kharzeev, Phys. Lett. B 633, 260 (2006). D. Kharzeev and A. Zhitnitsky, Nucl. Phys. A 797, 67 (2007). D. E. Kharzeev, L. D. McLerran and H. J. Warringa, Nucl. Phys. A 803, 227 (2008).
 K. Fukushima, D. E. Kharzeev and H. J. Warringa, Phys. Rev. D 78, 074033 (2008). D. E. Kharzeev, Annals Phys. 325, 205 (2010).
- [2] D. T. Son and A. R. Zhitnitsky, Phys. Rev. D **70**, 074018 (2004).
- [3] M. A. Metlitski and A. R. Zhitnitsky, Phys. Rev. D 72, 045011 (2005).
- [4] A. R. Zhitnitsky, Nucl. Phys. A 886, 17 (2012).
- [5] A. Bzdak and V. Skokov, Phys. Lett. B 710, 171 (2012).
- [6] W. T. Deng and X. G. Huang, Phys. Rev. C 85, 044907 (2012).
- [7] J. Bloczynski, X. G. Huang, X. Zhang and J. Liao, Phys. Lett. B 718, 1529 (2013).
- [8] K. Tuchin, Phys. Rev. C 82, 034904 (2010) [Erratum-ibid. C 83, 039903 (2011)].
- [9] V. Voronyuk, V. D. Toneev, W. Cassing, E. L. Bratkovskaya, V. P. Konchakovski and S. A. Voloshin, Phys. Rev. C 83, 054911 (2011).
- [10] L. McLerran and V. Skokov, arXiv:1305.0774 [hep-ph].
- [11] K. Tuchin, arXiv:1305.5806 [hep-ph].
- [12] B. I. Abelev *et al.* [STAR Collaboration], Phys. Rev. Lett. **103**, 251601 (2009). B. I. Abelev *et al.* [STAR Collaboration], Phys. Rev. C **81**, 054908 (2010).
- [13] N. N. Ajitanand, R. A. Lacey, A. Taranenko and J. M. Alexander, Phys. Rev. C 83, 011901 (2011).
- [14] B. Abelev et al. [ALICE Collaboration], Phys. Rev. Lett. 110, 012301 (2013).
- [15] A. Bzdak, V. Koch and J. Liao, Phys. Rev. C 81, 031901 (2010); Phys. Rev. C 82, 054902 (2010);
 Phys. Rev. C 83, 014905 (2011); arXiv:1207.7327 [nucl-th]. B. Muller, A. Schafer and , Phys. Rev. C 82, 057902 (2010). S. Schlichting, S. Pratt and , Phys. Rev. C 83, 014913 (2011). F. Wang, Phys. Rev. C 81, 064902 (2010).
- [16] Y. Burnier, D. E. Kharzeev, J. Liao and H. U. Yee, Phys. Rev. Lett. 107, 052303 (2011); arXiv:1208.2537 [hep-ph].
- [17] X.-G. Huang and J. Liao, Phys. Rev. Lett. 110, 232302 (2013) [arXiv:1303.7192 [nucl-th]].
- [18] D. E. Kharzeev and H. U. Yee, Phys. Rev. D 83, 085007 (2011).
- [19] B. Mohanty [STAR Collaboration], J. Phys. G G 38 (2011) 124023.
- [20] G. Wang [STAR Collaboration], arXiv:1210.5498 [nucl-ex]. H. Ke [STAR Collaboration], J. Phys. Conf. Ser. 389, 012035 (2012) [arXiv:1211.3216 [nucl-ex]].
- [21] J. Steinheimer, V. Koch and M. Bleicher, Phys. Rev. C 86, 044903 (2012). J. Xu, L. -W. Chen,
 C. M. Ko and Z. -W. Lin, Phys. Rev. C 85, 041901 (2012). J. C. Dunlop, M. A. Lisa and P. Sorensen,
 Phys. Rev. C 84, 044914 (2011). A. Bzdak and P. Bozek, arXiv:1303.1138 [nucl-th].
- [22] G. Basar, D. Kharzeev and V. Skokov, Phys. Rev. Lett. 109, 202303 (2012). M. Stephanov and H. -U. Yee, arXiv:1304.6410 [nucl-th].
- [23] J. -P. Blaizot, F. Gelis, J. -F. Liao, L. McLerran and R. Venugopalan, Nucl. Phys. A 873, 68 (2012). J. -P. Blaizot, J. Liao and L. McLerran, arXiv:1305.2119 [hep-ph]. X. -G. Huang and J. Liao, arXiv:1303.7214 [nucl-th].
- [24] Y. Hirono, M. Hongo and T. Hirano, arXiv:1211.1114 [nucl-th].