State-insensitive trapping of Rb atoms: linearly versus circularly polarized lights

Bindiya Arora

Department of Physics, Guru Nanak Dev University, Amritsar, Punjab-143005, India

B. K. Sahoo *

Theoretical Physics Division, Physical Research Laboratory, Ahmedabad-380009, India (Dated: Received date; Accepted date)

We study the cancellation of differential ac Stark shifts in the 5s and 5p states of rubidium atom using the linearly and circularly polarized lights by calculating their dynamic polarizabilities. Matrix elements were calculated using a relativistic coupled-cluster method at the single, double and important valence triple excitations approximation including all possible non-linear correlation terms. Some of the important matrix elements were further optimized using the experimental results available for the lifetimes and static polarizabilities of atomic states. "Magic wavelengths" are determined from the differential Stark shifts and results for the linearly polarized light are compared with the previously available results. Possible scope of facilitating state-insensitive optical trapping schemes using the magic wavelengths for circularly polarized light are discussed. Using the optimized matrix elements, the lifetimes of the 4d and 6s states of this atom are ameliorated.

PACS numbers: 32.60.+i, 37.10.Jk, 32.10.Dk, 32.70.Cs

I. INTRODUCTION

Investigating the properties of rubidium (Rb) atom is of immense interest for a number of applications [1–11]. It is one of the most widely used atom in quantum computational schemes using Rydberg atoms, where the hyperfine states of the ground state of Rb atom are defined as the qubits [4]. It is also used to study quantum phase transitions of mixed-species with degenerate quantum gases [6]. There are several proposals to carry out precision studies in this atom such as constructing ultra-precise atomic clocks [7–9], probing parity nonconservation effects [10], finding its permanent electric dipole moment [11] etc. Also, a number of measurements and calculations of lifetimes for many low-lying states in Rb have been performed over the past few decades [12– 18]. It is found that there are inconsistencies between the calculated and measured values of the lifetimes of atomic states in this atom [18]. In this context, it is necessary to carry out further theoretical studies in this atom.

Due to simple single-core electron structure of this atom, it is adequate to employ advanced many-body methods for precise calculation of its properties which ultimately act as benchmark tests for the experimental measurements [19–21]. In this paper, we determine polarizabilities of the ground 5s and excited 5p states and study the differential ac Stark shifts between these two states. In this process, we also analyse the reduced matrix elements and their accuracies which are further used to estimate precisely the lifetimes of few excited states in this atom. Aim of our present study is to analyse results of differential ac Stark shifts from which we can deduce the magic wavelengths (see below for definition) that are

*Email: bijaya@prl.res.in

of great use in state-insensitive trapping of Rb atoms.

Manipulation of cold and ultracold Rb atoms has been widely done by using optical traps [22, 23]. For a number of applications (such as atomic clocks and quantum computing [24, 25]), it is often desirable to optically trap the neutral atoms without affecting the internal energylevel spacing for the atoms. However in an experimental set up, the interaction of an atom with the externally applied oscillating electric field of the trapping beam causes ac Stark shifts of the atomic levels inevitably. For any two internal states of an atom, the Stark shifts caused due to the trap light are in general different which affects the fidelity of the experiments [26, 27]. Katori et al. [28] proposed the idea of tuning the trapping laser to a magic wavelength, " λ_{magic} ", at which the differential ac Stark shifts of the transition is terminated. Using this approach the magic wavelength for the $5s^2 {}^1S_0^0 - 5s5p {}^3P_0^0$ transition in ⁸⁷Sr was determined with a high precision to be $813.42735(40) \ nm \ [29]$. McKeever *et al.* demonstrated the state-insensitive trapping of Cs at $\lambda_{\text{magic}} \approx$ $935 \, nm$ while still maintaining a strong coupling with the $6s_{1/2} - 6p_{3/2}$ transition [30]. Arora et al. [31] calculated the magic wavelengths for the np-ns transitions for other alkali atoms (from Na to Cs) by calculating dynamic polarizabilities using a relativistic coupled-cluster (RCC) method. Theoretical values for these quantities were calculated at wavelengths where the ac polarizabilities for two states involved in the transition cancel. The data in Ref. [31] provides a wide range of magic wavelengths for the alkali-metal atoms trapped in linearly polarized light by evaluating electric dipole (E1) matrix elements obtained by linearized RCC method. In this paper, we try to evaluate these matrix elements considering all possible non-linear terms in the RCC method. In addition, we would like to optimize the matrix elements using the precisely known experimental results of lifetimes and static polarizabilities for different atomic states and re-investigate the above reported magic wavelengths in the considered atom. It is also reported in Ref. [31] that trapping Rb atoms in the linearly polarized light offers only a few suitable magic wavelengths for the state-insensitive scheme. This persuades us to look for more plausible cases for constructing state-insensitive traps of Rb atoms using the circularly polarized light. Using the circularly polarized light may be advantageous owing to the dominant role played by vector polarizabilities (which are absent in the linearly polarized light) in estimating the ac Stark shifts. Moreover, these vector polarizabilities act as "fictitious magnetic fields", turning the ac Stark shifts to the case analogous to the Zeeman shifts [32, 33].

This paper is organized as follows, in sections II and III, we discuss in brief the theory of dipole polarizability and method used for calculating them precisely. In section IV, we first discuss in detail the evaluation of matrix elements used for precise estimation of polarizability and then present our magic wavelengths first for the linearly polarized light following which for the circularly polarized light. Unless stated otherwise, we use the conventional system of atomic units (au), in which e, m_e , $4\pi\epsilon_0$, and the reduced Planck constant \hbar have the numerical value 1 throughout this paper.

II. THEORY OF DIPOLE POLARIZABILITY

The v^{th} energy level of an atom placed in a static electric field \mathcal{E} can be expressed using a time-independent perturbation theory as [34]

$$E_v = E_v^{\ 0} + \sum_{k \neq v} \frac{|\langle \psi_v | V | \psi_k \rangle|^2}{E_v^{\ 0} - E_k^{\ 0}} + \cdots, \tag{1}$$

where ${E_i}^0$ s are the unperturbed energy levels in the absence of electric field, k represent the intermediate states allowed by the dipole selection rules and $V=-D\cdot\mathcal{E}$ is the interaction Hamiltonian with D as the electric-dipole operator. Since the first-order correction to the energy levels is zero in the present case, therefore we can approximate the energy shift at the second-order level for a weak field \mathcal{E} and write it in terms of dipole moments p

$$\Delta E_v = E_v - E_v^{\ 0} \simeq \sum_{k \neq v} \frac{(p^*)_{vk}(p)_{kv}}{\delta E_{vk}} \mathcal{E}^2, \tag{2}$$

where $\delta E_{vk} = (E_v^0 - E_k^0)$ and $(p)_{vk} = \langle \psi_v | D | \psi_k \rangle$ is the E1 amplitude between $|\psi_v\rangle$ and $|\psi_k\rangle$ states. A more traditional notation of the above equation is given by

$$\Delta E_v = -\frac{1}{2}\alpha_v \mathcal{E}^2,\tag{3}$$

where α_v is known as the static polarizability of the v^{th} state which is written as

$$\alpha_v = -2\sum_{k \neq v} \frac{(p^*)_{vk}(p)_{kv}}{\delta E_{vk}}.$$
(4)

If the applied field is frequency-dependent (ac field), then we can still express the change in energy as $\Delta E_v = -\frac{1}{2}\alpha_v \mathcal{E}^2$ with α_v as a function of frequency given by

$$\alpha_v(\omega) = -\sum_{k \neq v} (p^*)_{vk}(p)_{kv} \left[\frac{1}{\delta E_{vk} + \omega} + \frac{1}{\delta E_{vk} - \omega} \right]. (5)$$

Since $\alpha_v(\omega)$ also depends on angular momentum j and m_j values of the given atomic state, it is customary to express them in a different form with m_j dependent factors and m_j independent factors. Therefore, $\alpha_v(\omega)$ is further rewritten as [35]

$$\alpha_v(\omega) = \alpha_v^0(\omega) + \mathcal{A}\cos\theta_k \frac{m_j}{j} \alpha_v^1(\omega)$$

$$+ \left\{ \frac{3\cos^2\theta_p - 1}{2} \right\} \frac{3m_j^2 - j(j+1)}{j(2j-1)} \alpha_v^2(\omega), (6)$$

where \mathcal{A} , θ_k and θ_p define degree of circular polarization, angle between wave vector of the electric field and z-axis and angle between the direction of polarization and z-axis, respectively. Here $\mathcal{A}=0$ for the linearly polarized light implying there is no vector component present in this case; otherwise $\mathcal{A}=1$ for the right-handed and $\mathcal{A}=-1$ for the left-handed circularly polarized light. In the absence of magnetic field (or in weak magnetic field), we can choose $\cos(\theta_k)=\cos(\theta_p)=1$. Here m_j independent factors α_v^0 , α_v^1 and α_v^2 are known as scalar, vector and tensor polarizabilities, respectively. In terms of the reduced matrix elements of dipole operator they are given by [35]

$$\alpha_{v}^{0}(\omega) = \frac{1}{3(2j_{v}+1)} \sum_{j_{k}} |\langle \psi_{v} \parallel D \parallel \psi_{k} \rangle|^{2} \\ \times \left[\frac{1}{\delta E_{kv} + \omega} + \frac{1}{\delta E_{kv} - \omega} \right], \tag{7}$$

$$\alpha_{v}^{1}(\omega) = -\sqrt{\frac{6j_{v}}{(j_{v}+1)(2j_{v}+1)}} \sum_{j_{k}} \left\{ \begin{array}{c} j_{v} & 1 & j_{v} \\ 1 & j_{k} & 1 \end{array} \right\} \\ (-1)^{j_{v}+j_{k}+1} |\langle \psi_{v} \parallel D \parallel \psi_{k} \rangle|^{2} \\ \times \left[\frac{1}{\delta E_{kv} + \omega} - \frac{1}{\delta E_{kv} - \omega} \right] \tag{8}$$

$$\alpha_{v}^{2}(\omega) = -2\sqrt{\frac{5j_{v}(2j_{v}-1)}{6(j_{v}+1)(2j_{v}+1)(2j_{v}+3)}} \\ \sum_{j_{k}} \left\{ \begin{array}{c} j_{v} & 2 & j_{v} \\ 1 & j_{k} & 1 \end{array} \right\} (-1)^{j_{v}+j_{k}+1} |\langle \psi_{v} \parallel D \parallel \psi_{k} \rangle|^{2} \\ \times \left[\frac{1}{\delta E_{kv} + \omega} + \frac{1}{\delta E_{kv} - \omega} \right]. \tag{9}$$

For $\omega=0$, the results will correspond to the static polarizabilities which clearly suggests that α_v^1 is zero for the static case.

III. METHOD OF CALCULATIONS

To calculate wave functions in Rb atom, we first obtain Dirac-Fock (DF) wave function for the closed-shell configuration [4 p^6] which is given by $|\Phi_0\rangle$. Then the DF wave function for atomic states with one valence configuration are defined as

$$|\Phi_v\rangle = a_v^{\dagger} |\Phi_0\rangle, \tag{10}$$

where a_v^{\dagger} represents addition of the valence orbital, denoted by v, with $|\Phi_0\rangle$. The exact atomic wave function $(|\Psi_v\rangle)$ for such a configuration is determined, accounting correlation effects in the RCC framework, by expressing [36]

$$|\Psi_v\rangle = e^T \{1 + S_v\} |\Phi_v\rangle, \tag{11}$$

which in linear form is given by

$$|\Psi_v\rangle \approx \{1 + T + S_v\}|\Phi_v\rangle.$$
 (12)

Here T and S_v operators account excitations of the electrons from the core orbitals alone and valence orbital together with core orbitals, respectively. In the present paper, we consider Eq. (11) instead of Eq. (12) as was taken before in our previous calculations [31]. We consider here only single, double (CCSD method) and important triple excitations (known as CCSD(T) method from $|\Phi_0\rangle$ and $|\Phi_v\rangle$.

The excitation amplitudes for the T operators are determined by solving

$$\langle \Phi_0^* | \{ \widehat{He^T} \} | \Phi_0 \rangle = 0, \tag{13}$$

where $|\Phi_0^*\rangle$ represents singly and doubly excited configurations from $|\Phi_0\rangle$. Similarly, the excitation amplitudes for the S_v operators are determined by solving

$$\langle \Phi_v^* | \{ \widehat{He^T} \} \{ 1 + S_v \} | \Phi_v \rangle = \langle \Phi_v^* | S_v | \Phi_v \rangle \Delta E_v^{att}, (14)$$

taking $|\Phi_v^*\rangle$ as the singly and doubly excited configurations from $|\Phi_v\rangle$. The above equation is solved simultaneously with the calculation of attachment energy ΔE_v^{att} for the valence electron v using the expression

$$\Delta E_v^{att} = \langle \Phi_v | \{ \widehat{H} \widehat{e^T} \} \{ 1 + S_v \} | \Phi_v \rangle. \tag{15}$$

The triples effect are incorporated through the calculation of ΔE_v^{att} by including valence triple excitation amplitudes perturbatively (e.g. see [37] for the detailed discussion).

To determine polarizabilities, we divide various correlation contributions to it into three parts as

$$\alpha_v^{\lambda} = \alpha_v^{\lambda}(c) + \alpha_v^{\lambda}(vc) + \alpha_v^{\lambda}(v),$$
 (16)

where $\lambda=0,\ 1$ and 2 represents scalar, vector and tensor polarizabilities, respectively, and the notations $c,\ vc$ and v in the parentheses correspond to core, core-valence and

valence correlations, respectively. The core contributions to vector and tensor polarizabilities are zero.

We determine the valence correlation contributions to the polarizability in the sum-over-states approach [38] by evaluating their matrix elements by our CCSD(T) method and using the experimental energies [39–41] for the important intermediate states. Contributions from the higher excited states and continuum are accounted from the following expression

$$\alpha_v^{\lambda} = C_{\lambda} \langle \Psi_v | D | \Psi_v^{(1)} \rangle, \tag{17}$$

where C_{λ} are the corresponding angular factors for different values of λ and $|\Psi_{v}^{(1)}\rangle$ is treated as the first order wave function to $|\Psi_{v}\rangle$ due to the dipole operator D [42] at the third order many-body perturbation (MBPT(3) method) level and given as α_{v}^{λ} (tail). Also, contributions from the core and core-valence correlations are estimated using this procedure.

We calculate the reduced matrix elements of D between states $|\Psi_f\rangle$ and $|\Psi_i\rangle$, to be used in the sum-over-states approach, from the following RCC expression

$$\langle \Psi_f || D || \Psi_i \rangle = \frac{\langle \Phi_f || \{1 + S_f^{\dagger}\} \overline{D} \{1 + S_i\} || \Phi_i \rangle}{\sqrt{\mathcal{N}_f \mathcal{N}_i}}, (18)$$

where $\overline{D}=e^{T^{\dagger}}De^{T}$ and $\mathcal{N}_{v}=\langle\Phi_{v}|e^{T^{\dagger}}e^{T}+S_{v}^{\dagger}e^{T^{\dagger}}e^{T}S_{v}|\Phi_{v}\rangle$ involve two non-truncating series in the above expression. Calculation procedures of these expressions are discussed in detail elsewhere [43, 44].

IV. RESULTS AND DISCUSSION

Our aim is to determine the magic wavelengths for the linearly and circularly polarized electric fields for the $5s-5p_{1/2,3/2}$ transitions in Rb atom. To determine these wavelengths precisely, we need accurate values of polarizabilities which depend upon the excitation energies and the E1 matrix elements between the intermediate states of the corresponding states. In this respect, we first present below the E1 matrix elements between different transitions and discuss their accuracies. Then we overview the current status of the polarizabilities reported in literature and compare our results with them. These results are further used to determine the magic wavelengths for both the linearly and circularly polarized lights.

A. Matrix elements

The matrix elements of Rb atom have been reported several times previously [11, 18, 26, 31, 45–48]. We present these results from our calculations in Table I using the DF and CCSD(T) methods; the differences in the results imply the amount of correlation effects involved to

TABLE I: Absolute values of E1 matrix elements in Rb atom in ea_0 using the Dirac-Fock (DF) and CCSD(T) methods. Uncertainties in the CCSD(T) results are given in the parentheses.

Transition	DF	CCSD(T)
$5s_{1/2} \to 5p_{1/2}$	4.819	4.26(3)
$5s_{1/2} \to 6p_{1/2}$	0.382	0.342(2)
$5s_{1/2} \to 7p_{1/2}$	0.142	0.118(1)
$5s_{1/2} \to 8p_{1/2}$	0.078	0.061(5)
$5s_{1/2} \to 9p_{1/2}$	0.052	0.046(3)
$5s_{1/2} \to 5p_{3/2}$	6.802	6.02(5)
$5s_{1/2} \to 6p_{3/2}$	0.605	0.553(3)
$5s_{1/2} \to 7p_{3/2}$	0.237	0.207(2)
$5s_{1/2} \to 8p_{3/2}$	0.135	0.114(2)
$5s_{1/2} \to 9p_{3/2}$	0.091	0.074(2)
$5p_{1/2} \to 6s_{1/2}$	4.256	4.144(3)
$5p_{1/2} \to 7s_{1/2}$	0.981	0.962(4)
$5p_{1/2} \to 8s_{1/2}$	0.514	0.507(3)
$5p_{1/2} \to 9s_{1/2}$	0.337	0.333(1)
$5p_{1/2} \to 10s_{1/2}$	0.239	0.235(1)
$5p_{1/2} \to 4d_{3/2}$	9.046	8.07(2)
$5p_{1/2} \to 5d_{3/2}$	0.244	1.184(3)
$5p_{1/2} \to 6d_{3/2}$	0.512	1.002(3)
$5p_{1/2} \to 7d_{3/2}$	0.447	0.75(2)
$5p_{1/2} \to 8d_{3/2}$	0.366	0.58(2)
$5p_{1/2} \to 9d_{3/2}$	0.304	0.45(1)
$5p_{3/2} \to 6s_{1/2}$	6.186	6.048(5)
$5p_{3/2} \to 7s_{1/2}$	1.392	1.363(4)
$5p_{3/2} \to 8s_{1/2}$	0.726	0.714(3)
$5p_{3/2} \to 9s_{1/2}$	0.476	0.468(2)
$5p_{3/2} \to 10s_{1/2}$	0.338	0.330(2)
$5p_{3/2} \to 4d_{3/2}$	4.082	3.65(2)
$5p_{3/2} \to 5d_{3/2}$	0.157	0.59(2)
$5p_{3/2} \to 6d_{3/2}$	0.255	0.48(2)
$5p_{3/2} \to 7d_{3/2}$	0.217	0.355(4)
$5p_{3/2} \to 8d_{3/2}$	0.176	0.272(3)
$5p_{3/2} \to 9d_{3/2}$	0.145	0.212(2)
$5p_{3/2} \to 4d_{5/2}$	12.24	10.96(4)
$5p_{3/2} \to 5d_{5/2}$	0.493	1.76(3)
$5p_{3/2} \rightarrow 6d_{5/2}$	0.778	1.42(3)
$5p_{3/2} \to 7d_{5/2}$	0.658	1.06(2)
$5p_{3/2} \to 8d_{5/2}$	0.530	0.81(1)
$5p_{3/2} \to 9d_{5/2}$	0.417	0.593(5)

evaluate these matrix elements. We also give uncertainties in the CCSD(T) results mentioned in the parentheses in the same table. The contributions to these uncertainties come from the neglected triple excitations in the RCC method and from the incompleteness of the used basis functions. The uncertainty contribution from the former is estimated from the differences between the CCSD and CCSD(T) results. Some of the important matrix elements are determined more precisely below from the available experimental lifetime results of atomic states involving only one (strong) transition channel. However in case there are more than one (strong) decay channels associated with an atomic state, it would be intricate to obtain the matrix elements precisely but have been done by optimizing these values to reproduce the experimen-

TABLE II: Scalar polarizability of the 5s state in Rb (in au). Uncertainties in the results are given in the parentheses.

Contribution	E1 amplitude	Contribution to α_v^0
$\alpha_{5s_{1/2}}(v)$		
$5s_{1/2} \rightarrow 5p_{1/2}$	4.227(6)	103.92(1)
$5s_{1/2} \to 6p_{1/2}$	0.342(2)	0.361
$5s_{1/2} \to 7p_{1/2}$	0.118(1)	0.037
$5s_{1/2} \to 8p_{1/2}$	0.061(5)	0.009
$5s_{1/2} \to 9p_{1/2}$	0.046(3)	0.005
$5s_{1/2} \to 5p_{3/2}$	5.977(9)	203.92(4)
$5s_{1/2} \to 6p_{3/2}$	0.553(3)	0.940°
$5s_{1/2} \rightarrow 7p_{3/2}$	0.207(2)	0.112
$5s_{1/2} \to 8p_{3/2}$	0.114(2)	0.032
$5s_{1/2} \to 9p_{3/2}$	0.074(2)	0.013
$\alpha_{5s_{1/2}}(c)$		9.1(5)
$\alpha_{5s_{1/2}}(vc)$		-0.26(2)
$\alpha_{5s_{1/2}}(\text{tail})$		$0.11(1)^{'}$
Total		318.3(6)

TABLE III: Dynamic polarizability of the 5s state in Rb (in au) at $\lambda = 1064$ nm. Uncertainties in the results are given in the parentheses.

Contribution	E1 amplitude	Contribution to α_v^0
$\alpha_{5s_{1/2}}(v)$		
$5s_{1/2} \to 5p_{1/2}$	4.227(6)	235.24(3)
$5s_{1/2} \to 6p_{1/2}$	0.342(2)	0.428
$5s_{1/2} \to 7p_{1/2}$	0.118(1)	0.041
$5s_{1/2} \to 8p_{1/2}$	0.061(5)	0.010
$5s_{1/2} \to 9p_{1/2}$	0.046(3)	0.006
$5s_{1/2} \to 5p_{3/2}$	5.977(9)	441.14(8)
$5s_{1/2} \to 6p_{3/2}$	0.553(3)	1.114
$5s_{1/2} \rightarrow 7p_{3/2}$	0.207(2)	0.127
$5s_{1/2} \rightarrow 8p_{3/2}$	0.114(2)	0.035
$5s_{1/2} \to 9p_{3/2}$	0.074(2)	0.014
$\alpha_{5s_{1/2}}(c)$		9.3(5)
$\alpha_{5s_{1/2}}(vc)$		-0.26(2)
$\alpha_{5s_{1/2}}$ (tail)		0.12(1)
Total		687.3(5)
Experiment [52]		769(61)

tal lifetimes in conjunction with the experimental static polarizabilities of different atomic states as discussed below.

In order to evaluate the magnitude of the $5s \to 5p_{1/2}$ E1 transition matrix element, we use the measured lifetime of the $5p_{1/2}$ state which was reported as 27.75(8) ns in Ref. [49]. Using the fact that the $5p_{1/2}$ state decays only to the 5s state, the line strength of the $5s \to 5p_{1/2}$ transition can be obtained by combining this measured

TABLE IV: Scalar polarizability of the $5p_{1/2}$ state in Rb (in au). Uncertainties in the results are given in the parentheses.

Contribution	E1 amplitude	Contribution to α_v^0
$\alpha_{5p_{1/2}}(v)$		
$5s_{1/2} \to 5p_{1/2}$	4.227(6)	-103.92(1)
$5p_{1/2} \to 6s_{1/2}$	4.144(3)	166.32(1)
$5p_{1/2} \to 7s_{1/2}$	0.962(4)	4.93
$5p_{1/2} \to 8s_{1/2}$	0.507(3)	1.14
$5p_{1/2} \to 9s_{1/2}$	0.333(1)	0.452
$5p_{1/2} \to 10s_{1/2}$	0.235(1)	0.215
, ,		
$5p_{1/2} \to 4d_{3/2}$	8.069(2)	702.89(3)
$5p_{1/2} \to 5d_{3/2}$	1.184(3)	7.816(1)
$5p_{1/2} \to 6d_{3/2}$	1.002(3)	4.560
$5p_{1/2} \to 7d_{3/2}$	0.75(2)	2.325(1)
$5p_{1/2} \to 8d_{3/2}$	0.58(2)	1.320(1)
$5p_{1/2} \rightarrow 9d_{3/2}$	0.45(1)	0.770
$\alpha_{5p_{1/2}}(c)$		9.1(5)
$\alpha_{5p_{1/2}}(vc)$		~ 0.0
$\alpha_{5p_{1/2}}(\text{tail})$		12.6(1.0)
F1/2(· · · /		- (- /
Total		810.5(1.1)

lifetime with the experimental wavelength ($\lambda = 7949.8$ A) of the corresponding transition. The value of the E1 matrix element of the $5s \rightarrow 5p_{1/2}$ transition is obtained from this result as 4.227(6) au. Similarly, it is possible to deduce the magnitude of the E1 matrix element of the $5s \rightarrow 5p_{3/2}$ transition by combining the measured lifetime of the $5p_{3/2}$ state, reported as 26.25(8) ns [49], with its experimental wavelength (7802.4 Å). However, the $5p_{3/2}$ state has non-zero transition probabilities to the 5s and $5p_{1/2}$ states via the allowed E1 and the forbidden M1 and E2 channels. We found from our calculations that the transition probabilities through the forbidden channels are very small and negligibly influence the lifetime of the $5p_{3/2}$ state; in fact lies within the reported experimental error bar. Neglecting these contributions, we extract the E1 matrix element of the $5s \rightarrow 5p_{3/2}$ transition to be 5.977(9) au.

The estimated E1 matrix elements for the 5s-5p transitions from the experimental data are in close agreement with our calculated results within the predicted uncertainties. These results are further used, along with other matrix elements obtained from the CCSD(T) method, to calculate of polarizabilities of the 5s and 5p states. In Table II, we list the polarizability of the 5s state as 318.3(6) au along with the detailed breakdown of the various contributions. The most precise experimental result reported for this quantity as 318.79(1.42) au [50] is in excellent agreement with our result. As shown in Table II, the dominant contributions to the 5s state polarizability are from the 5s - 5p transitions following a significant contribution from the core correlation. We have calculated core correlation contribution using the MBPT(3) method and the given uncertainty is estimated by scaling

TABLE V: Scalar and tensor polarizabilities of the $5p_{3/2}$ state in Rb (in au). Uncertainties in the results are given in the parentheses.

Contribution	E1 amplitude	α_v^0	α_v^2
$\alpha_{5p_{1/2}}(v)$			
$5p_{3/2} \to 5s_{1/2}$	5.977(9)	-101.96(2)	101.96(2)
$5p_{3/2} \to 6s_{1/2}$	6.048(5)	182.89(2)	-182.89(2)
$5p_{3/2} \to 7s_{1/2}$	1.363(4)	$5.03\hat{6}$	-5.036
$5p_{3/2} \to 8s_{1/2}$	0.714(3)	1.149	-1.149
$5p_{3/2} \rightarrow 9s_{1/2}$	0.468(2)	0.453	-0.453
$5p_{3/2} \to 10s_{1/2}$	0.330(2)	0.215	-0.215
$5p_{3/2} \to 4d_{3/2}$	3.65(2)	74.52(1)	59.62(1)
$5p_{3/2} \rightarrow 5d_{3/2}$	0.59(2)	0.988	0.791
$5p_{3/2} \rightarrow 6d_{3/2}$	0.48(2)	0.531	0.425
$5p_{3/2} \rightarrow 7d_{3/2}$	0.355(4)	0.264	0.211
$5p_{3/2} \rightarrow 8d_{3/2}$	0.272(3)	0.147	0.118
$5p_{3/2} \to 9d_{3/2}$	0.212(2)	0.086	0.069
$5p_{3/2} \to 4d_{5/2}$	10.89(1)	663.4(5)	-132.7(1)
$5p_{3/2} \rightarrow 4a_{5/2} 5p_{3/2} \rightarrow 5d_{5/2}$	1.76(3)	8.792(5)	-1.758(1)
$5p_{3/2} \rightarrow 6d_{5/2} 5p_{3/2} \rightarrow 6d_{5/2}$	1.42(3)	4.647(3)	-0.929(1)
$5p_{3/2} \rightarrow 7d_{5/2}$ $5p_{3/2} \rightarrow 7d_{5/2}$	1.06(2)	2.353(1)	-0.471
$5p_{3/2} \rightarrow 8d_{5/2}$	0.81(1)	1.304	-0.261
$5p_{3/2} \rightarrow 9d_{5/2}$ $5p_{3/2} \rightarrow 9d_{5/2}$	0.593(5)	0.677	-0.135
$\alpha_{5p_{3/2}}(c)$	0.000(0)	9.1(5)	0.0
$\alpha_{5p_{3/2}}(vc)$		~ 0.0	~ 0.0
		13.40(1.5)	-3.15(50)
$\alpha_{5p_{3/2}}(\text{tail})$		19.40(1.9)	-3.13(30)
Total		969 0(1.7)	165.0(5)
rotar		868.0(1.7)	-165.9(5)

the wave functions. Our result for the core contribution is in very good agreement with the result obtained using the random phase approximation (RPA) [51]. Consistency in the estimated 5s polarizability value obtained using the $5s \to 5p_{1/2}$ and $5s \to 5p_{3/2}$ matrix elements, which are obtained from the experimental lifetimes of the 5p states, and experimental polarizability result suggests that both these matrix elements are very accurate. In order to test the accuracy of our results further we reproduce the dynamic polarizability of the 5s state at $\lambda = 1064 \ nm$ whose experimental value is reported as 769(61) au [52]. As shown in Table III our result shows a large discrepancy with the experimental measurement. Even after replacing the above E1 matrix elements with the calculated CCSD(T) results, which are slightly larger in magnitude, the polarizability result still does not agree within the experimental error bar. Therefore, it would be instructive to perform another measurement of this dynamic polarizability to assert this result.

It seems from the above analysis that the calculated E1 matrix elements using the CCSD(T) method are reasonably accurate and can be further employed to obtain the polarizabilities of the 5p states. However, we can calculate the polarizabilities of the 5p states even more precisely if the uncertainties in the dominant contributing E1 matrix elements of the $6s \rightarrow 5p_{1/2,3/2}$,

TABLE VI: Comparison of lifetimes (in ns) of three excited states in Rb atom from various theoretical and experimental studies.

Level	Reco	Other theory ^a	Expt.
$4d_{3/2}$	82.30(17)	83.0(8)	$86(6)^b$
$4d_{5/2}$	89.32(16)	89.4(9)	$94(6)^{b}$
$6s_{1/2}$	45.44(8)	45.4(1)	$45.57(17)^c$

Refs: a [18], bRef. [12], Ref. [14].

 $4d_{3/2} \rightarrow 5p_{1/2,3/2}$ and $4d_{5/2} \rightarrow 5p_{3/2}$ transitions are pushed down further. In order to do so, we evaluate the lifetime of the 6s state using our calculated matrix elements as 4.144(3) and 6.048(5) in au of the $6s-5p_{1/2}$ and $6s-5p_{3/2}$ transitions, respectively. We obtain its lifetime as 45.44(8) ns against the experimental result 45.57(17) ns [14] with branching ratios 34% to the $5p_{1/2}$ state and 66% to the $5p_{3/2}$ state neglecting the observed insignificant transition probabilities to the 5s and 4d states. Since we are able to obtain more precise lifetime for the 6s state using our calculated matrix elements than the measurement, we assume these calculated E1 matrix elements are more precise than what we would have obtained from the known experimental lifetime result.

We would further like to use the above E1 matrix elements to produce the experimental polarizability of the $5p_{1/2}$ state from which we anticipate to estimate the E1 matrix element of the $5p_{1/2} \rightarrow 4d_{3/2}$ transition accurately. Since no direct measurement of the polarizability of the $5p_{1/2}$ state is known to us from the literature, we use the differential polarizability of the $5s \rightarrow 5p_{1/2}$ transition which is reported as 492.20(7) au [53]. In fact, using the differential polarizability here is advantageous for the following three reasons: (i) we have already determined the polarizability of the 5s state precisely, (ii) the differential polarizability is not affected by the uncertainty of the core correlation contribution, and (iii) precise values of few important matrix elements contributing towards the 5p state polarizability are known to some extent from the above analysis. By adding the experimental differential polarizability with the precisely known polarizability of the 5s state we consider the experimental $5p_{1/2}$ state polarizability as 810.6(6) au; indeed this result will not meddle the above advantages. We find from our calculations that the E1 matrix elements of the $5p_{1/2} - 5s$, $5p_{1/2}-6s$, and $5p_{1/2}-4d_{3/2}$ transitions have crucial contributions to the $5p_{1/2}$ state polarizability. Substituting the precisely known values of the first two elements to reproduce the experimental $5p_{1/2}$ polarizability result, the E1 matrix element of the $5p_{1/2} \rightarrow 4d_{3/2}$ transition is set as 8.069(2) au. This agrees well with our calculated result 8.07(2) au. From this analysis, we estimate theoretical value of the $5p_{1/2}$ state polarizability to be 810.5(1.1)au; contributions from various parts are given explicitly in Table IV.

It can be noticed that the $4d_{5/2}$ state has only one allowed decay channel to the $5p_{3/2}$ state. Therefore if the

lifetime of the $4d_{5/2}$ state is known precisely then the E1 matrix element of the $5p_{3/2} \rightarrow 4d_{5/2}$ transition can be estimated accurately from this data. There are two experimental results for the lifetime of the $4d_{5/2}$ state reported as 89.5 [54] and 94(6) ns [12]. From the former result which is the latest, we deduce the E1 matrix element of the above transition to be about 10.89 au which reasonably agrees with our CCSD(T) result 10.94(6) au. Matrix element obtain from the later lifetime data gives much lower absolute value with very large uncertainty compared to our calculated result which is not of our interest. Similarly, the lifetimes of the $4d_{3/2}$ state are reported as 83.4 ns [54] and 86(6) ns [12]. The $4d_{3/2}$ state has two strong allowed decay channels to the $5p_{1/2}$ and $5p_{3/2}$ states. By combining the above E1 matrix element for the $5p_{1/2} \rightarrow 4d_{3/2}$ transition and the lifetime of the $4d_{3/2}$ state as $83.4 \, ns$ (the reason for not considering the other value is same as cited above), we predict the E1 matrix element of the $5p_{3/2} \rightarrow 4d_{3/2}$ transition to be about 3.5 au. In order to find this matrix element more precisely, we use the experimental results for the scalar and tensor polarizabilities of the $5p_{3/2}$ state which are reported as 857(10)and -163(3) in au [55], respectively. Our calculation shows that the major contributions to these polarizabilities come from the matrix elements of the $5p_{3/2} \rightarrow 5s_{1/2}$, $5p_{3/2} \rightarrow 6s_{1/2}, 5p_{3/2} \rightarrow 4d_{3/2}$ and $5p_{3/2} \rightarrow 4d_{5/2}$ transitions. From the sensitivity in the given precision of the E1 matrix element of the $5p_{3/2} \rightarrow 4d_{3/2}$ transition to be able to reproduce the scalar and tensor polarizabilities in their respective error bars, we get a lower bound for this matrix element as 3.6 au. Without any loss of quality, we retain our CCSD(T) result, i.e. 3.65(2) au, as the most precise value for this matrix element. Using these optimized results and the combined experimental values of the scalar and tensor polarizabilities of the $5p_{3/2}$ state, we get the best value for the E1 matrix element of the $5p_{3/2} \rightarrow 4d_{5/2}$ transition to be 10.89(1) au.

Now we list below the optimized E1 matrix elements (in au) obtained from the above analysis apart from our calculated results as:

$$\langle 5s||D||5p_{1/2}\rangle = 4.227(6)$$

$$\langle 5s||D||5p_{3/2}\rangle = 5.977(9)$$

$$\langle 5p_{1/2}||D||4d_{3/2}\rangle = 8.069(2)$$

$$\langle 5p_{3/2}||D||4d_{5/2}\rangle = 10.89(1). \tag{19}$$

B. Lifetimes of few excited states

Since we are now able to estimate some of the E1 matrix elements more precisely than the previously known results, we would like to use them further to estimate lifetimes of first few excited states in Rb atom accurately. The matrix elements for the $\langle 5s||D||5p_{1/2}\rangle$ and $\langle 5s||D||5p_{3/2}\rangle$ transitions were obtained from the lifetime measurements, so we still consider the most accurately known lifetimes of the $5p_{1/2}$ and $5p_{3/2}$ states from the experiment as 27.75(8) ns and 26.25(8) ns, respectively.

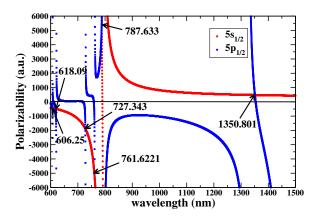


FIG. 1: (color online) Magic wavelengths identified by arrows for the $5p_{1/2} - 5s$ transition in Rb using the linearly polarized ligh

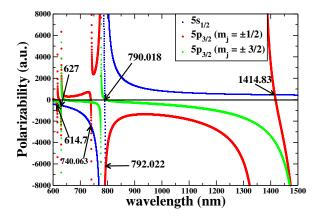


FIG. 2: (color online) Magic wavelengths identified by arrows for the $5p_{3/2}-5s$ transition in Rb using the linearly polarized light.

We now determine the lifetimes of the 4d and 6s states using the E1 matrix elements listed in Eq. (19) and from our calculations which are given in Table I. The estimated lifetimes are mentioned in Table VI as recommend (Reco) values and compared with the other available experimental and theoretical results in the same table.

C. Status of the polarizability results

To affirm the broad interest of studying polarizabilities in Rb atom, we discuss briefly below about various experimental and theoretical works in the evaluation of polarizabilities of the 5s and 5p states reported so far in the Rb atom. There were several measurements carried out on Stark shifts in Rb atom almost two decades ago [53, 56-58] from which the polarizabilities of the 5s ground state and few excited states were estimated. Hunter and coworkers had observed the dc Stark shifts

TABLE VII: Comparison of the static and ac polarizabilities (in au) in Rb atom for the 5s, $5p_{1/2}$ and $5p_{3/2}$ states with other experiments and theory.

			•	
	α_{5s}^0	$\alpha^{0}_{5p_{1/2}}$	$\alpha^{0}_{5p_{3/2}}$	$\alpha_{5p_{3/2}}^2$
Present	318.3(6)	810.5(1.1)	868.0(1.7)	-165.9(5)
Other	317.39^{a}	805^{d}	867^{d}	-167^{d}
Other	$318.6(6)^b$	807^{e}	870^{e}	-171^{e}
Exp.	$318.79(1.42)^c$	$810.6(6)^f$	$857(10)^g$	$-163(3)^g$
References: ^a [62] ^b [63]				

References: ^a [62]
^b [63]
^c [50]
^d [31]
^e [64]
^f [53, 65]
^g [55]

TABLE VIII: Magic wavelengths $\lambda_{\rm magic}$ for the linearly polarized light above 600 nm for the $5p_{1/2}-5s$ and $5p_{3/2}-5s$ transitions in Rb and the corresponding values of polarizabilities at the magic wavelengths. The wavelengths (in vacuum) are given in nm and polarizabilities are given in au. The given m_j values correspond to the 5p states.

Transition	$5p_{1/2} - 5s$		
$ m_j $	$\lambda_{ m magic}$	$\lambda_{\rm magic} {\rm Ref.} [31]$	$\alpha(\lambda_{\mathrm{magic}})$
1/2	606.25(1)	606.2(1)	-443.3
1/2	618.09(2)	617.7(7)	-490
1/2	727.343(2)	727.35(1)	-1876
1/2	761.6221(2)	761.5(1)	-5270
1/2	787.633(2)	787.6(1)	5382
1/2	1350.801(9)	1350.9(5)	475.5
ransition	$5p_{3/2} - 5s$	•	

 λ_{magic} Ref. [31] $\alpha(\lambda_{\rm magic})$ $|m_i|$ λ_{magic} 1/2614.70(1)614.7(1)-4773/2626.62(3) 626.2(9)-5291/2627.70(1)627.3(5)-5341/2740.063(2) 740.07(1)-24931/2775.868(1) 775.84(1)-200303/2775.8228(2)775.77(3)-199173/2790.018(2) 789.98(2) 53 1/2792.022(1) 792.00(1)-69731/21414.83(3)1414.8(5)455

of the D1 line in Rb using a pair of cavity stabilized diode lasers locked to resonance signals [53, 56, 57]. In another work, Tanner and Wieman had used a crossed-beam laser spectroscopy with frequency stabilized laser diodes to measure the differential Stark shift of D2 line [58]. Marrus $et\ al.$ had used a atomic beam method long ago to measure the Stark shift from which both the scalar and tensor polarizabilities of the $5p_{3/2}$ state were determined [59].

The extensive calculation of polarizabilities in Rb atom was first carried out by Marinescu et al. using an ldependent model potential [46]. In this work, the infinite second-order sums in the polarizability calculations were transformed into integrals over the solutions of two coupled inhomogeneous differential equations and the integrals were carried out using Numerov integration method [60]. In 2004, Zhu et al. employed the RCC method to calculate the scalar and tensor polarizabilities of the ground and the first p excited states in alkali atoms [47]. The results obtained using the RCC method were substantially improved over the earlier calculations based on the non-relativistic theories. Later, Arora et al. extended these calculations to obtain frequency-dependent scalar and tensor polarizabilities of the ground and first excited 5p states in Rb [31, 48, 61] using the RCC method at the linearized singles, doubles and partial triples excitations level (SDpT method).

As has been discussed earlier, we have optimize at least seven important E1 matrix elements which are crucial in obtaining the polarizabilities of the 5s and 5p states and the other matrix elements have been obtained using the CCSD(T) method which includes all the non-linear terms. Therefore, the predicted polarizabilities of the 5s and 5p states obtained in this work are expected to be accurate enough to employ them further in the determination of the magic wavelengths in Rb atom, which is the prime motivation of the present work. In Table VII, we compare our polarizability results with the other reported values. Our results are more polished over the earlier studied results mainly due to the optimization of the matrix elements.

In our knowledge, there are no experimental and/or theoretical results on vector polarizabilities of the 5s and 5p states for any wavelengths available in Rb atom to compare with the present calculations. Accuracy in these polarizabilities will determine correct values of the magic wavelengths for the circularly polarized light in this atom. Since the E1 matrix elements required to determine the vector polarizabilities are same as required for the calculation of scalar and tensor polarizabilities, we expect a similar precision in our used vector polarizability results as discussed in the last subsection. We shall present the vector polarizabilities in the 5s and 5p states at a given wavelength (say close to a particular $\lambda_{\rm magic}$ value) so that if necessary our results can also be further verified by any other study.

D. AC Stark shifts and magic wavelengths

Following Eq. (6), the ac Stark shift ΔE_v of an atomic energy level E_v due to the external applied ac electric field \mathcal{E} , in the absence of any magnetic field, can be

TABLE IX: Contributions to the 5s scalar (α_v^0) and vector (α_v^1) polarizabilities at λ =770 nm in Rb. Uncertainties in the results are given in the parentheses.

Contribution	α_v^0	α_v^1
$\alpha_{5s_{1/2}}(v)$		
$5s_{1/2} \to 5p_{1/2}$	-1576.1(2)	3254.4(4)
$5s_{1/2} \to 6p_{1/2}$	0.515	-0.565
$5s_{1/2} \to 7p_{1/2}$	0.047	0.044
$5s_{1/2} \to 8p_{1/2}$	0.011	0.010
$5s_{1/2} \to 9p_{1/2}$	0.006	0.005
, ,		
$5s_{1/2} \to 5p_{3/2}$	-7615(1)	-7716(1)
$5s_{1/2} \to 6p_{3/2}$	1.339	0.731
$5s_{1/2} \to 7p_{3/2}$	0.144	0.067
$5s_{1/2} \to 8p_{3/2}$	0.039	0.017
$5s_{1/2} \to 9p_{3/2}$	0.016	0.007
,,		
$\alpha_{5s_{1/2}}(c)$	9.2(5)	0.0
$\alpha_{5s_{1/2}}(vc)$	-0.26(2)	~ 0.0
α_{tail}	0.14(1)	0.002(1)
Total	-9180(1.1)	-4462(1.1)
	3 = 3 3 (1.1)	(111)

parametrized in terms of α_0 , α_1 and α_2 as [32]

$$\Delta E_v = -\frac{1}{2} \mathcal{E}^2 \left[\alpha_v^0(\omega) + \mathcal{A} \frac{m_j}{j_v} \alpha_v^1(\omega) + \left(\frac{3m_j^2 - j_v(j_v + 1)}{j_v(2j_v - 1)} \right) \alpha_v^2(\omega) \right]$$
(20)

In this formula, the frequency ω is assumed to be several line-widths off-resonance. The differential ac Stark shift for a transition is defined as the difference between the Stark shifts of individual levels. For instance, the interested differential ac Stark shifts in our case are for the $5p_i - 5s$ transitions (with i = 1/2, 3/2) which are given by

$$\delta(\Delta E)_{5p_{i}-5s} = \Delta E_{5p_{i}} - \Delta E_{5s} = \frac{1}{2} \mathcal{E}^{2} (\alpha_{5s} - \alpha_{5p_{i}}),$$
 (21)

where we have used the total polarizabilities of the respective states. Since the external electric field \mathcal{E} is arbitrary, we can verify the frequencies or wavelengths where $\alpha_{5p_i} = \alpha_{5s}$, for the null differential ac Stark shifts.

In order to estimate the total polarizability for any particular set of j_v and m_j values, we need to determine the scalar, vector and tensor polarizabilities. Magic wavelengths are calculated for a continuous values of frequencies (can also be expressed in terms of wavelength λ) by plotting the total polarizability for different states against the λ values. The crossing between the two polarizabilities at various values of wavelengths will correspond to $\lambda_{\rm magic}$. Trapping of Rb atoms is convenient at these wavelengths as was stated in the beginning. As pointed out in [31], the linearly polarized lattice scheme

TABLE X: Contributions to the $5p_{1/2}$ scalar (α_v^0) and vector (α_v^1) polarizabilities at λ =770 nm in Rb. Uncertainties in the results are given in the parentheses.

Contribution	$lpha_v^0$	α_v^1
$\alpha_{5p_{1/2}}(v)$		
$5p_{1/2} \to 5p_{1/2}$	1567.1(2)	3254.4(4)
$5p_{1/2} \to 6s_{1/2}$	-85.029(5)	292.38(2)
$5p_{1/2} \to 7s_{1/2}$	46.676(4)	-88.283(7)
$5p_{1/2} \to 8s_{1/2}$	3.020	-4.764
$5p_{1/2} \to 9s_{1/2}$	0.954	-1.382
$5p_{1/2} \to 10s_{1/2}$	0.412	-0.570
$5p_{1/2} \to 4d_{3/2}$	-262.99(1)	-504.00(2)
$5p_{1/2} \to 5d_{3/2}$	382.94(2)	379.02(2)
$5p_{1/2} \to 6d_{3/2}$	13.029(1)	10.504(1)
$5p_{1/2} \to 7d_{3/2}$	5.035(2)	3.694(2)
$5p_{1/2} \to 8d_{3/2}$	2.565(1)	1.787(1)
$5p_{1/2} \to 9d_{3/2}$	1.413	0.954
$\alpha_{5p_{1/2}}(c)$	9.2(5)	0.0
$\alpha_{5p_{1/2}}(vc)$	~ 0.0	~ 0.0
$lpha_{ m tail}$	17.6(20)	3.8(4)
Total	1711(2)	3347.7(4)

offers only a few cases in which the magic wavelengths are suitable from the experimental point of view. Therefore, we would like to explore the idea of using the circularly polarized light for which the magic wavelengths need to be determined separately for each magnetic quantum number m_i .

In the next two subsections, we shall discuss about the magic wavelengths for the $5p_{1/2,3/2}-5s$ transitions for both the linearly and circularly polarized lights. The reason for bringing up the issue of magic wavelengths for the linearly polarized lights in these transitions is that since we have obtained the most accurate results for all the static polarizabilities it is expected that we will get better results for the magic wavelengths using our optimized set of E1 matrix elements. This will also help us in making a comparison study between the results obtained from the linearly and circularly polarized lights.

E. Case for the linearly polarized optical traps

Since we are interested in optical traps and the previous study [31] reveals that the magic wavelengths for the 5s-5p transitions at which the Rb atom can be trapped using the linearly polarized lights lie in between 600-1500~nm, we try to find out the null differential polarizabilities in this region. In Fig. 1, we plot the total polarizabilities due to the linearly polarized lights for both the 5s and $5p_{1/2}$ states. As seen in the figure, the 5s state dynamic polarizabilities are generally small in this region except for the wavelengths in close vicinity to the $5s-5p_{1/2}$ resonance (at 795~nm) and $5s-5p_{3/2}$ resonance (at 780~nm). However, the $5p_{1/2}$ state has sev-

TABLE XI: Contributions to the $5p_{3/2}$ scalar (α_v^0) and vector (α_v^1) and tensor (α_v^2) polarizabilities at $\lambda=770$ nm in Rb. Uncertainties in the results are given in the parentheses.

Contribution	α_v^0	α_v^1	α_v^2
$\alpha_{5p_{3/2}}(v)$			
$5p_{3/2} \to 5s_{1/2}$	3807.5(7)	11575(2)	-3807.5(7)
$5p_{3/2} \to 6s_{1/2}$	-85.017(9)	452.76(5)	85.017(9)
$5p_{3/2} \to 7s_{1/2}$	68.181(6)	-196.85(2)	-68.181(6)
$5p_{3/2} \to 8s_{1/2}$	3.194	-7.667(1)	-3.194
$5p_{3/2} \to 9s_{1/2}$	0.984	-2.168	-0.984
$5p_{3/2} \to 10s_{1/2}$	0.422	-0.885	-0.422
$5p_{3/2} \to 4d_{3/2}$	-25.311(5)	60.32(1)	-20.249(4)
$5p_{3/2} \to 5d_{3/2}$	-61.57(1)	74.47(1)	-49.25(1)
$5p_{3/2} \to 6d_{3/2}$	1.607(1)	-1.578(1)	1.286(1)
$5p_{3/2} \to 7d_{3/2}$	0.591	-0.527	0.473
$5p_{3/2} \to 8d_{3/2}$	0.293	-0.248	0.234
$5p_{3/2} \to 9d_{3/2}$	0.162	-0.133	0.130
$5p_{3/2} \to 4d_{5/2}$	-225.3(2)	-805.4(6)	45.06(4)
$5p_{3/2} \to 5d_{5/2}$	-564.1(3)	-1023.3(6)	112.8(1)
$5p_{3/2} \to 6d_{5/2}$	14.06(1)	20.70(1)	-2.811(2)
$5p_{3/2} \to 7d_{5/2}$	5.264(2)	7.046(3)	-1.053
$5p_{3/2} \to 8d_{5/2}$	2.597(1)	3.298(1)	-0.519
$5p_{3/2} \to 9d_{5/2}$	1.2700	1.562	-0.254
$\alpha_{5p_{3/2}}(c)$	9.3(5)	0.0	0.0
$\alpha_{5p_{3/2}}(vc)$	~ 0.0	~ 0.0	~ 0.0
α_{tail}	19(2)	6.9(7)	-4.7(9)
Total	2973(2)	10163(5)	-3714(1)

eral resonances in the considered wavelength range. It is generally expected that the $5p_{1/2}$ state polarizability will cross the 5s state polarizability in between each pair of resonances. We found total six magic wavelengths for the $5p_{1/2} \rightarrow 5s$ transition in between the five resonances.

However, the case for the $5p_{3/2} \rightarrow 5s$ transition is different owing to the presence of non-zero tensor contribution of the $5p_{3/2}$ state. As shown in Fig. 2, we get different magic wavelengths for the $5p_{3/2} \rightarrow 5s$ transition at $m_j = \pm 1/2$ and $m_j = \pm 3/2$ sub-levels of the $5p_{3/2}$ state. There are few wavelengths in between resonances where $\alpha_{5p_{3/2}}$ with $m_j = \pm 3/2$ contribution is not same as the α_{5s} . This leads to reduction in the number of magic wavelengths for this transition. For example, we did not find any $\lambda_{\rm magic}$ between the $5p_{3/2} - 4d_{3/2,5/2}$ resonances (at 1529~nm) and the $5p_{3/2} - 6s$ resonance (at 1367~nm) for $m_j = \pm 3/2$ sublevels of the $5p_{3/2}$ state.

We have limited our search for the magic wavelengths where the differential polarizabilities between the 5s and $5p_j$ states are less than 0.5%. Based on all these data, we list now $\lambda_{\rm magic}$ (in vacuum) above 600 nm in Table VIII for the $5p_{1/2}-5s$ and $5p_{3/2}-5s$ transitions in Rb atom and compare them with the previously known results. The present results are improved slightly due to the optimized E1 matrix elements used here. The uncertainties in our magic wavelength results are found as the maximum differences between the $\alpha_{5s}\pm\delta\alpha_{5s}$ and $\alpha_{5p}\pm\delta\alpha_{5p}$ contributions with their respective magnetic

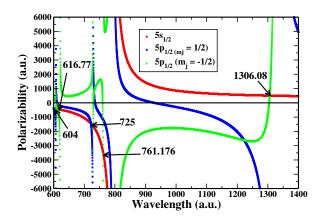


FIG. 3: (color online) Magic wavelengths identified by arrows for the $5p_{1/2} - 5s$ transition in Rb using the left-handed circularly polarized light.

quantum numbers, where the $\delta\alpha$ are the uncertainties in the polarizabilities for their corresponding states.

The reason for not acquiring sufficient number of magic wavelengths for the $5p_{3/2} - 5s$ transition lies in the fact that extra contribution from the tensor polarizability to the total $5p_{3/2}$ polarizability is not compensated by the counter part of the 5s state. The idea of using the circularly polarized light to obtain magic wavelengths for the $5p_{3/2} - 5s$ transition is triggered from that fact that the extra contribution from the tensor polarizability to the $5p_{3/2}$ state might be cancelled by the vector polarizability contributions or the vector polarizabilities are so large that they may play a dominant role in determining the differential polarizabilities. This would be evident in the following subsection.

F. Case for the circularly polarized optical traps

As mentioned previously, polarizabilities for the circularly polarized light have extra contribution from the vector component of the tensor product between the dipole operators. This extra factor is expected to provide better results for state-insensitive trapping. First, we present the scalar, vector and tensor dynamic polarizabilities of the 5s, $5p_{1/2}$ and $5p_{3/2}$ states in Tables IX, X and XI, respectively, at $\lambda = 770 \ nm$ to perceive their general behavior. The choice of this wavelength is deliberate for being close to one of the magic wavelengths for the circularly polarized light (e.g. see Table (XII) and (XIII)). Hereafter we shall consider the left-handed circularly polarized light for all the practical purposes as the results will have a similar trend with the right-handed circularly polarized light due to the linear dependency of degree of polarizability \mathcal{A} in Eq. (20). Nevertheless, the left or right handed polarization in the experimental set up is just a matter of choice.

TABLE XII: Magic wavelengths $\lambda_{\rm magic}$ above 600 nm for the $5p_{1/2}-5s$ transition in Rb and the corresponding values of total polarizabilities at the magic wavelengths for the left-circularly polarized laser beam. The wavelengths (in vacuum) are given in nm and polarizabilities are given in au. The given m_j values are for the 5p states.

Transition: $5p_{1/2} - 5s$				
m_j	$\lambda_{ m magic}$	$\alpha(\lambda_{\mathrm{magic}})$	$\lambda_{\mathrm{magic}}(\mathrm{avg})$	
1/2	600.83(14)	-405	(-)	
-1/2	607.98(1)	-428	604(7)	
-1/2	616.77(2)	-461	617	
1/2	721.628(23)	-1449	725(7)	
-1/2	728.843(1)	-1633	120(1)	
-1/2	761.176(1)	-3424	761	
-1/2	1306.08(1)	504	1306	

For the sake of completeness of our study, we also search for magic wavelengths in the $5s - 5p_{1/2}$ transition in Rb atoms using the circularly polarized light although a fairly large number of magic wavelengths for this transition is found using the linearly polarized light. For this purpose, we plot net dynamic polarizability results of the 5s and $5p_{1/2}$ states in Fig. 3 using the circularly polarized light against different values of wavelength. The figure shows that the total polarizability of the 5s state for any values of λ is very small except for the wavelengths close to the two primary resonances. Due to the m_i dependence of the vector polarizability coefficient in Eq. (20), the crossing occurs at a different wavelength for the different values of m_j in between two $5p_{1/2}$ resonances. As shown in Table XII, we get set of five magic wavelengths in between seven $5p_{1/2}$ resonances lying in the wavelength range $600-1400 \ nm$. Out of these five sets of magic wavelengths three sets of the magic wavelengths occur only for negative values of m_i . Thus, the number of convenient magic wavelengths for the above transition is less than the number of magic wavelengths obtained for the linearly polarized light. This advocates for the use of linearly polarized light in this transition, though choice of the circularly polarized light is not bad at all. The m_i dependence of traps and the difficulties in building a viable experimental set up in the case of circularly polarized light could be the other major concern.

In this work, we also propose the use of "switching trapping scheme" (described below) which may solve the problem in cases where state-insensitive trapping is only supportive for the negative m_j sublevels of 5p states. We

TABLE XIII: Magic wavelengths λ_{magic} above 600 nm for the $5p_{3/2}-5s$ transition in Rb and the corresponding values of total polarizabilities at the magic wavelengths for the left-circularly polarized laser beam. The wavelengths (in vacuum) are given in nm and polarizabilities are given in au. The given m_j values are for the 5p states.

Transition: $5p_{3/2} - 5s$			
m_j	$\lambda_{ m magic}$	$lpha(\lambda_{ m magic})$	$\lambda_{ m magic}({ m avg})$
1/2	613.25(3)	-447	
-1/2	615.51(1)	-456	616(5)
-3/2	618.15(2)	-466	
3/2	630.142(1)	-516	
1/2	628.30(1)	-508	699(٢)
-1/2	626.95(1)	-502	628(5)
-3/2	625.04(3)	-494	
3/2	746.737(15)	-2328	
1/2	738.794(32)	-1964	T 42(0)
-1/2	740.587(1)	-2037	742(8)
-3/2	742.262(1)	-2109	
3/2	775.836(5)	-6231	
1/2	775.834(7)	-6230	
-1/2	775.789(3)	-6215	775.8(2)
-3/2	775.693(2)	-6183	
1/2	783.883(13)	-10925	
-1/2	787.547(4)	-16431	786(4)
-3/2	776.497(4)	-16318	
1/2	1454.4(9)	453	
-1/2	1387.1(1)	473	1382(149)
-3/2	1305.9(1)	504	

observed that the same magic wavelength will support state-insensitive trapping for negative m_j sublevels if we switch the sign of \mathcal{A} and m_j of 5s state. In other words, the change of sign of \mathcal{A} and m_j sublevels of 5s state will lead to the same result for the positive values of m_j sublevels of 5p states.

Here we give more emphasis on finding more magic

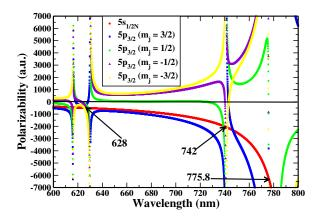


FIG. 4: (color online) Magic wavelengths identified by arrows for the $5p_{3/2}-5s$ transition in Rb using the left-handed circularly polarized light.

wavelengths for the $5s - 5p_{3/2}$ transition which can be used in the state-insensitive trapping scheme for the Rb atom. In Table XIII, we list a number of λ_{magic} for the $5s - 5p_{3/2}$ transition in the far-optical and near infrared wavelengths along with the uncertainties in the λ_{magic} and the polarizabilities at the λ_{magic} values. We also list the λ_{magic} (avg) values in the table which are the average of the magic wavelengths at different m_i sublevels. The error in the $\lambda_{\text{magic}}(\text{avg})$ is calculated as the maximum difference between the magic wavelengths from different m_i sublevels. For this transition we get a set of six magic wavelengths in between seven $5p_{3/2}$ resonances lying in the wavelength range 600-1400 nm (i.e. $5p_{3/2} - 4d_j$ resonance at 1529 nm, $5p_{3/2} - 6s$ resonance at 1367 nm, $5p_{3/2} - 5s$ resonance at 780 nm, $5p_{3/2} - 5d_j$ resonance at 776 nm, $5p_{3/2} - 7s$ resonance at 741 nm, $5p_{3/2} - 6d_i$ resonance at 630 nm, and $5p_{3/2} - 8s$ resonance at 616 nm). Five out of six magic wavelengths support a blue detuned trap (predicted by the negative values of dynamic polarizability). Out of these five magic wavelengths the magic wavelength at $628 \ nm$ and $742 \ nm$ are recommended for blue detuned traps. The magic wavelength at 742 nm supports a stronger trap (as shown by a larger value of the polarizability at this wavelength in Fig.(4)). The magic wavelength at 775.8 nm is very close to the resonance and might not be useful for practical purposes. The magic wavelength at $1382 \ nm$ supports a red detuned optical trap. It can be observed from Table XIII that $m_i = 3/2$ sublevel does not support state-insensitive trapping at this wavelength. However, using a switching trapping scheme as described in the previous paragraph will allow trapping this sublevel too. The magic wavelength at $1382 \ nm$ is recommended owing to the fact that it is not close to any atomic resonance and supports a red-detuned trap which was not found in the linearly polarized trapping scheme.

V. SUMMARY

In conclusion, we have employed the relativistic coupled cluster method in the singles, doubles and triples excitations approximation to determine the electric dipole matrix elements in rubidium atom. Some of the important matrix elements were further optimized using the experimental lifetimes of few excited states and static polarizabilities of the ground and $5p_{1/2,3/2}$ excited states. These optimized matrix elements were then used to improve the precision of the available lifetime results for some of the low-lying excited states in the considered atom. We also observe disagreement between our calculated dynamic polarizability with a measurement at the wavelength $1064\ nm$ using the above optimized matrix elements.

We have compared the static and dynamic polarizability results from various works and reported the improved values of the magic wavelengths for the $5s \rightarrow 5p_{1/2}$ transition using the linearly polarized light. Issues related to state-insensitive trapping of rubidium atoms for the

 $5s \rightarrow 5p_{3/2}$ transition with linearly polarized light are discussed and use of the circularly polarized light is emphasized. Finally, we evaluate six set of magic wavelengths for the $5s \rightarrow 5p_{3/2}$ transition which can be used for the above purpose out of which we have recommended two magic wavelengths at 628 nm and 742 nm for the blue detuned optical traps and 1382 nm for the red detuned optical traps. We also proposed the use of a switching trapping scheme for the magic wavelengths at which the state-insensitive trapping is supported only for either positive or negative m_j sublevels of 5p states.

Acknowledgement

B.K.S. thanks D. Nandy for his help in this work. The work of B.A. was supported by the Department of Science and Technology, India. Computations were carried out using 3TFLOP HPC Cluster at Physical Research Laboratory, Ahmedabad.

- A. Godone, F. Levi, S. Micalizio, E. K. Bertacco and C. E. Calosso, IEEE Transactions on Instrumentation and Measurement 56, 378 (2007).
- [2] J. Vanier and C. Mandache, Appl. Phys. B 87, 565 (2007).
- [3] B. Butscher, J. Nipper, J. B. Balewski, L. Kukota, V. Bendkowsky, R. Low and T. Pfau, Nat. Phys. 6, 970 (2012).
- [4] X. L. Zhang, L. Ishenhower, A. T. Gill, T. G. Walker and M. Saffman, Phys. Rev. A 82, 030306 (2010).
- [5] Y. O. Dudin, A. G. Radnaev, R. Zhao, J. Z. Blumoff, T. A. B. Kennedy and A. Kuzmich, Phys. Rev. Lett. 105, 260502 (2010).
- [6] S. Tassy, N. Nemitz, F. Baumer, C. Hohl, A. Batar and A. Gorlitz, J. Phys. B 43, 205309 (2010).
- [7] J. Guena, P. Rosenbusch, P. Laurent, M. Abgrall, D. Rovera, G. Santarellu, M. E. Tobar, S. Bize and A. Clairon, IEEE Trans. on Ultrasonics, Ferroelectrics, and Frequency Control 57, 647 (2010).
- [8] H. Marion, F. P. D. Santos, M. Abgrall, S. Zhang, Y. Sortais, S. Bize, I. Maksimovic, D. Calonico, J. Grunert, C. Mandache et al., Phys. Rev. Lett. 90, 15801 (2003).
- International Committee for Weights and Measures, Proceedings the sessions of the 95thmeeting (October 2006); http://www.bipm.org/utils/en/pdf/CIPM2006-EN.pdf
- [10] D. Sheng, L. A. Orozco and E. Gomez, J. Phys. B 43, 074004 (2010).
- [11] H. S. Nataraj, B. K. Sahoo, B. P. Das and D. Mukherjee, Phys. Rev. Lett. 101, 033002 (2008).
- [12] C. E. Theodosiou, Phys. Rev. A 30, 2881 (1984).
- [13] W. A. van Wijngaarden and J. Sagle, Phys. Rev. A 45, 1502 (1992).
- [14] E. Gomez, F. Baumer, A. D. Lange, G. D. Sprouse and L. A. Orozco, Phys. Rev. A 72, 012502 (2005).
- [15] D. Sheng, A. P. Galvan and L. A. Orozco, Phys. Rev. A

- **78**, 062506 (2008).
- [16] J. Marek and P. Munster, J. Phys. B 13, 1731 (1980).
- [17] C. Tai, W. Happer and R. Gupta, Phys. Rev. A 12, 736 (1975).
- [18] M. S. Safronova and U. I. Safronova, Phys. Rev. A 83, 052508 (2011).
- [19] J. Walls, J. Clarke, S. Cauchi, G. Karkas, H. Chen and W. A. van Wijngaarden, Eur. Phys. J. D 14, 9 (2001).
- [20] H.-C. Chui, M.-S. Ko, Y.-W. Liu, J.-T. Shy, J.-L. Peng and H. Ahn, Opt. Lett. 30, 842 (2005).
- [21] A. P. Calvan, Y. Zhaoa, L. A. Orozco, E. Gomez, A. D. Lange, F. Baumer and G. D. Sprouse, Phys. Lett. B 655, 114 (2007).
- [22] N. Schlosser, G. Reymond, I. Protsenko and P. Grangier, Nature 411, 1024 (2001).
- [23] S. Kuhr, W. Alt, D. Schrader, M. Muller, V. Gomer and D. Meschede, Science 293, 278 (2001).
- [24] H. Katori, Proceedings of the Sixth Symposium Frequency Standards and Metrology, ed. by P. Gill, World Scientific Singapore, p. 323 (2002).
- [25] C. A. Sackett, D. Kielpinski, B. E. King, C. Langer, V. Meyer, C. J. Myatt, M. Rowe, Q. A. Turchette, W. M. Itano, D. J. Wineland and C. Monroe, Nature 404, 256 (2006).
- [26] M. S. Safronova, C. J. Williams and C. W. Clark, Phys. Rev. A 67, 040303(R) (2003).
- [27] M. Takamoto and H. Katori, Phys. Rev. Lett. 91, 223001 (2003).
- [28] H. Katori, T. Ido and M. Kuwata-Gonokami, J. Phys. Soc. Jpn 68, 2479 (1999).
- [29] A. D. Ludlow et al. et al., Science **319**, 1805 (2005).
- [30] J. McKeever, J. R. Buck, A. D. Boozer, A. Kuzmich, H.-C. Nagerl, D. M. Stamper-Kurn and H. J. Kimble, Phys. Rev. Lett. 90, 133602 (2003).
- [31] Bindiya Arora, M. S. Safronova and C. W. Clark, Phys. Rev. A 76, 052509 (2007).

- [32] V. V. Flambaum, V. A. Dzuba and A. Derevianko, Phys. Rev. Lett. 101, 220801 (2008).
- [33] C. Y. Park, H. Noh, C. M. Lee and D. Cho, Phys. Rev. A 63, 032512 (2001).
- [34] Keith D. Bonin and Vitaly V. Kresin, Electric-dipole Polarizabilities of Atoms, Molecules and Clusters, World Scientific Publishing Co. Pte Ltd (1997).
- [35] N. L. Manakov, V. D. Ovsiannikov and L. P. Rapoport, Physics Rep. 141, 319 (1986).
- [36] I. Lindgren, Int. J. Quantum Chem. 12, 33 (1978).
- [37] B. K. Sahoo, B. P. Das, R. K. Chaudhuri and D. Mukhrejee, J. Comput. Methods Sci. Eng. 7, 57 (2007).
- [38] Bindiya Arora, D. Nandy and B. K. Sahoo, Phys. Rev. A 85, 02506 (2012).
- [39] C. E. Moore, Atomic Energy Levels, U.S. GPO, Washington, D.C., Natl. Bur. Stand. (U.S.), Natl. Bur. Stand. Ref. Data Ser., "U.§. Govt. Print. Off., v. 35 (1971).
- [40] Yu. Ralchenko, F. -C. Jou, D. E. Kelleher, A. E. Kramida, A. Musgrove, J. Reader, W. L. Wiese and K. Olsen, NIST Atomic Spectra Database, (version 3.1.2), National Institute of Standards and Technology, Gaithersburg, MD (2005).
- [41] J. E. Sansonetti, W. C. Martin and S.L. Young, *Handbook of Basic Atomic Spectroscopic Data*, (version 1.1.2), National Institute of Standards and Technology, Gaithersburg, MD (2005).
- [42] B. K. Sahoo, B. P. Das and D. Mukherjee, Phys. Rev. A 79, 052511 (2009).
- [43] D. Mukherjee, B. K. Sahoo, H. S. Nataraj and B. P. Das, J. Phys. Chem. A 113, 12549 (2009).
- [44] B. K. Sahoo, S. Majumder, R. K. Chaudhuri, B. P. Das and D. Mukhrejee, J. Phys. B 37, 3409 (2004).
- [45] R. W. Schmieder, A. Lurio and W. Happer, Phys. Rev. A 3, 1209 (1971).
- [46] M. Marinescu, H. R. Sadeghpour and A. Dalgarno, Phys. Rev. A 49, 5103 (1994).
- [47] C. Zhu, A. Dalgarno, S. G. Porsev and A. Derevianko,

- Phys. Rev. A 70, 03722 (2004).
- [48] M. S. Safronova, Bindiya Arora and C. W. Clark, Phys. Rev. A 73, 022505 (2006).
- [49] R. F. Gutterres, C. Amiot, A. Fioretti, C. Gabbanini, M. Mazzoni and O. Dulieu, Phys. Rev. A 66, 024502 (2002).
- [50] W. F. Holmgren, M. C. Revelle, V. P. A. Lonij and A. D. Cronin, Phys. Rev. A 81, 053607 (2010).
- [51] W. R. Johnson, D. Kolb and K.-N. Huang, At. Data Nucl. Data Tables 28, 334 (1983).
- [52] K. D. Bonin and M. A. Kadar-Kallen, Phys. Rev. A 47, 944 (1993).
- [53] K. E. Miller, D. Krause and L. R. Hunter, Phys. Rev. A 49, 5128 (1994).
- [54] J. Marek and P. Münster, J. Phys. B: Atom. Molec. Phys. 13, 1731 (1980).
- [55] C. Krenn, W. Scherf, O. Khait, M. Musso and L. Windholz, Z. Phys. D:At. Mol. Clusters 41, 229 (1997).
- [56] L. R. Hunter, D. Krause, S. Murthy and T. W. Sung, Phys. Rev. A 37, 3283 (1988).
- [57] L. R. Hunter, D. Krause, K. E. Miller, D. J. Berkeland and M. G. Boshier, Optics Comm. 94, 2010 (1992).
- [58] C. Tanner and C. Wieman, Phys. Rev. A 38, 162 (1988).
- [59] R. Marrus, D. McColm and J. Yellin, Phys. Rev. A 147, 55 (1966).
- [60] M. J. Seaton, Comp. Phys. Comm. 146, 254 (2002).
- [61] Bindiya Arora, M. S. Safronova and C. W. Clark, Phys. Rev. A 76, 052516 (2007).
- [62] M. S. Safronova, W. R. Johnson and A. Derevianko, Phys. Rev. A 60, 4476 (1999).
- [63] A. Derevianko, W. R. Johnson, M. S. Safronova and J. F. Babb, Phys. Rev. Lett. 82, 3589 (1999).
- [64] Cheng Zhu, Alex Dalgarno, Sergey G. Porsev and Andrei Derevianko, Phys. Rev. A 70, 032722 (2004).
- [65] A. Derevianko, W. R. Johnson, M. S. Safronova and J. F. Babb, Phys. Rev. Lett. 82, 3589 (1999).