$CC1\pi^+$ to CCQE cross sections ratio at accelerator energies

M. Sajjad Athar, S. Chauhan and S. K. Singh

Department of Physics, Aligarh Muslim University, Aligarh-202 002, India E-mail: sajathar@rediffmail.com

Abstract. The MiniBooNE and the K2K collaborations have recently reported the ratio for the ν_{μ} induced charge current $1\pi^{+}$ production cross section to the charged current induced quasielastic lepton production cross section i.e. $R(E) = \frac{\sigma^{CC1\pi^{+}}}{\sigma^{CCQE}}$. In this paper we study, theoretically, in a Local Density Approximation the effect of nuclear medium in charged current quasielastic(CCQE) and charged current one pion production(CC1 π^{+}) processes for the ν_{μ} induced reaction in nuclei. The theoretical results have been compared with the results of experimental observations by the MiniBooNE and the K2K collaborations. The ratio R(E) for ν_{μ} induced reaction in water for the proposed T2K experiment is also presented.

1. Introduction

Recently many dedicated accelerator neutrino experiments have been done both in the neutrino experiments energy region of around 1GeV [1] - [5] and at higher neutrino energies [5] - [8]. These accelerator experiments are looking for neutrinos in either a disappearance mode $(\nu_l \not\rightarrow \nu_l, l=\mu)$ or in an appearance mode $(\nu_l \rightarrow \nu_{l'}, l=\mu, l'=e,\tau)$ to improve limit on the neutrino oscillation parameters of PMNS matrix [9, 10]. It has been emphasized that a good knowledge of the cross section ratio is important in the analysis of ν_{μ} disappearance searches where CC1 π^+ events either contribute to signal events or to the large background to the CCQE signal. The MiniBooNE [11] and the K2K [12] collaborations have reported the results for the observed $\frac{\sigma^{CC1\pi^+}}{\sigma^{CCQE}}$ cross section ratio R(E) as a function of neutrino energy. The K2K [12] collaboration has also reported a flux integrated $\frac{CC1\pi^+}{CCQE}$ cross section ratio of $0.734 \pm 0.086(fit) + ^{+0.076}_{-0.103} (nucl.) + ^{+0.079}_{-0.073} (sys.)$. The MiniBooNE collaboration has presented their analysis in the neutrino energy region of 0.45GeV to around 2GeV for the detector using mineral $oil(CH_2)$ while the K2K collaboration has presented their analysis for the SciBar(polystyrene C_8H_8) detector in the neutrino energy region of around 1 to 3 GeV. These measurements are meant for improving the limit on the $CC1\pi^+$ production cross section. The theoretical study of nuclear effect in the calculation of neutrino nucleus cross section becomes important in the ν_{μ} induced charged current quasielastic lepton production (CCQE) as well as in the ν_{μ} induced charged current $1\pi^+$ (CC1 π^+) production cross sections. The contribution to

the $CC1\pi^+$ cross section comes from the incoherent as well as from the coherent neutrino induced pion production processes. In this paper, we have studied the nuclear effect in the neutrino nucleus cross sections in the energy region of around 1GeV and calculated the cross sections for the CCQE and $CC1\pi^+$ processes in the ν_{μ} induced reaction in ${}^{12}C$ which is nuclear target in the MiniBooNE [11] and K2K [12] experiments as well as in ${}^{16}O$ which is nuclear target in the proposed long baseline T2K [13] experiment.

The single pion production in this region is dominated by the resonance production in which a delta resonance is excited and decays subsequently to a pion and a nucleon. When this process takes place inside the nucleus, there are two possibilities, the target nucleus remains in the ground state leading to coherent production of pions or is excited and/or broken up leading to incoherent production of pions. We have considered both the production processes in the delta resonance model in the Local Density Approximation to calculate single pion production from nuclei. The effect of nuclear medium on the production of delta is treated by including the modification of delta properties in the medium. Once pions are produced, they undergo final state interactions with the final nuclei. For the incoherent pion production the final state interaction of the pions with the residual nucleus has been treated using a Monte Carlo code for pion nucleus interaction [14], while for the coherent case, the distortion of the pion plane wave is calculated by using the Eikonal approximation [15]. In the case of quasielastic reaction, the effect of Pauli principle and Fermi motion are included through the Lindhard function calculated in Local Density Approximation(LDA) [16] and the modification in weak transition strengths in the nuclear medium has been taken into account through a Random Phase Approximation (RPA). The details of the formalism and calculations are already given in our earlier publications [17] - [19]. Using the cross sections for the charged current quasielastic lepton production as well as the cross section for the charged current $1\pi^+$ (CC1 π^+) production processes in ¹²C and ¹⁶O, we obtain the ratio R(E) and compare our theoretical results with the experimental observations reported by the MiniBooNE [11] and the K2K [12] collaborations and also compare the results from the earlier experiment performed at Argonne National Laboratory (ANL) [20], [21]. The neutrinos in the MiniBooNE detector [33] have been observed using a 12.2 m diameter spherical tank filled with 818 tons of mineral oil (CH_2) and the average energy of the muon neutrinos is around 750 MeV. The K2K collaboration [12] has reported the results for the neutrinos detected through a fully active scintillator detector, SciBar. SciBar consists of bars made of polystyrene (C_8H_8) . The mean energy of the incident muon neutrinos is 1.3 GeV. The results of ANL experiment used here for the comparison were performed using Deuterium target in the Bubble chamber experiment [20]. In this paper we also present the ratio $R(E) = \frac{\sigma^{CC1\pi^+}(E)}{\sigma^{CCQE}(E)}$ in water. These calculations have been performed for the proposed T2K experiment [13] which is a long baseline neutrino oscillation experiment using muon neutrinos produced by the decay of pions obtained from the protons at J-PARC. The average energy for the muon neutrinos is around 600 MeV. A large water (H₂O) Cerenkov detector Super-Kamiokande is used as a far detector.

2. QUASIELASTIC REACTION

The basic reaction for the quasielastic process is a neutrino interacting with a neutron inside the nucleus i.e.

$$\nu_{\mu}(k) + n(p) \to \mu^{-}(k') + p(p')$$
 (1)

The cross section for quasielastic charged lepton production is calculated in the Local Density Approximation(LDA) as a function of local Fermi momentum of the nucleons inside the nucleus. In a nucleus, ν_{μ} interacts with a neutron whose local density in the medium is $\rho_n(r)$ and is related to the local Fermi momentum as $p_{F_n} = [3\pi^2 \rho_n(r)]^{\frac{1}{3}}$ where $\rho_n(r)$ is the neutron density taken from Ref. [22].

The Fermi motion and the Pauli blocking effect inside the nucleus have been taken into account through the imaginary part of the Lindhard function for the particle hole excitations in the nuclear medium [16]. The total cross section $\sigma(E_{\nu})$ for the charged current neutrino induced reaction on a nucleon inside the nucleus in a local Fermi gas model(FGM) is then written as [17]:

$$\sigma_A(E) = -\frac{2G_F^2 \cos^2 \theta_c}{\pi} \int_{r_{min}}^{r_{max}} r^2 dr \int_{k'_{min}}^{k'_{max}} k'^2 dk' \int_{-1}^{1} d\cos\theta \frac{1}{E_{\nu_{\mu}} E_{\mu}} L_{\mu\nu} J_{RPA}^{\mu\nu} \times Im U_N(q_0, \mathbf{q})$$
(2)

where $L_{\mu\nu} = \sum L_{\mu}L_{\nu}^{\dagger}$ and $J_{RPA}^{\mu\nu} = \bar{\Sigma}\Sigma J^{\mu}J^{\nu\dagger}$, are calculated with RPA correlations in nuclei using leptonic current L_{μ} and the hadronic current J^{μ} given in Eq.(3) below. q(=k-k') is the four momentum transfer, M is nucleon's mass, G_F is the Fermi coupling constant, θ_c is the Cabibbo angle and U_N is the Lindhard function for the particle hole excitation [16]. The leptonic current L_{μ} and the hadronic current J^{μ} are given by

$$L_{\mu} = \bar{u}(k')\gamma_{\mu}(1-\gamma_{5})u(k)$$

$$J^{\mu} = \bar{u}(p')[F_{1}(q^{2})\gamma^{\mu} + F_{2}(q^{2})i\sigma^{\mu\nu}\frac{q_{\nu}}{2M} + F_{A}(q^{2})\gamma^{\mu}\gamma_{5} + F_{P}(q^{2})q^{\mu}\gamma_{5}]u(p) (3)$$

The form factors $F_i(Q^2)(i = 1, 2, A, P)$ are isovector electroweak form factors of the nucleon. We have taken the Bradford et al. [23] parametrization for the electromagnetic isovector form factors. The isovector axial form factor is taken to be of a dipole form with $M_A = 1.1 GeV$ and the pseudo-scalar form factor $F_p^V(Q^2)$ is given in terms of $F_A^V(Q^2)$ using the Goldberger-Treiman relation. The renormalization of weak transition strength in the nuclear medium in a random phase approximation(RPA) is taken into account by considering the propagation of particle hole(ph) as well as delta-hole(Δh) excitations [24]. These considerations lead to modified hadronic tensor components ($J_{RPA}^{\mu\nu}$) involving the bilinear terms in the electroweak form factors $F_i(Q^2)(i = 1, 2, A, P)$, for which expressions are given in Refs. [17], [25].

3. INCOHERENT PION PRODUCTION

The basic reaction for the ν_{μ} induced charged current inelastic one pion production process in nuclei is that a neutrino interacts with a nucleon N (proton or neutron) inside a nuclear target and the process is given by

Here in our present work, we have taken $\Delta(1232)$ states and no higher Δ states have been taken into account. In the case of incoherent pion production in Δ dominance model, the weak hadronic currents interacting with the nucleons in the nuclear medium excite a Δ resonance which decays into pions and nucleons. The pions interact with the nucleons inside the nuclear medium before coming out. The combined final state interaction of pions through elastic, charge exchange scattering and the absorption of pions lead to reduction of pion yield. The nuclear medium effect on Δ properties lead to modification in its mass and width which have been discussed earlier by Oset et al. [26] and applied to explain the pion and electron induced pion production processes from nuclei. In the Local Density Approximation the expression for the total cross section for the charged current one pion production is written as

$$\sigma_{A}(E) = \frac{1}{(4\pi)^{5}} \int_{r_{min}}^{r_{max}} (\rho_{p}(r) + \frac{1}{9}\rho_{n}(r)) d\vec{r} \int_{Q_{min}^{2}}^{Q_{max}^{2}} dQ^{2} \int_{k'_{min}}^{k'_{max}} dk' \int_{-1}^{+1} d\cos\theta_{\pi}$$
$$\times \int_{0}^{2\pi} d\phi_{\pi} \frac{\pi |\vec{k}'| |\vec{k}_{\pi}|}{ME_{\nu}^{2} E_{l}} \frac{1}{E_{p}' + E_{\pi} \left(1 - \frac{|\vec{q}|}{|\vec{k}_{\pi}|} \cos\theta_{\pi}\right)} \bar{\Sigma} \Sigma |\mathcal{M}_{fi}|^{2}$$
(5)

The transition matrix element \mathcal{M}_{fi} is given by

$$\mathcal{M}_{fi} = \sqrt{3} \frac{G_F}{\sqrt{2}} \frac{f_{\pi N \Delta}}{m_{\pi}} \bar{u}(\mathbf{p}') k_{\pi}^{\sigma} \mathcal{P}_{\sigma \lambda} \mathcal{O}^{\lambda \mu} L_{\mu} u(\mathbf{p})$$
(6)

In Eq.(5), a factor of $\frac{1}{9}$ comes with ρ_n due to suppression of the production of π^+ from the neutron target $(\nu_\mu + n \to \mu^- + \Delta^+, \Delta^+ \to n + \pi^+)$ as compared to the π^+ production from the proton target through the process of delta excitation and decay in the nucleus. Here only $\Delta(1232)$ excitations have been used. For our numerical calculations we take the proton density $\rho_p(r) = \frac{Z}{A}\rho(r)$ and the neutron density $\rho_n(r) = \frac{A-Z}{A}\rho(r)$, where $\rho(r)$ is nuclear density which we have taken as 3-parameter Fermi density given by

$$\rho(r) = \rho_0 \left(1 + w \frac{r^2}{c^2} \right) / \left(1 + exp\left(\frac{r-c}{z}\right) \right)$$
(7)

and the density parameters c = 2.355 fm, z = 0.5224 fm and w = -0.149 for ${}^{12}C$ and c = 2.608 fm, z = 0.513 fm and w = -0.051 for ${}^{16}O$ are taken from Ref. [22].

 L_{μ} is the leptonic current defined by Eq.(3) and $\mathcal{O}^{\lambda\mu} (= \mathcal{O}^{\lambda\mu}_{V} + \mathcal{O}^{\lambda\mu}_{V})$ is the $N - \Delta$ transition operator. $\mathcal{O}^{\lambda\mu}_{V}$ is the vector part and $\mathcal{O}^{\lambda\mu}_{A}$ is the axial vector part of the transition operator and are given by

$$\mathcal{O}_{V}^{\lambda\mu} = \left(\frac{C_{3}^{V}(q^{2})}{M}(g^{\alpha\mu}\not{q} - q^{\alpha}\gamma^{\mu}) + \frac{C_{4}^{V}(q^{2})}{M^{2}}(g^{\alpha\mu}q \cdot p' - q^{\alpha}p'^{\mu}) + \frac{C_{5}^{V}(q^{2})}{M^{2}}\right)$$

 $CC1\pi^+$ to CCQE cross sections ratio at accelerator energies

$$\times (g^{\alpha\mu}q \cdot p - q^{\alpha}p^{\mu}) + \frac{C_6^V(q^2)}{M^2}q^{\alpha}q^{\mu} \right)\gamma_5 \tag{8}$$

and

$$\mathcal{O}_{A}^{\lambda\mu} = \left(\frac{C_{3}^{A}(q^{2})}{M}(g^{\alpha\mu}\not{q} - q^{\alpha}\gamma^{\mu}) + \frac{C_{4}^{A}(q^{2})}{M^{2}}(g^{\alpha\mu}q \cdot p' - q^{\alpha}p'^{\mu}) + C_{5}^{A}(q^{2})g^{\alpha\mu} + \frac{C_{6}^{A}(q^{2})}{M^{2}}q^{\alpha}q^{\mu}\right)$$
(9)

 $C_i^V(i=3-6)$ are the vector and $C_i^A(i=3-6)$ are the axial vector N- Δ transition form factors. We have taken the parametrization of Lalakulich et al. [27] for the N- Δ transition form factors i.e.

$$C_i^V(Q^2) = C_i^V(0) \left(1 + \frac{Q^2}{M_V^2}\right)^{-2} \mathcal{D}_i , \quad i = 3, 4, 5.$$
 (10)

where

$$\mathcal{D}_{i} = \left(1 + \frac{Q^{2}}{4M_{V}^{2}}\right)^{-1} \quad \text{for} \quad i = 3, 4 \quad and$$
$$\mathcal{D}_{i} = \left(1 + \frac{Q^{2}}{0.776M_{V}^{2}}\right)^{-1} \quad \text{for} \quad i = 5.$$
(11)

and $C_3^V(0) = 2.13, C_4^V(0) = -1.51, C_5^V(0) = 0.48$ and the vector mass parameter $M_V = 0.84$ GeV. The conservation of charged vector current(CVC) implies $C_6^V(0) = 0$. The axial vector form factors are parametrized as [27]

$$C_i^A(Q^2) = C_i^A(0) \quad \left(1 + \frac{Q^2}{M_A^2}\right)^{-2} \left(1 + \frac{Q^2}{3M_A^2}\right)^{-1}, \quad i = 3, 4, 5$$
(12)

where $C_3^A = C_4^A = 0$, $C_5^A(0) = 1.2$ and $C_6^A(Q^2) = M^2 \frac{C_5^A(Q^2)}{m_{\pi}^2 + Q^2}$, $Q^2 = -q^2$, M_A is the axial vector dipole mass and m_{π} is the pion mass. For the numerical calculations we have taken $M_A = 1.1 \text{GeV}$.

In Eq.(6), $\mathcal{P}^{\sigma\lambda}$ is the Δ propagator in momentum space and is given as :

$$\mathcal{P}^{\sigma\lambda} = \frac{P^{\sigma\lambda}}{P^2 - M_{\Delta}^2 + iM_{\Delta}\Gamma} \tag{13}$$

where $P^{\sigma\lambda}$ is the spin-3/2 projection operator given by

$$P^{\sigma\lambda} = \sum_{spins} \psi^{\sigma} \bar{\psi}^{\lambda} = (\not P + M_{\Delta}) \left(g^{\sigma\lambda} - \frac{2}{3} \frac{P^{\sigma} P^{\lambda}}{M_{\Delta}^2} + \frac{1}{3} \frac{P^{\sigma} \gamma^{\lambda} - P^{\sigma} \gamma^{\lambda}}{M_{\Delta}} - \frac{1}{3} \gamma^{\sigma} \gamma^{\lambda} \right) (14)$$

and the delta decay width Γ is taken to be a P-wave width [26]:

$$\Gamma(W) = \frac{1}{6\pi} \left(\frac{f_{\pi N\Delta}}{m_{\pi}}\right)^2 \frac{M}{W} |\mathbf{q}_{cm}|^3 \tag{15}$$

 $|\mathbf{q}_{cm}|$ is the pion momentum in the rest frame of the resonance and W is the center of mass energy.

Inside the nuclear medium, the mass and width of delta are modified as

$$\Gamma \to \Gamma - 2Im\Sigma_{\Delta} \quad and \quad M_{\Delta} \to M_{\Delta} = M_{\Delta} + Re\Sigma_{\Delta}.$$
 (16)

5

where $\tilde{\Gamma}$ is the Pauli reduced decay width. The expressions for $\tilde{\Gamma}$ and the real and imaginary part of the Δ self energy are taken from Oset et al. [26].

The pions produced in this process undergo multiple scattering and some of them are absorbed. This is treated in a Monte Carlo simulation which has been taken from Ref. [14]. In the case of π^+ , there is an additional channel available in a nuclear medium where its production may be enhanced. This is when a π^0 produced through the reaction $\nu_{\mu} + n \rightarrow \mu^- + \Delta^+, \Delta^+ \rightarrow p + \pi^0$ inside a nucleus may re-scatter through the nucleons present in the nuclei and give rise to a π^+ through the strong interaction process i.e. $\pi^0 + p \rightarrow \pi^+ + n$. This has been taken into account by using the charge exchange scattering matrix discussed by Oset et al. [28] and leads to a small increase of about 3-4% in the total π^+ production cross sections.

4. COHERENT PION PRODUCTION

The ν_{μ} induced coherent one pion production on ${}^{12}C$ target i.e. $\nu_{\mu} + {}^{12}_{6}C \rightarrow \mu^{-} + {}^{12}_{6}C + \pi^{+}$ for which the cross section is given by an expression similar to Eq.(5). However, the matrix element \mathcal{M}_{fi} is now given by

$$\mathcal{M}_{fi} = \frac{G_F}{\sqrt{2}} \cos\theta_c L^{\mu} J_{\mu} \mathcal{F}(\vec{q} - \vec{k}_{\pi}) \tag{17}$$

where J_{μ} the hadronic current is now given by

$$J_{\mu} = \sqrt{3} \frac{f_{\pi N \Delta}}{m_{\pi}} \sum_{r,s} \bar{u}_s(p) k_{\pi \sigma} \mathcal{P}^{\sigma \lambda} \mathcal{O}_{\lambda \mu} u_r(p)$$
(18)

 $\mathcal{F}(\vec{q}-\vec{k}_{\pi})$ is the nuclear form factor given by

$$\mathcal{F}(\vec{q} - \vec{k}_{\pi}) = \int d^3 \vec{r} \left[\rho_p(\vec{r}) + \frac{1}{3} \rho_n(\vec{r}) \right] e^{-i(\vec{q} - \vec{k}_{\pi}) \cdot \vec{r}}$$
(19)

When pion absorption effect is taken into account using the Eikonal approximation then the nuclear form factor $\mathcal{F}(\vec{q}-\vec{k}_{\pi})$ is modified to $\tilde{\mathcal{F}}(\vec{q}-\vec{k}_{\pi})$ which is calculated in Eikonal approximation to be [19]:

$$\tilde{\mathcal{F}}(\vec{q} - \vec{k}_{\pi}) = 2\pi \int_0^\infty b \ db \int_{-\infty}^\infty dz \ \rho(\vec{b}, z) \ J_0(k_{\pi}^t b) e^{i(|\vec{q}| - k_{\pi}^l)z} e^{-if(\vec{b}, z)}$$
(20)

where $f(\vec{b}, z) = \int_{z}^{\infty} \frac{1}{2|\vec{k}_{\pi}|} \Pi(\rho(\vec{b}, z')) dz'$, k_{π}^{l} and k_{π}^{t} are the longitudinal and transverse components of the pion momentum and Π is the self-energy of pion, the expression for which is taken from Ref. [26].

5. RESULTS AND DISCUSSIONS

Here we present and discuss the effects of nuclear medium on the total cross sections σ for the ν_{μ} induced charged current quasielastic lepton production process(CCQE), charged current incoherent one pion production process(Incoh-CC1 π^+) and charged current coherent one pion production process(Coh-CC1 π^+). Using them we obtain the ratio for the charged current one pion production(Incoherent+Coherent contributions)

j	$E_{\nu}(\text{GeV})$	Free	Without RPA	With RPA
	0.15	0.65	0.08	0.04
	0.25	2.16	1.23	0.68
	0.45	4.62	3.73	2.69
	0.65	5.92	5.13	4.12
	0.85	6.51	5.78	4.87
	1.05	6.74	6.06	5.22
	1.25	6.82	6.17	5.36

Table 1. Results for total cross section $\sigma(\times 10^{-38} cm^2)$ for the ν_{μ} induced charged current quasielastic lepton production process in ${}^{12}C$.

cross section to the charged current quasielastic lepton production cross section i.e. $R(E) = \frac{\sigma^{CC1\pi^+}(E)}{\sigma^{CCQE}(E)}$ and compared our numerical results with the recent measurements performed by the MiniBooNE [11] and the K2K [12] collaborations and we also present the results for the planned T2K experiment [13].

In Table-1, we present the results of σ for the ν_{μ} induced CCQE process obtained in ¹²C. These results have been presented for ν_{μ} interacting with a free nucleon target as well as the CCQE process taking place from nucleons inside a Carbon target. The numerical results in ${}^{12}C$ have been obtained in the Fermi gas model using the Local Density Approximation with and without taking into account the nucleon correlation(RPA) effect. We find that when the cross section is calculated in the local Fermi gas model the reduction in the cross section is around 14% at $E_{\nu_{\mu}}=0.65$ GeV and around 10% at $E_{\nu_{\mu}}$ =1GeV as compared to the the cross sections calculated for the free nucleon case. To check the consistency of our local Fermi gas model with the other Fermi gas models available in the literature, like the models of Llewellyn Smith [29], Smith & Moniz [30], and Gaisser & O'Connell [31], we have found that our numerical results for the CCQE lepton production cross section are consistent with the results obtained by using other versions of the Fermi gas model [32]. When we incorporate the RPA effect, there is a further reduction in the cross section which is more at lower neutrino energies and becomes smaller at higher neutrino energies, for example, the cross section further reduces by about 20% at $E_{\nu_{\mu}}=0.65$ GeV and around 14% at $E_{\nu_{\mu}}=1$ GeV. Thus, we find that the nucleon correlation effect plays an important role at the present neutrino energies of interest.

In Table-2, we present the results for total cross section σ for the ν_{μ} induced incoherent charged current one pion production process(Incoh-CC1 π^+) in ${}^{12}C$. The numerical results are presented for ${}^{12}C$ and have been obtained in the Local Density Approximation. First we obtain the cross section without taking into account the medium modification on the Δ properties which we call it as the calculations without medium effect(WME), then we take the modifications of the Δ properties in the nuclear medium using Eq.(16) and call it as the calculations with medium effect(ME). Our

$E_{\nu}(\text{GeV})$	Without Medium	With Medium	With $ME + FSI$	
	$\operatorname{Effect}(\operatorname{ME})$	$\mathrm{Effect}(\mathrm{ME})$	Effect	
0.45	0.13	0.07	0.067	
0.65	1.58	0.89	0.76	
0.85	3.03	1.87	1.56	
1.05	4.05	2.62	2.21	
1.25	4.68	3.11	2.63	

Table 2. Results for total cross section $\sigma(\times 10^{-38} cm^2)$ for the ν_{μ} induced incoherent charged current one pion production process in ${}^{12}C$.

Table 3. Results for total cross section $\sigma(\times 10^{-38} cm^2)$ for the ν_{μ} induced coherent charged current one pion production process in ${}^{12}C$.

$E_{\nu}(\text{GeV})$	Without Medium	With Medium	With $ME + FSI$	
	$\operatorname{Effect}(\operatorname{ME})$	$\mathrm{Effect}(\mathrm{ME})$	Effect	
0.45	0.01	0.006	0.003	
0.65	0.126	0.07	0.034	
0.85	0.24	0.14	0.062	
1.05	0.36	0.22	0.11	
1.25	0.42	0.24	0.13	

final results are those when we also take into account the final state interaction(FSI) of the outgoing pions with the residual nucleus(ME+FSI) following the method given in Ref.[14]. We find that the nuclear medium effect leads to a reduction of around 35% for $E_{\nu\mu}=1$ GeV as compare to the cross section calculated without taking into account nuclear medium effect. When pion absorption effect is also taken into account there is a further reduction in the cross section which is around 16% for $E_{\nu\mu}=1$ GeV.

In Table-3, we have presented the results for σ for the ν_{μ} induced coherent charged current one pion production process(Coh-CC1 π^+) in ${}^{12}C$. The numerical results in ${}^{12}C$ have been obtained in the Local Density Approximation by taking the nuclear modification on the Δ properties and the final state interaction of pions with the residual nucleus. In this process the nuclear medium effect leads to a reduction of around 38% for $E_{\nu_{\mu}}=1$ GeV as compared to the cross section calculated without taking into account the medium medium modification of Δ -properties. When pion absorption effect is also taken into account there is a further reduction in the cross section which is around 50% for $E_{\nu_{\mu}}=1$ GeV.

Using the results of the total cross section σ given in Tables 1-3, we obtain the ratio $R(E) = \frac{\sigma^{CC1\pi^+}(E)}{\sigma^{CCQE}(E)}$ and compare our numerical results with the recent measurements performed by the MiniBooNE [11] and the K2K [12] collaborations. First we present and discuss the results obtained for the MiniBooNE experiment. For the Monte Carlo

Table 4. Results for the inelastic charged current $1\pi^+$ production cross sections without nuclear medium effect for the incoherent(Column-II) and coherent(Column-III) processes in ${}^{12}C$, inelastic production of pions from free proton target(Column-IV), charged current quasielastic lepton production cross section in the local Fermi gas model without RPA effect in ${}^{12}C$ (Column-V) and the ratio $R(E) = \frac{\sigma^{CC1}\pi^+(E)}{\sigma^{CCQE}(E)}$ has been shown in Column-VI.

$E_{\nu}(\text{GeV})$	Incoherent CC1 π^+ (without medium	Coherent CC1 π^+ (without medium	$1/3~\sigma$ (On free	Charged current quasielastic	$R(E) = \frac{\sigma^{CC1\pi^+}(E)}{\sigma^{CCQE}(E)})$
	effect)	effect)	proton target)	process(Without RPA)	
0.45	0.13	0.01	0.0112	3.73	0.04
0.55	0.77	0.06	0.053	4.55	0.19
0.65	1.58	0.126	0.096	5.13	0.35
0.75	2.35	0.188	0.137	5.52	0.48
0.85	3.03	0.24	0.171	5.78	0.59
0.95	3.59	0.28	0.2	5.95	0.68
1.05	4.05	0.36	0.224	6.06	0.76
1.15	4.4	0.40	0.243	6.13	0.82
1.25	4.68	0.42	0.25	6.17	0.86
1.35	4.88	0.44	0.267	6.18	0.90

analysis of the neutrino events, the MiniBooNE collaboration has used v3 NUANCE event generator [34]. In the Monte Carlo simulation, CCQE interactions on carbon were obtained by using the relativistic Fermi gas model [30], [35] with the axial dipole mass $M_A=1.2$ GeV and the resonant CC1 π^+ events were simulated using the Rein & Sehgal (R-S) model [36] with an axial mass $M_A^{1\pi} = 1.1$ GeV. Coherently produced CC1 π^+ events were generated using the Rein & Sehgal[37] model with the R-S absorptive factor replaced by NUANCE's pion absorption model and the overall cross section rescaled to reproduce the MiniBooNE's measurement of neutral current coherent π^0 production [38].

At the MiniBooNE, in the mineral $oil(CH_2)$ there are two free protons, therefore, there would be charged current incoherent one pion production (Incoh-CC1 π^+) from the free proton target as well, and total weight factor of $\frac{1}{3}$ would come with the free protons due to 6 protons and 6 neutrons inside the carbon nucleus.

In Table-4, using the results given in Tables-1-3, we present our results for the inelastic charged current $1\pi^+$ production cross sections without nuclear medium effect for the incoherent(Column-II) and coherent(Column-III) processes in ${}^{12}C$, inelastic production of pions from free proton target(Column-IV), charged current quasielastic lepton production cross section in the local Fermi gas model without RPA effect in ${}^{12}C(\text{Column-V})$ and the ratio $R(E) = \frac{\sigma^{CC1\pi^+}(E)}{\sigma^{CCQE}(E)}$ is given in Column-VI. In Table-5, we present our results for the inelastic charged current $1\pi^+$ production cross sections with nuclear medium and final state interaction effect for the incoherent(Column-

Table 5. Results for the inelastic charged current $1\pi^+$ production cross sections with nuclear medium and final state interaction effect for the incoherent(Column-II) and coherent(Column-III) processes in ${}^{12}C$, inelastic production of pions from free proton target(Column-IV), charged current quasielastic lepton production cross section in the local Fermi gas model with RPA effect along with quasilike events in ${}^{12}C$ (Column-V) and the ratio $R(E) = \frac{\sigma^{CC1\pi^+}(E)}{\sigma^{CCQE}(E)}$ has been shown in Column-VI.

$E_{\nu}(\text{GeV})$	Incoherent CC1 $\pi^+({\rm with\ medium\ }$	Coherent CC1 $\pi^+({\rm with\ medium\ }$	1/3 σ (On free	Charged current quasielastic	$R(E) = \frac{\sigma^{CC1\pi^+}(E)}{\sigma^{CCQE}(E)})$
	& final state interaction effect)	& final state interaction effect)	proton target)	process(With RPA+QE-like)	
0.45	0.067	0.003	0.0112	2.69 + 0.006 = 2.70	0.03
0.55	0.356	0.015	0.053	3.50 + 0.055 = 3.55	0.12
0.65	0.76	0.034	0.096	4.12 + 0.14 = 4.26	0.21
0.75	1.17	0.05	0.137	4.56 + 0.23 = 4.8	0.28
0.85	1.56	0.062	0.171	4.87 + 0.31 = 5.18	0.35
0.95	1.91	0.08	0.2	5.09 + 0.37 = 5.46	0.40
1.05	2.21	0.10	0.224	5.22 + 0.42 = 5.64	0.45
1.15	2.45	0.11	0.243	5.31 + 0.45 = 5.76	0.49
1.25	2.63	0.13	0.25	5.36 + 0.48 = 5.84	0.52
1.35	2.76	0.14	0.267	5.39 + 0.50 = 5.89	0.54

II) and coherent(Column-III) processes in ${}^{12}C$, inelastic production of pions from free proton target(Column-IV), charged current quasielastic lepton production cross section in the local Fermi gas model with RPA effect in ${}^{12}C$ (Column-V) and the ratio $R(E) = \frac{\sigma^{CC1\pi^+}(E)}{\sigma^{CCQE}(E)}$ is given in Column-VI. In Column-VI, we have also incorporated quasielastic like events, the contribution to which is coming from the inelastic channel when a pion does not appear in the final state and one only observes a lepton.

Using the results of the cross sections shown in Tables-4 and 5, we have plotted in Fig.(1) the ratio $R(E) = \frac{\sigma^{CC1\pi^+}(E)}{\sigma^{CCQE}(E)}$ of the cross sections for ν_{μ} induced charged current one pion production process to the charged current quasielastic process. The one pion production includes contributions from incoherent as well as coherent channels. In the ν_{μ} induced lepton production in ¹²C when the cross section for the pion production process is calculated without nuclear medium effect and the cross section for quasielastic lepton production process is calculated in the local Fermi gas model(FGM) without RPA effect, we find that the contribution from the inelastic channel is around 35% at $E_{\nu}=0.65$ GeV and 75% at $E_{\nu}=1$ GeV in comparison to the contribution of the lepton events from the charged current quasielastic process at these energies respectively.

Our final result for the ratio is the one where charged current one pion production cross section is calculated for ν_{μ} induced reaction on free proton as well as from ¹²C nucleus with nuclear medium and final state interaction effect and the quasielastic lepton production cross section for ν_{μ} induced reaction in ¹²C nucleus is calculated in the local

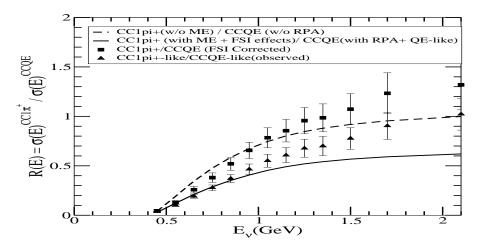


Figure 1. Ratio of the cross sections for ν_{μ} induced charged current one pion production process to the charged current quasielastic process in mineral oil. The dashed line shows the results corresponding to Column-VI of Table-1 and the solid line shows the results corresponding to Column-VI of Table-2. Squares shows the FSI corrected experimental points and triangle-up denotes the ratio of the cross sections for the observed events of $CC1\pi^+$ -like/CCQE-like process in the MiniBooNE experiment [11].

Fermi gas model with RPA effect. This also includes the quasi-like events coming from the inelastic channel when a pion doesn't appear in the final state and one only observes a lepton. We find that the contribution from the inelastic channel is 20% at $E_{\nu}=0.65 \text{GeV}$ and around 42% at $E_{\nu}=1$ GeV as compared to the contribution from the quasielastic channel. In Fig.(1), we compare our numerical results with the experimentally observed results and the FSI corrected results reported by the MiniBooNE collaboration [11]. FSI corrected results are those where using the Monte Carlo the final state interaction effect has been switched off i.e. no hadronic re-interactions have been considered. We find that our theoretical results for the ratio $R(E) = \frac{\sigma^{CC1\pi^+}(E)}{\sigma^{CCQE}(E)}$ obtained by switching off nuclear medium effect in the numerator and the denominator when calculated in the local Fermi gas model without RPA effect (Table-4) are in agreement with the FSI corrected results of the MiniBooNE [11]. When, in the ratio, R(E) we consider the nuclear medium and final state interaction effect in the numerator and the denominator calculated in the local Fermi gas model with RPA effect along with the contribution of quasilike events from the inelastic channel (Table-5) the numerical results are in agreement with the experimental observed results reported by the MiniBooNE collaboration [11]. The agreement is better in the ν_{μ} energy region of $E_{\nu_{\mu}} < 1.2$ GeV. Our results for R(E) are smaller than the experimental results for $E_{\nu_{\mu}} \geq 1.2$ GeV. This may be due to the fact that at high neutrino energies the contribution to the $1\pi^+$ cross section in nuclei is also expected to come from the higher nucleon resonances which has not been considered here. Our results of the cross sections calculated for $CC1\pi^+$ and CCQE reactions are in agreement with the recent calculations performed by various groups, like the calculations performed by Leitner et al. [39], Valverde et al. [40] and Benhar et al. [41] for the charged

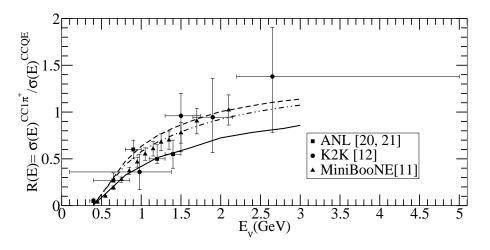


Figure 2. $R(E) = \frac{\sigma^{CC1\pi^+}(E)}{\sigma^{CCQE}(E)}$ in polystyrene(C_8H_8). The dashed(dashed-double dotted) line shows the results for R(E) obtained by using $\sigma^{CC1\pi^+}$ without(with) nuclear medium effect and σ^{CCQE} in the FGM without RPA effect. Solid line shows our results for the cross section calculated with medium and FSI effect in the case of CC1 π^+ production and quasielastic lepton production cross section calculated in FGM with RPA effect. The denominator also includes quasi-like events. Experimental points are the K2K(circle) [12], ANL(square) [20], [21] and MiniBooNE(traingle-up) results [11].

current quasielastic lepton production process, the calculations of Leitner et al. [39] and Benhar et al. [41] for the charged current incoherent pion production process and with the calculations of Alvarez-Ruso et al. [42], Leitner et al. [43], Amaro et al. [44] and Berger and Sehgal [45] for the charged current coherent pion production process.

The K2K collaboration [12] has reported the results for the single charged pion production in charged-current muon neutrino interactions with carbon using SciBar detector. The CC1 π production in the resonance region has been measured relative to the cross section of CCQE to reduce the impact of neutrino flux uncertainties. For the Monte Carlo analysis of the events K2K used the NEUT [46] event generator. The K2K collaboration in their Monte Carlo analysis for the CCQE scattering used Smith & Moniz [30] Fermi gas model with Fermi surface momentum of 225 MeV for carbon and the axial dipole mass $M_A=1.1$ GeV. For the production of single pions via baryon resonance excitations, Rein and Sehgal's model was used [36, 47] with axial mass $M_A^{1\pi} = 1.1$ GeV. The effect of Pauli blocking in the resonance process and pion absorption effect has been taken into account [12].

At K2K, in the polystyrene (C₈H₈) target there are eight free protons and we calculate the charged current incoherent one pion production (Incoh-CC1 π^+) from the free proton target as well and take a total weight factor of $\frac{1}{6}$ with free protons due to 48 protons and 48 neutrons inside the eight carbon nuclei. Using the numerical results given in Tables-1-3, we obtain the ratio $R(E) = \frac{\sigma^{CC1}\pi^+(E)}{\sigma^{CCQE}(E)}$ and plotted in Fig.(2) our results for the ratio with and without nuclear medium effect.

In Fig.(2) using Tables-4 and 5, we show the results for the ratio of total one pion

production to the quasielastic lepton production cross sections for ν_{μ} induced reaction in polystyrene(C_8H_8), i.e. $R(E) = \frac{\sigma^{CC1\pi^+}(E)}{\sigma^{CCQE}(E)}$ as a function of neutrino energy. Here we also compare our numerical results with the experimental observations of the MiniBooNE [11] and the K2K [12] collaborations and also with the earlier experimental results of ANL experiment which were performed using Deuterium target [20]. To plot the different experimental results on the same figure MiniBooNE [11] and K2K [12] results have been re-scaled to an isoscalar target by introducing a scaling factor of 0.80 for the MiniBooNE and 0.89 for the K2K [11] analysis. In the present analysis of ANL experiment no invariant mass cut has been applied while ANL used a cut on invariant mass W < 1.4GeV and the MiniBooNE spectrum is such that pion production events are considered only in the region W < 1.6 GeV and for the K2K's measurement the invariant mass W < 2 GeV [12].

In this figure, we also show the ratio R(E)(dashed line) when no nuclear medium effect is taken into account either in the quasielastic process or in the inelastic process. When the cross sections are calculated without any nuclear medium modification except the Fermi motion and Pauli principle for the quasielastic process and without any modification of Δ properties in the nuclear medium in case of inelastic process, the results for R(E) are shown by dashed-double dotted line. We find that our numerical results for the ratio obtained by using local Fermi gas model(FGM) with RPA effect for the charged current quasielastic(CCQE) lepton production cross section and charged current one pion(CC1 π^+) production cross section calculated with nuclear medium and final state interaction effect, are in agreement with the experimental observations for $E_{\nu_{\mu}} < 1.2$ GeV.

Now we shall present the numerical results for the scattering cross section σ obtained for ν_{μ} induced charged current reaction in ¹⁶O used in the calculation for R(E) obtained for water(H₂O) Cerenkov detector being used in the T2K experiment. The details of the numerical calculations may be found in Ref.[32].

In Table-6, we present our results for the inelastic charged current $1\pi^+$ production cross sections without nuclear medium(WME) and with nuclear medium(ME) effect for the incoherent(Column-II) and coherent(Column-III) processes in ¹⁶O, inelastic production of pions from free proton target(Column-IV), charged current quasielastic lepton production cross section in the local Fermi gas model without RPA effect in ¹⁶O(Column-V). Using these results we obtain the ratio $R(E) = \frac{\sigma^{CC1\pi^+}(E)}{\sigma^{CCQE}(E)}$, where the numerator has been calculated without(Column VI) and with(Column VII) nuclear medium effect while the denominator has been calculated without RPA effect in our local Fermi gas model. The contribution from the inelastic channel for the ν_{μ} induced lepton production in ¹⁶O when the cross section for the pion production process is calculated without nuclear medium effect and the cross section for quasielastic lepton production process is calculated in the local Fermi gas model without RPA effect is around 68% at $E_{\nu}=1$ GeV in comparison to the contribution of the lepton events from charged current quasielastic process. With the incorporation of nuclear medium effect

Table 6. Results for the inelastic charged current $1\pi^+$ production cross sections without medium effect(WME) and with nuclear medium(ME) effect for the incoherent(Column-II) and coherent(Column-III) processes in ¹⁶O, charged current $1\pi^+$ production from free proton target(Column-IV), charged current quasielastic(CCQE) lepton production cross section(Column-V) in the local Fermi gas model without RPA effect in ¹⁶O and the ratio $R(E) = \frac{\sigma^{CC1\pi^+}(E)}{\sigma^{CCQE}(E)}$ have been shown in Columns-VI & VII.

E_{ν}	Incoherent $CC1\pi^+$		+ Cohere	Coherent CC1 π^+		e CCQE	$R(E) = \frac{\sigma^{CC1\pi^+}(E)}{\sigma^{CCQE}(E)})$	$R(E) = \frac{\sigma^{CC1\pi^+}(E)}{\sigma^{CCQE}(E)}$
(GeV))							
	wme (I)	me (II)	wme (III)	$^{\rm ME}$ (IV)	(V)	Without RPA (VI	$) \frac{(I+III+V)}{VI}$	$\frac{(II+IV+V)}{VI}$
0.4	0.03	0.018	0.002	0.001	0.002	4.55	0.007	0.0046
0.6	1.56	0.83	0.12	0.066	0.06	6.75	0.26	0.14
0.8	3.59	2.12	0.29	0.17	0.12	7.82	0.51	0.31
1.0	5.10	3.18	0.38	0.24	0.16	8.30	0.68	0.43
1.2	6.12	3.95	0.49	0.31	0.20	8.48	0.80	0.52
1.4	6.81	4.53	0.56	0.36	0.21	8.52	0.89	0.60
1.6	7.32	4.97	0.58	0.40	0.23	8.50	0.96	0.66

in the inelastic one pion production process this contribution becomes around 42% at $E_{\nu}=1$ GeV when compared with the contribution of the quasielastic lepton production calculated in the local Fermi gas model without the RPA effect.

In Table-7, we present our final results for the ratio R(E) when the inelastic charged current $1\pi^+$ production cross section is obtained with nuclear medium and final state interaction effect for the incoherent(Column-II) and coherent(Column-III) processes in ^{16}O , inelastic production of pions from free proton target(Column-IV) and the charged current quasielastic lepton production cross section is obtained in the local Fermi gas model with RPA effect(Column-V). The ratio $R(E) = \frac{\sigma^{CC1\pi^+}(E)}{\sigma^{CCQE}(E)}$ is given in Column-VI. In Column-VI, we also incorporate quasielastic like events, the contribution of which is coming from the inelastic channel when a pion does not appear in the final state and one only observes a lepton. We find that the contribution from the inelastic channel is around 14% at E_{ν} =0.6GeV and 36% at E_{ν} =1GeV as compared to the contribution from the quasielastic channel. Using the results given in Tables-6 and 7, we have plotted the ratio $R(E) = \frac{\sigma^{CC1\pi^+}(E)}{\sigma^{CCQE}(E)}$ in Fig.(3) and find that the nuclear medium effect is important both for charged current quasielastic lepton production as well as charged current $1\pi^+$ production processes for the T2K energies.

To examine the dependence of Q^2 distribution on the nuclear effect, we study this distribution for the ν_{μ} induced reaction in ¹⁶O averaged over the T2K flux for CCQE and CC1 π^+ processes. In Fig.(4) the Q^2 distribution is shown for the charged current

Table 7. Results for the inelastic charged current $1\pi^+$ production cross sections with nuclear medium and final state interaction effect for the incoherent(Column-II) and coherent(Column-III) processes in ¹⁶O, inelastic production of pions from free proton target(Column-IV), charged current quasielastic lepton production cross section in the local Fermi gas model with RPA effect in ¹⁶O(Column-V) and the ratio $R(E) = \frac{\sigma^{CC1\pi^+}(E)}{\sigma^{CCQE}(E)}$ has been shown in Column-VI.

$E_{\nu}(\text{GeV})$	Incoherent CC1 π^+ (with medium	Coherent CC1 π^+ (with medium	$1/4~\sigma$ (On free	Charged current quasielastic	$R(E) = \frac{\sigma^{CC1\pi^+}(E)}{\sigma^{CCQE}(E)})$
	& final state interaction effect)	& final state interaction effect)	proton target)	process(With RPA+QE-like)	
0.4	0.017	0.0008	0.002	3.70 + 0.001 = 3.70	0.005
0.6	0.70	0.03	0.06	5.90 + 0.12 = 6.02	0.13
0.8	1.76	0.08	0.12	7.06 + 0.35 = 7.41	0.26
1.0	2.66	0.12	0.16	7.60 + 0.52 = 8.12	0.36
1.2	3.34	0.16	0.20	7.80 + 0.62 = 8.42	0.44
1.4	3.85	0.18	0.21	7.86 + 0.68 = 8.54	0.50
1.6	4.25	0.21	0.23	7.85 + 0.72 = 8.57	0.55

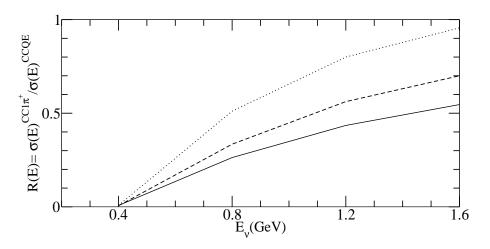


Figure 3. Ratio $R(E) = \frac{\sigma^{CC1\pi^+}(E)}{\sigma^{CCQE}(E)}$ of the cross sections for ν_{μ} induced CC1 π^+ production process to the CCQE lepton production process. The dotted(dashed) line shows the ratio without(with) nuclear medium effect in the case of $1\pi^+$ production process and the quasielastic lepton production cross section is calculated in FGM without(with) RPA effect. The solid line is the ratio when nuclear medium effect and the FSI effect is taken into account in the case of $1\pi^+$ production process and the quasielastic lepton production is calculated in FGM with RPA effect and the ratio when process and the quasielastic lepton production cross section is calculated in FGM with RPA effect and it also includes quasielastic like events.

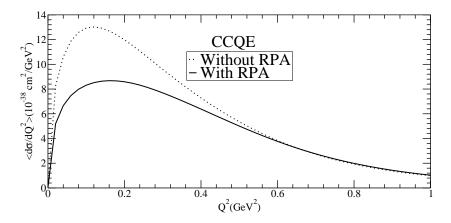


Figure 4. Q^2 distribution for ν_{μ} induced charged current quasielastic process in ¹⁶O averaged over the T2K spectrum.

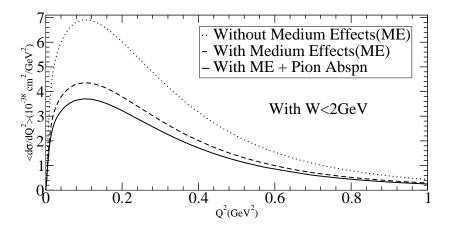


Figure 5. Q^2 distribution for ν_{μ} induced charged current incoherent $1\pi^+$ production process in ¹⁶O averaged over the T2K spectrum.

quasielastic process. We find that the reduction in the Q^2 distribution with RPA effect taken into account is around 35% in the peak region ($Q^2 = 0.12 GeV^2$) which becomes 6% at $Q^2 = 0.5 GeV^2$. In Fig.(5) we have shown the Q^2 distribution for the incoherent charged current one pion production process induced by ν_{μ} averaged over the T2K flux. We find that the reduction in the Q^2 distribution when medium effect is taken into account is around 35% which gets further reduced by 15% when we incorporate pion absorption effect.

6. Concluding Remarks

To conclude, we have studied in this paper the effect of nuclear medium on the inclusive quasielastic and charged current one pion production in nuclei and compared our results, for the ratio $R(E) = \frac{\sigma^{CC1\pi^+}(E)}{\sigma^{CCQE}(E)}$, with the recent experimental results from the MiniBooNE [11] and K2K [12] experiments. We have also applied our results to calculate the ratio R(E) for ν_{μ} induced reaction in water relevant for the T2K experiment which is planning to observe ν_{μ} disappearance using water Cerenkov detector. We find that the nuclear medium effect is important in the energy region of present accelerator experiments discussed here and the ratio R(E) depends significantly on the nuclear effect in the CCQE as well as $CC1\pi^+$ processes.

Acknowledgments

The work is supported by the DST, Government of India under the grant SR/S2/HEP-0001/2008.

References

- [1] K2K http://neutrino.kek.jp/
- [2] MiniBooNE http://www-boone.fnal.gov/
- [3] SciBooNE http://www-sciboone.fnal.gov/
- [4] http://jnusrv01.kek.jp/public/t2k
- [5] MINERVA http://minerva.fnal.gov/
- [6] CNGS http://proj-cngs.web.cern.ch/
- [7] MINOS http://www-numi.fnal.gov/
- [8] NOVA http://www-nova.fnal.gov/
- [9] Pontecorvo B 1960 Sov. J. of Phys. 10 1256
- [10] Maki Z, Nakagawa M and Sakata S 1962 Prog. Theor. Phys. 28 870
- [11] Aguilar-Arevalo A A et al. 2009 Phys. Rev. Lett. 103 081801
- [12] Rodriguez A et al. 2008 Phys. Rev. D 78 032003
- [13] Obayashi Y 2008 arXiv:hep-ex/0807.4012
- [14] Vicente Vacas M J, Khankhasayev M Kh and Mashnik S G 1994 arXiv:nucl-th/9412023
- [15] Carrasco R C, Nieves J and Oset E 1993 Nucl. Phys. A 565 797
- [16] Singh S K and Oset E 1992 Nucl. Phys. A 542 587
 Singh S K and Oset E 1993 Phys. Rev. C 48 1246
- [17] Athar M Sajjad, Ahmad S and Singh S K 2006 Nucl. Phys. A 764 551
- [18] Athar M Sajjad, Chauhan S, Singh S K and Vicente Vacas M J 2009 Int. J. Mod. Phys. E 18 1469 Athar M Sajjad, Ahmad S and Singh S K 2007 Phys. Rev. D 75 093003 Ahmad S, Athar M Sajjad and Singh S K 2006 Phys. Rev. D 74 073008 Athar M Sajjad, Ahmad S and Singh S K 2005 Eur. Phys. J. A 24 459
- [19] Singh S K, Athar M Sajjad and Ahmad S 2006 Phys. Rev. Lett. 96 241801
- [20] Radecky G M et al. 1982 Phys. Rev. D 25 1161
- [21] Barish S J, Engler A, Kraemer R W, Miller K and Stacey B J 1977 Phys. Rev. D 16 3103
- [22] Jager C W de, Vries H de and Vries C de 1974 Atomic Data Nucl. Data Tables 14 479
- [23] Bradford R, Bodek A, Budd H and Arrington J 2006 Nucl. Phys. Proc. Suppl. 159 127
- [24] Oset E, Cordoba P Fernandez de, Salcedo L L and Brockmann R 1990 Phys. Rept. 188 79
 Oset E, Strottman D, Toki H and Navarro J 1993 Phys. Rev. C 48 2395
- [25] Nieves J, Amaro J E and Valverde M 2004 Phys. Rev. C 70 055503
- [26] Oset E and Salcedo L L 1987 Nucl. Phys. A 468 631
 Garcia Recio C, Oset E, Salcedo L L, Strottman D and Lopez M J 1991 Nucl. Phys. A 526 685
- [27] Lalakulich O, Paschos E A and Piranishvili G 2006 Phys. Rev. D 74 014009
- [28] Oset E, Salcedo L L and Strottman D 1985 Phys. Lett. B 165 13
- [29] Llewellyn Smith C H 1972 Phys. Rept. 3 261
- [30] Smith R A and Moniz E J 1972 Nucl. Phys. B 43 605; erratum: ibid. 1975 B 101 547

- [31] Gaisser T K and O'Connell J S 1986 Phys. Rev. D 34 822
- [32] Athar M Sajjad, Chauhan S and Singh S K 2009 arXiv:nucl-th/0908.1443
- [33] Aguilar-Arevalo A A et al. 2009 Nucl. Instr. Meth. A 599 28
- [34] Casper D 2002 Nucl. Phys. Proc. Suppl. 112 161
- [35] Aguilar-Arevalo A A et al. 2008 Phys. Rev. Lett. 100 032301
- [36] Rein D and Sehgal L M 1981 Annals Phys. 133 79
- [37] Rein D and Sehgal L M 1983 Nucl. Phys. B 223 29
- [38] Aguilar-Arevalo A A et al. 2008 Phys. Letts. B 664 41
- [39] Leitner T, Buss O, Alvarez-Ruso L and Mosel U 2009 Phys. Rev. C 79 034601 Leitner T, Alvarez-Ruso L and Mosel U 2006 Phys. Rev. C 73 065502
- [40] Valverde M, Amaro J E and Nieves J 2006 Phys. Lett. B 638 325
- [41] Benhar O and Meloni D 2007 Nucl. Phys. A 789 379
- [42] Alvarez-Ruso L, Geng L S, Hirenzaki S and Vicente Vacas M J 2007 Phys. Rev. C 75 055501
- [43] Leitner T, Mosel U and Winkelmann S 2009 Phys. Rev. C 79 057601
- [44] Amaro J E, Hernandez E, Nieves J and Valverde M 2009 Phys. Rev. D 79 013002
- [45] Berger Ch and Sehgal L M 2009 Phys. Rev. **D** 79 053003
- [46] Hayato Y 2002 Nucl. Phys. Proc. Suppl. 112 171
- [47] Rein D 1987 Z. Phys. C 35 43