arXiv:0903.3545v1 [physics.soc-ph] 20 Mar 2009

Complexity, time and music

Jean Pierre Boon*

Physics Department CP 231, Université Libre de Bruxelles, 1050 - Bruxelles, Belgium

(Dated: October 30, 2018)

Time and complexity

The formulation of the concept of *complexity* can be traced back to the late 19th century when the Austrian physicist Ludwig Boltzmann studied the evolution of physical systems. Boltzmann gave a microscopic content to the thermodynamic *entropy* in connection with the irreversible time evolution towards equilibrium where systems exhibit maximum disorder or complexity. It was another Austrian physicist, Erwin Schroedinger (also born in Vienna) who in the mid 20th century suggested that under non-equilibrium conditions, temporal evolution could produce ordered states with less complexity than the equilibrium state, or rather with a different kind of complexity. Time then acquires a new status: it is an evolutionary factor - the arrow of time - by which natural phenomena can make systems become organized, which organization materializes in the *emergence* of space- and time-dependent structures with various degrees of complexity. The concept of emergence was at the core of new insights that were highlighted in a 1972 article entitled More is different [1] in which physicist P.W. Anderson emphasized that an ensemble of simple elements is more than merely their sum, and that the whole can exhibit remarkable properties that cannot be predicted from the (even exact) knowledge of the constituting elements. Complexity appears as a characteristic of the ensemble of these elements, which, in physics, are often called the *degrees of freedom* of the system.

Complexity in art pieces may be viewed as the materialization of the many degrees of freedom involved in artistic creation, and this is probably one of the many reasons why art resists theoretical analysis, theory being understood as a set of principles and methods from which logical computation and analysis can be performed on sets of data obtained from measurements carried on a system (here the piece of art). Considered from this point of view, music may be more easily amenable to scientific analysis because of its underlying mathematical structure and because, when performed, it steers a one-dimensional course, the dimension of time.

The arrow of time is intrinsic to musical expression: music emerges from silence and returns to silence. And, in contrast with other forms of art, it is not possible to take a snapshot of a piece of music; if time were to be stopped, the music simply vanishes. In practical terms, a musical sequence can be considered as the time evolution of an acoustic signal, and therefore a piece of music can be cast in the form of a time series. Technically this means that, be it in the form of a sequence of acoustic pulses or in the written form of symbols in a music score, a piece of music can be cast as a set of data points distributed along an axis with the dimension of time. Such a set, however complicated it may be, can always be coded as a *string of bits*.

This leads us to the more formal concept of complexity as formulated in 1965 independently by G.J. Chaitin and A.N. Kolmogorov who proposed an algorithmic (objective) definition. The idea goes as follows: given a string of bits, which is the shortest computer program that is able to produce the string? It is clear that a finite sequence of 2N bits with alternatively 1 and 0 (10101010101010101...) should be produced by a program with minimal length (write N times 1 followed by 0) whereas a sequence with the same number of 1's and 0's distributed randomly (110100000111010100001011111...) can probably not be reproduced otherwise than by rewriting the complete string. The length of the program is then used to quantify the degree of complexity. An interesting aspect to the procedure is that one must - or the pointer of the computing machine must - scan sequentially the bits of the string in order to perform the computation, which is an operation performed in time. This observation indicates that the algorithmic measure of complexity implies a measurement in time. In particular, considering the string of data obtained from the coding of a piece of music, the algorithmic measure of its degree of complexity then yields a signature of the dynamics of that piece of music. And reciprocally the dynamics perceived in the music reflects - at least one of the components of - its complexity.

Complexity and music

Tools developed in the context of dynamical systems theory in mathematics and in physics provide techniques to analyze sets of data obtained from measurements on physical and other systems which exhibit complex behavior and are very difficult to explain on the basis of classical causal laws. For instance the laws of gravitational motion explain beautifully the orbital movement of planets in the solar system, but the energy dissipated in the erratic solar flares, turbulence in the atmosphere, cardiac arrhythmias, or stock market fluctuations cannot be described analytically by first principle laws. Yet data analysis of the time series obtained from measurements in

^{*}Electronic address: jpboon@ulb.ac.be; URL: http://poseidon.ulb.ac.be


such types of phenomena can provide quantitative measures from which their degree of complexity can be evaluated, and thereby provide insights to the mechanisms of complex behaviors.

How can we apply these concepts to the analysis of music, and what insights would this approach provide as to our perception of music? The answer to the first question is somewhat technical [2]. One can take the printed score of a chosen piece of music and play it on a synthesizer interfaced to a computer. The pitch values are converted into digital data which are stored in the computer memory where the score is now converted into a time series, say X(t) for a single part score. Pieces with several parts are treated part by part to produce a set of time series $X(t), Y(t), Z(t), \dots$. Alternatively on can access data libraries where digitally coded music scores are readily available. Once in the form of time series, data are processed with the tools developed in the context of dynamical systems theory.

From time to space

One particularly interesting characterization is obtained with the construction of the phase portrait: $X(t), Y(t), Z(t), \dots$ (or $X(t), X(t+n\Delta t), X(t+m\Delta t)$, using the time-delay method for single part pieces). Suppose we want to analyze a string trio piece, and we processed the violin part, X(t), the viola part, Y(t), and the cello part, Z(t). We then construct a three-dimensional Euclidean space spanned by X(t), Y(t), Z(t) called the phase space. The X-axis represents the range over which the notes are played on the violin, and similarly for the viola along the Y-axis, and for the cello along the Zaxis. Suppose the piece starts with the violin playing A, the the viola playing F, and the cello playing C simultaneously on the first beat of the first bar. Plotting the corresponding numerical values along each axis gives one point in the XYZ phase-space. The next note will give the next point in phase-space, and so on until the completion of the piece. Joining the points yields a trajectory as illustrated in Fig.1c which shows the phase portrait of the three part *Ricercar* of Bach's *Musical Offering*. The result is called the *phase portrait* which gives a spatial representation (in the abstract phase space) of the temporal dynamics of the music piece reconstructed from the time series obtained from the pitch variations as a function of time: the phase portrait maps the *time* evolution of a dynamical process onto a *space* representation.

So measuring characteristics of the spatial object provides a measure of the dynamics. In figure 1, along with the phase portrait of the Bach's piece, two typical extreme examples: an elementary score constructed as a canon of three repeatedly ascending and descending chromatic scales and a piece of random music constructed with a computer generated white noise algorithm. Obviously the three pieces exhibit very different space occupations. Dimensionality measures were also used in the






FIG. 1: Phase portraits: Ascending and descending chromatic scale (top) $D_f = 1$; Computer generated random music (center) $D_f = 3$; Ricercar from Bach's Musical Offering (bottom) $D_f = 1.72$.

context of plastic art: in the two-dimensional space of Pollock's abstract paintings, an identification of Pollock's style is obtained by measuring the fractional value of the space covered by the paint [3]. The same type of dimensionality analysis is performed for the phase portraits in music with the box counting method. To illustrate the procedure we consider the pictures shown in figure 1. The repeated ascending and descending chromatic scales are periodic in time so that their corresponding trajectory in space form a closed loop which has dimensionality $D_f = 1$. In contrast, a piece of random music explores all possible combinations in the course of its time evolution and therefore the resulting trajectory fills homogeneously the entire available space: the resulting object has dimensionality $D_f = 3$. On the one hand, we have an almost totally predictable musical piece, the chromatic scales with minimal complexity, and on the other hand a sequence of unpredictable subsequent sounds, therefore with maximal complexity. The piece of Bach lies in the intermediate range with a dimensionality $D_f = 1.72$. The dimension D_f (known as the Hausdorff dimension) computed by the box-counting method, characterizes the structure of the complete phase trajectory, and its value yields a quantitative evaluation of the global dynamics of the music piece.

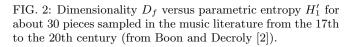
Global dynamics and local dynamics

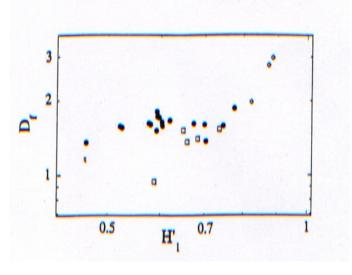
While the Hausdorff dimension provides an evaluation of the *global* dynamics of a piece of music, a measure of the *local* dynamics can be obtained from the application of information theory [2]. The analysis proceeds on the basis of the data files and goes along the lines of the discussion in the introductory section. A sequence of notes is viewed as a string of characters and is analyzed from the point of view of its information content. The string is defined by straightforward coding of the pitch by assigning a symbol to each note. The Shanon entropy Hmeasures the information content of a string of characters on the basis of their occurrence probability. It is defined such that its value has an upper bound (= 1) for a fully random sequence. H_0 is the zeroth order entropy which is a measure of the straight occurrence of each note, and the α -th order entropies, H_{α} ($\alpha \neq 0$), follow from the successive conditional probabilities at increasing orders. In fact the most relevant quantity is $H_{\alpha=1}$ which is the probability to find the note s_{i+1} given that the previous note was s_i . In addition, in western music, an important feature that must be accounted for is tonality (here noted θ). One therefore introduces a quantity defined as the *parametric entropy* H'_1 which measures the information content of a musical sequence quantifying the transition probabilities from one note to the next given that the transition can occur within the reference tonality $((s_i, s_{i+1}) \in \theta)$, outside the tonality $((s_i, s_{i+1}) \notin \theta)$, or from θ to off θ ($s_i \in \theta, s_{i+1} \notin \theta$), and vice-versa. The operational result is that a large value of the parametric entropy is indicative of frequent excursions away from the tonality, with transitions over intervals distributed over a large number of notes. On the contrary, the parametric entropy has a low value when a note determines almost unambiguously the next one, in particular when the next note remains in the range of tonality.

Dimensionality and entropic analyses performed on eighty sequences chosen in the music literature from the 17th century (J.S. Bach) to the 20th century (E. Carter) lead to interesting observations. When the values of D_f and H'_1 are organized in chronological order (referring to the date of composition) - with very few exceptions there is no obvious clustering of pieces by composer or by period of composition; this holds for dimensionality as well as for parametric entropy. Now when one plots the dimensionality D_f versus parametric entropy, H'_1 , as shown in Fig.2, a trend appears indicating a correlation between D_f and H'_1 , that is between local dynamics and global dynamics. While no analytical relation could be conjectured for $D_f = \mathcal{F}(H'_1)$, Fig.2 suggests that a statistical analysis performed on a larger number of music pieces should provide a better quantification.

Complexity and artistic value

The unexpected elements in a piece of music can be found in the deviations from established rules and the violation or even the mere rejection of such rules. In the context of classical forms, these deviations are mostly related to the liberty taken by the composer with respect to tonality. Thus when Leibowitz [4] considers the complexity of musical language, he argues that Bach's and Haendel's complex polyphonic style is commonly opposed to what has been called the homophony of Haydn and Mozart (...). According to which criteria does one evaluate simplicity and complexity? Only one: the counterpoint (...). However, continues Leibowitz, the counterpoint is hardly the only constituting element in music, and, even more, it should be obvious that music can be simple or complex independently of any notion of counterpoint. Leibowitz then considers the problem of harmony and so observes that the composer's *audacity as* well as harmonic complexity may and must be evaluated





according to further criteria. Those then invoked concern the principles of tonality expansion and here - as argued on the basis of a few specific examples - Haydn's and Mozart's works appear more audacious than those of their precursors. Obviously the argument is of considerable importance as it leads Leibowitz to the concept of increasing complexity which should determine the overall evolution of musical tradition. Considering that entropy provides a quantitative measure of the degree of complexity the present results show that complexity - in contrast with Leibowitz' hypothesis - appears to be characteristic of the composition rather than of the composer. Accordingly we find no indication of a systematic increase in complexity paralleling historically the evolution of classical music.

What we have considered is how complexity can be identified in music from the viewpoint of the dynamical nature of the musical object. Obviously there are aspects of music which have been ignored in this approach, such as the structural and spectral components of harmony and sound where complexity is to be identified with other tools. A global characterization of complexity in music implies a higher degree of complexity and therefore requires a sophisticated combination of various complementary approaches. Nevertheless a striking observation is that in both the analysis of complex structures in Pollock's abstract paintings and in the analysis of the dynamics of music pieces an identification of the complexity follows from the computation of the dimensionality, suggesting that the fractional nature of art might have an intrinsic value of more general significance.

References

[1] P.W. Anderson, *More is different*, Science, **177**, 393 (1972).

[2] J.P. Boon and O. Decroly, *Dynamical systems theory* for music analysis, Chaos, **5**, 501 (1995).

[3] R.P. Taylor, A.P. Micolich and D. Jonas, *Fractal anal*ysis of Pollock drip paintings, Nature, **399**, 422 (1999).

[4] R. Leibowitz, L'évolution de la musique de Bach à Schönberg, (Correa, Paris, 1951), Chap.2.