Deeply virtual Compton scattering and generalized parton distributions

S. Fazio*, R. Fiore* and L.L. Jenkovszky[†]

*Dipartimento di Fisica, Università della Calabria and Istituto Nazionale di Fisica Nucleare, Gruppo collegato di Cosenza I-87036 Arcavacata di Rende, Cosenza, Italy †Bogolyubov Institute for Theoretical Physics, Nat. Ac. Sciences, Kiev-143, 03680 Ukraine, RMKI (KFKI), POB 49, Budapest 114, H-1525 Hungary

Abstract. We present a comparison of a recently proposed model, which describes the Deeply Virtual Compton Scattering amplitude, to the HERA data.

Keywords: Compton scattering, Regge poles, Pomeron, parton distributions **PACS:** 12.38.Bx, 12.39.St, 13.87.-a

Exclusive production of a real photon, a vector meson or lepton pairs via deeply virtual scattering, $ep \rightarrow eVp$, where V stands generically for produced particles, is an interesting tool to investigate the diffractive properties of the Pomeron.

The linear Regge-trajectory of the Pomeron is,

$$\alpha_P(t, Q^2) = \alpha_0(Q^2) + \alpha'(Q^2)t,$$
(1)

where t is the squared four-momentum transferred at the proton vertex and Q^2 is the virtuality of the exchanged photon. The standard Regge pole parametrization of the scattering amplitude is

$$A(s,t,Q^{2}) = A_{0}e^{B(t,Q^{2})} \left(\frac{s}{s_{0}}\right)^{\alpha_{P}(t,Q^{2})},$$
(2)

where $s = W^2$ is the squared $\gamma^* p$ centre-of-mass energy, $s_0 = 1$ GeV² and $B(t, Q^2)$ is related to the radius associated with the proton vertex.

Models based on the Regge phenomenology have been proposed to describe the Deeply Virtual Compton Scattering (DVCS) amplitude [1, 2, 3, 4]. DVCS measurements are an important source in extracting information about General Parton Distributions (GPDs). These distributions can offer a holographic picture of the nucleon.

The DVCS data collected at the lepton-proton collider HERA can help to understand the properties of the Pomeron trajectory. There are many papers discussing in details the form and the values of the parameters of the Pomeron trajectory as well as their possible Q^2 dependence (for a recent review, see, e.g. [5]).

In the present paper we compare the model described in Ref. [1] and applied in Ref. [6] to the high-energy data on DVCS collected by the H1 and ZEUS detectors at HERA [7, 8, 9]. The model makes use of a logarithmic Pomeron Trajectory. The scattering amplitude has the form [1, 6]

$$A(s,t,Q^{2})_{\gamma^{*}p\to\gamma p} = -A_{0}e^{b\alpha(t)}e^{b\beta(z)}(-is/s_{0})^{\alpha(t)} = -A_{0}e^{(b+L)\alpha(t)+b\beta(z)},$$
(3)

where $L \equiv \ln(-is/s_0)$, the trajectory at the proton vertex is

$$\alpha(t) = \alpha_0 - \alpha_1 \ln(1 - \alpha_2 t), \tag{4}$$

whereas the trajectory at the photon vertex is

$$\boldsymbol{\beta}(z) = \boldsymbol{\alpha}_0 - \boldsymbol{\alpha}_1 \ln(1 - \boldsymbol{\alpha}_2 z), \tag{5}$$

 $z = t - Q^2$ being a new variable introduced in Ref. [1].

For not too large Q^2 the contribution from longitudinal photons to DVCS is small (it vanishes for $Q^2 = 0$). Moreover, at the high energies typical of the HERA collider, the amplitude is dominated by the exchange a Pomeron conserving the helicity and, since the final photon is real and transverse, the initial one is also transverse and the helicity is conserved. Consider, instead, that electroproduction of vector mesons requires to take into account both longitudinal and transverse cross sections.

The cross section is given by

$$\frac{d\sigma}{dt}(s,t,Q^2) = \frac{\pi}{s^2} |A(s,t,Q^2)|^2.$$
 (6)

and the slope of the forward cone is

$$B = \frac{d}{dt} \ln(|A(s, t, Q^2)|^2).$$
 (7)

The parameters s_0 , α_1 and α_2 can be fixed by theoretical constraints, as explained in Ref. [1]. The free parameters are the intercept α_0 , the slope α and the normalization factor A_0 . Fit to the DVCS data collected at HERA [7, 8, 9] was performed and the results are shown in Fig. 1. The comparison of the model with data for the cross section as a function of Q^2 and W is shown in plot 1a and plot 1b, respectively, while the comparison with the H1 data for the differential cross section is shown in plot 1c. The fit suggests that the Pomeron in the DVCS has the intercept $\alpha_0 \simeq 1.2$, greater than that in hadronic reactions, and has the slope $\alpha' \simeq 0.25$, value typical of hadronic scattering. Then the Pomeron trajectory, according to this fit, seems to be not so flat as it was observed in the diffractive electroproduction of vector mesons in hard regime.

The fit of $d\sigma/dt$ was performed with all the parameters fixed excepted for the normalisation factor. One can see from plot 1c that the model does not agree with the H1 measurements (for a relevant discussion see Ref. [6]).

The slope *B* (see Eq. 7) is predicted to slightly rise with *W*, but to be almost independent of Q^2 . Fig. 2 shows the slope dependence for different values of *W* and *t figut*. In particular, the *t* dependence is shown in plot 2a at $Q^2 = 4 \text{ GeV}^2$ for three different values of *W*. The shrinkage of the slope for several values of *t* as a function of Q^2 at W = 60 GeV is shown in plot 2b and as a function of *W* at $Q^2 = 4 \text{ GeV}^2$ in Fig. 2c.

One of the main goals in studying DVCS is the possible extraction of the GPDs. In view of the difficulties encountered in performing the convolution procedure (see,

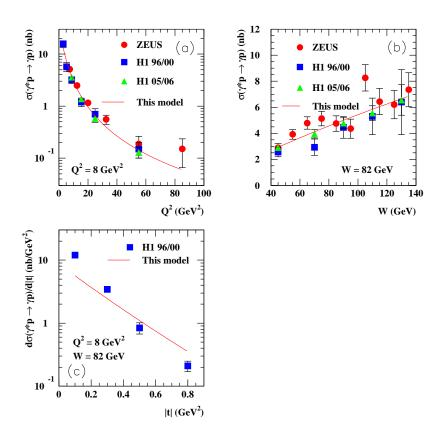


FIGURE 1. Comparison of the model of Ref. [1] with the DVCS data [7, 8, 9]. The cross section as a function of Q^2 (a) and W (b), and the differential cross section (c) are shown.

e.g., Ref. [3, 4]), the construction of any explicit model that satisfies the theoretical requirement, and fits the data, is important, since the amplitudes of such a model, in the first approximation, can be identified with the GPDs [10]. The model considered in the present paper is valid in the limit of high energies. At low energies, where direct channel resonances dominate, a similar model was constructed in Ref. [11]. Experimentally, DVCS was and is studied in different kinematical regions, from low energies (at JLab), through intermediate energies (by COMPASS) to high energies (at HERA). The unification of the asymptotic solutions is an ambitious goal of the theory, and duality may play here an important role, as shown in the "Road map" of Ref. [12] and in Fig. 3. In this figure, the present model is described in the upper right corner (small x and large Q^2 , the third variable, t, being "compactified"). There is a link between low and high energies along the horizontal axes, at the bottom of the figure, corresponding to the low- Q^2 , or the on-mass-shell connection between the resonance region and the high-energy smoothly asymptotic region. This connection was established by means of the dual models. A similar one, between low and high x values, should exist also for the off-mass-shell scattering or the structure function (upper part of Fig. 3).

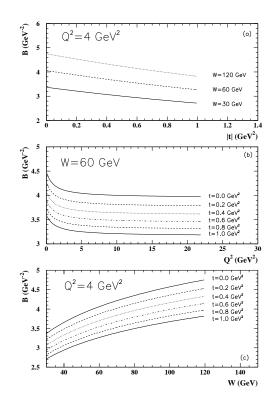


FIGURE 2. Slope behaviour, as calculated from Eq. (7), for several values of W, Q^2 and t.

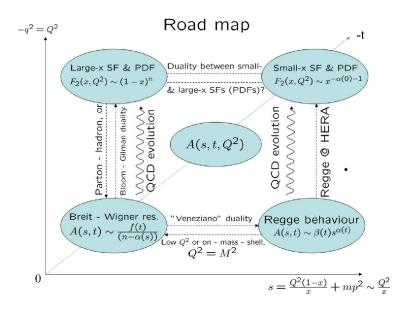


FIGURE 3. A Road map linking different asymptotic regimes of the scattering amplitude $A(s,t,Q^2)$ [12] is shown.

ACKNOWLEDGMENTS

We thank the organizers of the Workshop "Diffraction 2008" for their hospitality. We thank also M. Capua and F. Paccanoni for helpful discussions.

REFERENCES

- 1. M. Capua, S. Fazio, R. Fiore, L. L. Jenkovszky, and F. Paccanoni, Phys. Lett. B 645, 161 (2007).
- 2. D. Muller, Pomeron dominance in deeply virtual Compton scattering and the femto holographic image of the proton, arXiv:hep-ph/0605013.
- 3. K. Kumericki, D. Mueller, and K. Passek-Kumericki, *Sum rules and dualities for generalized parton distributions: is there a holographic principle*?, arXiv:0805.0152.
- F. M. Dittes, D. Mueller, D. Robaschik, B. Geyer, and J. Horejsi, *Phys. Lett. B* 209, 325 (1988);
 D. Mueller, D. Robaschik, B. Geyer, F. M. Dittes, and J. Horejsi, *Fortsch. Phys.* 42, 101 (1994).
- 5. A. Levy, for the ZEUS collaboration, arXiv:0706.1867.
- 6. S. Fazio and L. L. Jenkovszky, *Exclusive diffraction and Pomeron trajectory in ep collisions*, arXiv: hep-ex/0811.1018, to be published on the NPCS Journal.
- 7. H1 Coll., F. D. Aaron et al., *Phys. Lett. B* **659**, 796 (2008).
- 8. H1 Coll., A. Aktas et al., Eur. Phys. J. C 44, 1 (2005).
- 9. ZEUS Coll., S. Chekanov et al., *Phys. Lett. B* 573, 46 (2003).
- 10. R. Fiore, L. L. Jenkovszky, and V. Magas, Proceedings of the ISMD in California, *Acta Phys. Pol. B* **36**, 743 (2005); *Nucl. Phys. B (Proc. Suppl.)* **146**, 146 (2005).
- 11. R. Fiore, A. Flachi, L. L. Jenkovszy, A. Lengyel, and V. Magas, Phys. Ref. D 69, 014004 (2004).
- 12. L. L. Jenkovszky, V. Magas, and E. Predazzi, Eur. Phys. J. A 12, 361 (2001).