Antiferromagnetic 4-d O(4) Model

Isabel Campos^a, Luis A. Fernández^b and Alfonso Tarancón^a June 21, 2021

- a) Departamento de Física Teórica, Facultad de Ciencias, Universidad de Zaragoza, 50009 Zaragoza, Spain e-mail: isabel, tarancon@sol.unizar.es
- b) Departamento de Física Teórica I, Facultad de Ciencias Físicas, Universidad Complutense de Madrid, 28040 Madrid, Spain e-mail: laf@lattice.fis.ucm.es

Abstract

We study the phase diagram of the four dimensional O(4) model with first (β_1) and second (β_2) neighbor couplings, specially in the $\beta_2 < 0$ region, where we find a line of transitions which seems to be second order. We also compute the critical exponents on this line at the point $\beta_1 = 0$ (F₄ lattice) by Finite Size Scaling techniques up to a lattice size of 24, being these exponents different from the Mean Field ones.

1 Introduction

The action for the electroweak sector of the Standard Model has $SU(2)\times U(1)$ symmetry. If we consider the SU(2) part and take the limit in which gauge degrees of freedom are frozen, the resulting action is the O(4) non linear σ model, which has been extensively studied because its Spontaneous Symmetry Breaking pattern is related to the one exhibited by SU(2) in four dimensions.

The regularized version of the O(4) σ model on the lattice leads to an interacting continuum limit for d < 4 [1], while for d > 4 the theory is described by free bosonic fields [2, 3].

At the upper critical dimension, d = 4, deviations from Mean Field Theory (MFT) are expected. The MFT predictions for the scaling of thermodynamic quantities are corrected by multiplicative logarithmic terms [4, 5].

Perturbatively the infrared fixed point of the Callan-Symanzik function $\beta(g)$ moves to the origin as the dimension becomes four [4], also the fixed point is now a double zero (in contrast with the d < 4 case) which is responsible for the occurrence of such logarithmic corrections.

The existence of these corrections imply the triviality of the theory [6]. Triviality seems to persist when gauge fields are included [7, 8].

The common feature of all these approaches to the so-called triviality problem [7], is that the self-interactions of the scalar field in the broken phase are weak, and they can be reasonably studied within the context of perturbation theory. It is generally believed that the perturbative and the strong coupling regime belong to the same universality class. However, for the non-perturbative strong coupling regime a rigorous proof is still lacking and we have to rely on numerical simulations [9, 10]

The existence of a strongly interacting Higgs sector, with a complicated dynamics, rendering useless perturbation theory, is a possibility not to be discarded a priori. A large amount of work have been done actually in order to know whether or not non-perturbative effects could change the physics of the electro-weak symmetry breaking sector (for a review see [11]). In this sense, concerning the universality class of the RP^{N-1} models, the role of non-perturbative effects needs to be clarified [13].

Antiferromagnetism (AF) has been considered in a great variety of models in order to find properties not present in the purely ferromagnetic (FM) systems [12, 14] In the context of High $T_{\rm c}$ Superconductivity, AF seems to play an essential role. The transition from paramagnetic to non purely FM

ordered phases has been studied in two dimensional models [15, 16, 17, 18].

In four dimensions, in diluted systems recently new critical exponents have been obtained [19]. Also in d=4 a previous study of the AF Ising model [20] shows the existence of an AF phase non trivially equivalent to the standard FM one. However no new critical behavior was evidenced in this work.

Also in four dimensions, competing interactions have been considered in order to study the multicritical point of the Yukawa models. At this multicritical point four phases meet (FM, AF, Ferrimagnetic and PM). The question of whether or not it would be possible to define a non-trivial continuum limit at this point remains still an open problem [21, 22, 23, 24].

It is not clear the role that AF can play in the formulation of QFT, nevertheless it is worthwhile a careful study of this kind of models since they are known to have very rich phase diagrams, and presumably new universality classes could appear in which alternative formulations of continuum QFT should be possible. However, when defining a theory with AF couplings one has to be aware of the fact that higher order derivatives tends to violate reflection positivity [25, 26]. A possibility is to perform an appropriate tuning of the couplings in order to cancel the contributions coming from unphysical (negative norm) states.

The inclusion of gauge fields can change the situation [26], but it is worthwhile as a probe to see what happens in this limit when negative couplings are included, postponing for a future study the effect of gauge fields.

In this work we study how the existence of opposite couplings influence the vacuum of the theory, specifically, whether or not the Ground state (Ω) is frustrated (the energy cannot be minimized simultaneously for all couplings) or even disordered (non zero vacuum entropy).

2 The Model

Our starting point is the non-linear σ model, with action:

$$S_{\sigma} = -\beta \sum_{\mathbf{r},\mu} \Phi_{\mathbf{r}} \Phi_{\mathbf{r}+\hat{\mu}} . \tag{1}$$

Where Φ is a 4-component vector with fixed modulus $\Phi_{\mathbf{r}} \cdot \Phi_{\mathbf{r}} = 1$.

The naive way to introduce AF in the non-linear σ model is to consider a negative coupling. In this case the state with minimal energy for large β is

a staggered vacuum. On a hypercubic lattice, if we denote the coordinates of site \mathbf{r} as (r_x, r_y, r_z, r_t) , making the transformation

$$\mathbf{\Phi_r} \to (-1)^{r_x + r_y + r_z + r_t} \mathbf{\Phi_r} , \qquad (2)$$

the system with negative β is mapped onto the positive β one, both regions being exactly equivalent.

Therefore to consider true AF we must take into account either different geometries or more couplings, in order to break the symmetry under the transformation (2). In four dimensions the simplest option is to add more couplings, we have chosen to add a coupling between points at a distance of $\sqrt{2}$ lattice units.

Following this we will consider a system of spins $\{\Phi_r\}$ taking values in the hyper-sphere $S^3 \subset \mathbf{R}^4$ and placed in the nodes of a cubic lattice. The interaction is defined by the action

$$S = -\beta_1 \sum_{\mathbf{r},\mu} \mathbf{\Phi}_{\mathbf{r}} \mathbf{\Phi}_{\mathbf{r}+\hat{\mu}} - \beta_2 \sum_{\mathbf{r},\mu<\nu} \mathbf{\Phi}_{\mathbf{r}} \mathbf{\Phi}_{\mathbf{r}+\hat{\mu}+\hat{\nu}} , \qquad (3)$$

The transformation (2) maps the semi-plane $\beta_1 > 0$ onto the $\beta_1 < 0$, and therefore only the region with $\beta_1 \geq 0$ will be considered. On the line $\beta_1 = 0$ the system decouples in two F_4 independent sublattices.

When $\beta_2 = 0$ the model is known to present a continuous transition between a disordered phase, where O(4) symmetry is exact, to an ordered phase where the O(4) symmetry is spontaneously broken to O(3). This transition is second order, being the critical exponents those of MFT: $\alpha = 0$, $\nu = 0.5$, $\beta = 0.5$, $\eta = 0$ and $\gamma = 1$ up to logarithmic corrections. The critical coupling for this case can be studied analytically by an expansion in powers of the coordination number (q = 2d), being $\beta^c = 0.6055 + O(q^{-2d})$ [27].

From a Mean Field analysis, we observe that for $\beta_2 > 0$ the behavior of the system will not change qualitatively from the $\beta_2 = 0$ case but with higher coordination number. In fact, taking into account that the energy (for non-frustrated systems) is approximately proportional to the coordination number, there will be a transition phase line whose approximate equation is

$$\beta_1^{\rm c} + q\beta_2^{\rm c} = \beta^{\rm c} , \qquad (4)$$

where q is the quotient between the number of second and first neighbors. This line can be thought as a prolongation of the critical point at $\beta_2 = 0$

so the transitions on this line are expected to be second order with MFT exponents. This is also the behavior of the two couplings Ising model in this region [20].

When $\beta_2 < 0$, the presence of two couplings with opposite sign makes frustration to appear, and very different vacua are possible.

3 Observables and order parameters

We define the energy associated to each coupling:

$$E_1 \equiv \frac{\partial \log Z}{\partial \beta_1} = \sum_{\mathbf{r},\mu} \mathbf{\Phi}_{\mathbf{r}} \cdot \mathbf{\Phi}_{\mathbf{r}+\hat{\mu}} , \qquad (5)$$

$$E_2 \equiv \frac{\partial \log Z}{\partial \beta_2} = \sum_{\mathbf{r}, \mu < \nu} \mathbf{\Phi}_{\mathbf{r}} \cdot \mathbf{\Phi}_{\mathbf{r} + \hat{\mu} + \hat{\nu}} . \tag{6}$$

In terms of these energies, the action reads

$$S = -\beta_1 E_1 - \beta_2 E_2 \ . \tag{7}$$

It is useful to define the energies per bound as

$$e_1 = \frac{1}{4V}E_1, \ e_2 = \frac{1}{12V}E_2 \ ,$$
 (8)

where $V=L^4$ is the lattice volume. With this normalization e_1 , e_2 belong to the interval [-1,1].

We have computed the configurations which minimize the energy for several asymptotic values of the parameters. We have only considered configurations with periodicity two. More complex structures have not been observed in our simulations.

Considering only the $\beta_1 \geq 0$ case, we have found the following regions:

- 1. Paramagnetic (PM) phase or disordered phase, for small absolute values of β_1, β_2 .
- 2. Ferromagnetic (FM) phase. It appears when $\beta_1 + 6\beta_2$ is large and positive.

When the fluctuations go to zero, the vacuum takes the form $\Phi_{\mathbf{r}} = \mathbf{v}$, where \mathbf{v} is an arbitrary element of the hyper-sphere.

Concerning the definition of the order parameter let us remark that because of tunneling phenomena in finite lattice we are forced to use pseudo-order parameters for practical purposes. Such quantities behave as true order parameters only in the thermodynamical limit. In the FM phase, we define the standard (normalized) magnetization as

$$\mathbf{M}_{\mathrm{F}} = \frac{1}{V} \sum_{\mathbf{r}} \mathbf{\Phi}_{\mathbf{r}} , \qquad (9)$$

and we use as pseudo-order parameter the square root of the norm of the magnetization vector

$$M_{\rm F} = \langle \sqrt{\mathbf{M}_{\rm F}^2} \rangle$$
 (10)

This quantity has the drawback of being non-zero in the symmetric phase but it presents corrections to the bulk behavior order $1/\sqrt{V}$.

3. Hyper-Plane Antiferromagnetic phase (HPAF). It corresponds to large β_1 , with β_2 in a narrow interval ($[-\beta_1/2, -\beta_1/6]$ in the Mean Field approximation). In this region the vacuum correspond to spins aligned in three directions but anti-aligned in the fourth (μ).

In absence of fluctuations the associated vacuum would be $\Phi_{\mathbf{r}} = (-1)^{r_{\mu}}\mathbf{v}$, where μ can be any direction, and \mathbf{v} any vector on S^4 .

We define an ad hoc order parameter for this phase as

$$\mathbf{M}_{\mathrm{HPAF},\mu} = \frac{1}{V} \sum_{\mathbf{r}} (-1)^{r_{\mu}} \mathbf{\Phi}_{\mathbf{r}} . \tag{11}$$

 $\mathbf{M}_{\mathrm{HPAF},\mu}$ will be different from zero only in the HPAF phase, where the system becomes antiferromagnetic on the μ direction. From the four order parameters (one for every possible value of μ) only one of them will be different from zero in the HPAF phase. So, we define as the pseudo order parameter:

$$M_{\rm HPAF} = \sqrt{\sum_{\mu} \mathbf{M}_{\rm HPAF, \mu}^2} \ . \tag{12}$$

4. Plane Anti-Ferromagnetic (PAF) phase for β_2 large and negative. In this region the ground state is a configuration with spins aligned in two directions and anti-aligned in the remaining two. It is characterized with by one of the six combinations of two different directions (μ, ν) , and an arbitrary spin \mathbf{v} : $\Phi_{\mathbf{r}} = (-1)^{r_{\mu}+r_{\nu}}\mathbf{v}$. For the PAF region we first define

$$\mathbf{M}_{\text{PAF},\mu,\nu} = \frac{1}{V} \sum_{r} (-1)^{r_{\mu}+r_{\nu}} \mathbf{\Phi}_{\mathbf{r}} ,$$
 (13)

and the quantity we measure is

$$M_{\rm PAF} = \sqrt{\sum_{\mu < \nu} \mathbf{M}_{\rm PAF,(\mu,\nu)}^2} \tag{14}$$

In order to avoid undesirable (frustrating) boundary effects for ordered phases, we work with even lattice side L as periodic boundary conditions are imposed.

From this data we can compute the derivatives of any observable with respect to the couplings as the connected correlation function with the energies

$$\frac{\partial O}{\partial \beta_j} = \langle OE_j \rangle - \langle O \rangle \langle E_j \rangle \tag{15}$$

An efficient method to determine β_c for a second order transition is to measure the Binder cumulant [28] for various lattice size and to locate the cross point in the space of β .

For O(N) models $U_L(\beta)$ takes the form [29]:

$$U_L(\beta) = 1 + 2/N - \frac{\langle (\mathbf{m}^2)^2 \rangle}{\langle \mathbf{m}^2 \rangle^2}$$
 (16)

where \mathbf{m} is an order parameter for the transition.

It can be shown [28, 29] that $U_L(0) \to O(1/V)$ and $U_L(\infty) \to 2/N$. The slope of $U_L(\beta)$ at β_c increases with L.

The value of the Binder cumulant is closely related with the triviality of the theory since the renormalized coupling (in the massless thermodynamical limit) at zero momentum can be written as:

$$g_{\rm R} = \lim_{L \to \infty} g_{\rm R}(L) = \lim_{L \to \infty} (L/\xi_L)^d U_L(\beta_{\rm c})$$
(17)

where ξ_L is the correlation length in the size L lattice.

From this point of view triviality is equivalent to have a vanishing g_R in the thermodynamical limit. In this context it is clear that we can use the value of g_R to classify the universality class. Out of the upper critical dimension, L/ξ_L is a constant at β_c since $\xi \sim L$, and we could use the Binder cumulant for the same purpose [30]. At the upper critical dimension, ξ_L presents logarithmic corrections and L/ξ_L is no longer a constant at β_c . For the FM O(4) model in d=4 (upper critical dimension) we have perturbatively $L/\xi_L \sim (\ln L)^{-1/4}$ [31]. In order to have a non trivial theory, the Binder cumulant should behave as a positive power of $\ln L$, but from its definition [28] we see that $U_L(\beta) \leq 1$. This is just another way of stating the perturbative triviality of the FM O(4) model.

3.1 Symmetries on the F_4 lattice

In the $\beta_1 = 0$ case the system decouples in two independent lattices, each one constituted by the first neighbors of the other. So we consider two lattices with F₄ geometry. There are several reasons to choose the point $\beta_1 = 0$ for a careful study of the PM-PAF transition. The region with $\beta_1 > 1.5$ evolve painfully with our local algorithms; For small β_1 we expect very large correlation in MC time because the interaction between both sublattices is very small, and the response of one lattice to changes in the other is very slow. We also remark that the presence of two almost decoupled lattices is rather unphysical.

We also have the experience from a previous work for the Ising model [20] that the correlation length at its first order transition is smaller in the F_4 lattice, that means, we can find asymptotic critical behavior in smaller lattices.

However we should point out that the results in the F_4 lattice cannot be easily extrapolated to a neighborhood of the β_1 axis. Certainly, the geometry of the model is very modified when $\beta_1 \neq 0$, and perhaps continuity arguments present problems. Nevertheless, we have run also the case $\beta_1 \sim 0$, and as occurs in the Ising model we have not found qualitative differences.

In the following when we refer to the size of the lattice L on the F_4 lattice we mean a lattice with $L^4/2$ sites.

We have to find the configurations that maximize E_2 in order to define appropriate order parameters for the phase transition.

The system has a very complex structure. As starting point we have

studied numerically the vacuum with $\beta_2 \ll 0$. For this values we have found in the simulation:

1. The vacuum has periodicity two. To check this, we have defined:

$$\mathbf{V}_i = \frac{1}{L^d/2^d} \sum_I \mathbf{\Phi}_{I_i} , \qquad (18)$$

where i = 0, ..., 7 stands for the i^{th} vertex of each 2^4 hypercube belonging to the F_4 lattice, and with I we denote the 2^4 hypercubes themselves.

From these vectors we can define the 8 magnetizations associated to the elementary cell,

$$V_i = \langle \sqrt{\mathbf{V}_i^2} \rangle , \qquad (19)$$

We have checked that all V_i tends to 1 for the ordered phase in the thermodynamical limit, so we conclude that the ordered vacua have periodicity two.

Let us remark for the sake of completeness that all order parameters we have defined can be written as an appropriate linear combination of the V_i .

- 2. In the elementary cell, $\Phi_{\mathbf{r}+\hat{\mu}+\hat{\nu}} = \Phi_{\mathbf{r}} \ \forall \mu, \nu$ with $\mu < \nu$. So, in this section we will restrict the study of the vacuum structure to the four sites (i=0,1,2,3) belonging to the cube in the hyper-plane $r_t=0$.
- 3. We have measured the energy per bound associated to the second neighbors coupling. We check that in the thermodynamical limit $e_2 = -1/3$.
- 4. If we choose the symmetry breaking direction by keeping fix one vector, (eg. Φ_0) we find:

$$\sum_{i=1}^{3} ((\mathbf{\Phi_0} \cdot \mathbf{\Phi_i}) \mathbf{\Phi_0} - \mathbf{\Phi_i}) = 0 , \qquad (20)$$

The vacuum structure is not completely fixed by these three conditions since different symmetry breaking patterns are possible. For instance, a configuration $\mathbf{\Phi}_0 = (1, 0, 0, 0)$, $\mathbf{\Phi}_1 = (-1/3, \frac{2\sqrt{2}}{3}\mathbf{v_1})$, $\mathbf{\Phi}_0 = (-1/3, \frac{2\sqrt{2}}{3}\mathbf{v_2})$,

 $\Phi_0 = (-1/3, \frac{2\sqrt{2}}{3}\mathbf{v_3}),$ with v_i a 3-component unitary vector with the constraint $\sum_{i\neq j} \mathbf{v_i} \mathbf{v_j} = 0$, breaks O(4), but an O(2) symmetry remains (for the different v_i).

To determine which is the vacuum in presence of fluctuations, we consider four independent fields in a 2^4 cell with periodic boundary conditions. Let us first consider an O(2) group. We can study the four vectors as a mechanical system of mass-less links of length unity, rotating in a plane around the same point, whose extremes are attached with a spring of natural length zero. The energy for the system is:

$$E = -\sum_{i,j=0,i>j}^{3} \cos(\theta_i - \theta_j) . \qquad (21)$$

We consider the fluctuation matrix, $H = \partial E^2/\partial \theta_i \partial \theta_j$ in order to find the normal modes. The matrix elements of H take the form:

$$H_{i,j} = \delta_{ij} \sum_{k \neq i} \cos(\theta_i - \theta_k) - \cos(\theta_i - \theta_j) (1 - \delta_{ij}) , \qquad (22)$$

In the FM case the minimum correspond to $\theta_i = \phi$, for all *i*. There is a single zero mode, and a three times degenerated non-zero mode with eigenvalue $\lambda = -4$.

For the AF (maximum energy) case, the maximum energy is found, up to permutations, at $\theta_0 = \phi$, $\theta_1 = \phi + \pi$, $\theta_2 = \phi + \alpha$ and $\theta_3 = \phi + \pi + \alpha$, $\forall \alpha$. In addition to the ϕ freedom that corresponds to the global O(2) symmetry, there is a degeneration of the vacuum in the α angle and this zero mode is double $\forall \alpha$.

The other two eigenvalues are $\lambda_{1,2} = 2(1 \pm \cos \alpha)$, so, an additional zero mode appears when $\alpha = 0$, obtaining in this case a three fold degenerated zero mode corresponding to: $\theta_0 = \theta_1 = \theta_2 + \pi = \theta_3 + \pi$.

The O(4) case is qualitatively similar. We have 12 degrees of freedom. Of all configurations that minimize the energy, that with a largest degeneration (9-times) consist of 2 spins aligned and 2 anti-aligned that correspond to a PAF vacuum. We consider this degeneration as the main difference with the FM sector, and could be relevant to obtain different critical exponents.

In presence of fluctuations the configurations with largest degeneration are favored by phase space considerations, so we expect that the real vacuum is a PAF one. This statement will be checked below with Monte Carlo data in the critical region.

4 Finite Size Scaling analysis

Our measures of critical exponents are based on the FSS ansatz [32, 33]. Let be $\langle O(L,\beta)\rangle$ the mean value of an observable measured on a size L lattice at a coupling β . If $O(\infty,\beta) \sim |\beta - \beta_c|^{x_O}$, from the FSS ansatz one readily obtains [33]

$$\langle O(L,\beta)\rangle = L^{x_O/\nu} F_O(L/\xi(\infty,\beta)) + \dots ,$$
 (23)

where F_O is a smooth function and the dots stand for corrections to scaling terms.

To obtain ν we apply equation (23) to the operator $d \log M_{PAF}/d\beta$ whose related x exponent is 1. As this operator is almost constant in the critical region, we just measure at the extrapolated critical point or any definition of the apparent critical point in a finite lattice, the difference being small corrections-to-scaling terms.

For the magnetic critical exponents the situation is more involved as the slope of the magnetization or the unconnected susceptibility is very large at the critical point.

We proceed as follows (see refs. [12] for other applications of this method). Let be Θ any operator with scaling law $x_{\Theta} = 1$ (for instance the Binder parameter or a correlation length defined in a finite lattice divided by L). Applying eq. (23) to an arbitrary operator, O, and to Θ we can write

$$\langle O(L,\beta)\rangle = L^{x_O/\nu} f_{O,\Theta}(\langle \Theta(L,\beta)\rangle) + \dots$$
 (24)

Measuring the operator O in a pair of lattices of sizes L and sL at a coupling where the mean value of Θ is the same, one readily obtains

$$\frac{\langle O(sL,\beta)\rangle}{\langle O(L,\beta)\rangle}\bigg|_{\Theta(L,\beta)=\Theta(sL,\beta)} = s^{x_O/\nu} + \dots$$
 (25)

The use of the spectral density method (SDM) [34] avoids an exact a priori knowledge of the coupling where the mean values of Θ cross. We remark that usually the main source of statistical error in the measures of magnetic exponents is the error in the determination of the coupling where to measure. However, using eq. (25) we can take into account the correlation between the measures of the observable and the measure of the coupling where the cross occurs. This allows to reduce the statistical error in an order of magnitude.

4.1 FSS at the upper critical dimension: logarithmic corrections

It is well known that d=4 is the upper critical dimension of the FM O(4) model. As we have already pointed out logarithmic corrections to the Mean Field predictions are expected. In particular, FSS in its standard formulation breaks at d=4 because the essential assumption, namely $\xi_L(\beta_c) \sim L$ is no longer true. In fact, in four dimensions [6]:

$$\xi(\infty, t) \sim |t|^{-1/2} |\ln |t||^{\frac{1}{4}}$$
 (26)

The FSS formula for the correlation length was calculated by Brezin [31]. At the critical point one gets:

$$\xi(L, \beta_{\rm c}) \sim L(\ln L)^{1/4} \ .$$
 (27)

It has been suggested [9] that the usual FSS statement should be replaced by the more general one:

$$\frac{O(L, \beta_{c})}{O(\infty, \beta)} = F_{O}\left(\frac{\xi(L, \beta_{c})}{\xi(\infty, \beta)}\right) . \tag{28}$$

When applying the quotient method described above to systems in four dimensions one has to take into account the logarithmic corrections, so that the modified formula reads:

$$\frac{\langle O(sL,\beta)\rangle}{\langle O(L,\beta)\rangle}\bigg|_{\Theta(L,\beta)=\Theta(sL,\beta)} = s^{x_O/\nu} \left(1 + \frac{\ln s}{\ln L}\right)^{1/4} .$$
(29)

This point is particularly important when measuring the magnetic critical exponents because as we have already mentioned, the slope of the magnetization and susceptibility are very large, and one has to be very careful when locating the coupling where to measure.

5 Numerical Method

We have simulated the model in a L^4 lattice with periodic boundary conditions. The biggest lattice size has been L=24. For the update we have employed a combination of Heat-Bath and Over-relaxation algorithms (10 Over-relax sweeps followed by a Heat-Bath sweep).

The dynamic exponent z we obtain is near 1. Cluster type algorithms are not expected to improve this z value. In systems with competing interactions the cluster size average is a great fraction of the whole system, loosing the efficacy they show for ferromagnetic spin systems.

We have used for the simulations ALPHA processor based machines. The total computer time employed has been the equivalent of two years of ALPHA AXP3000. We measure every 10 sweeps and store the individual measures to extrapolate in a neighborhood of the simulation coupling by using the SDM.

In the F₄ case, we have run about $2 \times 10^5 \tau$ for each lattice size, being τ the largest integrated autocorrelation time measured, that corresponds to $M_{\rm PAF}$, and ranges from 2.3 measures for L=6 to 8.9 for L=24. We have discarded more than $10^2 \tau$ for thermalization. The errors have been estimated with the jack-knife method.

6 Results and Measures

6.1 Phase Diagram

We have studied the phase diagram of the model using a L=8 lattice. We have done a sweep along the parameter space of several thousands of iterations, finding the transition lines shown in Figure 1. The symbols represent the coupling values where a peak in the order parameter derivative appears.

The line FM-PM has a clear second order behavior. It contains the critical point for the O(4) model with first neighbor couplings ($\beta_1 \approx 0.6$, $\beta_2 = 0$) with classical exponents ($\nu = 0.5$, $\eta = 0$). In the $\beta_1 = 0$ axis, we have computed the critical coupling ($\beta_2^c \approx 0.18$) and the critical exponents as a test for the method in the F₄ lattice. We have also considered the influence of the logarithmic corrections when computing the exponents.

The lines FM-HPAF, HPAF-PAF and PM-HPAF show clear metastability, indicating a first order transition.

The regions between the lower dotted line and the PAF transition line, and between the upper dotted line and the FM transition line, are disordered up to our numerical precision. We could expect always a PM region separating the different ordered phases, however, from a MC simulation it is not possible to give a conclusive answer since the width of the hypothetical PM region decreases when increasing β_1 , and for a fixed lattice size there is a practical limit in the precision of the measures of critical values.

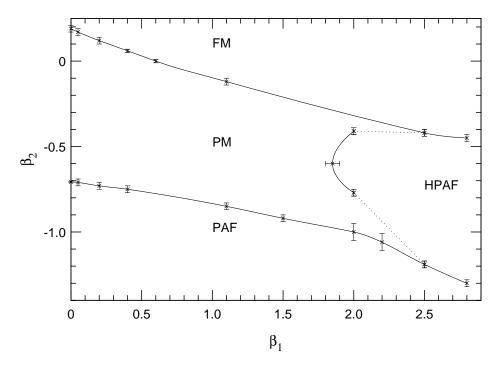


Figure 1: Phase diagram obtained from the MC simulation on a L=8 lattice

On the line PM-PAF we have found no signs of first order. We have done hysteresis cycles in several points and no metastability has been observed. In Figure 2 we plot the energy distribution at the coupling where a peak in the specific heat appears. There is no evidence of two-state signal up to L=24.

The likely second order behavior of the PM-PAF transition line contrast with the first order one found in the Ising model with two couplings in the analogous region [20]. This is not surprising because we are dealing now with a global continuous symmetry. The spontaneous symmetry breaking of such symmetries manifest in the appearance of soft modes or low energy excitations (long wavelength), the Goldstone bosons in QFT terminology [35]. The role of these soft modes is quite important and is actually under a a vigorous discussion in the two dimensional case [36, 37]. In general, these low energy modes will perturb the mechanism of long distance ordering, softening in this way the phase transitions.

Regarding the differences with the FM case, the most remarkable feature is the different vacuum structures appearing, specially the very large degeneration in the PAF transition, in contrast with the single degeneration of the

FM O(4) mode.

As the simpler point for study the properties of the transition, namely the critical exponents, is the F_4 limit, most of the MC work has been done for this case.

6.2 Results on the F_4 lattice

6.2.1 Results on the FM region

Firstly, we have checked our method on the FM region of the F_4 lattice. In Figure 3 the crossing points of the Binder cumulant for various lattice sizes are displayed. The prediction for the critical coupling $\beta_c \sim 0.1831(1)$ agrees with an earlier study by Bhanot [38].

Concerning the measures of critical exponents, we have applied the quotient method, described in section IV. In table 1 we quote the results when logarithmic corrections are included (formula (29)), and also for sake of comparison, when they are neglected (formula (25)). We see how in fact the

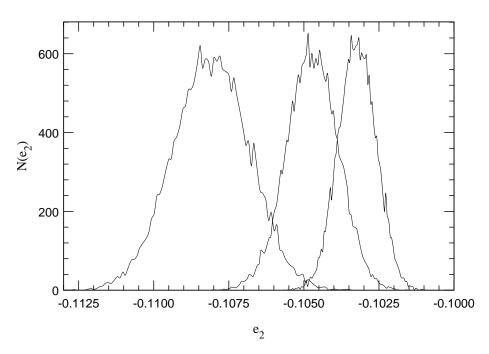


Figure 2: Energy distribution for L=16,20 and 24 at the peak of the specific heat on the F_4 lattice.

agreement of the critical exponents with the MFT predictions is better when the logarithmic corrections are taken into account.

From now on we will focus on the transition between the PM phase and the PAF phase on the F_4 lattice.

6.2.2 Vacuum symmetries on the PAF region

We will check using MC data that the ordered vacuum in the critical region is of type PAF.

Let us define

$$A_{ij} = \mathbf{V}_i \cdot \mathbf{V}_j \ . \tag{30}$$

The leading ordering corresponds to the eigenvector associated to the maximum eigenvalue of the matrix A, that should scale as $L^{-2\beta/\nu}$ at the critical point. The scaling law of the biggest eigenvalue agrees with the β/ν value reported in Table 3, and the associated eigenvector is, within errors, (1,1,-1,-1).

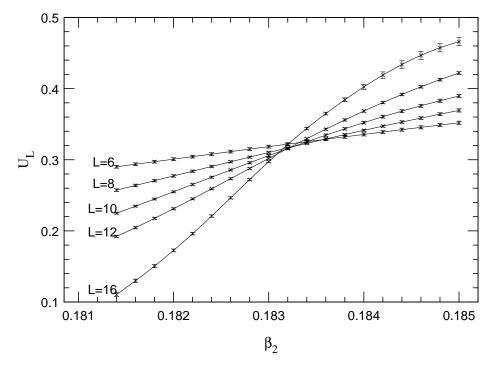


Figure 3: Crossing points of the Binder Cumulant for various lattice sizes on the FM-PM phase transition

L values	8/16	12/16	10/12			
(without logarithmic corrections)						
α/ν	0.08(5)	0.02(2)	0.13(12)			
β/ν	0.92(3)	0.94(3)	0.87(4)			
γ/ν	2.16(2)	2.12(2)	2.24(4)			
(with logarithmic corrections)						
α/ν	0.0	0.0	0.03(8)			
β/ν	1.04(3)	1.06(3)	1.04(2)			
γ/ν	1.94(3)	1.90(4)	1.93(3)			

Table 1: Critical exponents for the FM-PM phase transition in the F₄ lattice.

We also have found that the other eigenvalues scale as L^{-4} . This is the expected behavior if just the O(4) symmetry is broken, and it remains an O(3) symmetry in the subspace orthogonal to the O(4) breaking direction.

6.2.3 Critical Coupling

To obtain a precise determination of the critical point, β_c , we have used the data for the Binder parameter (16).

In Figure 4 we plot the crossing points of the Binder cumulants for the simulated lattices sizes. Extrapolations have been done using SDM from simulations at $\beta_2 = -0.7090$ for L = 6, 8, 10, 12 and 16; $\beta_2 = -0.7078$ for L = 20, and $\beta_2 = -0.7070$ for L = 24.

The shift of the crossing point of the curves can be explained through the finite-size confluent corrections. The dependence in the deviation of the crossing point for L and sL size lattices was estimated by Binder [28]

$$\beta_{\rm c}(L, sL) - \beta_{\rm c} \sim \frac{1 - s^{-\omega}}{s^{1/\nu} - 1} L^{-\omega - 1/\nu} ,$$
 (31)

where ω is the universal exponent for the corrections-to-scaling.

The infinite volume critical point the value

$$\beta_{\rm c} = -0.7065(5)[+2][-2] ,$$
 (32)

where the errors in brackets correspond to the variations in the extrapolation when we use the values $\omega = 0.5$ and $\omega = 2$ respectively. In Figure 5 we plot eq. (31) for $\omega = 1$.

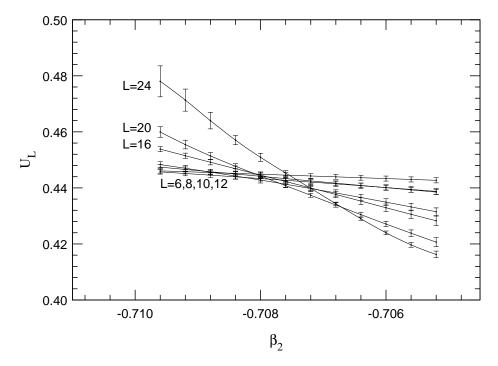


Figure 4: Crossing points of the Binder cumulant for various lattice sizes.

Using the previous value of β_c we can compute the Binder cumulant at this point. In table 2 we quote the obtained values. The result points to that the Binder cumulant stays constant in the critical region. This result would be compatible with a non zero value of the renormalized coupling when L increases.

Concerning the possibility of having logarithmic corrections in the determination of the critical coupling, from the numerical point of view, it is not possible to discern between the ω effect, and a logarithmic correction.

6.2.4 Thermal Critical exponents: α , ν

The critical exponent associated to correlation length can be obtained from the scaling of:

$$\kappa = \frac{\partial \log M}{\partial \beta} \,\,\,\,(33)$$

where M is an order parameter for the transition, $M_{\rm PAF}$ for our purposes. In the critical region $\kappa \sim L^{1/\nu}$. As κ is a flat function of β , is not crucial

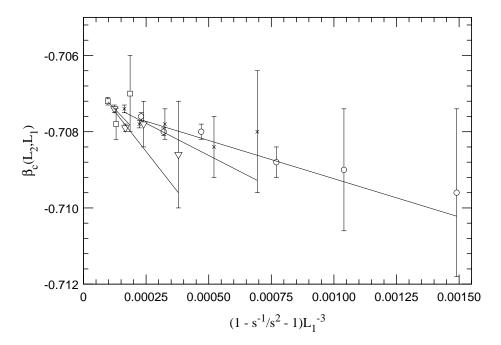


Figure 5: Extrapolation to $\beta_c(\infty)$ for $L_1 = 6, 8, 10, 12$ (circle, cross, triangle and square symbols respectively).

the point where we actually measure. The results displayed in table 3 have been obtained measuring at the crossing point of the Binder parameters for lattice sizes L and 2L using (25).

For measuring α/ν we study the scaling of the specific heat

$$C = \frac{\partial \langle E_2 \rangle}{\partial \beta_2} \,, \tag{34}$$

We expect that C scales as $A+BL^{\alpha/\nu}$, where A is usually non-negligible. In Figure 6 we plot the specific heat measuring at (32), as well as at the peak of the specific heat, as a function of L. We observe a linear behavior for intermediate lattices. For the largest lattice the slope decreases. The weak first order behavior [39] $(\alpha/\nu=1$ for small lattices that becomes d for large enough sizes) seem hardly compatible with our data. If we neglect the A term (what is asymptotically correct), and compute the exponent using eq. (25) we obtain $\alpha/\nu\approx 0.3$ for intermediate lattices that reduces to $\alpha/\nu=0.15(2)$ for the (20,24) pair.

However, to give a conclusive answer for the value of α statistics on larger

Lattice sizes	$U_L(\beta_{\rm c}(\omega=0.5))$	$U_L(\beta_{\rm c}(\omega=1))$	$U_L(\beta_{\rm c}(\omega=2))$
6	0.4435(15)	0.4437(12)	0.4438(12)
8	0.4406(15)	0.4409(12)	0.4413(12)
10	0.4407(14)	0.4411(16)	0.4414(14)
12	0.436(4)	0.437(3)	0.438(3)
16	0.435(3)	0.436(3)	0.437(3)
20	0.429(5)	0.431(5)	0.433(5)
24	0.428(6)	0.430(7)	0.433(7)

Table 2: Binder cumulant for various lattices sizes at the extrapolated critical point for $\omega=0.5,1,2.$

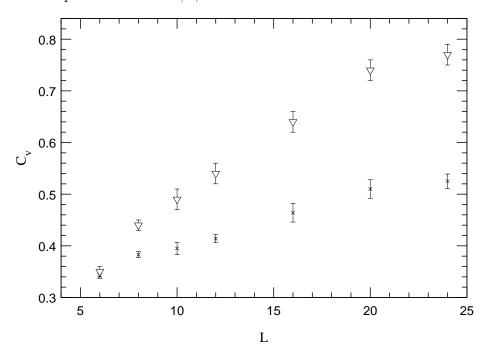


Figure 6: Specific heat at the peak (triangle symbols) and at $\beta = -0.7068$ (cross symbols) as a function of the lattice size.

lattices are mandatory.

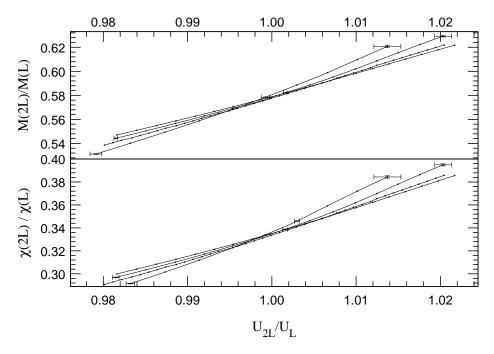


Figure 7: Quotients to obtain β/ν and γ/ν .

6.2.5 Magnetic Critical exponents: γ , β

The exponents γ and β can be obtained respectively from the scaling of susceptibility and magnetization:

$$\chi \equiv V \langle M^2 \rangle \sim L^{\gamma/\nu} \tag{35}$$

$$M \sim L^{-\beta/\nu} \tag{36}$$

Where M is an order parameter for the phase transition. In Figure 7 upper part, we plot the quotient between $M_{\rm PAF}$ for lattices L and 2L as a function of the quotient between the Binder cumulants for both lattice sizes.

For large L in the critical region we should obtain a single curve, the deviations corresponding to corrections to scaling. In the lower part of Figure 7 we plot the same function for susceptibility.

The values for γ and β are summarized in Table 3.

Lattice sizes	γ/ν	β/ν	ν		
(without logarithmic corrections)					
6/12	2.417(3)	0.791(4)	0.474(10)		
8/16	2.403(3)	0.792(6)	0.483(8)		
10/20	2.410(2)	0.790(4)	0.471(6)		
12/24	2.403(5)	0.797(5)	0.483(7)		
20/24	2.398(5)	0.802(4)	0.487(6)		
(with logarithmic corrections)					
6/12	2.301(3)	0.849(4)	0.484(9)		
8/16	2.300(3)	0.850(5)	0.489(7)		
10/20	2.315(2)	0.843(3)	0.488(5)		
12/24	2.314(2)	0.842(5)	0.487(5)		
20/24	2.317(5)	0.839(4)	0.498(5)		

Table 3: Critical Exponents for the PM-PAF phase transition in the F_4 lattice

6.3 Logarithmic corrections

We now address the question of the possibility of logarithmic corrections in the AF O(4) model. For the thermal critical exponents, the situation seems clear, they are compatible with the classical exponent $\nu = 0.5$. For the magnetic exponents, the situation is more involved. In principle, one can think that they disagree from MFT due to logarithmic corrections. We have no perturbative predictions about the form in which these corrections would affect ξ_L for the AF case. However, one expects that such corrections slightly modify the critical exponents, as occurs in the FM case. It could be possible that logarithmic corrections modify largely the previous critical exponents and drift them to the FM ones. To sort this out, we have considered the possibility of a behavior FM like, so that $\xi_L \sim L(\ln L)^{1/4}$. In the lower part of Table 3 we quote the values of the critical exponents for the PAF phase transition when logarithmic corrections are included (formula (29)). We see how in effect the magnetic critical exponents are too far from the classical ones for being the result of a logarithmic correction to the MFT predictions. It is interesting to compare this situation with that in the RP² model in d=4 [14] where small deviations from MFT exponents can be explained as logarithmic corrections.

7 Conclusions and outlook

We have studied the phase diagram of the four dimensional O(4) model with first and second neighbors couplings. For $\beta_2 < 0$ we find a region non-trivially related with the FM one, in which the system is AF ordered in some plane. The phase transition between the disordered region and this PAF region seems to be second order.

We also compute the critical exponents on this line at $\beta_1 = 0$ (F₄ lattice) by means of FSS techniques. We found that up to L=24 the exponents are in disagreement with the Mean Field predictions. Specifically, from our γ/ν estimation (or β/ν using hyper-scaling relation) the exponent η associated with the anomalous dimension of the field is $\eta \approx -0.4$. This fact itself would imply the non-triviality of the theory because Green functions would not factorize anymore. One cannot discard that the observed behavior were transitory. However, the stability of our measure of γ/ν for lattice sizes ranging from L=6 to L=24, which are more than a hundred of standard deviations apart the MF value, makes very unlikely this hypothesis. Actually, it would be possible to obtain triviality also with a logarithmic exponent in equation (29) different from 1/4. We can fix the critical exponents to its MF value and compute this parameter from the numerical data. The results obtained shown a non asymptotic behavior, with values ranging from 0.8 to 1.2 for the lattices used. A logarithmic fit is not satisfactory because of the non-asymptoticity and the large value of the logarithmic exponent, but larger lattices sizes are needed in order to get a more conclusive answer.

The behavior of the specific heat does not show any first order signature, but we have been not able to obtain a reliable estimation of the α exponent.

We have also measured the Binder cumulant at the critical point, finding that it stays almost constant when increasing the lattice size. If this is not a transient effect, and logarithmic corrections are finally ruled out, it would correspond a nonzero value of the renormalized constant in the thermodynamical limit.

8 Acknowledgments

Authors are grateful to J.L. Alonso, H.G. Ballesteros, V. Martín-Mayor, J.J. Ruiz-Lorenzo, C.L. Ullod and D. Iñiguez for helpful discussions and comments. We thank specially J.M. Carmona for useful discussions concerning

the logarithmic corrections. One of us (I.C.) wishes to thank R.D. Kenway his kind hospitality at the Department of Physics and Astronomy, Univ. of Edinburgh, as well as to Edinburgh Parallel Computing Center (EPCC) for computing facilities where part of these computations have been done under the financial support of TRACS-EC program. This work is partially supported by CICyT AEN94-0218, and AEN95-1284-E. I.C. holds a Fellow from Ministerio de Educación y Ciencia.

References

- D. Brydges, J. Frohlich and T. Spencer Commun. Math Phys. 83, p 123 (1982)
- [2] M. Aizenman Phys. Rev. Lett. **97**, p **1** (1981)
- [3] J. Frolich, Nuc. Phys. **B200** [FS4], p 281 (1982)
- [4] E. Brezin, J.C. Le Guillou and J. Zinn-Justin. "Field Theoretical approach to critical phenomena" in *Phase Transitions and Critical Phenomena* ed. C. Domb and M.S. Green (Academic Press, London) (1976).
- [5] F.J. Wegner and E.K. Riedel Phys. Rev.B7, p 248 (1973)
- [6] M. Luscher and P. Weisz Nuc. Phys. B299 [FS20], p 25 (1987)
- [7] D. E. Callaway, Nuc. Phys. **B233**, p **189** (1984)
- [8] RTN Collaboration: J.L. Alonso et al., $Nuc.\ Phys.\ \mathbf{B405},\ \mathbf{p}\ \mathbf{574}\ (1993)$
- $[9]\,$ R. Kenna and C.B. Lang Nuc. Phys. B393, p 461 (1993)
- [10] R. Kenna and C.B. Lang $Nuc.\ Phys.\ \mathbf{B30}\ \mathbf{p}\ \mathbf{697}\ (\mathrm{Proc.\ Suppl.})\ (1993)$
- [11] I. Montvay Nuc. Phys. **B26 p 57** (Proc. Suppl.) (1991)
- [12] H. G. Ballesteros, L.A. Fernández, V. Martín-Mayor and A. Muñoz-Sudupe, Phys. Lett. B378, p 207 (1996); hep-lat/9605037, to appear in Nuc. Phys. B
- [13] E. Seiler and K. Yildirim hep-lat E-preprint 9609030

- [14] H.G. Ballesteros, J.M. Carmona, L.A. Fernández, V. Martín-Mayor A. Muñoz Sudupe and A. Tarancón. preprint DFTUZ 96/20
- [15] M.L. Plumer and A. Caillé, J. Appl. Phys. **70**, **p 5961** (1991).
- [16] H. Kawamura, J. Phys. Soc. Jpn. **61**, p **1299** (1992).
- [17] H. Mori and M. Hamada, Physica B **194-196**, p **1445** (1994).
- [18] J.L. Morán-López, F. Aguilera-Granja and J.M. Sánchez, J.Phys.: Cond. Matt. 6, p 9759 (1994).
- [19] G. Parisi and J. J. Ruiz-Lorenzo, J. Phys. A (Math and Gen.) 28, p L395 (1995). cond-mat preprint 9503016. To appear in J. Phys. A.
- [20] J.L. Alonso, J.M. Carmona, J. Clemente, L.A. Fernández, D. Iñiguez,
 A. Tarancón and C.L. Ullod, Phys. Lett. B376, p 148 (1996)
- [21] W. Bock, A.K. De, K. Jansen, J. Jersak, T. Neuhaus and J. Smit Nuc. Phys. B344, p 207 (1990)
- [22] W. Bock, A.K. De, C. Frick, J. Jersak and T. Trapenberg Nuc. Phys. B378, p 652 (1992)
- [23] T. Ebihara and K. Kondo Prog. Theor. Phys. vol 87, 4 (1992)
- [24] J.L. Alonso, Ph. Boucaud, F. Lesmes and E. Rivas. Phys. Lett. B329, p 75 (1994)
- [25] G. Gallavotti and V. Rivasseau, Phys. Lett. ${\bf B122,\ p\ 268}$ (1983)
- [26] Jochen Fingberg and Janos Polonyi, hep-lat preprint 9602003
- [27] P.R.Gerber and M.E. Fisher, *Phys. Rev.* **B10**, **p 4697** (1974)
- [28] K. Binder, Z. Phys. **B43**, p **119** (1981)
- [29] E. Brezin and J. Zinn-Justin Nuc. Phys. B257 [FS14], p 867 (1985)
- [30] Giorgio Parisi, Statistical Field Theory, Ed. Addison Wesley (1992).
- [31] E. Brezin J. Phys. 43, p 15 (1982)

- [32] C. Itzykson and J.M.Drouffe, Statistical Field Theory, Vol. 1, Cambridge University Press (1989)
- [33] Finite size scaling, Current Physics Sources and comments, vol. 2, Ed. J.L. Cardy, Elsever Science Publishers B. V. (1988)
- [34] A.M. Ferrenberg and R.H. Swendsen, *Phys. Rev. Lett.* **B61**, **p 2635** (1988)
- [35] Michel Le Bellac Des phenomenes critiques aux champs de jauge Inter-Editions / Editions du CNRS, Paris (1988)
- [36] B. Alles, A. Buonanno and G. Cella hep-lat E-preprint 9609030 (To appear in the Lattice '96 Proc. Suppl. Nuc. Phys. B)
- [37] E. Seiler and A. Patrasciou hep-lat E-preprint 9608138
- [38] G. Bhanot Nuc. Phys. **B17**, p **653** (Proc. Suppl.) (1990)
- [39] L.A. Fernández, M.P. Lombardo, J.J Ruiz-Lorenzo and A. Tarancón, Phys. Lett. B277, p 485(1992)