## ECO SEARCH: A Constant-Delay Best-First Search Algorithm for Program Synthesis

Théo Matricon<sup>1</sup>, Nathanaël Fijalkow<sup>1</sup>, and Guillaume Lagarde<sup>2</sup>

<sup>1</sup>CNRS, LaBRI and Université de Bordeaux, France <sup>2</sup>Université de Bordeaux, France

#### Abstract

Many approaches to program synthesis perform a combinatorial search within a large space of programs to find one that satisfies a given specification. To tame the search space blowup, previous works introduced probabilistic and neural approaches to guide this combinatorial search by inducing heuristic cost functions. Best-first search algorithms ensure to search in the exact order induced by the cost function, significantly reducing the portion of the program space to be explored. We present a new best-first search algorithm called ECO SEARCH, which is the first constantdelay algorithm for pre-generation cost function: the amount of compute required between outputting two programs is constant, and in particular does not increase over time. This key property yields important speedups: we observe that ECO SEARCH outperforms its predecessors on two classic domains.

## 1 Introduction

Program synthesis is one of the oldest dream of Artificial Intelligence: it automates problem solving by generating a program meeting a given specification Manna and Waldinger (1971); Gulwani et al. (2017). A very classical scenario for user-based program synthesis, known as programming by example (PBE), uses input output examples as specification. For PBE, combinatorial search for program synthesis has been an especially popular technique Alur et al. (2017); Balog et al. (2017); Alur et al. (2018); Shi et al. (2019); Barke et al. (2020); Zohar and Wolf (2018); Ellis et al. (2021); Odena et al. (2021); Fijalkow et al. (2022); Shi et al. (2022a,b); Ameen and Lelis (2023).

To scale combinatorial search for program synthesis, many approaches rely on defining a heuristic cost function assigning to every program a numerical value, such that the programs with least scores are the most likely to satisfy the specification. For example, DeepCoder Balog et al. (2017) and TF-Coder Shi et al. (2022a) use neural models, while BUSTLE Odena et al. (2021) leverages probabilistic methods for defining a heuristic cost function. Very recently, LLMs have been used for guiding combinatorial search Li et al. (2024); Li and Ellis (2024).

Best-first search algorithms explore the space in the exact order induced by the cost function: this significantly reduces the portion of the program space to be explored. Since EUPHONY Alur et al. (2017)'s use of  $A^*$  algorithm, several best-first search algorithms have been constructed Shi et al. (2022a); Ellis et al. (2021); Fijalkow et al. (2022); Ameen and Lelis (2023).

The major issue of best-first search algorithms is that they *slow down over time*. This is because in order to ensure optimality they need to consider a growing frontier of potentially next-to-be-generated programs in their data structures, which quickly become enormous. The notion of *delay* captures this behaviour: it quantifies the amount of compute required between outputting two programs. The first best-first search algorithm had linear delay Alur et al. (2017), and the state of the art algorithms achieve logarithmic delay Fijalkow et al. (2022); Ameen and Lelis (2023): the compute required between outputting the  $t^{\text{th}}$  and the  $(t + 1)^{\text{th}}$  program is bounded by  $O(\log(t))$ .

The fundamental question explored in this paper is whether **there exist best-first search algorithms with constant delay**. We answer this question positively by constructing the first constant-delay best-first search algorithm called ECO SEARCH for pre-generation cost function. Importantly, ECO SEARCH performs a *bottom-up search*, which implies that it can take advantage of classical observational equivalence techniques. Technically, ECO SEARCH relies on the "cost tuple representation" introduced in Ameen and Lelis (2023). A key novelty of ECO SEARCH is a new frugal expansion built on top of the one introduced in that paper, which ensures that it only considers programs when they need to be evaluated. Combined with novel data structures it enables ECO SEARCH to achieve constant delay.

We demonstrate the effectiveness of ECO SEARCH in two classic domains: the DeepCoder Balog et al. (2017) domain of integer list manipulations and in the FlashFill Gulwani (2011) domain of string manipulations. In our experiments, ECO SEARCH solves twice as many tasks in the same amount of time than previous methods. To summarize, our contributions are the following:

- We introduce ECO SEARCH, a new best-first bottom-up search algorithm;
- Through a theoretical analysis we show that ECO SEARCH has constant delay;
- Experimentally, we observe that ECO SEARCH provides significant improvements over existing algorithms.

## 2 Background

#### 2.1 Cost-guided combinatorial search

We consider a set P of elements, which for our applications in program synthesis is the class of all programs. Given a specification  $\varphi$  we write  $p \models \varphi$  when the program p satisfies the specification  $\varphi$ : we say that p is a solution program. Note that this definition is independent of the type of specification: a logical formula, a set of input output examples, or any other type of specifications discriminating between solutions and not solutions.

The goal of *combinatorial search* for program synthesis is given a specification  $\varphi$  to find a solution program. Sometimes it is useful to find more than one solution program, or even all of them; in this paper we focus on finding a single

$r_1$ :	str	$\rightarrow$	"Hello"	cost: $1.1$
$r_2$ :	str	$\rightarrow$	"World"	cost: $2.0$
$r_3$ :	str	$\rightarrow$	$\mathtt{cast}(\mathtt{int})$	cost: $4.4$
$r_4$ :	str	$\rightarrow$	concat(str, str)	cost: $5.3$
$r_{5}:$	int	$\rightarrow$	var	cost: $1.8$
$r_6$ :	int	$\rightarrow$	1	cost: $3.3$
$r_{7}:$	int	$\rightarrow$	$\mathtt{add}(\mathtt{int},\mathtt{int})$	cost: $5.3$

Figure 1: A simple DSL.

one, but the algorithms naturally extend to finding a finite number of solution programs.

In cost-guided combinatorial search, we further assume a cost function  $w : P \to \mathbb{R}_{>0}$ , mapping each program to a (positive) cost. The cost function w is used as a heuristic: the smaller the cost of a program, the more likely it is to be a solution program. In this context, *best-first search algorithms* enumerate programs by increasing costs.

#### 2.2 Domain-specific languages and context-free grammars

Let us now be more specific about how programs are represented. A domainspecific language (DSL) is a programming language designed to solve a specific set of tasks. Classically, we represent DSLs using context-free grammars (CFGs), and more precisely deterministic tree grammars. We let  $\Sigma$  denote the set of primitive symbols, which include variables. Each symbol has a fixed arity (variables and constants have arity 0). The set of non-terminal symbols is  $\Gamma$ , and  $S \in \Gamma$  is the initial non-terminal. Derivation rules have the following syntax:

$$X \to f(X_1,\ldots,X_k),$$

where  $f \in \Sigma$  has arity k and  $X, X_1, \ldots, X_k \in \Gamma$ . The CFG is deterministic if given X and f, there is a unique derivation rule from X with f. A grammar acts as a generator: it generates trees, which we call programs.

To make things concrete, let us consider a small example. Our DSL manipulates strings and integers, hence it uses two types: string and int. It has three primitives:

```
cast: int -> string
concat: string -> string -> string
add: int -> int -> int
```

Let us add constants "Hello", "World": string and 1: int. We also add a variable var: int. The class of programs of type int -> string is generated by the CFG given in Figure 1, which uses two non-terminals, string and int, with the former being initial. An example program generated by this grammar is concat("Hello", cast(add(var,1))). Using the natural semantics for concat, cast, and 1, this program concatenates "Hello" to the result of adding 1 to the input variable and casting it as a string.

#### 2.3 Pre-generation cost functions

In most cases cost functions are of a special nature: they are computed recursively alongside the grammar and induced by defining COST(r) for each derivation rule r (see Figure 1 for an example). Note that COST(r) can be any positive real number. Consider a program  $P = f(P_1, \ldots, P_k)$  generated by the derivation rule  $r: X \to f(X_1, \ldots, X_k)$ , meaning that  $P_i$  is generated by  $X_i$ , then

$$\operatorname{COST}(\mathbf{P}) = \operatorname{COST}(r) + \sum_{i=1}^{k} \operatorname{COST}(\mathbf{P}_{i}).$$

What makes pre-generation cost functions special is that they do not depend on executions of the programs, in fact they do not even require holding the whole program in memory since they are naturally computed recursively. Pregeneration cost functions is a common assumption Balog et al. (2017); Ellis et al. (2021); Fijalkow et al. (2022).

## 3 Eco Search

We present the four key ideas behind ECO SEARCH: cost tuple representation, per non-terminal data structure, frugal expansion, and bucketing. The full description and pseudocode is given in the appendix in Section C, see also Section B for a complete description and pseudocode with worked out examples of the two predecessors HEAP SEARCH and BEE SEARCH.

To make our pseudocode as readable as possible we use the generator syntax of Python. In particular, the **yield** statement is used to return an element (a program in our case) and continue the execution of the code. The main function is called OUTPUT, its goal is to output one or more programs. It is informally decomposed into a *generation* part, which is in charge of generating programs, and an *update* part, which updates the data structures.

#### 3.1 Cost tuple representation

Let us take as starting point the BEE SEARCH Ameen and Lelis (2023) algorithm, and its key idea: the *cost tuple representation*. BEE SEARCH algorithm maintains three objects:

- GENERATED: stores the set of programs generated so far, organised by costs. Concretely, it is a mapping from costs to sets of programs: GENERATED[c] is the set of generated programs of cost c.
- INDEX2COST: a list of the costs of the generated programs. Let us write INDEX2COST =  $[c_1, \ldots, c_\ell]$ , then  $c_1 < \cdots < c_\ell$  and GENERATED $[c_i]$  is defined.
- QUEUE: stores information about which programs to generate next. Concretely, it is a priority queue of *cost tuples* ordered by costs, that we define now.

Cost tuples are an efficient way of representing sets of programs. A cost tuple is a pair consisting of a derivation rule  $r: X \to f(X_1, \ldots, X_k)$  and a

tuple  $n = (n_1, \ldots, n_k) \in \mathbb{N}^k$ . For derivation rules  $r : X \to a$ , cost tuples are of the form  $(r, \emptyset)$ . A cost tuple represents a set of programs: (r, n) represents all programs generated by the rule r where the  $i^{\text{th}}$  argument is any program in GENERATED[INDEX2COST[ $n_i$ ]]. The cost of a cost tuple t = (r, n) is defined as

$$\operatorname{COST}(t) = \operatorname{COST}(r) + \sum_{i=1}^{k} \operatorname{INDEX2COST}[n_i].$$

A single call to OUTPUT generates **all** programs represented by the cost tuple t found by popping QUEUE. Let us consider the case of a cost tuple  $t = (r : X \to f(X_1, \ldots, X_k), n : (n_1, \ldots, n_k))$ , the pseudocode addressing this case is given in Algorithm 1. The idea is to fetch all programs  $P_i$  in GENERATED[INDEX2COST[ $n_i$ ]] and to form the programs  $f(P_1, \ldots, P_k)$ . The issue is here that not all such programs are derived from the grammar: we additionally need to check whether each  $P_i$  was generated from  $X_i$  so we can apply the rule  $r: X \to f(X_1, \ldots, X_k)$ . This means that many programs are discarded at this step, and it may even happen that no program is generated by a call to OUTPUT.

Algorithm 1 The generation part of BEE SEARCH

1: function OUTPUT(): 2: (skip part of the code) 3:  $t = (r : X \to f(X_1, ..., X_k), n : (n_1, ..., n_k))$ 4: for  $P_1, ..., P_k$  in  $\bigotimes_{i=1}^k \text{GENERATED}[\text{INDEX2COST}[n_i]]$  do 5: if for all  $i \in \{1, ..., k\}$ ,  $P_i$  is generated by  $X_i$  then 6:  $P \leftarrow f(P_1, ..., P_k)$ 7: add P to GENERATED[c] 8: yield P

Taking a step back, the issue is that GENERATED contains all generated programs, losing track of which non-terminal were used to generate them.

## 3.2 Per non-terminal data structure

Enters the HEAP SEARCH algorithm, which introduces the second key idea: *per* non-terminal data structure. Simply put, instead of a general data structure, HEAP SEARCH maintains independent objects for each non-terminal. Let us apply this philosophy and define the data structures for ECO SEARCH. Our algorithm maintains three objects for each non-terminal X:

- GENERATED<sub>X</sub>: stores the set of programs generated from X so far, organised by costs. Concretely, it is a mapping from costs to sets of programs: GENERATED<sub>X</sub>[c] is the set of generated programs of cost c.
- INDEX2COST<sub>X</sub>: a list of the costs of the generated programs from X. Let us write INDEX2COST<sub>X</sub> =  $[c_1, \ldots, c_\ell]$ , then  $c_1 < \cdots < c_\ell$  and GENERATED<sub>X</sub> $[c_i]$ is defined.
- QUEUE<sub>X</sub>: stores information about which programs to generate next. Concretely, it is a priority queue of *cost tuples* ordered by costs, that we define now.

We naturally adapt the definition as follows. A cost tuple represents a set of programs: (r, n) represents all programs generated by the rule r where the  $i^{\text{th}}$  argument is any program in GENERATED<sub>X</sub>[INDEX2COST<sub>X<sub>i</sub></sub>[ $n_i$ ]].

This makes the generation part in ECO SEARCH very efficient, solving the limitation discussed above in BEE SEARCH. In Algorithm 2 we spell out part of the function OUTPUT, which takes as input a non-terminal X and a natural number  $\ell$  (and becomes recursive). To formulate its specification let us write for a non-terminal X the set of costs  $c_1 < c_2 < c_3 < \ldots$  of all programs generated from X, we say that  $c_{\ell}$  is the  $\ell$ -smallest cost for X. The output of OUTPUT(X,  $\ell$ ) is the set of all programs generated from X with  $\ell$ -smallest cost.

Algorithm 2 The generation part in ECO SEARCH

1: function  $OUTPUT(X, \ell)$ : 2: (skip part of the code) 3:  $t = (r : X \rightarrow f(X_1, \dots, X_k), n : (n_1, \dots, n_k))$ 4: for  $P_1, \dots, P_k$  in  $\bigotimes_{i=1}^k OUTPUT(X_i, n_i)$  do 5:  $P \leftarrow f(P_1, \dots, P_k)$ 6: add P to GENERATED<sub>X</sub>[c] 7: yield P

### 3.3 Frugal expansion

We have presented the data structures of ECO SEARCH, the way it generates programs, and the specification of its main function OUTPUT. We now focus on the update part of OUTPUT. The third key idea is frugal expansion, which addresses the main issue with HEAP SEARCH: the number of recursive calls to OUTPUT. Indeed, to maintain the invariants on the data structures, we need to add cost tuples to the queue. As fleshed out in Algorithm 3, for a tuple  $n : (n_1, \ldots, n_k)$  we consider the k tuples obtained by adding 1 to each index  $i \in [1, k]: m^i : (n_1, \ldots, n_i + 1, \ldots, n_k).$ 

The issue is that this happens recursively as written in Algorithm 2, leading to many recursive calls. Two things can happen for a call to  $OUTPUT(X, \ell)$ :

- Either the result was already computed (if  $INDEX2COST_X[\ell]$  is defined) and its answer is read off the data structure;
- Or it was not, and we perform some recursive calls as described in Algorithm 3.

The key property of frugal expansion is that when calling  $OUTPUT(X, \ell)$ , for each non-terminal Y, at most one recursive call  $OUTPUT(Y, _)$  falls in the second case. This analysis was already done in details in previous work in the arxiv version Section C.2 Lemma 2 of Fijalkow et al. (2022), therefore we only give an overview.

At this point we have a simplified version of ECO SEARCH: as we will see in the experiments, it already outperforms HEAP SEARCH and BEE SEARCH, but it does not yet have constant delay. We will later refer to this algorithm as "ECO SEARCH without bucketing".

Algorithm 3 Update part in ECO SEARCH

1: function OUTPUT $(X, \ell)$ : (skip part of the code) 2:  $t = (r: X \to f(X_1, \dots, X_k), n: (n_1, \dots, n_k))$ 3: (skip generation part of the code) 4: for i from 1 to k do 5: 6:  $n' \leftarrow n$ 7:  $n'_i \leftarrow n_i + 1$ 8: if t' = (r, n') not in QUEUE<sub>X</sub> then 9: if  $n'_i$  not in INDEX2COST<sub>X<sub>i</sub></sub> then  $c' \leftarrow \text{COST}(\text{PEEK}(\text{QUEUE}_{X_i}))$ 10: 11: INDEX2COST<sub>X<sub>i</sub></sub> $[n'_i] \leftarrow c'$ add t' to  $QUEUE_X$  with value COST(t')12:

### 3.4 Bucketing

To introduce our main innovation, we need to state and prove some theoretical properties on the costs of programs induced by pre-generation cost functions. First some terminology: let us fix a non-terminal X, and P, P' two programs generated by X. We say that P' is a successor of P if COST(P) < COST(P') and there does not exist P'' generated by X such that COST(P) < COST(P'') < COST(P'). In other words, P' has minimal cost among programs of higher cost than P generated by X. Note that a program may have many successors, but they all have the same costs. We write COST-SUCC(P) for the cost of any successor of P.

We first prove that successors in the cost tuple spaces are close in the cost space. Proofs of both lemmas below can be found in Section A.

**Lemma 1.** There exists a constant  $M \ge 0$  such that for any program P we have  $COST-SUCC(P) - COST(P) \le M$ .

A consequence of Lemma 1 is a similar bound, this time applying to the queue in ECO SEARCH.

**Lemma 2.** There exists a constant  $M' \ge 0$  such that in ECO SEARCH at a any given time, for any non-terminal X, all programs P in the queue QUEUE<sub>X</sub> satisfy:

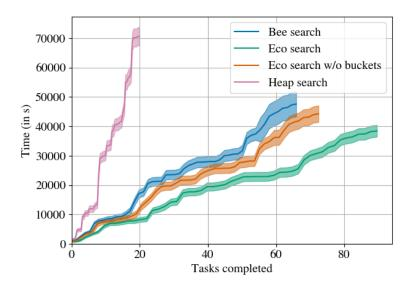
$$\operatorname{COST}(\mathbf{P}) - \min_{\mathbf{P}' \in \operatorname{QUEUE}_X} \operatorname{COST}(\mathbf{P}') \le M'.$$

Let us make a simplifying assumption: the cost function takes integer values, meaning  $w : P \to \mathbb{N}_{>0}$ . Let us analyse the time complexity of  $OUTPUT(X, _)$ . As discussed above frugal expansion implies that for each non-terminal Y, at most one call to  $OUTPUT(Y, _)$  yields to recursive calls. Hence the total number of recursive calls is bounded by the number of non-terminals, and we are left with analysing the time complexity of a single call. It is bounded by the time needed to pop and push a constant number (bounded by the maximum arity in the CFG) of cost tuples from a queue. If the queues are implemented as priority queues, the time complexity of these operations is  $O(\log N)$ , where N is the number of elements in the queue.

However, thanks to Lemma 2, there are at most M possible costs in the queue at any given time. Therefore, we can implement the queues as "bucket queues" (a classical data structure, see for instance Thorup (2000)). Concretely,

a bucket queue is an array of M lists, each containing cost tuples with the same cost. We keep track of the index j of the list that contains programs of minimal cost. To pop a cost tuple, we iterate over the  $j^{\text{th}}$  list. If the list at index jis empty, we increment  $j \mod M$  until we find a non-empty list. To push an element that has a cost k plus from the current minimal cost, we simply add it to the list at index  $(j + k) \mod M$ . The time complexity of popping and pushing an element in this implementation is constant with lists implemented as single linked lists for example.

**Theorem 1.** Assuming integer costs, ECO SEARCH has constant delay: the amount of compute between generating two programs is constant over time.



## 4 Experiments

Figure 2: String manipulations from SyGuS using FlashFill's DSL

To investigate whether the theoretical properties of ECO SEARCH bear fruits we ask the following questions:

- **Q1:** Does ECO SEARCH improve the performance of enumerative approaches on program synthesis tasks?
- **Q2:** How does the performance of these algorithms scale with the complexity of the grammar?

**Datasets.** We consider two classic domains: string manipulations and integer list manipulations. For string manipulations we use the same setting as in BEE SEARCH Ameen and Lelis (2023): FlashFill's 205 tasks from SyGuS. The DSL has 3 non-terminals, one per type. For integer list manipulation we use the

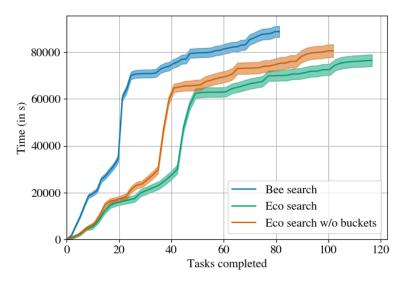


Figure 3: Integer List Manipulation using DeepCoder's DSL

DeepCoder Balog et al. (2017) dataset comprised of 366 tasks. The DSL has 2 non-terminals, again one per type. We set a timeout of one hour or more.

The cost functions used are the same for all algorithms, following Fijalkow et al. (2022). Predictions are obtained with the help of a neural network outputting probability for each derivation rule. The neural networks are trained on the same synthetic dataset (one for each domain).

Implementation. All algorithms are re-implemented in Python. The implementation is available at https://github.com/SynthesisLab/DeepSynth2/ tree/eco\_search\_aaai. The code is made available as supplementary material, it contains the seeds used, the cost functions and all other additional minor experimental details. All experiments were run on a 16 GB RAM machine with an Intel Xeon(R) W-1270 CPU running at up to 3.40GHz, running Ubuntu Jellyfish (no GPUs were used). They were run on at least five different seeds and we report the mean performance along with the 95% confidence interval.

Algorithms. We compare ECO SEARCH against the two state of the art bestfirst search algorithms: HEAP SEARCH and BEE SEARCH. Since they are all bottom-up algorithms they all use observational equivalence (pruning programs with same outputs on all input examples). None of them have hyperparameters except for the rounding off procedure for costs. For BEE SEARCH we follow the original implementation and round off cost values to  $10^{-2}$  in log space (since our cost function are probabilities). For ECO SEARCH we need to discretize costs, as follows. We discretize probabilities in log space up to  $10^{-5}$ , meaning that in these experiments two probabilities whose ratio is larger than 1 but less than  $e^{10^{-5}}$  are the same and cannot be distinguished. By default we use a bucket size of 20. We also experiment with other values, and for comparison, we also consider ECO SEARCH without bucketing. When the constant M is less than 1000, we use M instead of the given bucket size. Those parameters were not tuned, we chose these constant as a naive trade-off.

# Does Eco Search improve the performance of enumerative approaches on program synthesis tasks?

We run all best-first search algorithms on our benchmarks. The timeout per task is five minutes (300s). We plot the mean cumulative time used and the 95% confidence interval with respect to the number of tasks completed successfully on Figure 2 for string manipulations and Figure 3 for integer list manipulations.

First, for string manipulation, we observe that HEAP SEARCH is far outperformed by other algorithms with ECO SEARCH achieving the same score in 14% of the time it took HEAP SEARCH. This is why we did not include HEAP SEARCH in integer list manipulation because it times out on most tasks.

Second, ECO SEARCH without buckets outperforms BEE SEARCH. The increase in performance is small on string manipulation with a bit less than 10 more tasks solved but larger on integer list manipulation as it solves more than 20 more tasks compared to BEE SEARCH. To explain why the gap in performance is different in the two domains, we will see in the next experiment that BEE SEARCH scales poorly with the number of non-terminals in the DSL, which is larger for string manipulation.

Finally, ECO SEARCH outperforms all other algorithms by a large margin, solving 13 more tasks on integer list manipulations and 20 more tasks than its variant without bucketing. Comparing to BEE SEARCH, it reaches the same number of tasks solved in slightly more than half the time for string manipulation and 78% of the time for integer list manipulation, while solving at least 20 new tasks compared to BEE SEARCH on both datasets.

#### Summary

ECO SEARCH outperfoms all other algorithms including its variant without bucketing, reaching the same number of tasks solved in 66% of the time and solving 30% more tasks in total.

## How does the performances of these algorithms scale with the complexity of the grammar?

The goal of these experiments is to understand how well our algorithms perform on more complicated grammars. However there is no agreed upon definition of "grammar complexity" as different measures of complexity can be used. A bad proxy for grammar complexity is the number of programs it generates: it is in most cases infinite, and as a function of depth it grows extremely fast hence cannot be accurately compared. We identify three parameters:

- The number of derivation rules;
- The number of non-terminals;
- The maximal distance from a non-terminal to the start non-terminal, meaning the number of derivation rules required to reach the non-terminal.

In our experiments, we measure the performance of our algorithms for pure enumeration: the programs are not evaluated on input examples, enumeration continues for a fixed amount of time. For each parameter, we created parametric grammars:

• The grammar  $D_k$  has 3k derivation rules. It uses a single non-terminal S. The primitives are: k primitives  $f_i$  of arity 2, k primitives  $g_i$  of arity 1, and k constants  $h_i$  (arity 0). The derivation rules are, for each  $i \in [1, k]$ :

$$S \to f_i(S,S)$$
 ;  $S \to g_i(S)$  ;  $S \to h_i$ 

• The grammar  $N_k$  has k non-terminals, called  $S_1, \ldots, S_k$ , with  $S_1$  initial. The primitives are: 2k primitives  $f_i, g_i$  of arity 1 and k constants  $h_i$  (arity 0). The derivation rules are, for each  $i \in [1, k]$ :

$$S_1 \to f_i(S_i) \quad ; \quad S_i \to g_i(S_1) \quad ; \quad S_i \to h_i$$

• The grammar  $R_k$  has k non-terminals, called  $S_1, \ldots, S_k$ , with  $S_1$  initial. The primitives are: k primitives  $f_i$  of arity 3, k primitives  $g_i$  of arity 2, k primitives  $h_i$  of arity 1, and k constants  $k_i$  (arity 0). The derivation rules are, for each  $i \in [1, k]$ :

$$S_i \to f_i(S_{i-1}, S_i, S_{i+1}) \quad ; \qquad S_i \to g_i(S_1, S_i)$$
$$S_1 \to h_i(S_i) \quad ; \qquad S_i \to k_i$$

For each of the three parameters, we consider two scenarios:

- 1. *Throughput*: For a fixed grammar, how many programs are enumerated as a function of time.
- 2. *Scaling law*: For a range of values of the parameter, how long does it take to enumerate one million programs.

We plot the results for the three parameters and both scenarios on Figure 4. First, we look at the evolution with the number of derivation rules. ECO SEARCH and BEE SEARCH perform equally well, almost irrespective of the bucket size. However, removing bucketing makes ECO SEARCH much slower. When we look at the scaling law, the same result is observed, and more generally it seems there is little to no influence of the number of derivation rules.

Second, looking at the number of non-terminals, for the throughput scenario the results are the same as for the main experiments: HEAP SEARCH < BEE SEARCH < ECO SEARCH without bucketing < ECO SEARCH. On the scaling law, we however observe that BEE SEARCH is outperformed by HEAP SEARCH for grammars with more than 15 non-terminals. The same growth is observed for all variants of ECO SEARCH albeit at a slower pace. This suggests that BEE SEARCH scales badly with the number of non-terminals: increasing the number of non-terminals 4x, BEE SEARCH takes 3x more time, while ECO SEARCH takes only 2x more time.

Finally, looking at the distance to the starting non-terminal. BEE SEARCH is missing since we failed to enumerate 10K programs within the timeout, even for  $R_4$ . Similarly, HEAP SEARCH was not plotted for larger parameters because

it failed to enumerate 1M programs. For the throughput, except for the disappearance of BEE SEARCH the results are as expected. For the scaling law, we observe that the distance has a significant impact: ECO SEARCH takes 6x more time for  $R_{22}$  compared to  $R_4$ .

Moreover, Figure 4 highlights the slowing down over time of the different algorithms. If we compare how the throughput evolves with the number of programs enumerated, then all algorithms but ECO SEARCH slow down faster due to their logarithmic delay. It is heavily highlighted on Figure 4e, where HEAP SEARCH fails to generate 100.000 programs in the last 20 seconds of the experiment and BEE SEARCH simply fails to do so in the first 20 seconds. The slope for ECO SEARCH without buckets clearly increase faster than for ECO SEARCH indicating a faster slow down.

#### Summary

ECO SEARCH scales better than alternatives in terms of number of non-terminals and distance to starting non-terminal, and equally well as BEE SEARCH for the number of derivation rules. ECO SEARCH slows down less than logarithmic delay algorithms. Also, ECO SEARCH is relatively robust to the choice of bucket size.

## 5 Related works

Combinatorial search for program synthesis has been an active area Alur et al. (2018), and a powerful tool in combination with neural approaches Chaudhuri et al. (2021). In particular, cost-guided combinatorial search provides a natural way of combining statistical or neural predictions with search Menon et al. (2013); Balog et al. (2017).

By exploring the space in the exact order induced by the cost function, bestfirst search algorithms form a natural family of algorithms. The first best-first search algorithm constructed in the context of cost-guided combinatorial search was an  $A^*$  algorithm Alur et al. (2017). ECO SEARCH can be thought of as the unification of HEAP SEARCH Fijalkow et al. (2022) and BEE SEARCH Ameen and Lelis (2023), both best-first search bottom-up algorithms.

Best-first search algorithms were also developed for Inductive Logic Programming Cropper and Dumancic (2020).

Importantly, ECO SEARCH follows the bottom-up paradigm, where larger programs are obtained by composing smaller ones Udupa et al. (2013). Bottom-up algorithms have been successfully combined with machine learning approaches for instance the PC-Coder Zohar and Wolf (2018), Probe Barke et al. (2020), TF-Coder Shi et al. (2022a), and DreamCoder Ellis et al. (2021). In these works, machine learning is used to improve combinatorial search for program synthesis, while BUSTLE Odena et al. (2021) and Execution-Guided Synthesis Chen et al. (2019) use neural models to guide the search process itself. Alternatively, CROSSBEAM Shi et al. (2022b) and LambdaBeam Shi et al. (2023) leverage Reinforcement Learning for this purpose.

Interestingly, LambdaBeam can solve many tasks that LLMs cannot solve thanks to its ability to perform high-level reasoning and composition of programs. Together with recent approaches using LLMs for guiding combinatorial search Li et al. (2024); Li and Ellis (2024), this motivates developing faster algorithms for cost-guided combinatorial search.

## 6 Conclusions

We introduced a new best-first bottom-up search algorithm called ECO SEARCH, and proved that it is a constant-delay algorithm, meaning that the amount of compute required from outputting one program to the next is constant. On two classical domains this enables solving twice as many tasks in the same amount of time than previous methods.

Our experiments reveal an important research direction: combinatorial search algorithms suffer drops in performance when increasing the complexity of the grammar. In many cases the grammar remains small and this limitation is not drastic. However, recent applications of program synthesis use large or even very large grammars, for instance Hodel (2024) constructs a very large DSL towards solving the Abstraction Reasoning Corpus Chollet (2019). We leave as an open question to construct best-first search algorithms that can operate at scale on such large DSLs.

## Acknowledgement

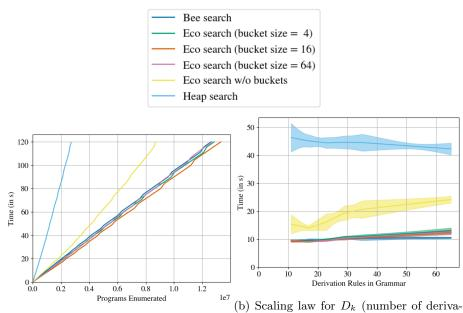
This work was partially supported by the SAIF project, funded by the "France 2030" government investment plan managed by the French National Research Agency, under the reference ANR-23-PEIA-0006.

## References

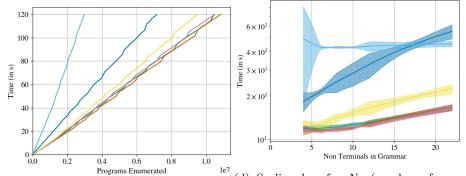
- R. Alur, A. Radhakrishna, and A. Udupa. Scaling enumerative program synthesis via divide and conquer. In International Conference on Tools and Algorithms for the Construction and Analysis of Systems (TACAS), pages 319–336. Springer, 2017.
- R. Alur, R. Singh, D. Fisman, and A. Solar-Lezama. Search-based program synthesis. *Communications of the ACM*, 61(12), 2018. URL https://doi. org/10.1145/3208071.
- S. Ameen and H. L. Lelis. Program synthesis with best-first bottom-up search. Journal of Artificial Intelligence Research, 77, Aug. 2023. doi: 10.1613/jair. 1.14394. URL https://www.jair.org/index.php/jair/article/view/ 14394.
- M. Balog, A. L. Gaunt, M. Brockschmidt, S. Nowozin, and D. Tarlow. Deepcoder: Learning to write programs. In *International Conference on Learning Representations*, *ICLR*, 2017. URL https://openreview.net/forum?id= ByldLrqlx.
- S. Barke, H. Peleg, and N. Polikarpova. Just-in-time learning for bottom-up enumerative synthesis. In Object-Oriented Programming, Systems, Languages, and Applications (OOPSLA), 2020.
- S. Chaudhuri, K. Ellis, O. Polozov, R. Singh, A. Solar-Lezama, and Y. Yue. Neurosymbolic programming. *Foundations and Trends in Programming Languages*, 7(3):158–243, 2021. doi: 10.1561/2500000049. URL https://doi.org/10.1561/2500000049.
- X. Chen, C. Liu, and D. Song. Execution-guided neural program synthesis. In International Conference on Learning Representations (ICLR), 2019.
- F. Chollet. On the measure of intelligence. CoRR, abs/1911.01547, 2019. URL http://arxiv.org/abs/1911.01547.
- A. Cropper and S. Dumancic. Learning large logic programs by going beyond entailment. In International Joint Conference on Artificial Intelligence, IJ-CAI, pages 2073–2079. ijcai.org, 2020. doi: 10.24963/IJCAI.2020/287. URL https://doi.org/10.24963/ijcai.2020/287.
- K. Ellis, C. Wong, M. I. Nye, M. Sablé-Meyer, L. Morales, L. B. Hewitt, L. Cary, A. Solar-Lezama, and J. B. Tenenbaum. Dreamcoder: bootstrapping inductive program synthesis with wake-sleep library learning. In *International Conference on Programming Language Design and Implementation*, *PLDI*, 2021. URL https://doi.org/10.1145/3453483.3454080.

- N. Fijalkow, G. Lagarde, T. Matricon, K. Ellis, P. Ohlmann, and A. N. Potta. Scaling neural program synthesis with distribution-based search. *Proceed*ings of the AAAI Conference on Artificial Intelligence, 36(6):6623-6630, Jun. 2022. doi: 10.1609/aaai.v36i6.20616. URL https://ojs.aaai.org/index. php/AAAI/article/view/20616.
- S. Gulwani. Automating string processing in spreadsheets using input-output examples. In ACM SIGPLAN-SIGACT Symposium on Principles of Programming Languages, POPL, 2011. URL https://doi.org/10.1145/1926385. 1926423.
- S. Gulwani, O. Polozov, and R. Singh. Program synthesis. Foundations and Trends in Programming Languages, 4(1-2), 2017. URL https://doi.org/ 10.1561/2500000010.
- M. Hodel. Addressing the abstraction and reasoning corpus via procedural example generation, 2024. URL https://arxiv.org/abs/2404.07353.
- W. Li and K. Ellis. Is programming by example solved by llms? In Advances in Neural Information Processing Systems (NeurIPS), 2024. URL https: //neurips.cc/virtual/2024/poster/93059.
- Y. Li, J. Parsert, and E. Polgreen. Guiding enumerative program synthesis with large language models. In *International Conference on Computer Aided Verification, CAV*, 2024. doi: 10.48550/ARXIV.2403.03997. URL https: //doi.org/10.48550/arXiv.2403.03997.
- Z. Manna and R. J. Waldinger. Toward automatic program synthesis. Communications of the ACM, 14(3):151–165, 1971. URL https://doi.org/10. 1145/362566.362568.
- A. K. Menon, O. Tamuz, S. Gulwani, B. W. Lampson, and A. Kalai. A machine learning framework for programming by example. In *International Conference* on Machine Learning, ICML, 2013. URL http://proceedings.mlr.press/ v28/menon13.html.
- A. Odena, K. Shi, D. Bieber, R. Singh, C. Sutton, and H. Dai. BUSTLE: Bottom-up program synthesis through learning-guided exploration. In International Conference on Learning Representations (ICLR), 2021.
- K. Shi, J. Steinhardt, and P. Liang. FrAngel: Component-based synthesis with control structures. *Proceedings of the ACM on Programming Languages*, 3 (POPL), 2019.
- K. Shi, D. Bieber, and R. Singh. TF-Coder: Program synthesis for tensor manipulations. ACM Transactions on Programming Languages and Systems (TOPLAS), 44(2):1–36, 2022a.
- K. Shi, H. Dai, K. Ellis, and C. Sutton. CrossBeam: Learning to search in bottom-up program synthesis. In *International Conference on Learning Representations (ICLR)*, 2022b.

- K. Shi, H. Dai, W. Li, K. Ellis, and C. Sutton. Lambdabeam: Neural program search with higher-order functions and lambdas. In Advances in Neural Information Processing Systems 36: Annual Conference on Neural Information Processing Systems 2023, NeurIPS 2023, New Orleans, LA, USA, December 10 - 16, 2023, 2023. URL http://papers.nips.cc/paper\_files/paper/2023/hash/ a10da26f47120217c1b7c2aeb2979048-Abstract-Conference.html.
- M. Thorup. On ram priority queues. *SIAM Journal on Computing*, 30(1): 86–109, 2000. doi: 10.1137/S0097539795288246.
- A. Udupa, A. Raghavan, J. V. Deshmukh, S. Mador-Haim, M. M. K. Martin, and R. Alur. TRANSIT: Specifying protocols with concolic snippets. In *Conference on Programming Language Design and Implementation (PLDI)*, 2013.
- A. Zohar and L. Wolf. Automatic program synthesis of long programs with a learned garbage collector. In *Neural Information Processing Sys*tems, *NeurIPS*, 2018. URL https://proceedings.neurips.cc/paper/ 2018/hash/390e982518a50e280d8e2b535462ec1f-Abstract.html.



(a) Throughput for  $D_4$  (12 derivation rules) tion rules)



(d) Scaling law for  $N_k$  (number of non-(c) Throughput for  $N_4$  (4 non-terminals) terminals)

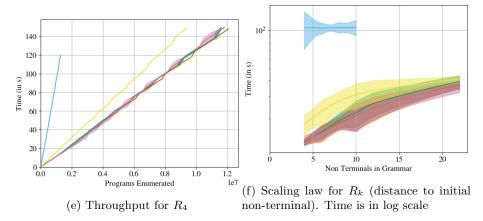


Figure 4: Scaling against the three parameters: throughput and scaling laws.

## A Proofs for the bucketing properties

**Lemma 1.** There exists a constant  $M \ge 0$  such that for any program P we have  $COST-SUCC(P) - COST(P) \le M$ .

*Proof.* Let  $\mathcal{F}$  be the set of all programs generated by some non-terminal, with the following properties:

- (\*) Any non-terminal appears at most once along any path from the root to a leaf in the derivation tree of the program,
- (\*\*) The programs in  $\mathcal{F}$  have a successor.

First, observe that  $\mathcal{F}$  is a finite set since there is a finite number of programs satisfying property (\*). Therefore we can define the constant

$$M = \max_{\mathbf{p} \in \mathcal{F}} \{ \text{COST-SUCC}(\mathbf{P}) - \text{COST}(\mathbf{P}) \}.$$

Consider any node n of the derivation tree of P for which the subprogram  $P_n$  rooted at n is in the set  $\mathcal{F}$ . It is always possible to find such a node n because P has a successor: starting from the root, we can always choose a child which has at least one successor until condition (\*) is satisfied. Note that as long as condition (\*) is not satisfied, there is always a child with a successor because there is a duplicated non-terminal on some path, ensuring that the process is sound.

We now show that the cost difference between P and its successor P' can be bounded by M. Since  $P_n$  belongs to  $\mathcal{F}$ , there exists a successor subprogram  $P'_n$ of  $P_n$  such that  $\text{COST}(P'_n) - \text{COST}(P_n) \leq M$ .

The overall program P can be thought of as being composed of two parts: the part above n and the subtree rooted at n. When  $P_n$  is replaced by  $P'_n$ , we obtain a program P'' for which the cost is an upper bound on the cost of the successor P' of P. Therefore, we have:

$$COST(P') - COST(P) \leq COST(P') - COST(P) \\ = COST(P'_n) - COST(P_n) \\ \leq M.$$

**Lemma 2.** There exists a constant  $M' \ge 0$  such that in ECO SEARCH at a any given time, for any non-terminal X, all programs P in the queue  $QUEUE_X$  satisfy:

$$\operatorname{COST}(\mathbf{P}) - \min_{\mathbf{P}' \in \operatorname{QUEUE}_X} \operatorname{COST}(\mathbf{P}') \le M'.$$

*Proof.* We prove the property by induction. First observe that it holds at the beginning of the algorithm. To see that it is maintained when a program P is popped from the queue and its successors are added, we make two observations.

- by Lemma 1, the cost difference between the program and its successors is bounded by M, and
- P has minimal cost in the queue.

## B Best-first bottom-up search algorithms: Heap Search and Bee Search

In this section we present in detail two best-first bottom-up search algorithms, HEAP SEARCH and BEE SEARCH. Bottom-up search starts with the smallest programs and iteratively generates larger programs by combining the smaller ones generated by the algorithm.

To make our pseudocode as readable as possible we use the generator syntax of Python. In particular, the **yield** statement is used to return an element (a program in our case) and continue the execution of the code.

We use the DSL presented in Figure 1 as running example for the algorithms. For readability, we will use some abbreviations: S = string, I = int, H = "Hello", and W = "World".

#### B.1 Computing programs of minimal costs

As a warm-up, we need a procedure to compute for each non-terminal X a program of minimal cost. Note that this is well defined because costs are positive, and that we do not require to compute all minimal programs, just a single one. The pseudocode is given in Algorithm 4. The algorithm simply propagates the minimal programs and costs found across derivation rules, and repeats the propagation as long as it updates values. A simple analysis shows that the number of iterations of the **while** loop (line 9) is bounded by the number of non-terminals in the grammar, so the algorithm always terminate. In practice the number of iterations is often much smaller.

Algorithm 4 Computing programs of minimal costs

```
1: for X non-terminal do
            \operatorname{MinCost}(X) \leftarrow \infty
 2:
            \operatorname{MinP}(X) \leftarrow \bot
 3:
 4: for r: X \to a derivation rule do
           if COST(r) < MINCOST(X) then
 5:
                 \operatorname{MinCost}(X) \leftarrow \operatorname{cost}(r)
 6:
 7:
                 \operatorname{MinP}(X) \leftarrow a
 8: updated \leftarrow True
      while updated do
 9:
            updated \leftarrow False
10:
           for r: X \to f(X_1, \dots, X_k) derivation rule do

c \leftarrow \operatorname{COST}(r) + \sum_{i=1}^k \operatorname{MINCOST}(X_i)
11:
12:
                 if c < MINCOST(X) then
13:
                       \operatorname{MinCost}(X) \leftarrow c
14:
                       \operatorname{MinP}(X) \leftarrow f(\operatorname{MinP}(X_1), \dots, \operatorname{MinP}(X_k))
15:
                       updated \leftarrow True
16:
```

#### B.2 Heap Search

The HEAP SEARCH algorithm maintains three objects:

- SEEN: stores all programs seen so far. Note that *seen* is not the same as *generated*, as we discuss below.
- for each non-terminal X,  $\text{HEAP}_X$  is a heap of programs, using as value the costs of the programs. Programs in  $\text{HEAP}_X$  are *seen* but are yet to be *generated*.
- for each non-terminal  $X, \succ_X$  stores the successors of programs, that we define now. Concretely, it is a mapping from programs to programs.

Let us explain the difference between *seen* and *generated*. A program is seen before it is generated. The programs that are yield line 4 of Algorithm 6 are generated. When a program is inserted (using the function INSERT), it is seen. It is sitting in some heap waiting for its turn to be generated.

Let us fix a non-terminal X, and P, P' two programs generated by X. We say that P' is a successor of P if COST(P) < COST(P') and there does not exist P" generated by X such that COST(P) < COST(P'') < COST(P'). In other words, P' has minimal cost among programs of higher cost than P generated by X.

The main function is COMPUTESUCCESSOR in Algorithm 6: given a program P generated by X, it computes a successor of P. It works as follows: either a successor was already computed (therefore stored in  $\succ_X$ ), in which case it is simply returned, or it was not. This analysis was already done in details in previous work in the arxiv version Section C.2 Lemma 2 of Fijalkow et al. (2022), therefore we only give an overview. In the second case, the invariant of the algorithm ensures that the minimal element of HEAP<sub>X</sub> is a successor, so we return it, let us call it P'. The goal of the lines 10–16 is to update the data structures, adding potential successors of P'. What the invariant of the algorithm shows is that the successor of P' falls in one of two categories:

- it is already in  $HEAP_X$ ,
- it is obtained from P' by replacing one of its argument by its successor (for the corresponding non-terminal).

An example by hand. We consider the grammar and associated costs defined in Figure 1. In a single iteration, Algorithm 4 finds MINP(S) = H, MINCOST(S) = 1.1 and MINP(I) = var, MINCOST(I) = 1.8. During initialisation, we perform insertions of the following programs:

 $H, W, \operatorname{concat}(H, H), \operatorname{cast}(\operatorname{var}), \operatorname{var}, 1, \operatorname{add}(\operatorname{var}, \operatorname{var}),$ 

and then run COMPUTESUCCESSOR( $\perp, S$ ) and COMPUTESUCCESSOR( $\perp, I$ ). At this point, the data structures are as follows, with costs indicated below programs:

$$\begin{array}{lll} & \succ_{S} (\perp) = H, \ \succ_{I} (\perp) = \mathrm{var} \\ & \mathrm{HEAP}_{S} & = & \left\{ \underbrace{W}_{2.0}, \underbrace{\mathrm{cast}(\mathrm{var})}_{6.2}, \underbrace{\mathrm{concat}(H, H)}_{7.5} \right\} \\ & \mathrm{HEAP}_{I} & = & \left\{ \underbrace{1}_{3.3}, \underbrace{\mathrm{add}(\mathrm{var}, \mathrm{var})}_{8.9} \right\} \\ & \mathrm{SEEN} & = & \left\{ H, W, \mathrm{concat}(H, H), \mathrm{cast}(\mathrm{var}), \mathrm{var}, 1, \mathrm{add}(\mathrm{var}, \mathrm{var}) \right\} \end{array}$$

 $\fbox{Algorithm 5 Heap Search: initialisation}$ 

1:	compute $MINP(X)$ a program of minimal cost $X$	from $X$ for each non-terminal			
2:	SEEN: set of programs				
3: for X non-terminal do					
4:	HEAP <sub>X</sub> : heap of programs				
5:	$\succ_X$ : mapping from programs to programs				
6:	function INSERT( $P, X$ ):				
7:	add P to $\text{HEAP}_X$ with value $\text{COST}(P)$				
8:	add P to SEEN				
0.	add i to been				
0	for $m \in V$ , $f(V = V)$ derivation rule de				
	for $r: X \to f(X_1, \ldots, X_k)$ derivation rule do				
10:	$\mathbf{P} \leftarrow f(\mathrm{MinP}(X_1), \dots, \mathrm{MinP}(X_k))$				
11:	INSERT(P, $X$ )				
12: for X non-terminal do					
13:	COMPUTESUCCESSOR( $\perp, X$ )	$\triangleright \perp$ is a dummy programme			
10.	$\operatorname{COM}(\bot, \Lambda)$	$\nu \perp$ is a duminy programme			

Algorithm 6 Heap Search: main loop					
1: $P \leftarrow \bot$	$\triangleright\perp$ is a dummy programme				
2: while True do					
3: $P \leftarrow COMPUTESUCCESSOR(P, S)$	$\triangleright S$ is the initial non-terminal				
4: <b>yield</b> P					
5: function ComputeSuccessor( $P, X$ ):					
6: <b>if</b> $\succ_X$ (P) is defined <b>then</b>					
7: $\mathbf{return} \succ_X (P)$					
8: <b>else</b>					
9: $P' \leftarrow POP(HEAP_X)$					
10: $\succ_X (\mathbf{P}) \leftarrow \mathbf{P}'$					
11: $P' = f(P_1, \dots, P_k) \qquad \triangleright P' \text{ is } g$	generated by $X \to f(X_1, \ldots, X_k)$				
12: for $i$ from 1 to $k$ do					
	$\mathbf{P}'_i \leftarrow \text{ComputeSuccessor}(\mathbf{P}_i, X_i)$				
14: $\mathbf{P}_i'' \leftarrow f(\mathbf{P}_1, \dots, \mathbf{P}_i', \dots, \mathbf{P}_k)$	$\mathbf{P}_i'' \leftarrow f(\mathbf{P}_1, \dots, \mathbf{P}_i', \dots, \mathbf{P}_k)$				
15: <b>if</b> $P_i''$ not in SEEN <b>then</b>					
16: INSERT $(\mathbf{P}''_i, X)$					
17: return $P'$					

Let us analyse the first four calls:

- 1. COMPUTESUCCESSOR( $\perp, S$ ) returns H, already computed during initialisation.
- 2. COMPUTESUCCESSOR(H, S): we pop W from HEAP<sub>S</sub>, set  $\succ_S (H) = W$ , and return W.
- 3. COMPUTESUCCESSOR(W, I): we pop cast(var) from HEAP<sub>I</sub>, let us call it P' and set  $\succ_I (W) = P'$ . Before returning P', we need to update the data structures, lines 12 to 16. We run COMPUTESUCCESSOR(var, I), which pops 1 from HEAP<sub>I</sub>, sets  $\succ_I (var) = 1$ , and returns 1. We consider cast(1), currently not in SEEN, so it is inserted. After this update the heaps are as follows:

$$HEAP_S = \left\{ \underbrace{concat(H, H)}_{7.5}, \underbrace{cast(1)}_{7.7} \right\}$$

$$HEAP_I = \left\{ \underbrace{add(var, var)}_{8.9} \right\}$$

4. COMPUTESUCCESSOR(cast(var), S): we pop concat(H, H) from HEAP<sub>S</sub>, let us call it P' and set  $\succ_S$  (cast(var)) = P'. Before returning P', we need to update the data structures, lines 12 to 16. We run COMPUTESUC-CESSOR(H, I), which itself calls COMPUTESUCCESSOR(var, S). The latter returns 1, and the former add(var, var), after inserting add(1, var) and add(var, 1) (to HEAP<sub>I</sub> and SEEN). We consider concat(add(var, var), H)and concat(H, add(var, var)), and insert them both.

#### **B.2.1** Limitations of Heap Search

There are two limitations of HEAP SEARCH:

- The first is the structure of recursive calls when updating the data structures, which insert a lot of programs. More precisely, the issue is that these programs are added to the data structures although they are not generated yet, because they may have much larger costs. In other words, when generating a program of cost c, HEAP SEARCH needs to consider many programs that have costs potentially much larger than c. This makes the algorithm very memory hungry.
- The second is that it needs to explicit build all the programs it considers, again very heavy on memory consumption.

## B.3 Bee Search

The BEE SEARCH algorithm maintains three objects:

• GENERATED: stores the set of programs generated so far, organised by costs. Concretely, it is a mapping from costs to sets of programs: GENERATED[c] is the set of generated programs of cost c.

- INDEX2COST: a list of the costs of the generated programs. Let us write INDEX2COST =  $[c_1, \ldots, c_\ell]$ , then  $c_1 < \cdots < c_\ell$  and GENERATED $[c_i]$  is defined.
- QUEUE: stores information about which programs to generate next. Concretely, it is a priority queue of *cost tuples* ordered by costs, that we define now.

A cost tuple is a pair consisting of a derivation rule  $r: X \to f(X_1, \ldots, X_k)$ and a tuple  $n = (n_1, \ldots, n_k) \in \mathbb{N}^k$ . For derivation rules  $r: X \to a$ , cost tuples are of the form  $(r, \emptyset)$ . A cost tuple represents a set of programs: (r, n) represents all programs generated by the rule r where the  $i^{\text{th}}$  argument is any program in GENERATED[INDEX2COST[ $n_i$ ]]. The cost of a cost tuple t = (r, n) is defined as

$$\operatorname{cost}(t) = \operatorname{cost}(r) + \sum_{i=1}^{k} \operatorname{INDEX2Cost}[n_i].$$

The main function is OUTPUT in Algorithm 8, which is called repeatedly and indefinitely. A single call to OUTPUT generates **all** programs represented by the cost tuple t found by popping QUEUE. There are two cases:

- Line 5 if  $t = (r : X \to a, \emptyset)$ . The cost of t is COST(r) and the single program generated is a. To update the data structure, we check whether  $c \neq \text{INDEX2COST}[-1]$ , meaning that the last generated program had cost strictly less than c. In that case we assign a new empty list to GENERATED[c], otherwise GENERATED[c] already exists, and in both cases we add a to GENERATED[c].
- Line 12 if  $t = (r : X \to f(X_1, \ldots, X_k), n : (n_1, \ldots, n_k))$ . The cost of t is easily computed recursively. Lines 14–16 we assign a new empty list to GENERATED[c] if it did not exist already. Lines 17–21 generate programs with cost c. Lines 22–27 update the data structures by adding the necessary cost tuples.

#### Algorithm 7 Bee Search: initialisation

1: GENERATED: mapping from costs to sets of programs

- 2: INDEX2COST: list of costs
- 3: QUEUE: priority queue of cost tuples ordered by costs
- 4:  $c \leftarrow \text{minimal cost of a program}$
- 5: add c to INDEX2COST

6: **for** 
$$r: X \to f(X_1, ..., X_k)$$
 derivation rule **do**  
7:  $t \leftarrow (r, \underbrace{(0, ..., 0)}_{k \text{ times}})$   
8:  $\operatorname{COST}(t) \leftarrow \operatorname{COST}(r) + k \times c$   
9: add  $t$  to QUEUE with value  $\operatorname{COST}(t)$ 

Algorithm 8 Bee Search: main loop

1: while True do OUTPUT() 2: 3: function OUTPUT():  $t \leftarrow \text{POP}(\text{QUEUE})$  $\triangleright$  generates all programs represented by t 4: if  $t = (r : X \to a, \emptyset)$  then 5: $c \leftarrow \text{COST}(r)$  $\triangleright$  computes COST(t)6: if  $c \neq \text{INDEX2COST}[-1]$  then 7: add c to INDEX2COST  $\triangleright$  the last generated program did not 8: have cost c $\text{Generated}[c] \leftarrow \emptyset$ 9: add a to GENERATED[c] 10: 11: return aelse  $t = (r : X \to f(X_1, \dots, X_k), n : (n_1, \dots, n_k))$   $c \leftarrow \text{COST}(r) + \sum_{i=1}^k \text{INDEX2COST}[n_i]$ if  $c \neq \text{INDEX2COST}[-1]$  then 12: $\triangleright$  computes COST(t)13:14:add c to INDEX2COST  $\triangleright$  the last generated program did not 15:have cost c $\text{Generated}[c] \leftarrow \emptyset$ 16: for  $P_1, \ldots, P_k$  in  $\bigotimes_{i=1}^k \text{GENERATED}[\text{INDEX2COST}[n_i]]$  do  $\triangleright$ 17:generates programs 18:if for all  $i \in \{1, \ldots, k\}$ ,  $P_i$  is generated by  $X_i$  then 19:  $\mathbf{P} \leftarrow f(\mathbf{P}_1, \ldots, \mathbf{P}_k)$ add P to GENERATED[c]20:yield P 21: for *i* from 1 to *k* do  $\triangleright$  updates the data structure 22:  $n' \leftarrow n$ 23:  $n'_i \leftarrow n_i + 1$ 24:if t' = (r, n') not in QUEUE then 25: $\operatorname{COST}(t') \leftarrow c + \operatorname{INDEX2COST}[n_i] - \operatorname{INDEX2COST}[n_i]$ 26: $\triangleright$ efficient computation of COST(t')add t' to QUEUE with value COST(t')27:

An example by hand. We consider the grammar and associated costs defined in Figure 1. The minimal cost of a program is 1.1, so we set INDEX2COST =  $\{1.1\}$ . During initialisation, we add the following cost tuples:

 $(r_1, \emptyset), (r_2, \emptyset), (r_3, (0)), (r_4, (0, 0)), (r_5, \emptyset), (r_6, \emptyset), (r_7, (0, 0)).$ 

At this point, the queue is as follows, with costs indicated below cost tuples:

$$QUEUE = \left\{ \underbrace{(r_1, \emptyset)}_{1.1}, \underbrace{(r_5, \emptyset)}_{1.8}, \underbrace{(r_2, \emptyset)}_{2.0}, \underbrace{(r_6, \emptyset)}_{3.3}, \underbrace{(r_3, (0))}_{5.5}, \underbrace{(r_4, (0, 0))}_{7.5}, \underbrace{(r_7, (0, 0))}_{7.5} \right\}$$

Let us analyse the first calls to OUTPUT:

1

- 1. We pop  $(r_1, \emptyset)$  and add H to GENERATED[1.1].
- 2. We pop  $(r_5, \emptyset)$ , add 1.8 to INDEX2COST and var to GENERATED[1.8].
- 3. We pop  $(r_2, \emptyset)$ , add 2.0 to INDEX2COST and W to GENERATED[2.0].
- 4. We pop  $(r_6, \emptyset)$ , add 3.3 to INDEX2COST and 1 to GENERATED[3.3]. At this point we have INDEX2COST = {1.1, 1.8, 2.0, 3.3}.
- 5. We pop  $(r_3, (0))$ , of cost  $COST(r_3) + INDEX2COST[0] = 4.4 + 1.1 = 5.5$ . We try generating programs: GENERATED[INDEX2COST[0]] = {H}. Since H is not generated by I, the rule  $r_3$  does not apply, and the algorithm does not generate programs at this step. We then update the data structure, adding  $(r_3, (1))$  to QUEUE with cost 5.5 + 1.8 1.1 = 6.2. At this point, the queue is as follows, with costs indicated below cost tuples:

QUEUE = 
$$\left\{ \underbrace{(r_3, (1))}_{6.2}, \underbrace{(r_4, (0, 0))}_{7.5}, \underbrace{(r_7, (0, 0))}_{7.5} \right\}$$

6. We pop  $(r_3, (1))$ , of cost  $COST(r_3) + INDEX2COST[1] = 4.4 + 1.8 = 6.2$ . We try generating programs: GENERATED[INDEX2COST[1]] = {var}. The program var is generated by S, so the algorithm generates cast(var). We then update the data structure, adding  $(r_3, (2))$  to QUEUE with cost 6.2 + 2.0 - 1.8 = 6.4. At this point, the queue is as follows, with costs indicated below cost tuples:

QUEUE = 
$$\left\{ \underbrace{(r_3, (2))}_{6.4}, \underbrace{(r_4, (0, 0))}_{7.5}, \underbrace{(r_7, (0, 0))}_{7.5} \right\}$$

#### B.3.1 Limitations of Bee Search

The main limitation of BEE SEARCH is that there may be calls to OUTPUT where the algorithm does not generate any program, as in the fifth iteration in our example.

## C Full pseudocode for Eco Search

The subroutine for computing for each non-terminal X a program of minimal  $\operatorname{cost} \operatorname{MINP}(X)$  from X and its  $\operatorname{cost}$  and  $\operatorname{MINCOST}(X)$  is described in Section B.

#### Algorithm 9 ECO SEARCH: initialisation

- 1: compute MINP(X) and MINCOST(X) a program of minimal cost from X and its cost, for each non-terminal X
- 2: for X non-terminal do
- 3: GENERATED<sub>X</sub>: mapping from costs to sets of programs
- 4: INDEX2COST<sub>X</sub>: list of costs
- 5:  $QUEUE_X$ : priority queue of cost tuples ordered by costs
- 6: for  $r: X \to f(X_1, \ldots, X_k)$  derivation rule do
- 7:  $c \leftarrow \text{COST}(r) + \sum_{i=1}^{k} \text{MINCOST}(X_i) \triangleright \text{ computes the cost of the (implicit) program } f(\text{MINP}(X_1), \dots, \text{MINP}(X_k))$
- 8: add (r, (0, ..., 0)) to  $QUEUE_X$  with value c

An example by hand. We consider the grammar and associated costs defined in Figure 1. Algorithm 4 finds MINP(S) = H, MINCOST(S) = 1.1 and MINP(I) = var, MINCOST(I) = 2.0. During initialisation, we add the following cost tuples:

$$(r_1, \emptyset), (r_2, \emptyset), (r_3, (0)), (r_4, (0, 0)), (r_5, \emptyset), (r_6, \emptyset), (r_7, (0, 0))$$

At this point, the queues are as follows, with costs indicated below cost tuples:

$$\begin{aligned} \mathbf{Q} \mathbf{U} \mathbf{E} \mathbf{U} \mathbf{E}_{S} &= \left\{ \underbrace{(r_{1}, \emptyset)}_{1.1}, \underbrace{(r_{2}, \emptyset)}_{2.0}, \underbrace{(r_{3}, (0))}_{6.4}, \underbrace{(r_{4}, (0, 0))}_{7.5} \right\} \\ \mathbf{Q} \mathbf{U} \mathbf{E} \mathbf{U} \mathbf{E}_{I} &= \left\{ \underbrace{(r_{5}, \emptyset)}_{1.8}, \underbrace{(r_{6}, \emptyset)}_{3.3}, \underbrace{(r_{7}, (0, 0))}_{9.3} \right\} \end{aligned}$$

Let us analyse the first calls:

- 1. OUTPUT(S, 0): We pop  $(r_1, \emptyset)$  from QUEUE<sub>S</sub>, add 1.1 to INDEX2COST<sub>S</sub>, and add H to GENERATED<sub>S</sub>[0].
- 2. OUTPUT(S, 1): We pop  $(r_2, \emptyset)$  from QUEUE<sub>S</sub>, add 2.0 to INDEX2COST<sub>S</sub>, and add W to GENERATED<sub>S</sub>[1].
- 3. OUTPUT(S, 2): We pop  $(r_3, (0))$  from QUEUE<sub>S</sub> and add 6.4 to INDEX2COST<sub>S</sub>. Line 19 triggers a call to OUTPUT(I, 0). During this call, we pop  $(r_5, \emptyset)$  from QUEUE<sub>I</sub>, add 1.8 to INDEX2COST<sub>I</sub>, and add var to GENERATED<sub>I</sub>[0]. After the call we have GENERATED<sub>I</sub>[0] = {var}. We now generate programs: we add cast(var) to GENERATED<sub>S</sub>[2].

We then update the data structure. We consider  $(r_3, (1))$ . Since INDEX2COST<sub>I</sub>[1] does not exist yet we compute it: it is  $COST((r_6, \emptyset)) = 3.3$ , so we add  $(r_3, (1))$  to QUEUE<sub>S</sub> with cost 6.4 + 3.3 - 1.8 = 7.5.

4. OUTPUT(S,3): We pop  $(r_4, (0,0))$  from QUEUE<sub>S</sub> and add 7.5 to INDEX2COST<sub>S</sub>. Line 19 triggers a call to OUTPUT(S,0), already computed: GENERATED<sub>S</sub>[0] =  $\{H\}$ . We add concat(H, H) to GENERATED<sub>S</sub>[3]. We then update the data

Algorithm 10 ECO SEARCH: main loop

```
1: \ell \leftarrow 0
 2: while True do
 3:
          OUTPUT(S, \ell)
          \ell \leftarrow \ell + 1
 4:
 5: function OUTPUT(X, \ell): \triangleright generates all programs from X with \ell-smallest
     cost
          if INDEX2COST<sub>X</sub>[\ell] is defined then \triangleright the result was already computed
 6:
     and can be read off from the data structure
              return GENERATED<sub>X</sub> [INDEX2COST<sub>X</sub>[\ell]]
 7:
          t \leftarrow \text{PEEK}(\text{QUEUE}_{X})
                                                \triangleright returns the minimal cost tuple in QUEUE<sub>X</sub>
 8:
     without popping it
 9:
          c \leftarrow \text{COST}(t)
                                         \triangleright COST(t) is stored together with the cost tuple t
          if INDEX2COST<sub>X</sub> is empty or c \neq INDEX2COST<sub>X</sub>[-1] then
10:
              add c to INDEX2COST<sub>X</sub> \triangleright the last generated program from X did
11:
     not have cost c
               GENERATED<sub>X</sub>[c] \leftarrow \emptyset
12:
          while COST(t) = c \, \mathbf{do} \triangleright we iterate as long as we find cost tuples with
13:
     \cot c in QUEUE<sub>X</sub>
14:
              POP(QUEUE_X)
              if t = (r : X \to a, \emptyset) then
15:
                    add a to GENERATED<sub>X</sub>[c]
16:
17:
                    yield a
              else t = (r : X \to f(X_1, ..., X_k), n : (n_1, ..., n_k))
18:
                    for P_1, \ldots, P_k in \bigotimes_{i=1}^k \text{OUTPUT}(X_i, n_i) do \triangleright generates programs
19:
                        \mathbf{P} \leftarrow f(\mathbf{P}_1, \ldots, \mathbf{P}_k)
20:
                        add P to \text{GENERATED}_X[c]
21:
                        yield P
22:
                    for i from 1 to k do
                                                                       \triangleright updates the data structure
23:
                        n' \leftarrow n
24:
25:
                        n'_i \leftarrow n_i + 1
                        if t' = (r, n') not in QUEUE<sub>X</sub> then
26:
                             if n'_i not in INDEX2COST<sub>X<sub>i</sub></sub> then
27:
                                  INDEX2COST<sub>X<sub>i</sub></sub>[n'_i] \leftarrow \text{COST}(\text{PEEK}(\text{QUEUE}_{X_i}))
28:
                                               \leftarrow
                                                       \operatorname{COST}(t) + \operatorname{INDEX2COST}_{X_i}[n'_i]
                             COST(t')
29:
     INDEX2COST<sub>X_i</sub>[n_i]
                             add t' to QUEUE_X with value COST(t')
30:
31:
              t \leftarrow \text{PEEK}(\text{QUEUE}_X)
```

structure. We consider  $(r_4, (1, 0))$  and  $(r_4, (0, 1))$ . Here INDEX2COST<sub>S</sub>[1] already exists (iteration 2.). We add  $(r_4, (1, 0))$  and  $(r_4, (0, 1))$  to QUEUE<sub>S</sub> both with cost 7.5 + 2.0 - 1.1 = 8.4.

We do not yet exit the **while** loop (line 13): the next cost tuple in QUEUE<sub>S</sub> has the same cost c = 7.5, so we also pop  $(r_3, (1))$ . Line 19 triggers a call to OUTPUT(I, 1). During this call, we pop  $(r_6, \emptyset)$  from QUEUE<sub>I</sub>, add 3.3 to INDEX2COST<sub>I</sub>, and add 1 to GENERATED<sub>I</sub>[1]. After the call we have GENERATED<sub>I</sub>[1] = {1}. We now generate programs: we add cast(1) to GENERATED<sub>S</sub>[3]. We then update the data structure. We consider  $(r_3, (2))$ . Since INDEX2COST<sub>I</sub>[2] does not exist yet we compute it: it is  $COST((r_7, (0, 0))) = 9.3$ , so we add  $(r_3, (2))$  to QUEUE<sub>S</sub> with cost 6.4 + 9.3 - 3.3 = 12.4.