Asymmetric Mask Scheme for Self-Supervised Real Image Denoising

Xiangyu Liao¹, Tianheng Zheng¹, Jiayu Zhong¹, Pingping Zhang², and Chao Ren¹⊚*

 Sichuan University
 Dalian University of Technology chaoren@scu.edu.cn

Abstract. In recent years, self-supervised denoising methods have gained significant success and become critically important in the field of image restoration. Among them, the blind spot network based methods are the most typical type and have attracted the attentions of a large number of researchers. Although the introduction of blind spot operations can prevent identity mapping from noise to noise, it imposes stringent requirements on the receptive fields in the network design, thereby limiting overall performance. To address this challenge, we propose a single mask scheme for self-supervised denoising training, which eliminates the need for blind spot operation and thereby removes constraints on the network structure design. Furthermore, to achieve denoising across entire image during inference, we propose a multi-mask scheme. Our method, featuring the asymmetric mask scheme in training and inference, achieves state-of-the-art performance on existing real noisy image datasets. Code will be available at https://github.com/lll143653/amsnet.

1 Introduction

Obtaining higher quality images is a key goal within the fields of computer vision [35,40]. Removing noise significantly enhances image quality, offering improved visual appeal and more efficient processing. Currently, the application of deep learning for image denoising has shown remarkable effectiveness. However, most of these methods rely on paired datasets, which are synthesized from a large number of clean images [2,37,39]. These methods have limited applicability to real-world tasks that lack paired data. To overcome this challenge, a series of real paired datasets have been introduced, such as SIDD [1] and NIND [4]. Applying supervised denoising methods trained on these real paired datasets yields better performance in handling real-world tasks [27,39].

However, the complexity of real-world scenarios is highlighted by variations in noise types due to factors such as sensor noise, environmental conditions, and electromagnetic interference. These variations usually result in real datasets

^{*} Corresponding author.




Fig. 1: Visual comparison of denoising results on the SIDD validation dataset [1] with various methods and our AMSNet is able to preserve more details and achieve better visual effects.

struggling to provide complete coverage for real noise types. In response to these challenges, self-supervised denoising methods, which do not require paired samples, have emerged as a promising solution.

Recently, a variety of distinct self-supervised denoising approaches have been proposed. Among them, the Blind Spot Network (BSN), introduced by Noise2Void [15], stands out. BSN operates on the assumption that noise is independent and has a zero mean. However, real-world noise usually defies the assumption of independence. To address this discrepancy, AP-BSN [17] proposes to introduce asymmetric pixel downsampling during training and inference, yielding impressive results in preventing the identity mapping from noisy image to noisy image. Nonetheless, BSN-type strategies that exclude the central pixel to remove noise inevitably lead to a loss of structural information. Moreover, the limitations of BSNs on the networks' receptive field severely restrict its denoiser design.

To address the limitations inherent in denoiser design for BSNs, we draw inspiration from MAE [11] and introduce a mask-based self-supervised denoising method. This approach overcomes constraints on the denoiser design, and achieves state-of-the-art denoising results via an asymmetric scheme during training and inference. Our contributions can be summarized as follows:

- Based on the analysis of typical BSNs, their limitations for network design are provided. To address these limitations, we propose to apply a novel mask strategy to self-supervised denoising tasks. The results validate the versatility of our approach to multiple widely used denoisers, without the network design limitations of BSNs.
- Based on the proposed strategy, we design an Asymmetric Mask Scheme based Network (AMSNet) for self-supervised denoising. During the training phase, a single mask scheme is proposed and further optimized by using the

- proposed mask self-supervised loss. During the inference phase, a multiple masks scheme is applied to complete the denoising of the entire noisy image.
- Our method offers an option for the self-supervised denoising methods, allowing for the flexible selection of denoisers. Compared with existing state-of-the-art methods, our method achieves excellent performance, even on real-world datasets with complex noise patterns.

2 Related Work

2.1 Supervised Image Denoising

The development of convolutional neural networks (CNN) has greatly improved the image denoising tasks [41,42]. DnCNN [41] performs favorably against traditional block-based methods [5,8,9] in Gaussian denoising. FFDNet [42] takes a noise level map as input and can handle various noise levels by using a single model. However, models trained on additive white Gaussian noise generalize poorly in real scenes due to domain differences between synthetic and real noise. To solve it, CBDNet [10] inverts the demosaicing and gamma correction steps in image signal processing (ISP), and then synthesizes signal-dependent Poisson-Gaussian noise in the original space. Zhou et al. [43] decompose spatially correlated noise into pixel-independent noise through pixel shuffle and then process it using an AWGN-based denoiser. Another approaches are to collect pairs of noisy and clean images to construct real-world datasets. [1, 25, 27, 39]. Using these real datasets for training, those models are more likely to generalize to the corresponding real noise [2, 14, 19, 27, 28, 31]. However, obtaining real datasets is relatively difficult, and the coverage of scenarios is quite limited.

2.2 Self-Supervised Image Denoising

Self-supervised techniques reduce the reliance on paired images by training solely on noisy images. Noise2Void [15] uses blind spot network to remove noise and Noise2Self [3] creates input-target pairs via pixel erase. Laine19 [16] and D-BSN [33] further optimize the BSN and improve its denoising performance. Self2Self [26] adopt dropout strategy randomly to denoise on a single noisy image and Noise2Same [34]. Blind2Unblind [30] propose new denoising losses for self-supervised training. Neighbor [12] samples the noisy image into two similar sub-images to form a noisy-noisy pair for self-supervised training. CVF-SID [21] can disentangle the clean image, signal-dependent and signalindependent noises from the real-world noisy input via various self-supervised training objectives. AP-BSN [17] employs an asymmetric pixel downsampling strategy, in addition to using BSN to process real-world sRGB noisy images and achiecves improvement. SDAP [22] uses Random Sub-samples Generation to improve the performance of BSN effectively. The design of BSNs, which predict the central pixel using its neighbors, necessitates a limited receptive field and may limit performance on images with highly detailed textures [16, 30, 32, 33].

4

3 Proposed Method

In this section, we perform a detailed analysis of the structural defects of the typical BSNs and propose our self-supervised asymmetric mask scheme. Sec. 3.1 addresses the structural limitations of BSNs. In Sec. 3.2, we analyze our mask based self-supervised denoising training scheme. In Sec. 3.3, we provide our multi mask denoising scheme for entire image denoising. In Sec. 3.4, we conduct further analysis and propose enhancements to improve the denoising performance.

3.1 Revisiting BSNs

BSN-based methods are typical self-supervised approaches for single image denoising tasks and previous works [3,15,33] have typically assumed that the noise is zero-mean and pixel-wise independent. The optimization of a BSN minimizes the following loss function \mathcal{L}_{BSN} with noisy image I_N :

$$\mathcal{L}_{BSN} = \parallel B(I_N) - I_N \parallel_1 \tag{1}$$

where B represents the denoising model within the BSN framework.

If B is not constrained in design, minimizing the Eq. (1) tends to guide the network to produce an output that resembles the original input, essentially resulting in an identity mapping from the noisy image I_N to it self. To circumvent this issue, as illustrated in Fig. 2, some BSN-based methods [12, 17, 22, 30, 32] utilize blind-spot convolution and introduce restricted operation like dilated convolutions to limit the receptive field and prevent the influence of the input pixel on corresponding output pixel. The yellow patches represent areas containing the original central pixel information, while the green patches denote regions that are not included. The convolution receptive field are highlighted in red. Experiments corresponding to (a) and (b) can be found in Sec. 4.3 that when the convolutional receptive field after blind spot convolution is no longer restricted, the input original pixels are restored.

By employing blind-spot convolution, the central pixel is erased but its information remain contained in its neighborhood pixels. Consequently, the identity mapping occurs if any of the convolutions in subsequent operations have an unconstrained receptive field. To mitigate the tendency toward identity mapping, dilated convolutions or other receptive field-limiting strategies are applied to further isolate the pixel informations out the restore process of corresponding output pixel. With the limited receptive fields, the output pixels is restored by surrounding relevant pixels solely and the noise is eliminated. More details about previous in the [15, 32, 33]. Nevertheless, such strategies can compromise the ability of networks to perceive information, potentially diminishing the overall performance [33]. Moreover, these restrictive techniques can limit network design flexibility, impeding the direct application of advanced denoisers in BSN-based self-supervised frameworks [12, 15, 22].

Inspired by the work of Masked AutoEncoders (MAE) [11], we observe that complete image reconstruction is still achievable from the remaining areas, even

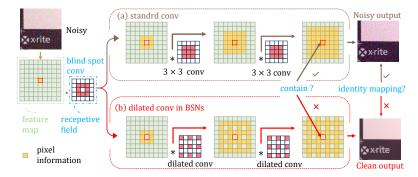


Fig. 2: The effect of different receptive fields after blind spot convolution on the final denoising result.

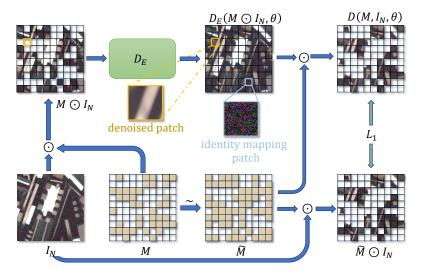


Fig. 3: Denoising via mask matrix M and the noisy image I_N .

when parts of the image are masked. Based on this contemplation, we ask whether using masking can address the design limitations of BSNs. Upon thorough analysis and careful design, we propose an mask-based self-supervised denoising method that operates effectively without the limitations typically associated with BSN-based architectures.

3.2 Training via Single Mask Scheme

In Sec. 3.1, our analysis necessitates the isolation of original pixel information out the restoration to preclude identity mapping during the self-supervised training phase. Contrary to BSN-based approaches, which isolate pixels information using blind-spot and dilated convolutions, our approach masking original pixels at the input phase then barring it from the restoration workflow. Thus there is no need

to restrict the design of the receptive field, and it also avoids the incorporation of original pixel information into the restoration process.

As illustrated in Fig. 3, the masked pixels within the masked areas are reconstructed exclusively from the surrounding unmasked pixels. This approach effectively eliminates noise in these areas and prevents identity mapping. In contrast, the unmasked areas undergo identity mapping, as their pixel information remains unchanged during the restoration process.

A comprehensive depiction of our masking denoising process is illustrated in Fig. 3. Let $I_N \in R^{c \times h \times w}$ be a single noisy image, where c represents the number of channels, h and w denote the height and width of image. We randomly mask some pixels via a 0,1 mask matrix M, where $M \in R^{c \times h \times w}$. That means these pixels are replaced with zero tokens. By experience, we mask about 50% noisy pixels. Consequently, the masked image is given by $M \odot I_N$, where the \odot indicates element-wise multiplication. Then, the masked image $M \odot I_N$ is fed into the denoiser D_E , resulting in a restored image $D_E(M \odot I_N, \theta)$, where θ represents parameters of the denoiser D_E .

Based on previous analysis, we can extract the denoised pixels at corresponding positions from the output of the denoiser D_E using the following equation:

$$D(M, I_N, \theta) = \tilde{M} \odot D_E(M \odot I_N, \theta)$$
 (2)

where D represents the entire denoising process, which includes masking with M and extracts the final non-identity mapping restoration result with the inverse matrix \tilde{M} . The \tilde{M} is the complement of M and indicates to the restoration pixels. Building upon BSN, our optimization process can be represented as follows:

$$\underset{\theta}{\operatorname{arg\,min}} \parallel \tilde{M} \odot D_E(M \odot I_N, \theta) - \tilde{M} \odot I_N \parallel_1$$
 (3)

where we use the L_1 norm for denoiser optimization. Our previous equation also adhere the assumption that the noise is zero-mean and pixel-wise independent. More details about optimization are available in the Supplementary Materials.

However, in real-world noisy scenarios, noise usually deviates from the assumption of spatial independence. Taking inspiration from AP-BSN [17], we introduce a pixel downsampling (PD) strategy, denoted as P_s with a stride factor of s. The P_s operation disrupts the spatial correlation among the noise, ensuring that the resulting sub-samples align with our assumptions, as depicted in Fig. 4. The training scheme of real-world noisy scenarios is illustrated as Fig. 5. Upon applying P_s operation on real world noisy image I_N , we obtain a set of sub-samples, which represent as $I_s = \{I_{sub,1}, \ldots, I_{sub,s^2}\}$, where $I_{sub,k} \in R^{c \times \frac{h}{s} \times \frac{w}{s}}$ and $I_s = P_s(I_N)$. Independent masking is then performed on each sub-sample using a consistent probability distribution, represented by $M_s \odot I_s$, where M_s is the aggregate set of binary mask matrices for all sub-samples, i.e., $M_s = \{M_{sub,1}, \ldots, M_{sub,s^2}\}$, and each $M_{sub,k} \in R^{c \times \frac{h}{s} \times \frac{w}{s}}$. These masked sub-samples set can then be processed by the denoiser D_E .

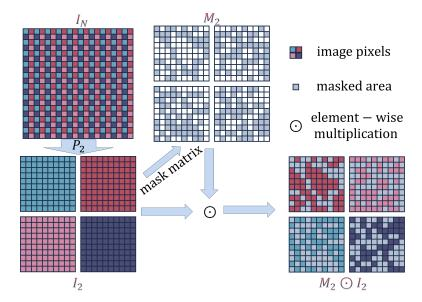


Fig. 4: Pixel downsampling and mask. Here we take the P_2 as an example.

The overall optimization process can be expressed as the minimization of the following mask self-supervised loss:

$$\mathcal{L}_m(M_s, I_s) = \parallel \tilde{M}_s \odot (D_E(M_s \odot I_s, \theta) - I_s) \parallel_1 \tag{4}$$

With $\mathcal{L}_m(M_s, I_s)$, we successfully remove real world noise from the masked pixels that M_s indicated and free the denoiser limitations inherent in BSNs.

3.3 Inference via Multi Mask Scheme

To enable comprehensive denoising across the entire image, we devise an Asymmetric Mask Scheme based Network (AMSNet), which implemente a Multibranch Mask complementary Denoising Block (MMDB).

The overview of our scheme is depicted in Fig. 5. Our approach, MMDB, utilizes k denoising branches, where $k \geq 2$, to restore the entire image. The denoising branches are equivalent to the entire denoising process in Fig. 3. First, we create a sub-samples set I_s from the original noisy image I_N with P_s , which helps distribute the spatial correlation of noise. For each denoising branch, MMDB generates a series of mask matrices set M_s , denoted as $\mathbb{M} = M_s^1, \ldots, M_s^k$, ensuring that the coverage areas across branches are unique and non-overlapping while maintaining a roughly equivalent coverage proportion. The total coverage of these masks spans all pixels, as indicated by the equations

$$\sum_{i=1}^{k} M_s^i = (k-1)\mathbb{I}, \sum_{i=1}^{k} \tilde{M}_s^i = \mathbb{I}$$
 (5)

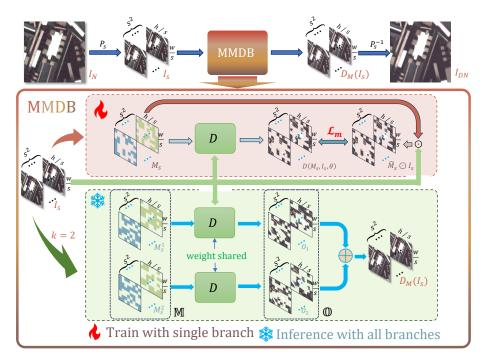


Fig. 5: Overview of the proposed asymmetric mask scheme. The D is depicted in Fig. 3, which takes sub-samples set I_s of the noisy image and the corresponding binary mask matrices set M_s to denoise the specified regions. Here, we present a configuration with 2 denoising branches as an example. During the training phase, a single branch is employed for optimization of denoiser. During the inference phase, we utilize all branches to derive restoration results for entire noisy image.

where $\mathbb I$ refers to a matrix has same shape to M^i_s and all elements are one. More details in Supplementary Materials.

Each branch utilizes the same denoiser D_E and the output of all branches is denoted as $\mathbb{O} = O_1, \ldots, O_k$. For a given branch i, where $1 \leq i \leq k$, the I_s and corresponding M_s^i are combined to produce the output O_i independently:

$$O_i = D_i(M_s^i, I_s, \theta) \tag{6}$$

where D_i is the *i*-th denoising branch and θ is the parameter of denoiser D_E . The output of MMDB can be represented as the output sum of all branches:

$$D_M(I_s) = \sum_{i=1}^k O_i = \sum_{i=1}^k D_i(M_s^i, I_s, \theta) = \sum_{i=1}^k \tilde{M}_s^i \odot D_E(M_s^i \odot I_s, \theta)$$
 (7)

where, $D_M(I_s)$ refer to the output of MMDB. In the end, we can fully describe our framework as follows:

$$I_{DN} = P_s^{-1}(D_M(P_s(I_N)))$$
(8)

where P_s^{-1} represents the inverse operation of pixel downsampling P_s with stride s. More details about inference are in Supplementary Materials.

3.4 Analysis and Enhancement

Based on our insights, our approaches achieves self-supervised noise removal. We introduce an asymmetric training-inference scheme that not only minimizes optimization costs but also ensures comprehensive denoising during inference. During the training phase, we use a single branch to restore a portion of the pixels with the loss function \mathcal{L}_m for expedited optimization of D_E . During the inference phase, all denoising branches collaborate to restore all noisy pixels, thus achieving denoising for the entire image. The innovative use of mask releases us from the restrictive structural demands of blind spot networks, thereby expanding our choose of advanced denoisers and provides new possibilities for the design of the loss function.

Despite these achievements, we still encounter certain challenges. To meet the assumption of noise independence, we have integrated a pixel downsampling (PD) strategy that disrupts the correlation between noise. However, the PD strategy also destroys the structural integrity of the image and causing irreversible information loss. Meanwhile, since the restored pixels are reconstructed from surrounding pixels, there may be minor color shifting. Those approaches inadvertently results in pixel discontinuity within the denoised image, manifesting as checkerboard effect, as exemplified in Supplementary, where the pixels arrangement lacks the smooth continuity of the ground-truth. This greatly affects the final denoising quality and visual performance.

3.5 Analyzing of Checkerboard and Solutions

Compared with ground-truth, the interlaced pixel arrangement in denoised images noticeably reduces smoothness. To address this and promote the generation of higher quality images, we utilize the model AMSNet-B trained via Eq. (4) for full image denoising. Subsequently, we introduce a priori smoothness loss \mathcal{L}_p for fine-tuning:

$$\mathcal{L}_p(I) = \sum_{i,j} \sqrt{(I_{i+1,j} - I_{i,j})^2 + (I_{i,j+1} - I_{i,j})^2}$$
(9)

where I denotes the image and i, j represent the coordinates of pixel. During fine-tuning, the total loss \mathcal{L}_t which incorporates both the original mask loss \mathcal{L}_m and priori smoothness loss \mathcal{L}_p is used :

$$\mathcal{L}_{t} = \lambda \mathcal{L}_{p}(I_{DN}) + \sum_{i=1}^{k} \mathcal{L}_{m}(M_{s}^{i}, I_{s}) = \lambda \mathcal{L}_{p}(I_{DN}) + \| I_{DN} - I_{N} \|_{1}$$
 (10)

where we restore all noisy pixels and λ is the weight coefficient for the priori smoothness loss and set to 0.01 by experience, k represents the number of denoise

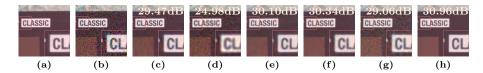


Fig. 6: Visual comparison of our method against other denoising methods on the SIDD validation dataset. The image is (a) GT (b) Noisy (c) AP-BSN [17] (d) CVF-SID [21] (e) LG-BPN [32] (f) BNN-LAN [18] (g) SCPGabN [20] (h) AMSNet-P-E.

branches. The results obtained through using \mathcal{L}_t are labeled as **P**. Additionally, to further eliminate the checkerboard effect during inference, we introduce the random replacement refinement strategy [17]. The results obtained through the use of the random replacement refinement during inference are labeled as **E**. Consequently, the basic model trained by only \mathcal{L}_m is denoted as **AMSNet-B**, the fine-tuning version with \mathcal{L}_t is denoted as **AMSNet-P**, and the version further with random replacement refinement for checkerboard suppression during the inference is denoted as **AMSNet-P-E** and **AMSNet-B-E**. For more details refer to the Supplementary Materials.

4 Experiments

4.1 Experiment Configurations

Dataset. We conduct experiments on the widely-used SIDD [1], DND [25], and PolyU [36] datasets. During the training phase, we utilize the SIDD-MEDIUM dataset, which comprises 320 noisy-clean image pairs, and only the noisy images are used for training. The SIDD validation and benchmark each contain 1280 color images (each with a resolution of 256×256). The DND dataset includes 50 high-resolution noisy images and 1000 sub-images (each with a resolution of 512×512) for benchmark. The PolyU dataset contains 100 real-world noisy-clean image pairs (each with a resolution of 512×512) for validation.

Metric. To evaluate AMSNet and compare with other denoising methods, we introduce peak signal-to-noise ratio (PSNR) and structural similarity (SSIM) metrics.

Denoiser. We select several classic denoising models as our denoisers, including Restormer [39], DeamNet [27], DnCNN [41], NAFNet [7] and UNet [29]. Throughout this paper, we choose Restormer as our default denoiser.

Implementation. During the training process, we implemente our model using PyTorch 2.1.0 [24] and train on an NVIDIA RTX3090 GPU. For optimization, we employ AdamW [24] with default settings and set the initial learning rate set at 0.0001. More details in Supplementary Materials.

4.2 Denoising of Real Images

Denoising on Public Real Noisy Datasets Our method focuses on self-supervised real-world denoising. Tab. 1 compares the performance of various

Table 1: Quantitative PSNR (dB) / SSIM results on SIDD and DND. Here we exploit Restormer [39] as our denoiser and set k = 2. \mathbb{R}^3 denotes the random replacement refinement [17]. By default, we use P_5 for training and P_2 for inference.

Type of supervision	Training data	Method	SIDD SIDD Validation Benchmark		DND benchmark
Non-learning based		BM3D [8] WNNM [9]	31.75/0.7061 26.31/0.5240	$\frac{25.65/0.685}{25.78/0.809}$	34.51/0.8507 34.67/0.8646
Supervised	Paired noisy-clean	DnCNN [41] CBDNet [10] RIDNet [2] VDN [38] DeamNet [27] Restormer [39]	26.20/0.4414 30.83/0.7541 38.76/0.9132 39.29/0.9109 39.40/0.9169	23.66/0.583 33.28/0.868 37.87/0.943 39.26/0.955 39.35/0.955 40.02/0.960	32.43/0.7900 38.06/0.9421 39.25/0.9528 39.38/0.9518 39.63/0.9531 40.03/0.9560
Pseudo supervised	Unpaired noisy-clean Paired noisy-noisy	GCBD [6] C2N [13] R2R [23]	- 35.36/0.8901 35.04/0.8440	35.35/0.937 34.78/0.898	35.58/0.9217 37.28/0.9237 37.61/0.9368
Self supervised	Single noisy	$\begin{array}{c} \text{AP-BSN+}\mathcal{R}^3 \ [17] \\ \text{CVF-SID} \ [21] \\ \text{LG-BPN+}\mathcal{R}^3 \ [32] \\ \text{SCPGabN} \ [20] \\ \text{BNN-LAN} \ [18] \\ \textbf{AMSNet-B} \\ \textbf{AMSNet-P} \\ \textbf{AMSNet-B-E} \\ \textbf{AMSNet-P-E} \end{array}$	36.74/0.8501 34.17/0.8719 37.31/0.8860 36.53/0.8860 37.39/0.8830 36.60/0.8551 36.71/0.8519 36.73/0.8932 37.93/0.8948	36.91/0.931 34.71/0.917 37.28/0.936 36.53/0.925 37.41/0.934 36.60/0.917 36.66/0.918 37.65/0.939 37.87/0.941	38.09/0.9371 36.50/0.9233 38.43/0.9423 38.11/0.9393 38.18/0.9386 38.12/0.9377 38.24/0.9379 38.56/0.9402 38.70/0.9471



Fig. 7: The result of denoising noise images taken with Canon EOS M5 camera. The image is (a) Noisy (b) AP-BSN [17] (c) CVF-SID [21] (d) LG-BPN [32] (e) BNN-LAN [18] (f) SCPGabN [20] (g) AMSNet-P-E.

Table 2: Quantitative on PolyU with Restormer [39] as denoiser in AMSNet. \mathcal{R}^3 denotes random refinement enhancement strategy.

Method	$AP-BSN+\mathcal{R}^3$ [1	7] LG-BPN+ \mathcal{R}^3 [3	[20] SCPGabN [20]	BNN-LAN [18]	AMSNet-P	AMSNet-P-E
PSNR/SSIM	36.88/0.9496	36.25/0.9473	37.11/0.9561	37.13/0.9541	37.47/0.9580	37.92/0.9645



Fig. 8: Visual comparison of our method against other denoising methods on the DND benchmark dataset. The image is (a) *Noisy* (b) *AP-BSN* [17] (c) *CVF-SID* [21] (d) *LG-BPN* [32] (e) *BNN-LAN* [18] (f) *SCPGabN* [20] (g) *AMSNet-P-E*.

denoising method, on widely used SIDD and DND datasets. By using the enhancement strategies we introduced, our method **AMSNet-P-E** achieves the state-of-the-art (SOTA). The visualization of some denoised images are shown in the Fig. 6 and Fig. 8. More results can be found in the Supplementary Materials. For the restoration results of different self-supervised methods, CVF-SID [21] exhibits noticeable distortions, and SCPGabN [20] has an overall inferior visual quality. The restoration results of AP-BSN [17], BNN-LAN [18] and LGBPN [32] are all inferior to our method.

Tab. 2 compares our method with several self-supervised methods on PolyU validation and our method **AMSNet-P-E** achieves a best denoising performance. The more visualization results in Supplementary Materials.

Validation on Self-Captured Real Noisy Images For real-world captured images denoising, we use the trained models [17,18,20,21] for fair comparsions. Fig. 7 compares the denoising results of different self-supervised methods on real noisy images captured by camera. In comparison to other methods, our approach provides a better visual quality, resulting in more natural denoised images with fewer distortions. CVF-SID [21] and AP-BSN [17] exhibit noticeable distortions and color blocks, while BNN-LAN [18] and SCPGabN [20] have blurrier edges. More visualization results are in the Supplementary Materials.

4.3 Ablation Work

The ablation studies include identity mapping removal, denoiser selection, the effect of \mathcal{L}_t and the effect of mask proportions on denoising results.

Ablation study on identity mapping removal. Tab. 3 demonstrates that without restricting the receptive field, our method circumvents the limitations inherent in conventional BSNs optimization strategies and avoids the risk of noise identity mapping in Sec. 3.1.

We benchmark against AP-BSN [17], a representative BSN method for real-world denoising tasks and utilizing a denoiser with a limited receptive field after blind convolution, denoted as D_A . Substituting the dilated convolutions in D_A with standard convolutions yields a variant named D_{AS} which matches D_A in parameter count and computational complexity. When using D_A as the denoiser for AMSNet and APBSN with corresponding self-supervised optimization strategy, both methods show great self-supervised denoising effects. However, with

 D_{AS} as the denoiser, the AP-BSN framework succumbs to identity mapping, while our AMSNet maintains its denoising effectiveness. Compared with the BSN-type strategies, our approaches does not require strict constraints on the denoiser design and can avoid the occurrence of identity mapping.

Table 3: AP-BSN [17] undergoes an identity mapping from noise to noise, yet AMSNet retains its denoising capability. Each method employs random replacement refinement strategy.

Scheme/Denoiser	$\mathrm{AMSNet}(D_A)$	$\mathrm{AMSNet}(D_{AS})$	AP - $BSN(D_A)$	$AP ext{-BSN}(D_{AS})$
SIDD Validation	37.25/0.8871	37.11/0.8863	36.74/0.8501	20.91/0.2447
SIDD Benchmark	37.17/0.934	37.08/0.933	36.91/0.931	21.93/0.253

Ablation study on denoiser select. Sec. 3 proposes that our scheme can freedom denoiser choice. To demonstrate it, we selecte five denoising methods as denoisers within our AMSNet and train these denoisers on the SIDD Medium dataset. Subsequently, we validate their denoising performance on the SIDD validation and benchmark. Denoising results are shown in the Tab. 4. Our approaches allows the freedom to choose denoisers from different methods.

Table 4: Performance of different denoisers within AMSNet.

Denoiser	Restormer [39]	DeamNet [27]	DnCNN [41]	NAFNet [7]	UNet [29]
SIDD Validation	37.93/0.8948	37.80/0.8923	36.93/0.8864	37.10/0.8814	36.94/0.8854
SIDD Benchmark	37.87/0.941	37.71/0.937	36.85/0.930	37.08/0.934	36.88/0.931

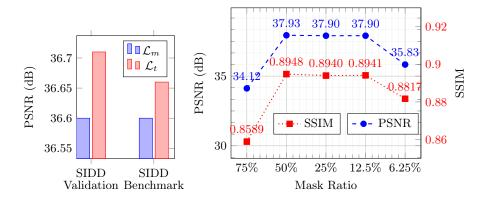


Fig. 9: Denoising results with different losses with Restormer as denoiser.

Fig. 10: Denoising results on the SIDD validation dataset with various mask ratios for each denoising branches.

Ablation study on loss function. Sec. 4.3 presents the effects of using \mathcal{L}_m and \mathcal{L}_t loss functions. With the introduction of \mathcal{L}_t during the fine-tuning

phase, the denoise performance has been improved about 0.1dB, which proves that introducing \mathcal{L}_t loss can positively improve the reconstruction quality.

Ablation study on different mask ratio. We investigate the effect of different mask ratios on each denoising branch, as illustrated in Fig. 10. All models are trained and validated under same mask ratios. When the mask proportion in each branch is approximately 50%, we achieve the best denoising noise performance. This is also the rationale for set the number of denoising branches k to 2. See the Supplementary Materials for more details.

Ablation study on λ **.** We investigate the effect of λ , the weight coefficient of priori smoothing loss. As illustrated in Fig. 11, 0.1 is a good choice for high performance.

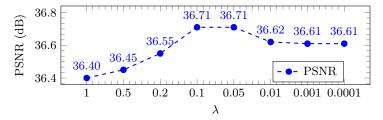


Fig. 11: Denoising results on the SIDD validation dataset with different λ .

5 Conclusion

In this paper, we first analyze the reasons behind the limited performance of Blind Spot Network (BSN) when applied to self-supervised denoising. Inspired by Masked Autoencoders (MAE), we propose a mask-based self-supervised strategy to overcome the structural limitations inherent in BSN-type methods. We introduce the aymmetric mask schemes, which employs different operations during training and inference, to achieve expedited optimization and denoising for the entire noisy image. Through further analysis, we propose efficient strategies to enhance the final denoising performance. With our approach, the limitations of denoiser have been removed. According to introduce advanced denoisers, our AMSNet achieves state-of-the-art denoising results. We believe our approach can offer valuable insights for various self-supervised real-world denoising techniques. Acknowledgements. This work was supported by the National Natural Science

Foundation of China under Grant 62171304, the Natural Science Foundation of Sichuan Province under Grant 2024NSFSC1423, and the Cooperation Science and Technology Project of Sichuan University and Dazhou City under Grant 2022CDDZ-09.

References

1. Abdelhamed, A., Lin, S., Brown, M.S.: A high-quality denoising dataset for smart-phone cameras. In: Proceedings of the IEEE/CVF Conference on Computer Vision

- and Pattern Recognition (CVPR) (June 2018)
- Anwar, S., Barnes, N.: Real image denoising with feature attention. In: Proceedings of the IEEE/CVF International Conference on Computer Vision (ICCV) (October 2019)
- 3. Batson, J., Royer, L.: Noise2self: Blind denoising by self-supervision. In: International Conference on Machine Learning (ICML) (2019)
- Brummer, B., De Vleeschouwer, C.: Natural image noise dataset. In: Proceedings of the IEEE/CVF Conference on Computer Vision and Pattern Recognition (CVPR) Workshops (2019)
- 5. Buades, A., Coll, B., Morel, J.M.: A non-local algorithm for image denoising. In: Proceedings of the IEEE/CVF Conference on Computer Vision and Pattern Recognition (CVPR) (2005)
- Chen, J., Chen, J., Chao, H., Yang, M.: Image blind denoising with generative adversarial network based noise modeling. In: Proceedings of the IEEE Conference on Computer Vision and Pattern Recognition (CVPR) (June 2018)
- Chu, X., Chen, L., Yu, W.: Nafssr: Stereo image super-resolution using nafnet. In: Proceedings of the IEEE/CVF Conference on Computer Vision and Pattern Recognition (CVPR) Workshops. pp. 1239–1248 (June 2022)
- 8. Dabov, K., Foi, A., Katkovnik, V., Egiazarian, K.: Image denoising by sparse 3-d transform-domain collaborative filtering. IEEE Transactions on Image Processing 16(8), 2080–2095 (2007)
- Gu, S., Zhang, L., Zuo, W., Feng, X.: Weighted nuclear norm minimization with application to image denoising. In: Proceedings of the IEEE Conference on Computer Vision and Pattern Recognition (CVPR) (June 2014)
- 10. Guo, S., Yan, Z., Zhang, K., Zuo, W., Zhang, L.: Toward convolutional blind denoising of real photographs. In: Proceedings of the IEEE/CVF Conference on Computer Vision and Pattern Recognition (CVPR) (June 2019)
- He, K., Chen, X., Xie, S., Li, Y., Dollár, P., Girshick, R.: Masked autoencoders are scalable vision learners. In: Proceedings of the IEEE/CVF Conference on Computer Vision and Pattern Recognition (CVPR). pp. 16000–16009 (June 2022)
- 12. Huang, T., Li, S., Jia, X., Lu, H., Liu, J.: Neighbor2neighbor: Self-supervised denoising from single noisy images. In: Proceedings of the IEEE/CVF Conference on Computer Vision and Pattern Recognition (CVPR). pp. 14781–14790 (June 2021)
- 13. Jang, G., Lee, W., Son, S., Lee, K.M.: C2n: Practical generative noise modeling for real-world denoising. In: Proceedings of the IEEE/CVF International Conference on Computer Vision (ICCV). pp. 2350–2359 (October 2021)
- 14. Kim, Y., Soh, J.W., Park, G.Y., Cho, N.I.: Transfer learning from synthetic to realnoise denoising with adaptive instance normalization. In: IEEE/CVF Conference on Computer Vision and Pattern Recognition (CVPR) (June 2020)
- 15. Krull, A., Buchholz, T.O., Jug, F.: Noise2void-learning denoising from single noisy images. In: Proceedings of the IEEE/CVF Conference on Computer Vision and Pattern Recognition (CVPR). pp. 2129–2137 (July 2019)
- Laine, S., Karras, T., Lehtinen, J., Aila, T.: High-quality self-supervised deep image denoising. Advances in Neural Information Processing Systems 32 (2019)
- 17. Lee, W., Son, S., Lee, K.M.: Ap-bsn: Self-supervised denoising for real-world images via asymmetric pd and blind-spot network. In: Proceedings of the IEEE/CVF Conference on Computer Vision and Pattern Recognition (CVPR). pp. 17725–17734 (June 2022)
- 18. Li, J., Zhang, Z., Liu, X., Feng, C., Wang, X., Lei, L., Zuo, W.: Spatially adaptive self-supervised learning for real-world image denoising. In: Proceedings of the

- IEEE/CVF Conference on Computer Vision and Pattern Recognition (CVPR). pp. 9914–9924 (June 2023)
- 19. Liang, J., Cao, J., Sun, G., Zhang, K., Van Gool, L., Timofte, R.: Swinir: Image restoration using swin transformer. In: Proceedings of the IEEE/CVF International Conference on Computer Vision (ICCV) Workshops. pp. 1833–1844 (October 2021)
- Lin, X., Ren, C., Liu, X., Huang, J., Lei, Y.: Unsupervised image denoising in real-world scenarios via self-collaboration parallel generative adversarial branches. In: Proceedings of the IEEE/CVF International Conference on Computer Vision (ICCV). pp. 12642–12652 (October 2023)
- Neshatavar, R., Yavartanoo, M., Son, S., Lee, K.M.: Cvf-sid: Cyclic multi-variate function for self-supervised image denoising by disentangling noise from image. In: Proceedings of the IEEE/CVF Conference on Computer Vision and Pattern Recognition (CVPR). pp. 17583–17591 (June 2022)
- 22. Pan, Y., Liu, X., Liao, X., Cao, Y., Ren, C.: Random sub-samples generation for self-supervised real image denoising. In: Proceedings of the IEEE/CVF International Conference on Computer Vision (ICCV). pp. 12150–12159 (October 2023)
- Pang, T., Zheng, H., Quan, Y., Ji, H.: Recorrupted-to-recorrupted: Unsupervised deep learning for image denoising. In: Proceedings of the IEEE/CVF Conference on Computer Vision and Pattern Recognition (CVPR). pp. 2043–2052 (June 2021)
- Paszke, A., Gross, S., Chintala, S., Chanan, G., Yang, E., DeVito, Z., Lin, Z., Desmaison, A., Antiga, L., Lerer, A.: Automatic differentiation in pytorch (2017)
- Plotz, T., Roth, S.: Benchmarking denoising algorithms with real photographs. In: Proceedings of the IEEE Conference on Computer Vision and Pattern Recognition (CVPR) (July 2017)
- Quan, Y., Chen, M., Pang, T., Ji, H.: Self2self with dropout: Learning self-supervised denoising from single image. In: Proceedings of the IEEE/CVF conference on computer vision and pattern recognition. pp. 1890–1898 (2020)
- 27. Ren, C., He, X., Wang, C., Zhao, Z.: Adaptive consistency prior based deep network for image denoising. In: Proceedings of the IEEE/CVF Conference on Computer Vision and Pattern Recognition (CVPR). pp. 8596–8606 (June 2021)
- 28. Ren, C., Pan, Y., Huang, J.: Enhanced latent space blind model for real image denoising via alternative optimization. Advances in Neural Information Processing Systems 35, 38386–38399 (2022)
- Ronneberger, O., Fischer, P., Brox, T.: U-net: Convolutional networks for biomedical image segmentation. In: Medical Image Computing and Computer-Assisted Intervention-MICCAI 2015: 18th International Conference, Munich, Germany, October 5-9, 2015, Proceedings, Part III 18. pp. 234-241. Springer (2015)
- 30. Wang, Z., Liu, J., Li, G., Han, H.: Blind2unblind: Self-supervised image denoising with visible blind spots. In: Proceedings of the IEEE/CVF Conference on Computer Vision and Pattern Recognition (CVPR), pp. 2027–2036 (June 2022)
- 31. Wang, Z., Cun, X., Bao, J., Zhou, W., Liu, J., Li, H.: Uformer: A general u-shaped transformer for image restoration. In: Proceedings of the IEEE/CVF Conference on Computer Vision and Pattern Recognition (CVPR). pp. 17683–17693 (June 2022)
- 32. Wang, Z., Fu, Y., Liu, J., Zhang, Y.: Lg-bpn: Local and global blind-patch network for self-supervised real-world denoising. In: Proceedings of the IEEE/CVF Conference on Computer Vision and Pattern Recognition (CVPR). pp. 18156–18165 (June 2023)
- 33. Wu, X., Liu, M., Cao, Y., Ren, D., Zuo, W.: Unpaired learning of deep image denoising. In: European conference on computer vision (ECCV). pp. 352–368. Springer (2020)

- Xie, Y., Wang, Z., Ji, S.: Noise2Same: Optimizing a self-supervised bound for image denoising. In: Advances in Neural Information Processing Systems. vol. 33, pp. 20320–20330 (2020)
- 35. Xin, L., Jingtong, Y., Sixian, D., Chao, R., Lu, Q., Ming-Hsuan, Y.: Unlocking low-light-rainy image restoration by pairwise degradation feature vector guidance (2023)
- 36. Xu, J., Li, H., Liang, Z., Zhang, D., Zhang, L.: Real-world noisy image denoising: A new benchmark. arXiv preprint arXiv:1804.02603 (2018)
- 37. Yu, S., Park, B., Jeong, J.: Deep iterative down-up cnn for image denoising. In: Proceedings of the IEEE/CVF Conference on Computer Vision and Pattern Recognition (CVPR) Workshops (2019)
- 38. Yue, Z., Yong, H., Zhao, Q., Meng, D., Zhang, L.: Variational denoising network: Toward blind noise modeling and removal. Advances in neural information processing systems **32** (2019)
- Zamir, S.W., Arora, A., Khan, S., Hayat, M., Khan, F.S., Yang, M.H.: Restormer: Efficient transformer for high-resolution image restoration. In: Proceedings of the IEEE/CVF Conference on Computer Vision and Pattern Recognition (CVPR). pp. 5728–5739 (June 2022)
- 40. Zeng, Y., Zhang, P., Zhang, J., Lin, Z., Lu, H.: Towards high-resolution salient object detection. In: Proceedings of the IEEE/CVF International Conference on Computer Vision (ICCV) (October 2019)
- Zhang, K., Zuo, W., Chen, Y., Meng, D., Zhang, L.: Beyond a gaussian denoiser: Residual learning of deep cnn for image denoising. IEEE Transactions on Image Processing 26(7), 3142–3155 (2017)
- 42. Zhang, K., Zuo, W., Zhang, L.: Ffdnet: Toward a fast and flexible solution for cnn-based image denoising. IEEE Transactions on Image Processing 27(9), 4608–4622 (2018)
- Zhou, Y., Jiao, J., Huang, H., Wang, Y., Wang, J., Shi, H., Huang, T.: When awgn-based denoiser meets real noises. In: Proceedings of the AAAI Conference on Artificial Intelligence. vol. 34, pp. 13074–13081 (2020)