CUBIC EQUATIONS WITH 2 ROOTS IN THE INTERVAL [-1,1]

HELMUT RUHLAND

ABSTRACT. The conditions for cubic equations, to have 3 real roots and 2 of the roots lie in the closed interval [-1,1] are given. These conditions are visualized. This question arises in physics in e.g. the theory of tops.

1. INTRODUCTION

Cubic polynomials are ubiquitous in physics. I cite here just some examples from the introduction in [1]: "... The applications of cubic and quartic equations in all branches of science are vast. ... There are well over 200 real gas equations, many of which are also cubic. The elastic waves propagating on the surface of solids, the so-called Rayleigh waves ... The Hodgkin-Huxley model in mathematical neuroscience encounters a quartic ... In general relativity, through the d'Inverno and Russel-Clark algorithms, the Petrov classification of the Weyl conformal curvature ... "

The question, if a cubic polynomial has only real roots, can be decided using the discriminant condition. This question can be extended to the question: When has a cubic polynomial 0...3 roots in a given open or closed interval?

This question arises e.g. in physics in the theory of tops, i.e. rigid bodies that move under the influence of gravity around a fixed point with 3 degrees of freedom (the 3 Euler angles). Here in the case of nutation the upper and lower limits for $\cos(\vartheta)$ are given by 2 real roots of a cubic in the closed interval [-1, 1]. The 3^{rd} real root lies outside this interval, see appendix A.

Description of the problem treated in this article:

Determine the conditions under which exactly 2 roots of a monic cubic polynomial $x^3 + ax^2 + bx + c$ lie in the closed interval [-1, 1].

Date: July 16, 2024.

²⁰²⁰ Mathematics Subject Classification. Primary 12D10; Secondary 26C10.

Key words and phrases. cubic equation, quartic equation, real-rooted polynomials, interval.

2. The conditions for a cubic polynomial with 2 roots in [-1,1]

Let $P = x^3 + ax^2 + bx + c$ be a monic cubic polynomial. The discriminant is defined as:

$$D_3 = -27c^2 + (18ab - 4a^3)c + a^2b^2 - 4b^3$$
(2.1)

Assume the condition $D_3 \ge 0$ to get 3 real roots is fulfilled.

Calculate these 5 quantities:

A = a + b + c + 1 B = a - b + c - 1 $A_T = 4(c + 1)$ $B_T = 4(c - 1)$ E = (a - c)c - b + 1

Distinguish 3 cases depending on c:

1. c < 0

Replace $a \to -a$, $c \to -c$, this is the map $M : x \to -x$. Now c > 0 and we get one of the following cases.

2. $0 \leq c \leq 1$

$$(A < 0 \quad and \quad B \le 0) \quad or \quad (A \ge 0 \quad and \quad B > 0) \quad or (A > A_T \quad and \quad B = 0) \quad or \quad (A = 0 \quad and \quad B < B_T)$$

3. c > 1

$$\left(\begin{array}{ccc} A\leq 0 & and & B\leq 0 \end{array}\right) \quad or \quad \left(\begin{array}{ccc} A\geq 0 & and & B\geq 0 \\ \end{array} and \quad E\geq 0 \end{array}\right)$$

3. The discriminant surface $D_3 = 0$

3.1. The 2 components of the discriminant surface. In the a - b plane the discriminant surface consists of a parabola for c = 0, it consists of 2 components for $c \neq 0$:

For c > 0 a smooth component at the left of P_b and below of P_a , the 2 parabolas in the following figure 1. The parabolas intersect at (0,0) and have perpendicular axes. The second component, smooth with the exception of a cusp is located inside the 2 parabolas. All cusps lie on the parabola P_C :

$$a_C = 3c^{1/3}$$
 $b_C = 3c^{2/3}$ $P_C: a^2 - 3b$ (3.1)

The 2 parabolas are defined by:

$$P_a = b^2 - 4ac \qquad P_b = a^2 - 4b \tag{3.2}$$

The 2 components approach in the limit $a, b \to +\infty$ to the parabolas. To see this e.g. for P_b replace b in the equation for D_3 by $a^2/4$. The two terms with a^6 cancel. The remaining terms are of size $O(a^4)$. So for $b \to +\infty$ the components 1 and 2 of D_3 approach to the parabola P_b . Component 1 from outside, component 2 from inside. For P_a replace a in the equation for D_3 by $b^2/(4c)$... CUBIC EQUATIONS WITH 2 ROOTS IN AN INTERVAL

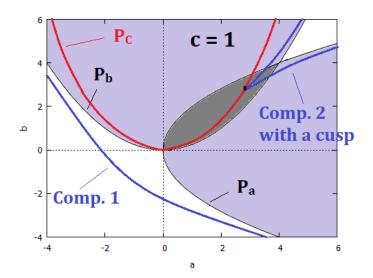


FIGURE 1. c = 1, the 2 components of $D_3 = 0$, the 2 parabola P_a, P_b The cusp is located in the dark grey shaded lens. The cusps for all c lie on the red parabola P_c .

The parabola $P_C: a^2 - 3b$ also shows up in the discriminant of the differentiated cubic $D_2 = 4(a^2 - 3b) = -12b^*$ with b^* the second coefficient in the depressed cubic $x^3 + b^*x + c^*$. For 3 real roots besides $D_3 \ge 0$ this D_2 has to be > 0. Figure 1 visualizes that $D_3 \ge 0$ already implies $D_2 > 0$.

3.2. The intersection of the planes A and B with the discriminant surface . Define the following 2 planes:

$$A = a + b + c + 1 \qquad B = a - b + c - 1 \tag{3.3}$$

The planes A = 0 and B = 0 represent polynomials with a root +1 or -1

$$A_T = 4(c+1)$$
 $B_T = 4(c-1)$ $A_{I1/2} = 2(c+1\pm 2\sqrt{c})$ (3.4)

For $c \geq 0$:

The discriminant D_3 intersects with the plane B = 0 in 2 lines $A = A_{I1/2}$ (the subscript I means intersect) and D_3 is tangent to B at the line $A = A_T$ (the subscript T means tangent or touch). D_3 is tangent to the plane A = 0 at the line $B = B_T$ and doesn't intersect A (the two $B_{I1/2}$ are not real).

The intersection of the 2 planes A = 0 and B = 0 in a line represent the polynomials (x-1)(x+1)(x-c).

A = 0 and $B = B_T$ represent the polynomials $(x - 1)^2(x + c)$, double roots because it's an intersection (tangent) with D_3 . B = 0 and $A = A_T$ represent the polynomials $(x + 1)^2(x + c)$.

B = 0 and $A = A_C$ represent the polynomials $(x + 1)(x - \sqrt{c})^2$, double roots because it's an intersection (though not tangent) with D_3 .

E is a ruled surface, for fixed *c* a line. The lines $(A = 0, B = B_T)$ and $(B = 0, A = A_T)$ lie in this surface *E*. Used in the condition 4.2, figure 7 and 8 for the case c > 1 to distinguish a different number of roots in the same quadrant:

$$E = (a - c)c - b + 1 \tag{3.5}$$

The line A_T, B_T is defined by $A/A_T + B/B_T - 1 = 0$. It follows $E = (AB_T + BA_T - A_T B_T)/8$.

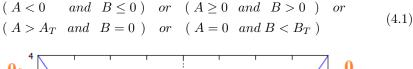
4. The cubic polynomials with 2 roots in the interval

Colours in the following figures:

the discriminant in blue (for c = 0 a parabola and a double line b = 0) numbers in red show the number of roots in the interval light green shaded open regions inside the 2 quadrants built by the lines A and B dark green open lines, the corresponding polynomial has 2 roots in the interval dark green bullet, end point of a closed line with 2 roots in the interval

4.1. The case c < 0. Replace $a \to -a$, $c \to -c$, this is the map $M : x \to -x$. Now c > 0 and we get one of the following cases.

4.2. The case c = 0. Looking at the following figure 2, we get this condition:



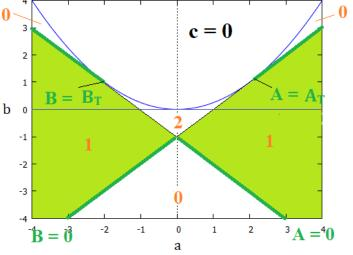
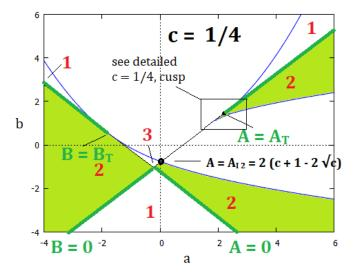


FIGURE 2. c = 0, i.e. a root 0 and roots of the quadratic polynomial $x^2 + ax + b$, in red the number of roots of the quadratic in the interval [-1, 1], the green lines represent polynomials with 1 root in the interval the blue curve is the parabola for the discriminant $D_2 = 0$.



4.3. The case 0 < c < 1. The condition is the same 4.1 as for the previous case.

FIGURE 3. c = 1/4, roots of the cubic polynomial $x^3 + ax^2 + bx + c$, in red the number of roots in the interval [-1, 1]. The point $A = A_{I2}$ is the intersection of the line B with the discriminant D_3 .

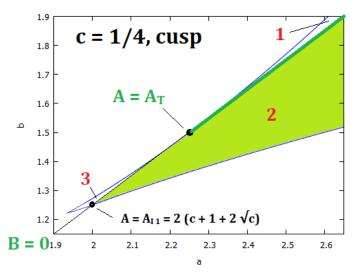
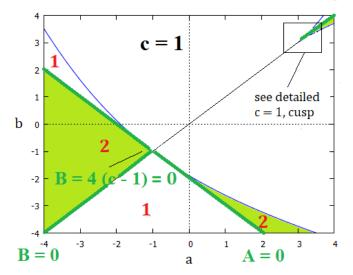


FIGURE 4. c = 1/4, the cusp, roots of the cubic polynomial $x^3 + ax^2 + bx + c$, in red the number of roots in the interval [-1, 1]. The point $A = A_{I1}$ is the intersection of the line B with the discriminant D_3 .



4.4. The case c = 1. The condition is the same 4.1 as for the two previous cases.

FIGURE 5. c = 1, roots of the cubic polynomial $x^3 + ax^2 + bx + c$, in red the number of roots in the interval [-1, 1].

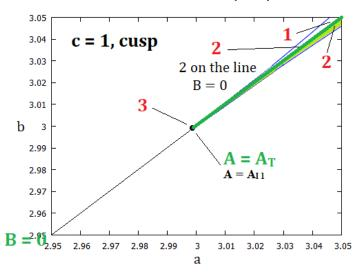


FIGURE 6. c = 1, the cusp, roots of the cubic polynomial $x^3 + ax^2 + bx + c$, in red the number of roots in the interval [-1, 1].

4.5. The case c > 1. Now we get a new condition:

$$(A \leq 0 \text{ and } B \leq 0) \text{ or } (A \geq 0 \text{ and } B \geq 0 \text{ and } E \geq 0)$$
 (4.2)

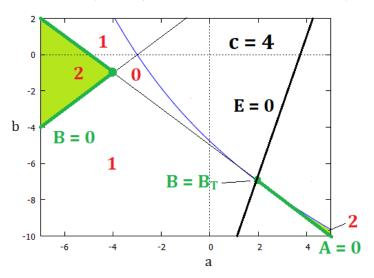


FIGURE 7. c = 4, roots of the cubic polynomial $x^3 + ax^2 + bx + c$, in red the number of roots in the interval [-1, 1]. The black line E allows to distinguish the 2 cases: 0 roots in the interval left of the line and the desired 2 roots in the interval right of the line. The line continues upwards to following figure with the cusp and passes there through the point $A = A_T$.

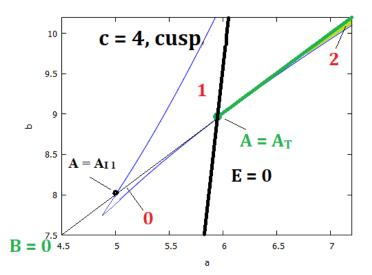


FIGURE 8. c = 4, the cusp, roots of the cubic polynomial $x^3 + ax^2 + bx + c$, in red the number of roots in the interval [-1, 1]. The black line *E* allows to distinguish the 2 cases: 0 roots in the interval left of the line and the desired 2 roots in the interval right of the line.

5. Cubic polynomials with 0, 1 or 3 roots in the interval

To treat these remaining cases, the 5 quantities A, B, A_T, B_T, E defined in section 3.2 are sufficient. The reader can find the conditions just looking at the figures and using other quadrants in the conditions. The line E is used in figure 7 in the right quadrant to distinguish between 0 and 2 roots in the interval. The same line E can also be used in figure 3 in the upper quadrant to distinguish between 1 and 3 roots.

6. Cubic polynomials with a pair of complex conjugated roots and 0 or 1 roots in the interval

These cases are simpler than the previous cases. Now the discriminant condition is $D_3 < 0$. Only the 2 quantities A, B defined in section 3.2 are sufficient for the conditions. The case with different numbers of roots in a quadrant does not occur.

The previous figures contain enough information, to treat these cases too. Start from one of the 6 regions with red numbers, 5 of them in the following figure. For the 6th region with a red 3, see the detailed figure 4 with the cusp. Move towards the blue curve with $D_3 = 0$. For polynomials on this curve we get a real double root. Proceeding now into the region $D_3 < 0$ this real double root changes into a pair of complex conjugated roots. When n is the number of roots in the interval in the starting region we get $n' = n \mod 2$ roots in $D_3 < 0$.

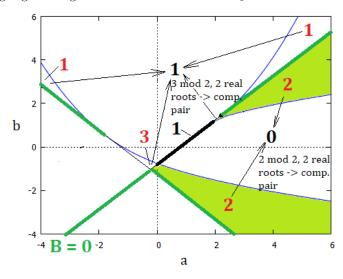


FIGURE 9. The here relevant parts of figure 3 for c = 1/4. The black interval on the line B = 0 belongs to a polynomial with the root -1 in [-1, 1] and 2 complex conjugated roots. The 4^{th} arrow pointing to the black 1 in the upper quadrant starts in the detailed figure with the cusp.

The other cases for c and the final result with the conditions are left for the reader.

7. Numerical and plausibility checks

The results in section 2 were checked numerically with thousands of cubic polynomials. Rationals instead of floats for the coefficients were used. So it was possible, that the test also covered polynomials on the dark green lines, belonging to the equalities $\geq, \leq, =$ in the conditions. The test was also designed to cover the cases with double roots $D_3 = 0$ and with c = 1.

A plausibility check for the conditions:

The following 2 maps generate a Kleinian 4-Group for $c \neq 0$. The map $M : x \rightarrow -x$ leaves 2 roots in [-1, 1] in this interval The map $N : x \rightarrow 1/x$ maps a root in [-1, 1] out of this interval, the other roots from outside into the interval. So N maps the problem "2 real roots in a closed interval" into the problem "1 root in an open interval".

The corresponding 2 maps in the coefficient space are:

$$M: a \to -a, b \to b, c \to -c \qquad N: a \to b/c, b \to a/c, c \to 1/c \tag{7.1}$$

Show how these maps N, M act on the 5 quantities A, B, A_T, B_T, E , the discriminant D_3 , and on the conditions 4.1, 4.2. Show how the maps change a condition from true to false.

Appendices

APPENDIX A. AN EXAMPLE FROM PHYSICS: THE LAGRANGE TOP

See [2], chapter 3.6 "The Heavy Symmetric Top" (3.66) (3.72) and (3.73) with the cubic polynomial.

$$a = \frac{I_3 \,\omega_3}{I_1} \quad b = \frac{p_{\Phi}}{I_1} \quad \alpha = \frac{2 \, E'}{I_1} \quad \beta = \frac{2 \, M \, g \, l}{I_1}$$
(A.1)

$$(1 - u2) (\alpha - \beta u) - (b - a u)2 = 0$$
(A.2)

In the case of nutation the upper and lower limits for $\cos(\vartheta)$ are given by 2 real roots of the cubic above in the closed interval [-1, 1]. The 3^{rd} real root lies outside this interval. With the conditions from section 2 we get the following results. There should be no confusion with the a, b in A.1 and the coefficients of the monic cubic depending on the context.

$$A = -(a-b)^2/\beta \quad B = -(a+b)^2/\beta \quad A_T = -4(b^2 - \alpha - \beta)/\beta \quad B_T = -4(b^2 - \alpha + \beta)/\beta$$
(A.3)

When $b \neq \pm a$ the A, B in A.3 are $A, B \neq 0$ and have the same sign. So the polynomial is located in the interior of the left or right quadrants (in the light green shaded region not on the dark green lines on the boundary in the figures 2 and ff.). The coefficient c of the monic cubic is $c = (b^2 - \alpha)/\beta$.

Let the discriminant condition $D_3 \ge 0$ be fulfilled.

Case 1: if $b \neq \pm a$ and $-1 \le c \le +1$ then 2 roots in [-1, 1].

There are 2 remaining cases:

- $b \neq \pm a$, |c| > 1, polynomials in the interior of the quadrants, the line E is needed in a subcase
- $b = \pm a$, polynomials on the boundary of the quadrants with a root ± 1 , the intersection points A_T, B_T are needed

They are left for the reader as exercise.

References

- 1. E. M. Prodanov, On the cubic equation with its Siebeck-Marden-Northshield triangle and the quartic equation with its tetrahedron. Journal of Computational Science 73 (2023) DOI: 10.1016/j.jocs.2023.102123
- 2. L. N. Hand and J. D. Finch, Analytical Mechanics. Cambridge University Press, 1998 Chapter 3. The Motion of Rigid Bodies

SANTA FÉ, LA HABANA, CUBA Email address: helmut.ruhland50@web.de

10