# **IMAGINATION POLICY: Using Generative Point Cloud Models for Learning Manipulation Policies**

Haojie Huang<sup>1</sup>, Karl Schmeckpeper<sup>†2</sup>, Dian Wang<sup>†1</sup>, Ondrej Biza<sup>†1,2</sup>, Yaoyao Qian<sup>‡1</sup>, Haotian Liu<sup>‡3</sup>, Mingxi Jia<sup>‡4</sup>, Robert Platt<sup>1,2</sup>, Robin Walters<sup>1</sup>

†, ‡ Equal Contribution, <sup>1</sup>Northeastern University, Boston, MA 02115, USA

<sup>2</sup>Boston Dynamics AI Institute, <sup>3</sup>Worcester Polytechnic Institute, <sup>4</sup>Brown University {huang.haoj; r.platt; r.walters}@northeastern.edu

**Abstract:** Humans can imagine goal states during planning and perform actions to match those goals. In this work, we propose IMAGINATION POLICY, a novel multi-task key-frame policy network for solving high-precision pick and place tasks. Instead of learning actions directly, IMAGINATION POLICY generates point clouds to imagine desired states which are then translated to actions using rigid action estimation. This transforms action inference into a local generative task. We leverage pick and place symmetries underlying the tasks in the generation process and achieve extremely high sample efficiency and generalizability to unseen configurations. Finally, we demonstrate state-of-the-art performance across various tasks on the RLbench benchmark compared with several strong baselines.

Keywords: Manipulation policy learning, Generative model, Geometric learning

## 1 Introduction

Humans can look at a scene and imagine how it would look with the objects in it rearranged. For example, given a flower and a bottle on the table, we can imagine the flower placed in the bottle. Using this mental picture, we can then manipulate the objects to match the imagined scene. However, most robotic policy learning algorithms [1, 2, 3, 4, 5, 6] directly map observations to actions, which does not highlight the importance of local geometric information. This limits transferability between tasks and different robots, requiring more demonstrations and hindering generalization to novel objects and scenes.

Inspired by how humans solve tasks, we propose IMAGINATION POLICY which takes two point clouds as input and generates a new point cloud combining the inputs into a desirable configuration using a conditional point flow model, as shown in Figure 1. Given the generated point cloud, we use point cloud registration methods to match the observed input point clouds with the "imagined" scene. This gives rigid transformations which can be used to command a robot arm to manipulate the objects. IMAGINATION POLICY consists of two generative processes, each of which uses the above method. As shown in Figure 1a, the *pick generator* generates the points of the objects rearranged together as shown in Figure 1b. Note that although the full method produces rigid transformations, the generative point cloud model is not constrained to produce rigid transforms of the input point clouds; it is only trained to do so. Compared to directly generating actions, this adds many degrees of freedom to the generative process which aids optimization and sensitivity to geometric interactions.

Learning a single robot policy to solve various manipulation tasks is a fundamental goal of robot learning. However, it is a challenge to learn from multimodal robot data across different tasks. Recently, transformer-based manipulation policies [1, 2, 3] have shown impressive multi-task capabilities. In the meantime, diffusion-based policies [7, 4, 3, 8] have demonstrated compelling results

Project website: https://haojhuang.github.io/imagine\_page



Figure 1. Illustration of pick generation and place generation. The pick generator generates the points of the object to be picked conditioned on the gripper point cloud. The place generator generates two new objects repositioned together. The generated points are colored in orange.

in processing multimodal robot data. However, most of these methods require hundreds of expert demonstrations and fail on tasks requiring high precision. For example, methods like PerAct [1], RVT [2] and Diffuser Actor [3] struggle to solve RLBench tasks [9] like *Plug-Charger* or *Insert-Knife*. Instead, IMAGINATION POLICY amortizes the action prediction by estimating the drift force of each point and can be used to solve high-precision tasks with few demonstrations.

The geometric nature of our method also allows us to incorporate task symmetries as constraints, further improving learning efficiency. Pick-place tasks are symmetric with respect to the group of 3D rotations SO(3). The outcome of a grasp attempt is invariant to rotations and translations which move both the grasped object and the gripper by the same amount. Place interactions have similar symmetries involving separate motions of the picked object and the placed object. Consider a task involving placing an object in a slot. Independent rotations of the object ( $g_1$ ) and the slot ( $g_2$ ) result in a change ( $a' = g_2 a g_1^{-1}$ ) in the requisite action needed to perform the insertion. This is referred to as *bi-equivariance*. Previous works [10, 11, 12, 13] have explored bi-equivariant symmetries in manipulation policy learning and achieved dramatic improvements in sample efficiency. However, these are limited to single-task pick-and-place settings. As a result, they cannot be directly applied to *Plug-Charger* and *Insert-Knife* tasks without a predefined preplace action. In contrast, IMAGINATION POLICY achieves bi-equivariance in a multi-task setting with *key-frame* control. As shown in Figure 1a, rotations of the flower will result in the same pick pose. Similarly, seperate rotations of the flower and the mug in Figure 1b will not change the generated point cloud.

Our contributions are as follows: 1) We propose using generative point cloud models and rigid action estimation for learning key-frame manipulation policies; 2). We propose IMAGINATION POLICY, a multi-task manipulation policy network, which includes a pick generation module and a place generation module and realizes bi-equivariance in the key-frame setting; 3). We demonstrate state-of-the-art performance on various experiments against several strong baselines.

## 2 Related Work

**Point Cloud Generation.** Previous works have explored point cloud generation using VAEs [14, 15] and GANs [16, 17]. Recently, score-based denoising models and normalizing flows [18, 19, 20, 21, 22, 23] have demonstrated the power and flexibility to generate high-quality point clouds. For example, Zhou et al. [20] proposed a probabilistic diffusion approach for unconditional point cloud generation. [21, 22] formulated conditional point cloud diffusion. PSF [24] achieved fast point cloud generation with rectified flow [23]. Ours, however, generates pick and place point clouds conditioned on the observation that can be used to estimate a rigid action to command the robot arm.

**Point Clouds in 3D Pick-and-place Manipulation.** Point clouds provide a flexible, geometric representation to encode object shapes and poses. In terms of pick-and-place manipulation, Simeonov et al. [25] used SE(3)-invariant point features to encode descriptor fields enabling sample efficient policy learning. Simeonov et al. [4] extended Diffusion Policy [7] to work with point cloud observations and to learn multimodal actions. Pan et al. [26] propose TAX-POSE which is closely related to our method. Pan et al. [26] used two segmented point clouds as input and directly output a new point cloud using a weighted summary of target points together with residual predictions. Concur-

rently, Eisner et al. [27] adopted TAX-POSE [26] with relative distance inferred by a kernel method. However, they were designed to output the new point cloud in one step directly without any penalty on the generated results. Ours, instead, uses generative models to predict the movement of each point iteratively with a velocity model. Moreover, they are limited to single-task training, only work in one-step pick-and-place settings, and thus cannot be applied to complex tasks without predefined prior actions. Recently, Shridhar et al. [1], Goyal et al. [2], and Ke et al. [3] showed impressive multi-task capabilities with transformer-based architectures. However, these methods require hundreds of expert demonstrations and cannot successfully learn high-precision tasks. In contrast, our method leverages bi-equivariant symmetry and amortizes the action prediction across multiple tasks. As a result, it can solve high-precision tasks with few demonstrations.

**Symmetry in Robot Learning.** Robotic tasks defined in 3D Euclidean space are invariant to translations, rotations, and reflections which redefine the coordinate frame but do not otherwise alter the task. Recent advancements in equivariant modeling [28, 29, 30, 31] provide a convenient tool to encode symmetries in robotics. Zhu et al. [32] and Huang et al. [33] utilized equivariant models to enforce pick symmetries for grasp learning. Other works [25, 10, 34, 11, 12, 13] leverage symmetries in pick and place and achieve high sample efficiency. However, they are limited to single-task pick-and-place equivariance. As a result, they cannot be directly applied to the *Plug-Charger* and *Insert-Knife* tasks without a pre-place action. Our proposed method, however, can achieve bi-equivariance in the *key-frame* and multi-task setting. In addition, we realize the equivariant action inference using an invariant point cloud generating process, which is different from previous methods.

## 3 Method

**Problem Statement.** Consider a dataset  $\mathcal{D}$  with samples of the form  $(P_a, P_b, T_a, T_b, P_{ab}, \ell)$ where  $P_a \in \mathbb{R}^{n \times 3}$  and  $P_b \in \mathbb{R}^{m \times 3}$  are point clouds that represent two segmented objects,  $P_{ab} \in \mathbb{R}^{(n+m) \times 3}$  represents the two objects at the desired configuration described by the language instruction  $\ell$ , and  $T_a \in \mathbb{R}^{4 \times 4}$  and  $T_b \in \mathbb{R}^{4 \times 4}$  are two rigid transformations in SE(3) represented in homogeneous coordinates that transform  $P_a$  and  $P_b$  into the desired configuration, i.e.,  $P_{ab} = T_a \cdot P_a \cup T_b \cdot P_b$ . As shown in Figure 1, for the pick,  $(P_a, P_b)$  indicates the gripper and the object to pick (the flower). For the place, it represents the placement (the mug) and the object to arrange (the flower). In either the pick or place setting our goal is model the policy function  $f: (P_a, P_b, \ell) \mapsto a$  which outputs the gripper movement  $a \in SE(3)$ . We consider placing to include the pre-place action and the place action.<sup>1</sup>

**Imagination Policy.** We factor action inference into two parts, point cloud generation (Figure 2ab) and transformation inference (Figure 2c). In the first part, we train a generative model which, when conditioned on  $\ell$ , generates a new coordinate for each point of  $P_a$  and  $P_b$  to approximate  $P_{ab}$ , i.e.,  $f_{\text{gen}}: (P_a, P_b, \ell) \mapsto (\hat{P}_a, \hat{P}_b)$  where  $\hat{P}_a \cup \hat{P}_b \approx P_{ab}$ . In the second part, we estimate two transformations  $\hat{T}_a$  from  $P_a$  to  $\hat{P}_a$ , and  $\hat{T}_b$  from  $P_b$  to  $\hat{P}_b$  using singular value decomposition (SVD) [35]. Then, the pick action of the gripper can be calculated as  $a_{\text{pick}} = (\hat{T}_b)^{-1}\hat{T}_a$  and the pre-place and place action can be estimated as  $a_{\text{place}} = (\hat{T}_a)^{-1}\hat{T}_b$ .

#### 3.1 Pair Generation for Place

We first explain how the above method works in the place setting  $f_{\text{place}}$ :  $(P_a, P_b, \ell) \mapsto a_{\text{place}}$ . The generative model  $f_{\text{gen}}$  has two sequential parts, a point cloud feature encoder (Figure 2a) and a conditional generator (Figure 2b). Then, we calculate the transformation  $a_{\text{place}}$  from the generated points (Figure 2c). Finally, we prove a condition for when the full method is bi-equivariant.

**Encoding Point Feature.** Given  $P_a = \{p_a^i\}_{i=1}^n$  and  $P_b = \{p_b^j\}_{j=1}^m$ , we first compute a feature at each point using two point cloud encoders  $\phi_a$  and  $\phi_b$ . The encoder  $\phi_a$  takes the XYZ coordinate

<sup>&</sup>lt;sup>1</sup>The pre-place action is the prerequisite to perform the place action. An example is shown in Figure 4c.

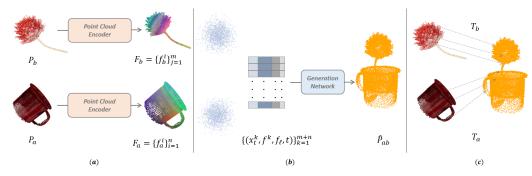


Figure 2. Architecture of IMAGINATION POLICY. (a). Encoding the observed point features. (b). Conditional pair generation of the place scene from random Gaussian noise. (c). Estimating the rigid transformation from the observed point cloud to the generation using correspondence.

and RGB color of all points of  $P_a$  as input and outputs pointwise features  $\{f_a^i\}_{i=1}^n$ . Similarly,  $\phi_b: P_b \mapsto \{f_b^j\}_{j=1}^m$ , which shares an architecture but has separate parameters.

**Generating Points.** The combined point cloud  $P_{ab}$  is generated conditioned on the point features  $F_a = \{f_a^i\}_{i=1}^n$  and  $F_b = \{f_b^j\}_{j=1}^m$  using a modified version of Point Straight Flow [24]. This is a generative flow model where, at inference time, samples  $X_1$  are taken by flowing over a vector field parameterized by a neural network  $v_{\theta}$ . Initial conditions are given by  $X_0 = X_0^{P_a} \cup X_0^{P_b} = \{x_0^k\}_{k=1}^{n+m}$  where  $X_0^{P_a} \in \mathbb{R}^{n \times 3}$  and  $X_0^{P_b} \in \mathbb{R}^{m \times 3}$  which are sampled from a scaled Gaussian. The network  $v_{\theta}$  defines the vector field for the ODE:

$$dX_t = v_\theta(X_t, F_a, F_b, f_\ell, t) \, dt, \ t \in [0, 1]$$
(1)

where  $X_t$  is the intermediate point cloud states at time t and  $f_\ell$  is the encoded language feature of the language description  $\ell$  from CLIP [36]. To solve the ODE, we iteratively update  $X_{t+\Delta t} = X_t + v_\theta(Z_t)\Delta t$  for  $\frac{1}{\Delta t}$  steps. The model is trained by setting the optimal direction at any time t as  $P_{ab} - X_0$  which provides the objective,

$$\min_{\theta} E(||v_{\theta}(X_t, F_a, F_b, f_{\ell}, t) - (P_{ab} - X_0)||^2)$$
(2)

where  $X_t = tP_{ab} + (1 - t)X_0$ . Intuitively, this sets  $dX_t$  to be the drift force needed to move  $X_t$  to  $P_{ab}$ . Specifically, for a single point  $p^k \in P_a \cup P_b$ , we sample a noise  $x_0^k$  and a time step t to calculate the intermediate point

$$x_t^k = t(Tp^k) + (1-t)x_0, \ T = T_\alpha \text{ if } p^k \in P_\alpha \text{ where } \alpha \in \{a, b\}$$
(3)

The generator input of  $p^k$  is constructed as  $(x_t^k, f^k, f_\ell, t)$ . We then optimize  $\theta$  with respect to the loss function defined in Equation 2.

Estimating the Action. Given two sets of points  $P_a \cup P_b = (p_a^1, p_a^2, \dots, p_a^n) \cup (p_b^1, p_b^2, \dots, p_b^m)$ and their corresponding target positions  $P_{ab} = (T_a p_a^1, T_a p_a^2, \dots, T_a p_a^n) \cup (T_b p_b^1, T_b p_b^2, \dots, T_b p_b^m)$ , we can recover the rigid transformations  $T_a$  and  $T_b$  using SVD [35]. However, the output  $\hat{P}_a \cup \hat{P}_b$  of the generator  $f_{gen}$  is not constrained to be given by rigid transforms of the original two point clouds. Each point may move independently by transformation  $T_a^i$  such that  $\hat{P}_a \cup \hat{P}_b = (T_a^1 p_a^1, T_a^2 p_a^2, \dots, T_a^n p_a^n) \cup (T_b^1 p_b^1, T_b^2 p_b^2, \dots, T_b^m p_b^m)$ . We can still use SVD to estimate the best fitting  $\hat{T}_a$  between  $(P_a, \hat{P}_a)$  as well as  $\hat{T}_b$  between  $(P_b, \hat{P}_b)$ . Assuming  $P_b$  represents the object to rearrangement and  $P_a$  represents the placement, as shown in Figure 2, the pre-place or place action can be calculated as  $a_{place} = (\hat{T}_a)^{-1} \hat{T}_b$ .

**Realizing the Bi-equivariance.** As noted in prior work [10, 11, 12], place actions that transform an object B with respect to another object A are bi-equivariant. That is, independent transformations of object B with  $g_b \in SE(3)$  and object A with  $g_a \in SE(3)$  result in a change  $(a'_{\text{place}} = g_a a_{\text{place}} g_b^{-1})$  to complete the rearrangement at the new configuration. Leveraging bi-equivariant symmetries can generalize the learned place knowledge to different configurations and improve sample efficiency.

**Proposition 1.** Assuming Gaussian noise  $X_0$  is rotation-invariant, if the encoded point feature  $F_a$  and  $F_b$  are rotation-invariant, then  $f_{place}$  is bi-equivariant

$$f_{\text{place}}(g_a \cdot P_a, g_b \cdot P_b) = g_a f_{\text{place}}(P_a, P_b) g_b^{-1}$$



Figure 3. Trajectory of the pick generation process ("grasp the banana by the crown"). Unlike the place generation, our pick generation is conditioned on the canonicalized gripper point cloud. The generated point cloud at each timestep is colored in orange.

for all pairs of rotations  $(g_a, g_b) \in SO(3) \times SO(3)$ .

*Proof.* If  $X_0 = \{x_0^k\}_{k=1}^{n+m}$  and  $F_a \cup F_b = \{f^k\}_{k=i}^{n+m}$  are rotation-invariant, the intermediate point states  $X_t = tP_{ab} + (1-t)X_0$  are rotation invariant with a fixed  $P_{ab}$ . Since all inputs to  $v_{\theta}$  are invariant and the output always approaches  $P_{ab}$ , we have

$$f_{\text{gen}}(g_a \cdot P_a, g_b \cdot P_b) = f_{\text{gen}}(P_a, P_b) \tag{4}$$

With the same generated points, the estimated transformation from rotated observation  $g_a P_a = (g_a p_a^1, g_a p_a^2, \dots, g_a p_a^n)$  to  $\hat{P}_a$  is  $\hat{T}_a g_a^{-1}$ . Similarly, the estimated transformation from  $g_b P_b$  to  $\hat{P}_b$  is  $\hat{T}_b g_b^{-1}$ . Then, the new place action  $a'_{\text{place}}$  can be calculated as  $a'_{\text{place}} = (\hat{T}_a g_a^{-1})^{-1} \hat{T}_b g_b^{-1} = g_a \hat{T}_a^{-1} \hat{T}_b g_b^{-1} = g_a a_{\text{place}} g_b^{-1}$ , which satisfies bi-equivariance.

## 3.2 Single Generation for Pick

Our pick network  $f_{\text{pick}}: (P_a, P_b) \mapsto a_{\text{pick}}$  has a similar design to  $f_{\text{place}}$ . In this setting,  $P_a$  are the points of the gripper and  $P_b$  are the points of the object to pick. The function  $f_{\text{pick}}$  differs from  $f_{\text{place}}$  in that we only generate the new points for  $P_b$  conditioned on  $P_a$ . Figure 3 illustrates the generation process of grasping the banana by the crown.

Since the pose and the shape of the gripper are always known, we fix  $P_a$  in a canonical pose, sample only  $X_0^{P_b}$  from a Gaussian distribution, and construct  $X_0 = P_a \cup X_0^{p_b}$ . We set the target  $P_{ab}$  as the union of the canonicalized gripper with the point cloud  $P_b$  posed so it is held by the gripper, i.e.,  $P_{ab} = P_a \cup T_b P_b$ . We only use  $P_b$  to calculate the loss:

$$\min_{\theta} E(||v_{\theta}(X_t, F_a, F_b, f_{\ell}, t) - (T_b P_b - X_0^{P_b})||^2)$$
(5)

After estimating  $\hat{T}_b$  from  $(P_b, \hat{P}_b)$ , the pick action is calculated as  $a_{\text{pick}} = \hat{T}_b^{-1}$ .

**Proposition 2.** Assuming Gaussian noise  $X_0^{P_a}$  is rotation-invariant,  $f_{pick}$  is rotation-equivariant if the encoded point feature  $F_a$  and  $F_b$  are rotation-invariant:  $f_{pick}(P_a, g_b \cdot P_b) = g_b f_{pick}(P_a, P_b)$ .

Specifically, if there is a rotation  $g_b$  acting on  $P_b$ , the generated points  $\hat{P}_b$  are the same as those without rotation. The estimated transformation from  $g_b P_b$  to  $\hat{P}_b$  is  $\hat{T}_b g_b^{-1}$  and the new pick action can be calculated as  $a'_{\text{pick}} = (\hat{T}_b g_b^{-1})^{-1} = g_b \hat{T}_b^{-1}$ , which realizes the equivariance.

## 4 Experiments

**Model Architecture Details.** The generation models of  $f_{\text{pick}}$  and  $f_{\text{place}}$  share the same architecture. Each has two point cloud encoders and a generation network. We select PVCNN [37] as the backbone of our point encoders, which output a 64-dimension feature for each point. We use pre-trained CLIP-ViT32 [36] as our language encoder and project the language embedding to a 32-dimension vector with a linear layer. The time step t is encoded as a 32-dimension positional embedding. We also encode a binary mask that indicates if the point belongs to  $P_a$  or  $P_b$  as a 32-dimension positional embedding. As a result, the generator input of a point is a 163-dimension vector. We adopt PSF [24] as our generator backbone. Both  $f_{\text{pick}}$  and  $f_{\text{place}}$  are trained end-to-end with the MSE loss defined in Equation 2 and Equation 5. We use the Adam optimizer with an initial learning rate of

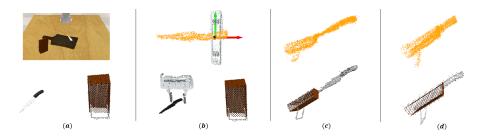


Figure 4. Illustration of the keyframe pipeline of IMAGINATION POLICY on *Insert-Knife*: (a) the RGB-D image captured by the front camera and the segmented point clouds, (b) pick generation, (c) preplace generation, and (d) place generation. The top row shows the generated points with orange color and the bottom row demonstrates the configurations of pick, preplace, and place with the calculated rigid transformations.

 $10^{-4}$ . Training takes 7 hours to converge with 200k training steps on a single RTX-4090 graphic card. During inference, we randomly sample  $X_0$  from a Gaussian distribution and integrate over  $v_{\theta}$  with 1000 steps to generate  $P_{ab}$  and calculate the action. Generating one batch takes 20 seconds.

All point clouds  $P_a$  and  $P_b$  in our experiments are captured by RGB-D cameras instead of directly sampling from the ground truth mesh. We first center the point cloud and then downsample by selecting at most one point in each cell of a 4mm voxel grid. We further randomly subsample or duplicate to get 2048 points for  $P_a$  and  $P_b$ . To get rotation-invariant generation, we apply extensive SO(3) data augmentation to  $P_a$  and  $P_b$  during training, i.e., an SO(3) rotation is sampled uniformly at each training step. It enforces  $f_{gen}(g_a P_a, g_b P_b) = f_{gen}(P_a, P_b)$ , which leads to the desired symmetry properties from Proposition 1. We found the results slightly outperform the equivariant point encoder of Vector Neurons [29], as shown in Table 2.

### 4.1 3D Key-frame Pick and Place

We conduct our primary experiments on six tasks shown in Figure 5 from RLbench [9] and compare it with three strong multi-task baselines [1, 2, 3].

**3D Task Description.** We choose the six difficult tasks from James et al. [9] to test our proposed method. *Phone-on-Base:* The agent must pick up the phone and plug it onto the phone base correctly. *Stack-Wine*: This task consists of grabbing the wine bottle and putting it on the wooden rack at one of three specified locations. *Put-Plate*: The agent is asked to pick up the plate and insert it between the red spokes in the colored dish rack. The colors of other spokes are randomly generated from the full set of 19 color instances. *Put-Roll*: This consists of grasping the toilet roll and sliding the roll onto its stand. This task requires high precision. *Plug-Charger:* The agent must pick up the charger and plug it into the power supply on the wall. Thus is also a high-precision task. *Insert-Knife:* This task requires picking up the knife from the chopping board and sliding it into its slot in the knife block. The different 3D tasks are shown graphically in Figure 5. Object poses are randomly sampled at the beginning of each episode and the agent must generalize to novel poses.

**Baselines.** Our method is compared against three strong baselines: *PerAct* [1] is the state-ofthe-art multi-task behavior cloning agent that tokenizes the voxel grids together with a language description of the task and learns a language-conditioned policy with Perceiver Transformer [38]. *RVT* [2] projects the 3D observation onto five orthographic images and uses the dense feature map of each image to generate 3D actions. *3D Diffuser Actor* [3] is a variation of Diffusion Policy [7] that denoises noisy actions conditioned on point cloud features. Comparison with this baseline tests the importance of point cloud generation since this baseline generates actions directly.

**Settings.** All methods are trained as multi-task models as in their original settings. There are four cameras (front, right shoulder, left shoulder, hand) pointing toward the workspace. For our method, we formulate the action sequence as (pick, preplace, place), as shown in Figure 4. Specifically, our method generates the pick action with  $f_{\text{pick}}$ , and the preplace and place action with  $f_{\text{place}}$  simultaneously. We use the ground truth mask to segment  $P_a$  and  $P_b$ , as shown in Figure 4a.

**Training and Metrics.** We train our method with 1, 5, or 10 demonstrations and train the baselines with 10 demonstrations. All methods are evaluated on 25 unseen configurations and each

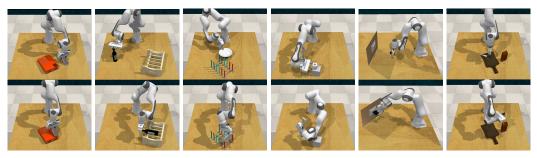


Figure 5. 3D pick-place tasks from RLBench [9]. From left to right the tasks are: *Phone-on-Base, Stack-Wine, Put-Plate, Put-Roll, Plug-Charger*, and *Insert-Knife*. The top row shows the initial scene and the bottom row shows the completion state.

Model	# demos	phone-on-base	stack-wine	put-plate	put-roll	plug-charger	insert-knife
IMAGINATION POLICY (ours) IMAGINATION POLICY (ours)	1 5	4.00 78.67	2.67 <b>97.33</b>	$\overset{1.33}{0}$	2.78 1.39	$\underset{24.00}{\overset{0}{}}$	0 38.67
IMAGINATION POLICY (ours) RVT [2] PerAct [1] 3D Diffusor Actor [3]	10 10 10 10	<b>90.67</b> 56.00 66.67 29.33	<b>97.33</b> 18.67 5.33 26.67	34.67 <b>53.33</b> 12.00 12.00	<b>23.61</b> 0 0 0	<b>26.67</b> 0 0 0	<b>42.67</b> 8.00 0 0
Key-Frame Expert		98.67	100	74.6	56	72	90.6

Table 1. Performance comparisons on RL benchmark. Success rate (%) on 25 tests when using 1,5, or 10 demonstration episodes for training. Results are averaged over 3 runs. Even with only 5 demos, our method can outperform existing baselines by a significant margin.

evaluation is averaged over 3 evaluation seeds. We report the mean success rate of each method in Table 1. Since some tasks are very complex, to measure the effects of path planning, we also report the performance of the key-frame formulation used by our method with poses from the expert demonstrations (Key-Frame Expert) as an upper bound on performance.

**Results.** We report the results of all methods in Table 1. Several conclusions can be drawn from Table 1: 1) IMAGINATION POLICY significantly outperforms all baselines trained with 10 demos on all the tasks except *Put-Plate*. It can also achieve over 90% success rates in *Phone-on-Base* and *Stack-Wine*. 2) For tasks with a high-precision requirement, e.g., *Plug-Charger, Insert-Knife* and *Put-Roll*, IMAGINATION POLICY has a relatively high success rate while all the baselines fail to learn a good policy. 3) IMAGINATION POLICY achieves better sample efficiency and demonstrates few-shot learning performance. With one or five demonstrations, it sometimes outperforms the baselines trained with 10 demonstrations, e.g., IMAGINATION POLICY achieves a 97.2% success rate on *Stack-Wine* trained with 5 demos while the best baseline can only achieve 26.67%. We believe this sample efficiency is due to the ability of equivariance to exploit the symmetry inherent in the generation. In the end, our method underperforms one baseline in *Put-Plate*. We hypothesize that the object in this task is symmetric and is hard to encode as distinguishable point features, which might result in wrong correspondences when estimating the rigid transformations.

## 4.2 Ablation Study

**Multimodal Pick-part Dataset.** To quantitatively measure the point cloud generation results and the equivariance of IMAGINATION POLICY, we create a small pick-part dataset using four YCB objects [39] (banana, mug, spoon and fork). We load each object in the Pybullet simulator [40] and use three cameras to get the RGB-D images to extract the point cloud. Each object is assigned with two different expert grasps with corresponding language instructions, e.g., "grasp the mug by the handle", "grasp the mug by its body", as shown in Figure 6.

**Training and Metrics.** We trained a single pick generation model to generate all the objects conditioned on the canonicalized gripper points and language descriptions. We also train a place generation model to generate both the gripper point cloud and the object point cloud. To evaluate the pick generation results, we randomly rotate and randomly downsample the object point cloud  $(P_b)$ to make a starting pose unseen during training. We calculate the translation error and rotation error between the estimated grasp pose and the ground truth grasp pose. Note that rotating  $P_b$  results in a change of the ground truth pick pose. To evaluate the place generation results, we randomly rotate



Figure 6. Visualization of pick generation and place generation. Top row: multimodal pick-part training labels for different objects. Mid row: single generation for pick . Bottom row: pair generation for place. The generated point cloud is colored in orange. Note the model takes the randomly rotated and downsampled point cloud as input.

	Pick/Single Ge	eneration	Place/Pair Generation			
max   mean   min	rot error (°)	trans error (cm)	rot error (°)	trans error (cm)		
Imagination Policy w/o downsample w/o color w/o augmentation	$\begin{array}{c c c c c c c c c c c c c c c c c c c $	$\begin{array}{c c c c c c c c c c c c c c c c c c c $	$\begin{array}{c ccccc} 0.36 & 2.34 & 7.12 \\ 0.29 & 9.28 & 28.94 \\ 0.39 & 5.05 & 21.22 \\ 49.24 & 130.60 & 178.59 \end{array}$	$\begin{array}{c cccc} 0.55 & 1.05 & 1.76 \\ 0.65 & 1.19 & 1.85 \\ 0.40 & 0.97 & 1.76 \\ 1.31 & 14.46 & 30.80 \end{array}$		
PointNet Encoder Pretrained VN Encoder	$\begin{array}{c ccccccccccccccccccccccccccccccccccc$	$\begin{array}{c c c c c c c c c c c c c c c c c c c $	$\begin{array}{c ccccccccccccccccccccccccccccccccccc$	$\begin{array}{c c c c c c c c c c c c c c c c c c c $		

Table 2. Ablation Results. We report the minimum, mean, and maximum error for single generation and pair generation over 100 runs with randomly rotated and sampled input.

and downsample the gripper  $(P_a)$  as well as the object  $(P_b)$  to make a scene unseen during training and calculate the translation error and rotation error between estimated transformation  $\hat{T}_a^{-1}\hat{T}_b$  and the ground truth pose. Note that rotating either  $P_a$  or  $P_b$  changes the relative ground truth transformation. We report the minimum, mean and maximum error over 100 runs in Table 2. We also show visualizations of the generated point clouds in orange in Figure 6.

**Results.** Table 2 includes 6 variations of our proposed methods. Several findings can be concluded from Table 2: (1) As shown in the first row, IMAGINATION POLICY can learn the multimodal distribution and is equivariant. It realizes around  $2^{\circ} \sim 3^{\circ}$  average rotation error and 1cm translation error with different configurations of  $P_a$  and  $P_b$ ; (2) Without downsampling or color information, the rotation error slightly increases; (3) Without data augmentation in training, the performance decreases dramatically since the model cannot learn rotation-invariant features. (4) Compared with the results in the last two rows, the PVCNN-based point cloud encoder outperforms PointNet [41] and the pre-trained equivariant point cloud encoder from NDF [25]. Note that the pre-trained point cloud encoder consumes enormous 3D point clouds from ShapeNet [42] and makes use of Vector Neuron [29] which is guaranteed to output the rotation invariant feature. We hypothesize that the architecture of Vector Neuron [29] and the standard representation limit its expressivity.

#### 4.3 Real Robot Experiment



(a) Workspace Settings

(b) Mug-Tree

(c) Plug-Flower

(d) Pour-Ball

Figure 7. Settings and tasks of real-world experiments.

Task	# demos	# pick completions	# place completions	# completions / # trials	success rate
Mug-Tree	10	15/15 (100%)	12/15 (80.0%)	12/15	80.0%
Plug-Flower	10	15/15 (100%)	14/15 (93.3%)	14/15	93.3%
Pour-Ball	10	14/15 (93.3%)	14/14 (100%)	14/15	93.3%

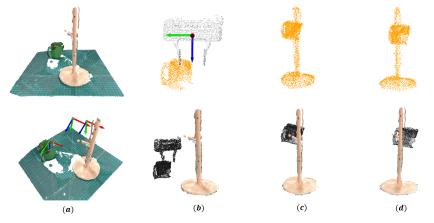


Table 3. Performance on real-world experiments.

Figure 8. Action inference on Mug-Tree with real-sensor data: (a) the observed real-sensor point cloud and the inferred pick, preplace and place action from IMAGINATION POLICY, (b) pick generation, (c) preplace generation, and (d) place generation. The top row shows the generated points with orange color and the bottom row demonstrates the configurations of pick, preplace, and place with the calculated rigid transformations. Please note that we used the point cloud from Franka-Emika Panda gripper to train the model and evaluated it with the Robotiq-85 gripper.

We validated IMAGINATION POLICY on a physical robot. We trained a multi-task agent from scratch on 3 tasks using a total of just 30 demonstrations. There was no use of the simulated data or prrtaining in this experiment - all demonstrations were performed on the real robot.

**Settings.** The experiment was performed on a UR5 robot with a Robotiq-85 end effector, as shown in Figure 7a. The workspace was a  $48 \text{cm} \times 48 \text{cm}$  region on a table. There were three RealSense 455 cameras mounted pointing toward the workspace. We split the workspace into two parts to place the object and the placement. The segmented point cloud can be directly obtained by cropping the workspace accordingly. To collect the demonstration, we released the UR5 brakes to push the arm physically and record data of the form (initial observation, pick pose, preplace pose, place pose). The combined point cloud  $P_{ab}$  was constructed with segmented points and the poses.<sup>2</sup> During testing, we used MoveIt as our path planner to execute the action sequentially.

**Tasks.** We evaluate IMAGINATION POLICY on three pick and place tasks, as shown in Figure 7bcd. *Mug-Tree:* The robot needs to pick up the mug and place it on the mug holder. *Plug-Flower:* This task consists of picking up the flower and plugging it into the mug. *Pouring-Ball:* The agent is asked to grasp the small blue cup and pour the ball into the big green cup.

**Results.** We collected 10 human demonstrations of each task. Our model was trained for 200k SGD steps with the same settings as the simulated experiments. We evaluated 15 unseen configurations of each task. The results are reported in Table 3. Visualizations of the captured observation and the generated actions are shown in Figure 8. Videos can be found in supplementary materials. Our failures are mainly caused by the distortion of observations and motion planning errors. For example, the handle of the green mug in *Mug-Tree* task might disappear due to the sensor noise and calibration, which would result in a place failure.

<sup>&</sup>lt;sup>2</sup>Please note that we used the point cloud from Franka-Emika Panda gripper to train the pick model.

## 5 Conclusion

In this work, we propose IMAGINATION POLICY, a multi-task model for manipulation pick and place problems. It brings point cloud generation to key-frame manipulation policy learning, which amortizes action prediction during generation by estimating the drift force of each point. We also analyze the key-frame equivariance of the task and implement it in the model by learning rotation-invariant point features. IMAGINATION POLICY demonstrates high sample efficiency and better performance on six challenging RLbench tasks against several strong baselines. Finally, we validate our design choices with a multimodal pick-part dataset.

One limitation of the formulation in this paper is that it relies on segmented point clouds. We believe state-of-the-art segmentation models [43, 44] are sufficient to provide high-quality masks. Additionally, our generation process takes 20 seconds with 1000 steps to finish point cloud generation. Fortunately, a large number of works have studied a range of methods for improving the inference speed of diffusion models [45, 46, 47, 48, 49, 50, 24]. We leave applying these existing techniques to future work. Lastly, this paper assumes a fixed one-to-one correspondence between points in the object point clouds and generated point clouds. However, our pipeline of generation and pose estimation proposed here does not strictly require this. Specifically, one can generate point clouds without a correspondence and then train a point cloud registration model to estimate the transformations.

#### Acknowledgments

This project were supported in part by NSF 1724257, NSF 1724191, NSF 1763878, NSF 1750649, NSF 2107256, NSF 2134178, NSF 2314182 and NASA 80NSSC19K1474. We would like to thank Jung Yeon Park and Nichols Crawford Taylor for their helpful discussions.

### References

- M. Shridhar, L. Manuelli, and D. Fox. Perceiver-actor: A multi-task transformer for robotic manipulation. In *Conference on Robot Learning*, pages 785–799. PMLR, 2023.
- [2] A. Goyal, J. Xu, Y. Guo, V. Blukis, Y.-W. Chao, and D. Fox. Rvt: Robotic view transformer for 3d object manipulation. In *Conference on Robot Learning*, pages 694–710. PMLR, 2023.
- [3] T.-W. Ke, N. Gkanatsios, and K. Fragkiadaki. 3d diffuser actor: Policy diffusion with 3d scene representations. arXiv preprint arXiv:2402.10885, 2024.
- [4] A. Simeonov, A. Goyal, L. Manuelli, L. Yen-Chen, A. Sarmiento, A. Rodriguez, P. Agrawal, and D. Fox. Shelving, stacking, hanging: Relational pose diffusion for multi-modal rearrangement. arXiv preprint arXiv:2307.04751, 2023.
- [5] S. James and A. J. Davison. Q-attention: Enabling efficient learning for vision-based robotic manipulation. *IEEE Robotics and Automation Letters*, 7(2):1612–1619, 2022.
- [6] P. Sundaresan, S. Belkhale, D. Sadigh, and J. Bohg. Kite: Keypoint-conditioned policies for semantic manipulation. *arXiv preprint arXiv:2306.16605*, 2023.
- [7] C. Chi, S. Feng, Y. Du, Z. Xu, E. Cousineau, B. Burchfiel, and S. Song. Diffusion policy: Visuomotor policy learning via action diffusion. *arXiv preprint arXiv:2303.04137*, 2023.
- [8] Y. Ze, G. Zhang, K. Zhang, C. Hu, M. Wang, and H. Xu. 3d diffusion policy. *arXiv preprint arXiv:2403.03954*, 2024.
- [9] S. James, Z. Ma, D. R. Arrojo, and A. J. Davison. Rlbench: The robot learning benchmark & learning environment. *IEEE Robotics and Automation Letters*, 5(2):3019–3026, 2020.

- [10] H. Huang, D. Wang, R. Walters, and R. Platt. Equivariant Transporter Network. In *Proceedings of Robotics: Science and Systems*, New York City, NY, USA, June 2022. doi:10.15607/RSS. 2022.XVIII.007.
- [11] H. Huang, O. L. Howell, D. Wang, X. Zhu, R. Platt, and R. Walters. Fourier transporter: Biequivariant robotic manipulation in 3d. In *The Twelfth International Conference on Learning Representations*, 2024. URL https://openreview.net/forum?id=UulwvAU1W0.
- [12] H. Ryu, H.-i. Lee, J.-H. Lee, and J. Choi. Equivariant descriptor fields: Se (3)-equivariant energy-based models for end-to-end visual robotic manipulation learning. *arXiv preprint arXiv:2206.08321*, 2022.
- [13] H. Ryu, J. Kim, J. Chang, H. S. Ahn, J. Seo, T. Kim, J. Choi, and R. Horowitz. Diffusion-edfs: Bi-equivariant denoising generative modeling on se (3) for visual robotic manipulation. *arXiv* preprint arXiv:2309.02685, 2023.
- [14] A. Brock, T. Lim, J. M. Ritchie, and N. Weston. Generative and discriminative voxel modeling with convolutional neural networks. arXiv preprint arXiv:1608.04236, 2016.
- [15] J. Kim, J. Yoo, J. Lee, and S. Hong. Setvae: Learning hierarchical composition for generative modeling of set-structured data. In *Proceedings of the IEEE/CVF Conference on Computer Vision and Pattern Recognition*, pages 15059–15068, 2021.
- [16] P. Achlioptas, O. Diamanti, I. Mitliagkas, and L. Guibas. Learning representations and generative models for 3d point clouds. In *International conference on machine learning*, pages 40–49. PMLR, 2018.
- [17] D. W. Shu, S. W. Park, and J. Kwon. 3d point cloud generative adversarial network based on tree structured graph convolutions. In *Proceedings of the IEEE/CVF international conference* on computer vision, pages 3859–3868, 2019.
- [18] G. Papamakarios, E. Nalisnick, D. J. Rezende, S. Mohamed, and B. Lakshminarayanan. Normalizing flows for probabilistic modeling and inference. *Journal of Machine Learning Research*, 22(57):1–64, 2021.
- [19] G. Yang, X. Huang, Z. Hao, M.-Y. Liu, S. Belongie, and B. Hariharan. Pointflow: 3d point cloud generation with continuous normalizing flows. In *Proceedings of the IEEE/CVF international conference on computer vision*, pages 4541–4550, 2019.
- [20] L. Zhou, Y. Du, and J. Wu. 3d shape generation and completion through point-voxel diffusion. In *Proceedings of the IEEE/CVF international conference on computer vision*, pages 5826–5835, 2021.
- [21] S. Luo and W. Hu. Diffusion probabilistic models for 3d point cloud generation. In *Proceedings of the IEEE/CVF Conference on Computer Vision and Pattern Recognition*, pages 2837–2845, 2021.
- [22] A. Vahdat, F. Williams, Z. Gojcic, O. Litany, S. Fidler, K. Kreis, et al. Lion: Latent point diffusion models for 3d shape generation. *Advances in Neural Information Processing Systems*, 35:10021–10039, 2022.
- [23] X. Liu, C. Gong, and Q. Liu. Flow straight and fast: Learning to generate and transfer data with rectified flow. arXiv preprint arXiv:2209.03003, 2022.
- [24] L. Wu, D. Wang, C. Gong, X. Liu, Y. Xiong, R. Ranjan, R. Krishnamoorthi, V. Chandra, and Q. Liu. Fast point cloud generation with straight flows. In *Proceedings of the IEEE/CVF* conference on computer vision and pattern recognition, pages 9445–9454, 2023.

- [25] A. Simeonov, Y. Du, A. Tagliasacchi, J. B. Tenenbaum, A. Rodriguez, P. Agrawal, and V. Sitzmann. Neural descriptor fields: Se (3)-equivariant object representations for manipulation. In 2022 International Conference on Robotics and Automation (ICRA), pages 6394–6400. IEEE, 2022.
- [26] C. Pan, B. Okorn, H. Zhang, B. Eisner, and D. Held. Tax-pose: Task-specific cross-pose estimation for robot manipulation. In *Conference on Robot Learning*, pages 1783–1792. PMLR, 2023.
- [27] B. Eisner, Y. Yang, T. Davchev, M. Vecerik, J. Scholz, and D. Held. Deep se (3)-equivariant geometric reasoning for precise placement tasks. arXiv preprint arXiv:2404.13478, 2024.
- [28] M. Weiler and G. Cesa. General E(2)-Equivariant Steerable CNNs. In *Conference on Neural Information Processing Systems (NeurIPS)*, 2019.
- [29] C. Deng, O. Litany, Y. Duan, A. Poulenard, A. Tagliasacchi, and L. J. Guibas. Vector neurons: A general framework for so (3)-equivariant networks. In *Proceedings of the IEEE/CVF International Conference on Computer Vision*, pages 12200–12209, 2021.
- [30] G. Cesa, L. Lang, and M. Weiler. A program to build E(N)-equivariant steerable CNNs. In International Conference on Learning Representations, 2022. URL https://openreview. net/forum?id=WE4qe9xlnQw.
- [31] Y.-L. Liao and T. Smidt. Equiformer: Equivariant graph attention transformer for 3d atomistic graphs. arXiv preprint arXiv:2206.11990, 2022.
- [32] X. Zhu, D. Wang, O. Biza, G. Su, R. Walters, and R. Platt. Sample efficient grasp learning using equivariant models. *Proceedings of Robotics: Science and Systems (RSS)*, 2022.
- [33] H. Huang, D. Wang, X. Zhu, R. Walters, and R. Platt. Edge grasp network: A graph-based se (3)-invariant approach to grasp detection. In 2023 IEEE International Conference on Robotics and Automation (ICRA), pages 3882–3888. IEEE, 2023.
- [34] H. Huang, D. Wang, A. Tangri, R. Walters, and R. Platt. Leveraging symmetries in pick and place. *The International Journal of Robotics Research*, page 02783649231225775, 2024.
- [35] O. Sorkine-Hornung and M. Rabinovich. Least-squares rigid motion using svd. Computing, 1 (1):1–5, 2017.
- [36] A. Radford, J. W. Kim, C. Hallacy, A. Ramesh, G. Goh, S. Agarwal, G. Sastry, A. Askell, P. Mishkin, J. Clark, et al. Learning transferable visual models from natural language supervision. In *International conference on machine learning*, pages 8748–8763. PMLR, 2021.
- [37] Z. Liu, H. Tang, Y. Lin, and S. Han. Point-voxel cnn for efficient 3d deep learning. Advances in neural information processing systems, 32, 2019.
- [38] A. Jaegle, S. Borgeaud, J.-B. Alayrac, C. Doersch, C. Ionescu, D. Ding, S. Koppula, D. Zoran, A. Brock, E. Shelhamer, et al. Perceiver io: A general architecture for structured inputs & outputs. arXiv preprint arXiv:2107.14795, 2021.
- [39] B. Calli, A. Singh, A. Walsman, S. Srinivasa, P. Abbeel, and A. M. Dollar. The ycb object and model set: Towards common benchmarks for manipulation research. In 2015 international conference on advanced robotics (ICAR), pages 510–517. IEEE, 2015.
- [40] E. Coumans and Y. Bai. Pybullet, a python module for physics simulation for games, robotics and machine learning. 2016.
- [41] C. R. Qi, H. Su, K. Mo, and L. J. Guibas. Pointnet: Deep learning on point sets for 3d classification and segmentation. In *Proceedings of the IEEE conference on computer vision and pattern recognition*, pages 652–660, 2017.

- [42] Z. Wu, S. Song, A. Khosla, F. Yu, L. Zhang, X. Tang, and J. Xiao. 3d shapenets: A deep representation for volumetric shapes. In *Proceedings of the IEEE conference on computer* vision and pattern recognition, pages 1912–1920, 2015.
- [43] A. Kirillov, E. Mintun, N. Ravi, H. Mao, C. Rolland, L. Gustafson, T. Xiao, S. Whitehead, A. C. Berg, W.-Y. Lo, et al. Segment anything. In *Proceedings of the IEEE/CVF International Conference on Computer Vision*, pages 4015–4026, 2023.
- [44] L. Ke, M. Ye, M. Danelljan, Y.-W. Tai, C.-K. Tang, F. Yu, et al. Segment anything in high quality. Advances in Neural Information Processing Systems, 36, 2024.
- [45] E. Luhman and T. Luhman. Knowledge distillation in iterative generative models for improved sampling speed. *arXiv preprint arXiv:2101.02388*, 2021.
- [46] T. Salimans and J. Ho. Progressive distillation for fast sampling of diffusion models. *arXiv* preprint arXiv:2202.00512, 2022.
- [47] X. Liu, X. Zhang, J. Ma, J. Peng, et al. Instaflow: One step is enough for high-quality diffusionbased text-to-image generation. In *The Twelfth International Conference on Learning Repre*sentations, 2023.
- [48] H. Zheng, W. Nie, A. Vahdat, K. Azizzadenesheli, and A. Anandkumar. Fast sampling of diffusion models via operator learning. In *International Conference on Machine Learning*, pages 42390–42402. PMLR, 2023.
- [49] Y. Song, P. Dhariwal, M. Chen, and I. Sutskever. Consistency models. arXiv preprint arXiv:2303.01469, 2023.
- [50] S. Luo, Y. Tan, L. Huang, J. Li, and H. Zhao. Latent consistency models: Synthesizing highresolution images with few-step inference. arXiv preprint arXiv:2310.04378, 2023.

## 6 Appendix

### 6.1 Detailed Results on RLbench Task

We report the results of our method and baselines on RL bench tasks with  $\pm 1.98$  std error in Table 4.

Model	# demos	phone-on-base	stack-wine	put-plate	put-roll	plug-charger	insert-knife
IMAGINATION POLICY (ours) IMAGINATION POLICY (ours)	1 5	$\begin{array}{c} 4.00 \pm 4.52 \\ 78.67 \pm 10.45 \end{array}$	$\begin{array}{c} 2.67 \pm 2.61 \\ \textbf{97.33} \pm \textbf{2.61} \end{array}$	$1.33 \pm 2.61 \\ 0$	$\begin{array}{c} 2.78 \pm 2.72 \\ 1.39 \pm 2.71 \end{array}$	$\begin{array}{c} 0\\24.00 \pm 1.57\end{array}$	$\begin{array}{c} 0\\ 38.67 \pm 2.61\end{array}$
IMAGINATION POLICY (ours) RVT [2] PerAct [1] Diffusor 3D [3]	10 10 10 10	$\begin{array}{c} \textbf{90.67} \pm 2.61 \\ 56.00 \pm 4.52 \\ 66.67 \pm 11.39 \\ 29.33 \pm 5.22 \end{array}$	$\begin{array}{c} \textbf{97.33} \pm \textbf{2.61} \\ 18.67 \pm 2.61 \\ 5.33 \pm 2.62 \\ 26.67 \pm 14.55 \end{array}$	$\begin{array}{c} 34.67 \pm 10.45 \\ \textbf{53.33} \pm \textbf{6.91} \\ 12.00 \pm 4.52 \\ 12.00 \pm 0 \end{array}$	$23.61 \pm 5.44 \\ 0 \\ 0 \\ 0 \\ 0 \\ 0$	$\begin{array}{c} \textbf{26.67} \pm \textbf{13.82} \\ 0 \\ 0 \\ 0 \\ 0 \end{array}$	$\begin{array}{c} \textbf{42.67} \pm \textbf{9.42} \\ 8.00 \pm 4.52 \\ 0 \\ 0 \end{array}$
Discrete Expert		98.67	100	74.6	56	72	90.6

Table 4. Detailed performance comparisons on RL benchmark. Success rate (%) on 25 tests v.s. the number of demonstration episodes (1, 5, 10) used in training. Results are averaged over 3 runs. Even with only 5 demos, our method can outperform existing baselines by a significant margin.

### 6.2 Hyperparameters

There are a total of 82M trainable parameters, where each point cloud encoder has 27.2M trainable parameters and the generation model has 27.7M trainable parameters. We set the initial learning rate as  $10^{-4}$  and gradually decayed the learning rate by 0.998 every 100 SDG steps. The model was implemented with Pytorch and trained end to end.

#### 6.3 Simulated Experiments

The resolution of the images of the collected demonstrations is  $128 \times 128$ . We list our language instructions for pick, preplace and place scene generations of different tasks:

- 1. *Phone-on-Base:* "pick up the phone"; "preplace the phone above the base"; "place the phone on the base"
- 2. *Stack-Wine:* "pick up the wine by the neck"; "preplace the wine above the rack"; "place the wine on the rack"
- 3. *Put-Plate:* "pick up the phone"; "preplace the phone above the base"; "place the phone on the base"
- 4. *Put-Roll:* "pick up the toilet roll"; "preplace the toilet roll near the stand"; "place the toilet roll on the stand"
- 5. *Plug-Charger:* "pick up the power charger"; "preplace the charger near the power supply"; "plug charger in the power supply"
- 6. *Insert-Knife:* "pick up the knife"; "preplace the knife above the knife block"; 'place the knife inside the knife block"

#### 6.4 Real-robot Experiments

We used MoveIt with RRT Star as our motion planner. Our model predicts the pick pose, preplace pose and place pose and we also add prepick pose, post-pick pose and post-place pose with an offset with respect to the inferred pick and place poses along the approaching direction. The language descriptions of our real-world experiments are:

- 1. *Mug-Tree:* "pick up the green mug"; "preplace the green mug near the tree"; "place the green mug on the tree"
- 2. *Plug-Flower:* "pick up the flower"; "preplace the flower above the bottle"; "plug the flower inside the bottle"
- 3. *Pour-Ball:* "pick up the small blue cup"; "preplace the small blue cup near the green contrainer"; "pour the ball into the green container"