Josephson dynamics and localization revivals in ultradilute quantum liquids

Piotr Wysocki[©], ^{1,2} Krzysztof Jachymski, ^{2,*} Grigori E. Astrakharchik, ³ and Marek Tylutki[©], [†] Faculty of Physics, Warsaw University of Technology, Ulica Koszykowa 75, PL-00662 Warsaw, Poland ² Faculty of Physics, University of Warsaw, Pasteura 5, PL-02093 Warsaw, Poland ³ Departament de Física, Universitat Politècnica de Catalunya, E-08034 Barcelona, Spain (Dated: June 11, 2024)

A Josephson junction of an ultradilute quantum liquid is studied in a double-well potential. We analyze the dynamics as a function of the interaction strength and compare the results to the standard bosonic Josephson junction. It is found that the beyond-mean-field effects alter the dynamics, particularly in the regime, where the beyond-mean-field corrections dominate over the residual mean-field interaction. In that case, we observe nonlinear dynamics describing localization revivals instead of regular Josephson oscillations. In the regime where the ultradilute quantum liquids perform the regular Josephson oscillations, their frequency is also significantly changed in comparison with the regular Josephson junction. These results provide experimental characteristics of the ultradilute quantum liquids that contrast with the Josephson oscillations of a regular Bose-Einstein condensate.

I. INTRODUCTION

Ultracold neutral atoms have proven to be a perfect setup for studying fundamental quantum phenomena as well as a promising platform for near-term quantum devices [1, 2]. Low temperatures make quantum effects more prominent by reducing thermal fluctuations and extending the system's coherence time. A prominent and paradigmatic example is the creation of a Bose-Einstein condensate (BEC) in ultracold atomic gases [3, 4]. Quantum degenerate bosonic gases allow for remarkably simple description in terms of a macroscopic wave function which follows the nonlinear Gross-Pitaevskii equation (GPE) [5, 6]. However, the properties of the system can be far from trivial. For instance, in binary mixtures with balanced repulsive and attractive interactions near the border of stability the beyond-mean-field (BMF) effects described by the Lee-Huang-Yang (LHY) term [7, 8] become comparable in strength with the mean-field interaction. As a result, formation of a novel state of matter corresponding to an ultradilute quantum liquid rather than a gas was predicted [9]. Such states differ from the usual liquids in two key aspects, as quantum liquids (i) possess equilibrium density which is by many orders of magnitude more dilute than that of typical liquids, (ii) are fully coherent, meaning they are still described by a single condensate function. This latter feature makes quantum liquids qualitatively different, as they possess a well-defined phase absent in classical liquids. This phase coherence can potentially manifest in phase-related properties such as interference and the Josephson effect.

In finite-size systems, there is an interplay between bulk and surface energies, leading to a formation of quantum droplets, which can be formed in one-, two- and three-dimensional geometries [9, 10]. Experimental realization of quantum droplets in binary mixtures was achieved shortly after their theoretical proposal [11–15]. Due to a near cancellation of the repulsion and attraction, a separation of scales

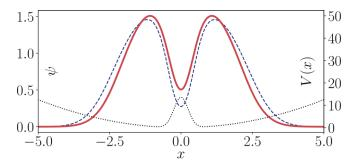


FIG. 1. Characteristic examples of the condensate function $\Psi(x)$ of a system in a double-well potential considering the case with $\delta g>0$. The dashed line represents the gas described solely by the mean-field terms, Eq. (4), while the solid line includes the beyond mean-field (BMF) correction, Eq. (2). Although the addition of the Lee-Huang-Yang (LHY) term leads only to a slight change in the density profile, it significantly affects the dynamics within the double well. Dotted line shows the potential (scale on the right)

exists, describing soft and hard modes. As a result, the energy contribution relevant for short scales can be incorporated as a local term in the Gross-Pitaevskii equation for the liquid. Furthermore, within the GPE approach, the interaction regime of a one-dimensional (1D) quantum droplet can also be parametrized by a single control parameter, i.e. the rescaled number of particles and its excitation spectrum and dynamics has nontrivial properties, as studied in Refs. [16, 17]. Quantum droplets can also arise in a bosonic systems with dipolar interactions, close to the regime in which contact repulsion is balanced by dipolar attraction, as studied extensively in recent years both theoretically and experimentally [18–24].

Studying the stationary states of quantum systems provides important insight into their properties. However, examining their dynamics allows for a deeper understanding of not only small amplitude excitations but also of the rich landscape of out-of-equilibrium phenomena, such as dynamical phase transitions [25]. One of the fundamental examples, characteristic to quantum superfluid systems, is the Josephson junction (JJ). The dynamics of Josephson junctions has been extensively studied in the context of ultracold atomic gases both

^{*} krzysztof.jachymski@fuw.edu.pl

[†] marek.tylutki@pw.edu.pl

in theory [26–28] and in experiment [29–32]. Josephson oscillations can occur between two weakly coupled superfluid systems. A simple implementation requires a double well external trapping potential which creates two superfluid pools with weak tunneling between them. Such systems are easily achievable in experiments with ultracold gases due to the precise control over the interactions and external potentials. A small imbalance in the population of the two wells leads to oscillations in both particle number and relative phase with a frequency much smaller than the trap frequency, which is closely related to the excitation spectrum of the system. However, for a large initial imbalance the system enters a nonlinear dynamical regime known as a self-trapping characterized by small oscillations around a non-zero average imbalance. The mechanism behind oscillatory dynamics in JJs can be understood in terms of the two-mode model (TMM) which simplifies the description of the system to considering only two spatial modes corresponding to occupations of either of the wells [27]. Its validity has been the subject of detailed studies [33, 34]. A more detailed description of Josephson oscillations can be inferred from the Bogoliubov excitation spectrum, where the Josephson oscillations are related to the first antisymmetric mode [35–37]. Besides, there were numerous numerical studies of the Josephson dynamics and the dynamical phase diagram both in bosonic and in fermionic systems [38–40].

A renewed interest in Josephson dynamics is brought by the recent experimental realization of the self-assembled JJ, in which two or more weakly coupled superfluids are formed spontaneously by the periodic density modulation of a supersolid [41, 42]. In this system, Josephson effect provides an opportunity to directly estimate the superfluid fraction. This calls for a better understanding of the dynamics of the Josephson oscillations in the context of quantum liquids and the role played by the BMF corrections.

In this work, we consider a simple scenario of a junction based on a one-dimensional ultracold dilute quantum liquid formed by an unpolarized binary Bose mixture, where two bosonic species are close to the balance of attractive and repulsive contact interactions. In the regime, a liquid droplet would emerge without the presence of a potential barrier. An analogous three-dimensional system has been recently studied in Ref. [43] within the TMM approximation. Here we focus on understanding how the BMF effects affect the nature of the small-amplitude oscillations dynamics and the frequency of the oscillations in the Josephson regime; such shift in the frequencies would be a clear and experimentally measurable sign of the BMF character of the interactions.

This work is organized as follows. In Sec. II we present the mean-field model of a 1D quantum liquid and discuss the pertinent approximations, introduce the double-well external potential defining the JJ, and we arrive at the extended GPE which we subsequently solve in different interaction regimes. In Sec. III we introduce the TMM as the simplest approximation of the Josephson dynamics and derive the ordinary differential equations of the dynamical system governing the two-mode dynamics for the case of our extended GPE. In Sec. IV we introduce the Bogoliubov approximation for the

excitations in our model and in Sec. V we present and discuss the numerical results in the repulsive and attractive mean-field regime respectively. Finally, we discuss and summarize the results in Sec. VI.

II. MODEL AND METHODS

We study a 1D binary Bose mixture in a double-well potential

$$V(x) = \frac{1}{2}m\omega_{\text{ho}}^2 x^2 + V_0 e^{-2x^2/w^2},$$
 (1)

where ω_{ho} is the frequency of the harmonic trap and V_0 is the height of the potential barrier, see Fig. 1. We describe the two fully coherent condensates by mean-field condensate wave functions $\psi_{\sigma}(x,t)$ with the two species labelled as $\sigma=\uparrow,\downarrow$. The densities are given by $n_{\sigma}=|\psi_{\sigma}|^2$ and the coupling constants are denoted as $g_{\sigma\sigma}$ and $g_{\uparrow\downarrow}$ for the intraspecies and interspecies interactions respectively. In order to include the BMF correction, we follow the procedure outlined in Ref. [17]. We assume that the mixture always remains in the miscible phase. It is further assumed that the residual mean-field interaction $\delta g=g_{\uparrow\downarrow}+\sqrt{g_{\uparrow\uparrow}g_{\downarrow\downarrow}}$ is weak. In the regime of low energy excitations, where $n_{\uparrow}/n_{\downarrow}=\sqrt{g_{\downarrow\downarrow}/g_{\uparrow\uparrow}}$, the system is described by a single GPE for the mixture, which takes a dimensionless form [17]

$$i\partial_t \Psi = \left(-\frac{1}{2} \partial_x^2 + V(x) + s|\Psi|^2 - |\Psi| \right) \Psi , \qquad (2)$$

where we used the healing length as a unit of length $\xi=\pi\hbar^2\sqrt{2|\delta g|}/[m\sqrt{g_{\uparrow\uparrow}g_{\downarrow\downarrow}}(\sqrt{g_{\uparrow\uparrow}}+\sqrt{g_{\downarrow\downarrow}})]$ and $\tau=m\xi^2/\hbar$ as a unit of time. The sign of the residual interaction is denoted as $s=\mathrm{sgn}(\delta g)$. The dimensionless form for the external potential is $V(x)=\frac{1}{2}\omega_{\mathrm{ho}}x^2+V_0e^{-2x^2/w^2}$, while the frequencies are expressed in units of $1/\tau$, the potential barrier in the units of $m\xi^2/\hbar^2$ and the condensate wave function Ψ is expressed in units of $(\sqrt{g_{\uparrow\uparrow}}+\sqrt{g_{\downarrow\downarrow}})^{3/2}/[\sqrt{\pi\xi}(2|\delta g|)^{3/4}]$. The rescaled normalization plays the role of a dimensionless control parameter, which depends on the interactions and the number of particles,

$$N = \int |\Psi(x)|^2 dx \,. \tag{3}$$

For large values of N the mean-field term dominates over the LHY correction and Eq. (2) reduces to the standard GPE:

$$i\partial_t \Psi = \left(-\frac{1}{2}\partial_x^2 + V(x) + s|\Psi|^2\right)\Psi, \qquad (4)$$

with the same normalization condition, which parametrizes the interaction strength. We therefore compare the solutions of the Eq. (2) with the dynamics of a standard BEC, described by the Eq. (4). We show the example of the condensate ground states for the cases with and without the LHY term in Fig. 1.

We use characteristic values of the parameters, $\omega_{\rm ho}=1$ and w=0.5, for solving Eqs. (2) and (4), similarly to parameters commonly used to describe standard JJ (see, for example, Ref. [36]). The initial configuration for the subsequent

evolution in time is obtained as the ground state of the system either with a small offset for the barrier's position or by adding a slight linear tilt to the potential (we check our results with both methods) in order to introduce the initial imbalance $z_0 = z(0)$. The imbalance between the two wells is defined as

$$z(t) = \frac{N_L(t) - N_R(t)}{N_L(t) + N_R(t)},$$
(5)

and the number of particles in the left (right) well is calculated as $N_L(t)=\int_{-\infty}^0 |\Psi(x,t)|^2 dx$, $(N_R(t)=\int_0^\infty |\Psi(x,t)|^2 dx)$. We also calculate the relative phase defined as

$$\varphi(t) = \varphi_L(t) - \varphi_R(t) \mod 2\pi$$
, (6)

where the phases in the left (right) well are measured at the center of the corresponding well. We vary the imbalance in the entire possible range in order to scan across all dynamical regimes, from small plasma oscillations to self-trapping phenomena. However, in this article, we focus specifically on the dynamics of small amplitude oscillations. The initial state is obtained from imaginary-time evolution of Eq. (2). Afterwards, the perturbation is removed and the real-time evolution is studied.

III. TWO-MODE APPROXIMATION

The simplest approach to model the dynamics of Josephson oscillations with the potential given by Eq. (1) is to use the celebrated two-mode approximation [27], where the wave function is represented as

$$\Psi(x,t) = \Phi_L(x)c_L(t) + \Phi_R(x)c_R(t) \tag{7}$$

with $\Phi_{L/R}$ functions corresponding to the modes localized in the left and right well respectively and the complex coefficients $c_i(t)$ which in general vary with time. We determine the mode functions numerically as $\Phi_{L/R} = (\Psi_0 \pm \Psi_1)/\sqrt{2}$, where Ψ_0 , (Ψ_1) are lowest symmetric (antisymmetric) stationary solutions of the GPE (2). The ansatz in Eq. (7) leads to

$$i\partial_t c_L = E_0 c_L - J c_R + sU|c_L|^2 c_L - \alpha|c_L|c_L , \qquad (8)$$

where

$$J = -\int dx \,\Phi_L(x) \left(-\frac{1}{2} \partial_x^2 + V(x) \right) \Phi_R(x)$$

is the tunneling coefficient,

$$E_0 = -\int dx \,\Phi_L(x) \left(-\frac{1}{2} \partial_x^2 + V(x) \right) \Phi_L(x)$$

is the onsite energy, $U=\int dx\,|\Phi_L(x)|^4$ describes the interactions, $\alpha=\int dx\,|\Phi_L(x)|^3$ stems from the beyond-mean-field correction, and we neglected all interaction terms between different modes. The equation for c_R is analogous to Eq. (8). We express c_i in terms of its phase and absolute value $c_i(t)=\sqrt{N_i(t)}\exp(i\varphi_i(t))$ and calculate the imbalance z(t)

as in Eq. (5) and the relative phase $\varphi(t)$ as in Eq. (6). Linearization of the resulting equations, i.e. assuming $z\ll 1$ and $\varphi\ll 1$, leads to

$$\partial_t z = 2J\varphi(t) \tag{9a}$$

$$\partial_t \varphi = -\left(2J + sNU - \alpha\sqrt{N/2}\right)z(t)$$
. (9b)

The imbalance z(t), Eq. (5), obeys the harmonic oscillator equation, $\ddot{z}(t) + \omega_J^2 z(t) = 0$, and should therefore perform harmonic oscillations with the Josephson frequency, which yields

$$\omega_J = \sqrt{2J\left(2J + sNU - \alpha\sqrt{N/2}\right)} \ . \tag{10}$$

The above result reduces to the well known formula

$$\omega_J = \sqrt{2J(2J + sNU)} \,, \tag{11}$$

when the LHY correction is absent. The immediate observation is that the presence of the LHY correction makes the Josephson frequency in Eq. (10) slightly smaller than the mean field prediction given in Eq. (11) provided the same barrier height is used. Indeed, it is known that for the Josephson junction in the mean-field BEC the threshold for observing the self-trapped regime z_c decreases with N and is given by $z_c = 2\sqrt{2KNU} - 4K^2/(NU)$ [37].

IV. BOGOLIUBOV EXCITATIONS

A more precise estimation of the Josephson frequency can be obtained through the analysis of the Bogoliubov excitation spectrum. We consider a small perturbation $\delta\Psi(x,t)$ of the symmetric (i.e. unpolarized) lowest energy state $\Psi_0(x)$ and expand the wave function as $\Psi(x,t)=e^{-i\mu t}\Psi_0(x)+\delta\Psi(x,t)$ up to linear terms in $\delta\Psi$.

Then expanding the perturbation into modes as

$$\delta\Psi(x,t) = \sum_{\eta} \left(u_{\eta}(x)e^{-i(\mu+\omega_{\eta})t} + v_{\eta}^{*}(x)e^{-i(\mu-\omega_{\eta})t} \right)$$
(12)

leads to the Bogoliubov-de Gennes (BdG) equations in the form

$$\begin{pmatrix} K - \omega_{\eta} & L \\ L & K + \omega_{\eta} \end{pmatrix} \begin{pmatrix} u(x) \\ v(x) \end{pmatrix} = 0, \qquad (13)$$

where $u_{\eta}(x)$ and $v_{\eta}(x)$ are the wave functions of the Bogoliubov modes. The operators in the BdG matrix take the form

$$K = -\frac{1}{2}\partial_x^2 - \mu + 2s\Psi_0^2 - \frac{3}{2}\Psi_0$$
 (14a)

$$L = s\Psi_0^2 - \frac{1}{2}\Psi_0 \tag{14b}$$

when the LHY term is included [17]. When the LHY correction is absent, these expressions simplify as $K=-\partial_x^2/2-\mu+2s\Psi_0^2$ and $L=s\Psi_0^2$.

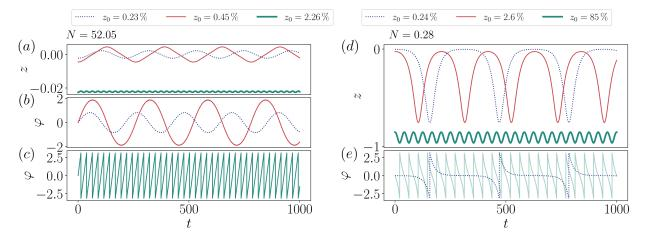


FIG. 2. Time dependent GPE simulations in the repulsive regime, $\delta g>0$ with the LHY correction ($V_0=10\mu$ in all plots). The first column reports the results for a large normalization, N=52.05. Panel (a) demonstrates z(t) for two cases of Josephson oscillations (blue dotted and red solid lines) and self-trapping (thick cyan line). The bottom panels demonstrate respectively $\varphi(t)$ in the Josephson regime (b) and $\varphi(t)$ for the self-trapped dynamics (c); same colours apply. Here for small initial imbalance we observe the regular plasma oscillations and the self-trapped regime is easily accessible when the imbalance grows above a certain threshold. The second column shows the imbalance z(t) (d) and relative phase $\varphi(t)$ (e) for small normalization N=0.28. The localization-revival dynamics is observed for small initial imbalance z_0 (red solid and dotted blue lines). For large z_0 the system enters the self-trapped regime (thick cyan line). The corresponding phase dynamics is shown with same colours.

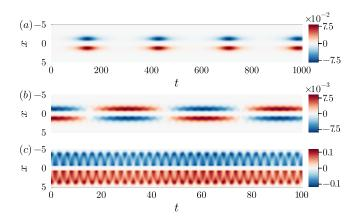


FIG. 3. Space-time plot showing the dynamics in three different regimes for the repulsive interactions, $\delta g>0$, with the LHY term: (a) N=0.28, (b) N=2.28, (c) N=52.05 and for $z_0\approx 1\,\%$. The colour scale represents the deviation from the equilibrium density during the time evolution, i.e. $|\Psi(x,t)|^2 - |\Psi_0(x)|^2$, where Ψ_0 is the lowest energy symmetric solution of the GPE.

The Josephson frequency ω_J is given by the first nonzero excitation frequency above the Goldstone mode, i.e. $\omega_J=\omega_1$, as the first antisymmetric mode corresponds to the oscillatory motion between the two wells. It is well known that the Bogoliubov spectrum gives a better estimation of the Josephson frequency than the TMM [36]. The appearance of imaginary frequencies in the spectrum is a hallmark of an instability of the underlying state around which the expansion is performed and the presence of a true ground state with a lower energy. In this case the dynamics is analysed with respect to the false ground state.

V. RESULTS

A. Repulsive Interactions

We first analyse the dynamics of Eq. (2) with repulsive overall mean-field interactions, i.e. $\delta g > 0$, which is the regime where the Josephson dynamics is typically considered, and we study the role played by the BMF fluctuations. In the standard JJ, for a small initial imbalance z_0 the system performs plasma oscillations, i.e. the imbalance oscillates symmetrically around zero, and the phase difference between the wells shows the same behaviour. This regime is well understood in terms of small amplitude oscillations, as is clear from the Bogoliubov analysis (see also subsequent paragraphs). When the initial z_0 grows above a certain threshold, the system enters the dynamical regime of highly non-linear oscillations, where the average occupation of one well is larger than the occupation of the other, and the system performs oscillations around this average imbalance. This regime is known as a self-trapping; a characteristic feature of this regime is that the relative phase $\varphi(t)$ grows linearly with time.

The inclusion of the BMF correction, shows that for intermediate to large (rescaled) particle number the system follows the behavior described above with only quantitative corrections. We plot the time dependence of z(t) in Fig. 2(a) for two cases in the Josephson regime (dotted blue and solid red lines) and one in the self-trapping regime (solid cyan line). The dynamics of the relative phase is shown in Fig. 2(b),(c) with the same colours as in panel (a). We also present the time evolution of the entire density distribution by plotting the deviation from the unpolarized density, $|\Psi(x,t)|^2 - |\Psi_0(x)|^2$, where $\Psi_0(x) = \Psi_0(-x)$ is the lowest energy symmetric wave function, in Fig. 3(b) and (c) respectively for the Josephson dy-

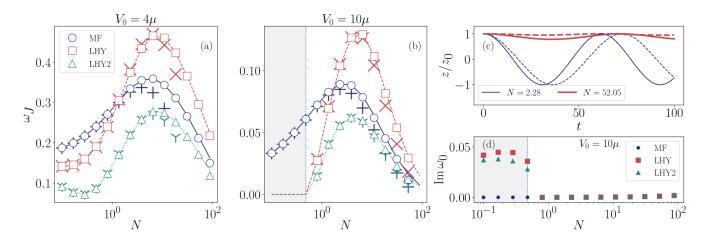


FIG. 4. Josephson frequencies for the overall repulsive mean-field interaction $\delta g>0$ for two barrier heights: (a) $V_0=4\mu$ and (b) $V_0=10\mu$. In both panels we show the solutions for the pure mean-field case (MF), Eq. (4), the case with the LHY correction, Eq. (2), (LHY) and the case with the LHY correction but with the barrier that is the same as for the mean-field case, in the units of Eq. (2) (LHY2). Empty markers correspond to fits to the solutions of time-dependent GPE (2): blue circles (MF), red squares (LHY) and cyan triangles (LHY2). Lines correspond to the Bogoliubov frequencies: blue solid (MF), red dashed (LHY) and cyan dotted (LHY2) respectively. Finally the results of the TMM, that is with the LHY term, Eq. (10), and without, Eq. (11), are shown with blue pluses (+), red crosses (×) and cyan γ 's respectively for MF, LHY and LHY2. Note that in the regime of localization-revival dynamics, marked as a grey shaded area, the Bogoliubov spectrum gives $\omega_J=0$. In panel (c) we present two generic examples of time evolution of the imbalance rescaled to its initial value: $z(t)/z_0$ for the Josephson (blue) and self-trapped (red thick line) regimes both with the BMF interaction (solid lines) and without (dashed lines). The simulation parameters correspond to those from panel (b), that is $V_0=10\mu$. Finally, in panel (d) we show the imaginary part of the first (i.e. symmetric) excitation frequency corresponding to $V_0=10\mu$ that becomes purely imaginary in the regime of localization-revival dynamics for the quantum liquid (LHY and LHY2). The border between the Josephson and localization-revival (shaded area) regimes is shown as dotted vertical line. When the BMF interaction is absent, the frequencies are real across the entire interaction regime (MF).

namics for intermediate N and for the self-trapped dynamics for large N. The retrieval of these two regimes, present in the standard bosonic JJ, is explained by the large N, which leads to a strong mean-field interaction term that dominates over the BMF correction.

The difference between the dynamics of a quantum liquid and a mean-field condensate becomes evident for small N, where instead it is the LHY term that dominates over the mean-field interaction. In this regime, for small initial imbalance we observe a completely different dynamics, which consists of a periodic recurrence of large-amplitude imbalance between the two wells intermitted with intervals of nearly symmetric occupations. Note that the revivals take place on a different timescale as compared to the regular Josephson oscillations. This localization-revival dynamics resembles the dynamics of the Jaynes-Cummings model. Using the two-mode approximation and expanding the wave function into components with varying population imbalance, i.e. $|n, N-n\rangle$ with n bosons in the left and N-n in the right well would indeed lead to similar time evolution equations with revivals stemming from interference of different occupation numbers. Similar dynamics has been studied for a weakly attractive BEC in a double well potential [44]. Note that here the LHY attraction indeed overcomes weakly repulsive mean-field term, which makes a formation of a bright soliton possible. We plot the time dependence of the imbalance, z(t), for a trap with the barrier height of $V_0 = 10\mu$ in Fig. 2(d) for three different z_0 , and the corresponding phase difference in Fig. 2(e). It becomes clear that when the initial imbalance is small, its

subsequent dynamics undergoes periodic localization in one of the wells. However, when the initial imbalance exceeds a certain threshold, it enters the self-trapped regime with visibly different dynamics. To clearly visualize the time evolution of the entire density distribution, we plot the deviation of the density from its symmetric equilibrium in colour in Fig. 3(a). One can clearly see the periodic but nonlinear dynamics of localization revivals.

Next, we focus on the Josephson regime studying the role of the BMF corrections on the Josephson plasma oscillations. To this end, we extract the frequencies of Josephson oscillations from our time-dependent simulations of Eq. (2) and compare the results obtained both with and without the LHY term. In order to make our comparison comprehensive and reliably compare the results with different N, which we vary in a wide range between $N=10^{-1}$ and $N=10^2$, we decide to first measure the barrier height against the chemical potential. Then, we also perform the third series of simulations, for which we evolve Eq. (2), but we fix the barrier height to that from the simulation of Eq. (4) with the same N. These results are shown in Fig. 4(a) for a relatively low barrier, $V_0=4\mu$, and in Fig. 4(b) for a larger barrier, $V_0=10\mu$.

For low barrier heights, in out example example for $V_0 = 4\mu$, we observe Josephson oscillations across the entire range of particle number N regardless of whether we deal with a quantum liquid or a regular BEC. In Fig. 4(a) we show the results of the evolution of the GPE for a liquid, Eq. (2) with red squares (labeled as LHY) and the standard mean-field GPE, Eq. (4), with blue circles (labelled as MF), and the result of

Eq. (2) but for the same barrier height that we had for Eq. (4) with cyan triangles (labelled as LHY2). It becomes clear that the presence of the LHY term, although moderately manifested in the density profiles (see Fig. 1 for the wave function profiles), significantly modifies the Josephson frequencies. For the sake of completeness, we also calculate the Josephson frequencies from the TMM with the LHY term, Eq. (10), and without, Eq. (11), and we show the results with markers: blue pluses (+), red crosses (\times) and cyan Y's (Y) for the same three cases respectively. Finally, we compare the results with the calculation of the Bogoliubov spectrum, which we mark with blue solid, red dashed and cyan dotted lines respectively for the three cases. It is clear that for small to intermediate N all three methods give the same frequencies and the discrepancies between the TMM and the two other methods appear for large N, where the nonlinearities start playing an important role and in agreement with the observations of Ref. [36] for a regular GPE.

For larger barriers, such as $V_0=10\mu$ in our example, the effect of the LHY term becomes more pronounced and might result in a qualitatively different behaviour. For intermediate and large N we observe regular Josephson dynamics as we did for the lower barrier, and all three methods of calculating the Josephson frequencies give similar results (see also Fig. 4(c) for z(t) as a function of time). However, the difference becomes dramatic in the small interaction regime, $N \ll 1$, where the presence of the LHY correction has a profound effect on the oscillation dynamics. In that case the system enters the localization-revival regime shown as a grey area in Fig. 4(b). It is remarkable, that in this regime the Bogoliubov analysis gives a zero frequency corresponding to the first antisymmetric mode (oscillations), see red dashed and cyan dotted lines in Fig. 4(b). Moreover, the frequency of the Goldstone mode acquires a finite value and becomes imaginary clearly showing the instability of this state, as shown in Fig. 4(d). Note, that this is another striking difference between the nature of the localization-revival dynamics and the selftrapping. Such behaviour can be further explained by studying how the actual ground state changes when N decreases below this threshold value. It turns out, in agreement with the Bogoliubov analysis, that the symmetric, unpolarized solution no longer corresponds to a stable energy minimum, but the true ground state becomes polarized, as shown in Fig. 5. The energy of the unpolarized state is larger than the ground state energy exactly below the same value of N for which we observe the transition to the localization-revival dynamics. The ground states are shown in insets: Fig. 5(a) for the polarized phase (small N) and Fig. 5(b) for the unpolarized phase (large N).

B. Attractive Interactions

Finally, we analyze the dynamics of the oscillations for the attractive mean-field interaction, i.e. $\delta g < 0$. In contrast to the procedure used in the repulsive case studied in the previous section, we maintain a constant barrier height in units of Eq. (2), rather than keeping the V_0/μ ratio fixed (but in

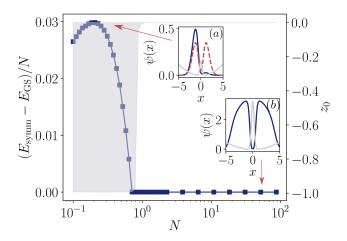


FIG. 5. The difference between the energy of an unpolarized solution and the ground state energy per particle, $(E_{\rm symm}-E_{\rm GS})/N$, for the same parameters as in Fig. 4(b), that is $V_0=10\mu$ and $\delta g>0$ (the blue squares and line). The corresponding polarization (imbalance) of the ground state is shown as a gray shade with a scale on the right axis. Below the critical N the ground state becomes highly polarized (localization) and the unpolarized state is unstable. These results remain in agreement with the Bogoliubov spectrum and time dynamics. The insets show (a) the wave functions of the polarized ground state (blue solid line) and unpolarized unstable state for the localization regime and (b) the unpolarized ground state (blue solid line) for the Josephson regime. For clarity the shape of the potential is also shown (grey line, not in scale)

a wide range corresponding to $V_0/\mu \approx 10$), as the chemical potential changes very rapidly in the attractive case. In the absence of the BMF correction and for sufficiently low particle numbers, the dynamics of the system is characterized by low-frequency Josephson oscillations. Again, we calculate the Josephson frequencies solving the time-dependent GPE (4) and from the TMM, Eq. (11) and finally as the first antisymmetric Bogoliubov excitation. We find a very good agreement between all three approaches, and the results are presented in Fig. 6(c) with a blue line for the Bogoliubov frequency, circles for the GPE solution and red crosses for the TMM (the scale is given by the vertical axis on the left). We also plot the imaginary part of the frequency of the lowest symmetric mode frequency with a dashed orange line (scale on the right). Since in that case the mean-field interaction is attractive, the transition to localization occurs even in the absence of the BMF correction [45]. The mechanism resembles that of the repulsive mean-field case: above a certain threshold, the attraction becomes sufficiently strong to destabilize the unpolarized state towards the true ground state, which becomes polarized (see Fig. 6(a) for the wave function profiles). This effect does not depend strongly on V_0 as shown in a phase diagram in Fig. 6(b).

The presence of the LHY term makes the ultradilute quantum liquid with attractive interactions always localize regardless of the interaction regime. In this case the LHY correction is strong enough to compensate for the weak mean-field attraction in the small N regime. The results of the Bogoliubov

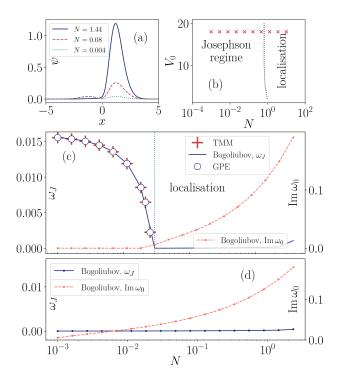


FIG. 6. Results for the overall attractive mean-field interaction, $\delta g < 0$. (a) The wave functions for three different N for the case of the standard mean-field GPE (4) without the LHY term. (b) Phase diagram corresponding to GPE without the LHY terms, Eq. (4), in the small-amplitude oscillations regime, i.e. the Josephson dynamics vs the localization - revival dynamics. Crosses correspond to the parameters we chose for panels (c) and (d). (c) Calculated frequencies of the Josephson oscillations of the Eq. (4) as a function of N: GPE (circles), TMM (crosses), Bogoliubov frequency (lines). The scale is on the left. The orange dashed line shows the imaginary part of the lowest (symmetric) mode frequency, where a non-zero value signifies the presence of the instability (scale on the right). (d) Same as in panel (c) but for the case with the BMF correction, i.e. Eq (2).

spectrum calculation are depicted in Fig 6(d). As shown, the Josephson frequency remains zero across the entire range of N (solid blue line, scale on the left) while the imaginary part of the frequency of the lowest symmetric mode is nonzero

everywhere (dashed orange line, scale on the right). In the regime of small interactions, where the LHY term dominates, the system asymptotically approaches the pure LHY liquid obtained in Ref. [46]; therefore, the JJ under these conditions can be another way of testing the LHY quantum liquid experimentally, and the physics governed by corrections beyond the LHY term.

VI. CONCLUSIONS

In conclusion, we analyzed the small-amplitude oscillations of the bosonic JJ for an ultradilute quantum liquid and compared the results with that of the usual BEC governed by the GPE. This allowed us to investigate the role of the BMF corrections on the Josephson dynamics. The results indicate that apart from the regular Josephson oscillations there is a highly nonlinear regime corresponding to localization-revival dynamics. This regime emerges in quantum liquids either when the overall mean-field interaction is repulsive for weak interactions or when it is attractive for any interaction strength.

When an ultradilute liquid stays in the regime of regular Josephson oscillations, its frequencies differ significantly from those of a regular BEC, providing yet another way of characterizing the ultradilute liquids in the experiment. Such an experiment should be possible to perform, for instance with the conditions of Refs. [11, 12] or in a pure LHY quantum liquid, such as the one reported in Ref. [46]. Our study also sets the stage for more complex scenarios, such as those involving dipolar gases, where a self-organized JJ was recently observed [42] and contributed to the development of atomtronic applications.

Acknowledgements — This work was supported by the Polish National Science Center (NCN), Contract No. UMO-2019/35/D/ST2/00201 (M.T. and P.W.) and 2020/37/B/ST2/00486 (K.J.). G.E.A. acknowledges financial support from Ministerio de Ciencia e Innovación MCIN/AEI/10.13039/501100011033 (Spain) under Grant No. PID2020-113565GB-C21 and from AGAUR-Generalitat de Catalunya Grant No. 2021-SGR-01411.

^[1] F. Schäfer, T. Fukuhara, S. Sugawa, Y. Takasu, and Y. Takahashi, Tools for quantum simulation with ultracold atoms in optical lattices, Nature Reviews Physics 2, 411 (2020).

^[2] L. Amico, M. Boshier, G. Birkl, A. Minguzzi, C. Miniatura, L.-C. Kwek, D. Aghamalyan, V. Ahufinger, D. Anderson, N. Andrei, et al., Roadmap on atomtronics: State of the art and perspective, AVS Quantum Science 3 (2021).

^[3] W. Ketterle, Nobel lecture: When atoms behave as waves: Bose-einstein condensation and the atom laser, Rev. Mod. Phys. 74, 1131 (2002).

^[4] E. A. Cornell and C. E. Wieman, Nobel lecture: Bose-einstein condensation in a dilute gas, the first 70 years and some recent experiments, Rev. Mod. Phys. 74, 875 (2002).

^[5] F. Dalfovo, S. Giorgini, L. P. Pitaevskii, and S. Stringari, Theory of bose-einstein condensation in trapped gases, Reviews of modern physics 71, 463 (1999).

^[6] L. P. Pitaevskii and S. Stringari, Bose-Einstein Condensation and Superfluidity, edited by O. U. Press (2016).

^[7] T. D. Lee, K. Huang, and C. N. Yang, Eigenvalues and eigenfunctions of a Bose system of hard spheres and its low-temperature properties, Phys. Rev. 106, 1135 (1957).

^[8] N. M. Hugenholtz and D. Pines, Ground-state energy and excitation spectrum of a system of interacting bosons, Phys. Rev. 116, 489 (1959).

^[9] D. S. Petrov, Quantum mechanical stabilization of a collapsing bose-bose mixture, Phys. Rev. Lett. 115, 155302 (2015).

- [10] D. Petrov and G. Astrakharchik, Ultradilute low-dimensional liquids, Physical review letters 117, 100401 (2016).
- [11] C. R. Cabrera, L. Tanzi, J. Sanz, B. Naylor, P. Thomas, P. Cheiney, and L. Tarruell, Quantum liquid droplets in a mixture of Bose-Einstein condensates, Science 359, 301 (2018).
- [12] P. Cheiney, C. R. Cabrera, J. Sanz, B. Naylor, L. Tanzi, and L. Tarruell, Bright soliton to quantum droplet transition in a mixture of Bose-Einstein condensates, Phys. Rev. Lett. 120, 135301 (2018).
- [13] G. Semeghini, G. Ferioli, L. Masi, C. Mazzinghi, L. Wolswijk, F. Minardi, M. Modugno, G. Modugno, M. Inguscio, and M. Fattori, Self-bound quantum droplets in atomic mixtures, Phys. Rev. Lett. 120, 235301 (2018).
- [14] G. Ferioli, G. Semeghini, L. Masi, G. Giusti, G. Modugno, M. Inguscio, A. Gallemí, A. Recati, and M. Fattori, Collisions of self-bound quantum droplets, Phys. Rev. Lett. 122, 090401 (2019).
- [15] C. D'Errico, A. Burchianti, M. Prevedelli, L. Salasnich, F. Ancilotto, M. Modugno, F. Minardi, and C. Fort, Observation of quantum droplets in a heteronuclear bosonic mixture, Phys. Rev. Research 1, 033155 (2019).
- [16] G. E. Astrakharchik and B. A. Malomed, Dynamics of onedimensional quantum droplets, Phys. Rev. A 98, 013631 (2018).
- [17] M. Tylutki, G. E. Astrakharchik, B. A. Malomed, and D. S. Petrov, Collective excitations of a one-dimensional quantum droplet, Phys. Rev. A 101, 051601 (2020).
- [18] H. Kadau, M. Schmitt, M. Wenzel, C. Wink, T. Maier, I. Ferrier-Barbut, and T. Pfau, Observing the rosensweig instability of a quantum ferrofluid, Nature 530, 194 (2016).
- [19] I. Ferrier-Barbut, H. Kadau, M. Schmitt, M. Wenzel, and T. Pfau, Observation of quantum droplets in a strongly dipolar Bose gas, Phys. Rev. Lett. 116, 215301 (2016).
- [20] L. Chomaz, S. Baier, D. Petter, M. J. Mark, F. Wächtler, L. Santos, and F. Ferlaino, Quantum-fluctuation-driven crossover from a dilute bose-einstein condensate to a macrodroplet in a dipolar quantum fluid, Phys. Rev. X 6, 041039 (2016).
- [21] F. Wächtler and L. Santos, Quantum filaments in dipolar Bose-Einstein condensates, Phys. Rev. A 93, 061603 (2016).
- [22] F. Wächtler and L. Santos, Ground-state properties and elementary excitations of quantum droplets in dipolar Bose-Einstein condensates, Phys. Rev. A 94, 043618 (2016).
- [23] R. N. Bisset, R. M. Wilson, D. Baillie, and P. B. Blakie, Ground-state phase diagram of a dipolar condensate with quantum fluctuations, Phys. Rev. A 94, 033619 (2016).
- [24] I. Ferrier-Barbut, M. Wenzel, F. Böttcher, T. Langen, M. Isoard, S. Stringari, and T. Pfau, Scissors mode of dipolar quantum droplets of dysprosium atoms, Phys. Rev. Lett. 120, 160402 (2018).
- [25] M. Heyl, Dynamical quantum phase transitions: a review, Reports on Progress in Physics 81, 054001 (2018).
- [26] J. Javanainen, Oscillatory exchange of atoms between traps containing bose condensates, Phys. Rev. Lett. 57, 3164 (1986).
- [27] A. Smerzi, S. Fantoni, S. Giovanazzi, and S. R. Shenoy, Quantum coherent atomic tunneling between two trapped bose-einstein condensates, Phys. Rev. Lett. 79, 4950 (1997).
- [28] F. Meier and W. Zwerger, Josephson tunneling between weakly interacting bose-einstein condensates, Phys. Rev. A 64, 033610 (2001)
- [29] M. Albiez, R. Gati, J. Fölling, S. Hunsmann, M. Cristiani, and M. K. Oberthaler, Direct observation of tunneling and nonlinear self-trapping in a single bosonic josephson junction, Phys. Rev.

- Lett. 95, 010402 (2005).
- [30] G. Valtolina, A. Burchianti, A. Amico, E. Neri, K. Xhani, J. A. Seman, A. Trombettoni, A. Smerzi, M. Zaccanti, M. Inguscio, and G. Roati, Josephson effect in fermionic superfluids across the bec-bcs crossover, Science 350, 1505 (2015).
- [31] G. Spagnolli, G. Semeghini, L. Masi, G. Ferioli, A. Trenkwalder, S. Coop, M. Landini, L. Pezzè, G. Modugno, M. Inguscio, A. Smerzi, and M. Fattori, Crossing over from attractive to repulsive interactions in a tunneling bosonic josephson junction, Phys. Rev. Lett. 118, 230403 (2017).
- [32] T. Zhang, M. Maiwöger, F. Borselli, Y. Kuriatnikov, J. Schmiedmayer, and M. Prüfer, Squeezing oscillations in a multimode bosonic josephson junction, Phys. Rev. X 14, 011049 (2024).
- [33] D. Ananikian and T. Bergeman, Gross-pitaevskii equation for bose particles in a double-well potential: Two-mode models and beyond, Phys. Rev. A 73, 013604 (2006).
- [34] B. Juliá-Díaz, J. Martorell, M. Melé-Messeguer, and A. Polls, Beyond standard two-mode dynamics in bosonic josephson junctions, Phys. Rev. A 82, 063626 (2010).
- [35] S. A. Morgan, S. Choi, K. Burnett, and M. Edwards, Nonlinear mixing of quasiparticles in an inhomogeneous bose condensate, Phys. Rev. A 57, 3818 (1998).
- [36] A. Burchianti, C. Fort, and M. Modugno, Josephson plasma oscillations and the gross-pitaevskii equation: Bogoliubov approach versus two-mode model, Phys. Rev. A 95, 023627 (2017).
- [37] S. Martínez-Garaot, G. Pettini, and M. Modugno, Nonlinear mixing of bogoliubov modes in a bosonic josephson junction, Phys. Rev. A 98, 043624 (2018).
- [38] D. M. Jezek, P. Capuzzi, and H. M. Cataldo, Two-mode effective interaction in a double-well condensate, Phys. Rev. A 87, 053625 (2013).
- [39] K. Xhani, L. Galantucci, C. F. Barenghi, G. Roati, A. Trombettoni, and N. P. Proukakis, Dynamical phase diagram of ultracold josephson junctions, New Journal of Physics 22, 123006 (2020).
- [40] G. Wlazłowski, K. Xhani, M. Tylutki, N. P. Proukakis, and P. Magierski, Dissipation mechanisms in fermionic josephson junction, Phys. Rev. Lett. 130, 023003 (2023).
- [41] M. Wenzel, F. Böttcher, T. Langen, I. Ferrier-Barbut, and T. Pfau, Striped states in a many-body system of tilted dipoles, Phys. Rev. A 96, 053630 (2017).
- [42] G. Biagioni, N. Antolini, B. Donelli, L. Pezzè, A. Smerzi, M. Fattori, A. Fioretti, C. Gabbanini, M. Inguscio, L. Tanzi, and G. Modugno, Measurement of the superfluid fraction of a supersolid by josephson effect, Nature 629, 773 (2024).
- [43] Z.-Y. Liu, A.-C. Ji, and Q. Sun, Fluctuation-driven self-trapping in bose-bose mixtures, Phys. Rev. Res. 6, 013014 (2024).
- [44] K. Pawłowski, P. Ziń, K. Rzążewski, and M. Trippenbach, Revivals in an attractive bose-einstein condensate in a double-well potential and their decoherence, Physical Review A 83, 033606 (2011)
- [45] A. Trenkwalder, G. Spagnolli, G. Semeghini, S. Coop, M. Landini, P. Castilho, L. Pezzè, G. Modugno, M. Inguscio, A. Smerzi, and M. Fattori, Quantum phase transitions with parity-symmetry breaking and hysteresis, Nature Physics 12, 826 (2016).
- [46] T. G. Skov, M. G. Skou, N. B. Jørgensen, and J. J. Arlt, Observation of a lee-huang-yang fluid, Phys. Rev. Lett. 126, 230404 (2021).