PLDNet: PLD-Guided Lightweight Deep Network Boosted by Efficient Attention for Handheld Dual-Microphone Speech Enhancement

Nan Zhou¹, Youhai Jiang¹, Jialin Tan¹, Chongmin Qi¹

¹Shenzhen Transsion Holdings Co., Ltd, Shanghai Branch, China

{nan.zhou, youhai.jiang, jialin.tan, chongming.qi}@transsion.com

Abstract

Low-complexity speech enhancement on mobile phones is crucial in the era of 5G. Thus, focusing on handheld mobile phone communication scenario, based on power level difference (PLD) algorithm and lightweight U-Net, we propose PLD-guided lightweight deep network (PLDNet), an extremely lightweight dual-microphone speech enhancement method that integrates the guidance of signal processing algorithm and lightweight attention-augmented U-Net. For the guidance information, we employ PLD algorithm to pre-process dualmicrophone spectrum, and feed the output into subsequent deep neural network, which utilizes a lightweight U-Net with our proposed gated convolution augmented frequency attention (GCAFA) module to extract desired clean speech. Experimental results demonstrate that our proposed method achieves competitive performance with recent top-performing models while reducing computational cost by over 90%, highlighting the potential for low-complexity speech enhancement on mobile phones. Index Terms: low complexity, power level difference, attention, dual microphone, speech enhancement

1. Introduction

Noise reduction represents a thoroughly explored domain within signal processing, characterized by a rich tapestry of prior research. Numerous conventional monaural methods have been developed over the years, utilizing robust noise estimation models [1, 2, 3]. However, dual-microphone speech enhancement methods demonstrate greater robustness in addressing transient noise and interference concurrently with stationary noise. Thus, they have attracted significant research attention. For example, researchers have proposed and developed power level difference (PLD) algorithms, which leverage the power variance of received dual-microphone signals to mitigate both stationary and non-stationary noise [4, 5, 6, 7]. Additionally, coherence function based approaches have proven popular for suppressing noise and interference [8, 9]. Other widely used techniques in dual-microphone speech enhancement include beamforming-based methods such as minimum variance distortionless response (MVDR) [10, 11] and generalized sidelobe canceler (GSC) [12].

Over the past decade, there has been a proliferation of deep learning based monaural speech enhancement algorithms [13, 14, 15, 16, 17] which have achieved state-of-the-art performance. For dual-microphone speech enhancement, Tan et al. explored a real-time approach using densely-connected convolutional recurrent network (DC-CRN) and obtained notable results [18]. Subsequently, Xu et al. further advanced the field by utilizing multi-head cross-attention (MHCA) mechanism [19]. Additionally, we observe that the multi-scale temporal frequency convolutional network with axial attention (MTFAA-Net) demonstrated remarkable performance in the L3DAS22 3D speech enhancement challenge [17].

Recently, there has been a trend to combine signal processing and deep learning approaches for speech enhancement. For example, an adaptive linear filter is often placed before a deep neural network (DNN) to perform acoustic echo cancellation [17]. Additionally, a hybrid approach integrating a Kalman filter and a recurrent neural network (RNN) was proposed by [20] and demonstrated greatly improved echo cancellation performance with low computational cost. Furthermore, an iterative refinement approach combining a DNN and a multiframe multi-channel Wiener filter (mfMCWF) achieved first place in the L3DAS22 3D speech enhancement challenge [21]. Compared to pure deep learning approaches [17, 22], these hybrid techniques can promise better or competitive performance with reduced computational complexity, owing to the integration of signal processing priors.

In this study, for the handheld mobile phone communication scenario, we propose a low-complexity dual-microphone speech enhancement method by integrating signal processing and deep learning approaches. For this application scenario, the vocal component captured by the primary microphone is substantially stronger than that of the secondary microphone. For the signal processing guidance, we employ a PLD-based algorithm to pre-process the dual-microphone spectrum. We then utilize a lightweight U-Net with our proposed gated convolution augmented frequency attention (GCAFA) module to extract the desired clean speech. Experimental results demonstrate that our proposed method can achieve competitive performance with recent top-performing models while reducing computational cost by over 90%. This highlights the potential of PLDNet for lowcomplexity speech enhancement on mobile phones.

2. PLDNet

2.1. Signal Model

We define the signal model in the time-frequency (T-F) domain as:

$$Y_m(k,\ell) = X_m(k,\ell) + V_m(k,\ell) + U_m(k,\ell)$$

= $X_m(k,\ell) + N_m(k,\ell), (m = 1,2)$ (1)

where $Y_m(k, \ell)$, $X_m(k, \ell)$ and $N_m(k, \ell)$ are spectral coefficients of received, desired and undesired signals, respectively. $V_m(k, \ell)$ and $U_m(k, \ell)$ are stationary noise signal and transient interference signal. Furthermore, k and ℓ are the frequency and time indices, whereas m = 1 corresponds to the primary microphone and m = 2 to the secondary microphone.

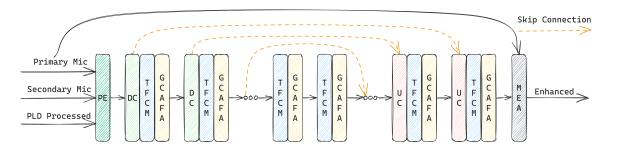


Figure 1: Diagram of PLDNet.

Table 1: Values of the constants used in the PLD-based preprocessing algorithm.

$k_{low} = 8$	$k_{high} = 113$	$\gamma_{thresh} = 1.69$	$\tilde{\psi}_{thresh} = 0.25$
$\kappa_{low} = 1.5$	$\kappa_{high} = 3$	$\gamma_{low} = 1$	$\gamma_{high} = 4.6$

2.2. PLD-based Pre-processing

Drawing conceptual inspiration from GSC postfiltering algorithm [23], our PLD-based pre-processing algorithm consists of two main components: a stationary noise estimator [3] and a dual-channel collaborative noise reduction module. After obtaining an estimation for the stationary noise power spectrum $\lambda_m(k, \ell)$ using the noise estimation algorithm [3], we calculate the posterior SNR $\gamma_m(k, \ell)$ of each microphone as:

$$\gamma_m(k,\ell) = \frac{|Y_m(k,\ell)|^2}{\lambda_m(k,\ell)} \tag{2}$$

Then we compute the ratio between the energy of the voice signals obtained from two microphones as:

$$\kappa(k,\ell) = \frac{|Y_1(k,\ell)|^2 - \lambda_1(k,\ell)}{|Y_2(k,\ell)|^2 - \lambda_2(k,\ell)}$$
(3)

The speech presence probability (SPP) is defined as:

$$\psi(k,\ell) = \begin{cases} 1, & \text{if } \gamma_1(k,\ell) > \gamma_{\text{thresh}} \text{ and} \\ \kappa(k,\ell) > \kappa_{\text{high}} \\ \frac{\kappa(k,\ell) - \kappa_{\text{low}}}{\kappa_{\text{high}} - \kappa_{\text{low}}}, & \text{if } \gamma_1(k,\ell) > \gamma_{\text{thresh}} \text{ and} \\ \kappa_{\text{low}} < \kappa(k,\ell) < \kappa_{\text{high}}, \\ 0, & \text{otherwise} \end{cases}$$
(4)

Global SPP $\tilde{\psi}(\ell)$ is defined as:

$$\tilde{\psi}(\ell) = \frac{1}{k_{high} - k_{low} + 1} \sum_{k=k_{low}}^{\kappa_{high}} \psi(k,\ell) \tag{5}$$

Then $\gamma_1(k, \ell)$, $\psi(k, \ell)$ and $\tilde{\psi}(\ell)$ are used to compute the a posterior signal absence probability $\hat{q}(k, \ell)$ defined as:

$$\hat{q}(k,\ell) = \begin{cases} 1, & \text{if } \gamma_1(k,\ell) \leqslant \gamma_{\text{low}} \text{ or } \tilde{\psi}(\ell) \leqslant \tilde{\psi}_{thresh}, \\ & \max(\frac{\gamma_{\text{high}} - \gamma_1(k,\ell)}{\gamma_{\text{high}} - \gamma_{\text{low}}}, 1 - \psi(k,\ell)), \text{ otherwise} \end{cases}$$
(6)

where $\tilde{\psi}_{thresh}$ is a predetermined threshold.

Then gain function $G(k, \ell)$ is obtained using the optimally modified log-spectral amplitude (OMLSA) [2] method. It is subsequently applied to the primary microphone spectrum as:

$$\hat{X}_{\text{PLD}}(k,\ell) = G(k,\ell)Y_1(k,\ell) \tag{7}$$

The resulting predicted target speech spectrum $\hat{X}_{PLD}(k, \ell)$ is then utilized as a guidance feature for subsequent speech enhancement model. The constants employed in the PLD-based pre-processing algorithm are presented in Table 1.

2.3. GCAFA-Boosted Lightweight U-Net

2.3.1. Main structure

In this study, we leverage the speech enhancement capability of multi-scale multi-resolution U-Net architecture [15, 17, 18] along with our proposed GCAFA module. Specifically, we utilize the same main structure as MTFAA-Net [17], which represents the state-of-the-art real-time monaural speech enhancement model.

As depicted in Figure 1, the Phase Encoder (PE) initiates the process by extracting complex information from three inputs, producing real-valued feature maps. This is enhanced by the inclusion of spectrum from the PLD pre-processing technique, which assists in learning directional cues. The architecture further comprises layers for downsampling convolution (DC) and upsampling convolution (UC), Temporal Frequency Convolution Modules (TFCMs), the novel GCAFA modules, and a deep filter-based Mask Estimating and Applying (MEA) module, interconnected by skip connections for feature integration. Each encoder block starts with a DC layer, followed by a TFCM and a GCAFA module for comprehensive temporal and frequency analysis. Following the last encoder block, two backbone blocks incorporate TFCMs and GCAFA modules. Each Decoder blcok contains a UC layer, a TFCM, a GCAFA module, and a skip connection. The MEA module employs a 2-stage approach to refine speech masks, initially leveraging a deep filter to harness adjacent frequency and temporal information for magnitude mask estimation, subsequently enhancing phase mask precision to uplift speech quality. Further insights into the PE, DC, UC, TFCM, and MEA components are available in [17], with our specific parameters outlined in Section 3.1. The GCAFA module is elaborated in the subsequent section.

2.3.2. GCAFA

GCAFA module integrates a low-complexity frequency attention mechanism, specifically designed to augment the model's capacity for speech processing. A pivotal observation underpinning our design is that while multi-scale dilated convolution

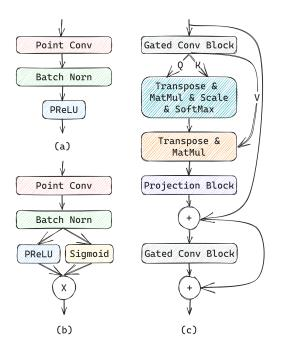


Figure 2: Flow diagrams of projection block (a), gated convolution block (b), and GCAFA (c).

blocks proficiently handle extended temporal contexts, they are inherently limited in addressing frequency-related nuances due to their constrained frequency kernel sizes.

To mitigate this limitation, the GCAFA module is engineered to adeptly capture and interpret global frequency dependencies. As illustrated in Figure 2, it incorporates a singlehead self-attention mechanism that operates specifically along the frequency axis, ensuring a focused and effective analysis of frequency components. Additionally, pointwise convolution layers are utilized in both the input and output stages to encourage information exchange between channels. Finally, a gating mechanism is strategically implemented to regulate the flow of information.

The operational workflow of the GCAFA module begins with the input feature map, denoted as $D \in \mathbb{R}^{B \times C \times F \times T}$. This feature map undergoes initial processing in a gated convolution block, which projects it onto a dimension of $3 \times C'$ channels. The resultant feature map is then partitioned into three segments along the channel dimension. At this juncture, the single-head self-attention mechanism comes into play, operating along the frequency axis to refine the frequency-specific features. Following the attention mechanism, the feature map's channel number is restored to *C* through a projection block. Finally, The process concludes with another gated convolution block. Notably, two residual connections are incorporated into the GCAFA module to facilitate training process and ensure stable convergence.

2.3.3. Loss function

We use hybrid loss function combing waveform and spectral loss functions. The waveform loss function is defined as:

$$L_{\text{wave}} = \frac{\sum_{i=1}^{N} |\hat{x}_1(i) - x_1(i)|}{\sum_{i=1}^{N} |x_1(i)|}$$
(8)

where N is the number of samples in the waveform, $\hat{x}_1(i)$ denotes the predicted waveform and $x_1(i)$ denotes the ground

truth waveform. The spectral loss function is defined as:

$$L_{\text{spec}} = \sum_{K \in 2^{6}, \dots, 2^{11}} \left(\frac{\sum_{k} \sum_{\ell} ||\hat{X}_{1}(k,\ell) - X_{1}(k,\ell)||^{2}}{\sum_{k} \sum_{\ell} ||X_{1}(k,\ell)||^{2}} + \sum_{k} \sum_{\ell} \frac{||\hat{X}_{1}(k,\ell) - X_{1}(k,\ell)||^{2}}{||X_{1}(k,\ell)||^{2}} \right)$$
(9)

where $\hat{X}_1(k, \ell)$ and $X_1(k, \ell)$ denotes the predicted and ground truth spectra, K is the frequency resolution. The final loss function is defined as:

$$L = L_{\text{wave}} + \alpha L_{\text{spec}} \tag{10}$$

where α is the weight of L_{spec} .

3. Experiments

3.1. Experimental Setup

In this study, we utilize three datasets for our experimental analysis, including VCTK [24] for source speakers, LibriSpeech [25] for interference speakers and WHAM! [26] for noise signals. From the VCTK dataset, we use 99, 5, and 5 speakers for training, validation, and testing, respectively. For the LibriSpeech dataset, we use the train-clean-100, dev-clean and test-clean subsets for training, validation, and testing, respectively. For the WHAM! dataset, we employ 58, 10, and 9 hours of data for training, validation, and testing, respectively.

To generate simulated signals, similar to [18], we simulate a rectangular room of dimension $10 \times 7 \times 3$ m³, with the target speech source located at the room's center. The primary microphone is placed on the same horizontal plane with the source, with a distance ranging from 2 to 5 cm. The secondary microphone is placed above the primary microphone, with a distance of 15 cm between the two microphones and a zenith angle ranging from 0° to 15°. Furthermore, we generate all room impulse responses (RIRs) using image method, with RT60 values ranging from 0.2 to 0.5 s.

To simulate babble interference, similar to [18], we randomly select 72 speech clips form 72 different speakers in LibriSpeech dataset, and place them on a horizontal circle centered at the primary microphone, with a radius of 3 m. To simulate diffuse noise, we choose 2 noise clips from WHAM! dataset and mix them up using the method detailed in [27]. Subsequently, we create all mixtures with SNR and SIR ranging from 0 to 20 dB and volume levels ranging from -40 to -10 dB with a sampling rate of 16 kHz.

For the model settings, the PE's complex convolutional layer has 4 output channels, followed by 3 encoder blocks each with a DC layer (kernel: (7, 1), stride: (4, 1)), a TFCM with depth of 6, and a GCAFA module. In each GCAFA module, C' is half of C. The output channels of 3 DC layers are 16, 24, and 40 across blocks. Two backbone blocks include dual 6-layer TFCMs and a GCAFA module each. The decoder inversely mirrors the encoder, with MEA's deep filter size set at (1, 3). Loss weight α is set at 1.0. STFT is conducted with a 32 ms window and 16 ms hop. Training involves 60 epochs, NovoGrad optimizer, cosine annealing scheduler, a 3e-3 initial learning rate, and batch size of 16. Notably, PLDNet's unoptimized version exceeds 3x real-time on an MT6789 ARM CPU, underscoring its real-time viability.

For comparison with recent SOTA dual-microphone speech enhancement models, we reproduce MTFAA-Net [17], DC-CRN [18] and MHCA-CRN [19] on the same dataset. To com-

Table 2: Performance comparison of different speech enhancement models and ablation study of PLDNet on simulated test dataset. The best results of all models are highlighted in bold. The best results of PLDNet are highlighted in bold italics.

Model	#Params (M)	FLOPs/s (G)	SI-SDR	NB-PESQ	WB-PESQ	STOI	SIG	BAK	OVRL
Unprocessed	-	-	7.325	2.364	1.333	0.880	2.735	2.082	1.962
PLD	-	0.002	12.643	2.743	1.805	0.885	3.130	3.203	2.529
MTFAA-Net (mic 1) [17]	2.149	4.542	16.384	3.080	2.305	0.941	3.149	4.038	2.898
MTFAA-Net (2 mics) [17]	2.149	4.549	19.107	3.262	2.603	0.963	3.186	4.034	2.926
DC-CRN [18]	10.810	24.054	20.525	3.323	2.764	0.967	3.270	4.042	2.999
MHCA-CRN [19]	50.553	38.351	20.571	3.361	2.788	0.969	3.306	3.993	3.009
DC-CRN (scale-down)	0.228	0.349	16.472	3.008	2.204	0.940	2.997	4.013	2.747
MHCA-CRN (scale-down)	0.585	0.497	16.860	3.118	2.398	0.946	3.051	3.987	2.786
PLDNet	0.155	0.312	19.219	3.294	2.653	0.962	3.203	4.004	2.925
- w/o GCAFA	0.115	0.199	17.949	3.274	2.658	0.959	3.148	4.018	2.885
- w/o PLD spectrum	0.115	0.194	17.879	3.192	2.501	0.958	3.144	4.014	2.881
- w/o secondary microphone	0.115	0.191	15.880	2.992	2.208	0.933	3.093	4.030	2.841

pare with lightweight models, we reduce the model sizes of DC-CRN and MHCA-CRN to a fair level and train the models on the same dataset.

3.2. Results and Analysis

For performance evaluation, we adopt seven evaluation metrics, namely SI-SDR [28], NB-PESQ, WB-PESQ [29], STOI [30], and SIG, BAK, OVRL using DNSMOS P.835 [31]. Additionally, we compute the number of parameters and FLOPs per second for all models using DeepSpeed toolkit [32]. We compare the performance of various recent models against PLDNet, and present an ablation study of PLDNet. All models are causal versions for fair comparison.

The analysis summarized in Table 2 shows that evaluated speech enhancement models outperform the PLD method in simulated environments, highlighting the superiority of modern deep learning over traditional approaches. A comparison between the monaural and binaural MTFAA-Net versions emphasizes the importance of multi-microphone inputs, especially in complex auditory settings involving multiple interfering speakers. An evaluation of MTFAA-Net, DC-CRN, and MHCA-CRN reveals a link between model complexity and performance improvements, up to a certain limit.

Moreover, PLDNet marginally exceeds MTFAA-Net's dual-microphone setup in performance, utilizing less than 10% of its parameters and computational resources. It also significantly surpasses scaled-down versions of DC-CRN and MHCA-CRN, with its metrics closely approaching those of DC-CRN, despite DC-CRN having roughly 70 times more parameters and FLOPs. MHCA-CRN, the largest model compared, leads in performance but requires over 100 times the parameters and FLOPs compared to PLDNet. This highlights the efficacy of combining signal processing principles with a lightweight, attention-enhanced U-Net framework, challenging much larger models. An ablation study further reveals the GCAFA module's substantial improvement in metrics like SI-SDR, underlining its role in enhancing model performance. Moreover, PLD spectrum guidance boosts NB-PESQ and WB-PESQ scores, indicating superior speech quality. This suggests significant performance gains from signal processing-based guidance without heavy computational demands. A noticeable gap exists between dual-microphone and monaural models, as seen in the final row. And it's pertinent to highlight that it represents a version of monaural MTFAA-Net with 20 \times fewer FLOPs and devoid of the attention mechanism, which performs marginally infe-

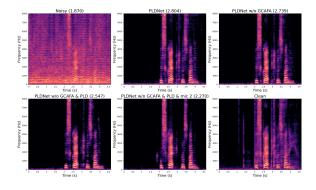


Figure 3: Spectrograms from ablation study of PLDNet on a noisy sample, the corresponding NB-PESQ scores are displayed in parentheses.

rior to the original monaural MTFAA-Net. This underlines the challenges monaural models face in dual-channel enhancement, particularly due to the lack of spatial cues, leading to minimal differentiation in performance among them.

Figure 3 presents spectrograms from an ablation study on PLDNet, applied to a noisy speech sample, alongside their corresponding NB-PESQ scores in parentheses. These results underscore PLDNet's effectiveness in minimizing background noise and maintaining essential speech elements. A noticeable difference in NB-PESQ scores between model versions with and without PLD spectrum guidance highlights its significance. The monaural model variant, however, exhibits considerable speech distortion, pointing out its deficiencies in safeguarding speech clarity.

4. Conclusion

In this study, we introduce PLDNet, an innovative, lowcomplexity speech enhancement approach that combines a PLD-based pre-processing technique with a streamlined U-Net architecture, enhanced by our GCAFA module. Targeting noise reduction in mobile phone communications, our method has shown to rival the performance of larger models with significantly lower computational demands. Future research will delve into merging signal processing with deep learning and the feasibility of real-time mobile deployment.

5. References

- R. Martin, "Spectral subtraction based on minimum statistics," power, vol. 6, no. 8, pp. 1182–1185, 1994.
- [2] I. Cohen and B. Berdugo, "Speech enhancement for nonstationary noise environments," *Signal processing*, vol. 81, no. 11, pp. 2403–2418, 2001.
- [3] I. Cohen, "Noise spectrum estimation in adverse environments: Improved minima controlled recursive averaging," *IEEE Transactions on speech and audio processing*, vol. 11, no. 5, pp. 466–475, 2003.
- [4] N. Yousefian, A. Akbari, and M. Rahmani, "Using power level difference for near field dual-microphone speech enhancement," *Applied Acoustics*, vol. 70, no. 11-12, pp. 1412–1421, 2009.
- [5] M. Jeub, C. Herglotz, C. Nelke, C. Beaugeant, and P. Vary, "Noise reduction for dual-microphone mobile phones exploiting power level differences," in 2012 IEEE International Conference on Acoustics, Speech and Signal Processing (ICASSP). IEEE, 2012, pp. 1693–1696.
- [6] J. Zhang, R. Xia, Z. Fu, J. Li, and Y. Yan, "A fast two-microphone noise reduction algorithm based on power level ratio for mobile phone," in 2012 8th International Symposium on Chinese Spoken Language Processing. IEEE, 2012, pp. 206–209.
- [7] Z. Fu, F. Fan, and J. Huang, "Dual-microphone noise reduction for mobile phone application," in 2013 IEEE International Conference on Acoustics, Speech and Signal Processing. IEEE, 2013, pp. 7239–7243.
- [8] N. Yousefian and P. C. Loizou, "A dual-microphone speech enhancement algorithm based on the coherence function," *IEEE Transactions on Audio, Speech, and Language Processing*, vol. 20, no. 2, pp. 599–609, 2011.
- [9] N. Yousefian and P. C. Loizou, "A dual-microphone algorithm that can cope with competing-talker scenarios," *IEEE transactions on audio, speech, and language processing*, vol. 21, no. 1, pp. 145– 155, 2012.
- [10] O. L. Frost, "An algorithm for linearly constrained adaptive array processing," *Proceedings of the IEEE*, vol. 60, no. 8, pp. 926–935, 1972.
- [11] T. Higuchi, N. Ito, T. Yoshioka, and T. Nakatani, "Robust mvdr beamforming using time-frequency masks for online/offline asr in noise," in 2016 IEEE International Conference on Acoustics, Speech and Signal Processing (ICASSP). IEEE, 2016, pp. 5210– 5214.
- [12] K. Buckley and L. Griffiths, "An adaptive generalized sidelobe canceller with derivative constraints," *IEEE Transactions on antennas and propagation*, vol. 34, no. 3, pp. 311–319, 1986.
- [13] Y. Xu, J. Du, L.-R. Dai, and C.-H. Lee, "A regression approach to speech enhancement based on deep neural networks," *IEEE/ACM Transactions on Audio, Speech, and Language Processing*, vol. 23, no. 1, pp. 7–19, 2014.
- [14] H.-S. Choi, J.-H. Kim, J. Huh, A. Kim, J.-W. Ha, and K. Lee, "Phase-aware speech enhancement with deep complex u-net," in *International Conference on Learning Representations*, 2019.
- [15] Y. Hu, Y. Liu, S. Lv, M. Xing, S. Zhang, Y. Fu, J. Wu, B. Zhang, and L. Xie, "Dccrn: Deep complex convolution recurrent network for phase-aware speech enhancement," *arXiv* preprint arXiv:2008.00264, 2020.
- [16] X. Hao, X. Su, R. Horaud, and X. Li, "Fullsubnet: A full-band and sub-band fusion model for real-time single-channel speech enhancement," in *ICASSP 2021-2021 IEEE International Conference on Acoustics, Speech and Signal Processing (ICASSP).* IEEE, 2021, pp. 6633–6637.
- [17] G. Zhang, L. Yu, C. Wang, and J. Wei, "Multi-scale temporal frequency convolutional network with axial attention for speech enhancement," in *ICASSP 2022-2022 IEEE International Conference on Acoustics, Speech and Signal Processing (ICASSP).* IEEE, 2022, pp. 9122–9126.

- [18] K. Tan, X. Zhang, and D. Wang, "Deep learning based realtime speech enhancement for dual-microphone mobile phones," *IEEE/ACM transactions on audio, speech, and language processing*, vol. 29, pp. 1853–1863, 2021.
- [19] X. Xu, R. Gu, and Y. Zou, "Improving dual-microphone speech enhancement by learning cross-channel features with multi-head attention," in *ICASSP 2022-2022 IEEE International Conference* on Acoustics, Speech and Signal Processing (ICASSP). IEEE, 2022, pp. 6492–6496.
- [20] D. Yang, F. Jiang, W. Wu, X. Fang, and M. Cao, "Lowcomplexity acoustic echo cancellation with neural kalman filtering," in *ICASSP 2023-2023 IEEE International Conference on Acoustics, Speech and Signal Processing (ICASSP)*. IEEE, 2023, pp. 1–5.
- [21] Y. Lu, S. Cornell, X. Chang, W. Zhang, C. Li, Z. Ni, Z. Wang, and S. Watanabe, "Towards low-distortion multi-channel speech enhancement: The espnet-se submission to the 13das22 challenge," in *ICASSP 2022-2022 IEEE International Conference on Acoustics, Speech and Signal Processing (ICASSP).* IEEE, 2022, pp. 9201–9205.
- [22] A. Li, W. Liu, C. Zheng, and X. Li, "Embedding and beamforming: All-neural causal beamformer for multichannel speech enhancement," in *ICASSP 2022-2022 IEEE International Conference on Acoustics, Speech and Signal Processing (ICASSP)*. IEEE, 2022, pp. 6487–6491.
- [23] I. Cohen, "Analysis of two-channel generalized sidelobe canceller (GSC) with post-filtering," *IEEE Transactions on Speech and Audio Processing*, vol. 11, no. 6, pp. 684–699, 2003.
- [24] C. Veaux, J. Yamagishi, K. MacDonald *et al.*, "Cstr vctk corpus: English multi-speaker corpus for cstr voice cloning toolkit," *University of Edinburgh. The Centre for Speech Technology Research* (CSTR), 2017.
- [25] V. Panayotov, G. Chen, D. Povey, and S. Khudanpur, "Librispeech: an asr corpus based on public domain audio books," in 2015 IEEE international conference on acoustics, speech and signal processing (ICASSP). IEEE, 2015, pp. 5206–5210.
- [26] G. Wichern, J. Antognini, M. Flynn, L. R. Zhu, E. McQuinn, D. Crow, E. Manilow, and J. L. Roux, "Wham!: Extending speech separation to noisy environments," *arXiv preprint* arXiv:1907.01160, 2019.
- [27] E. A. Habets, I. Cohen, and S. Gannot, "Generating nonstationary multisensor signals under a spatial coherence constraint," *The Journal of the Acoustical Society of America*, vol. 124, no. 5, pp. 2911–2917, 2008.
- [28] J. Le Roux, S. Wisdom, H. Erdogan, and J. R. Hershey, "SDRhalf-baked or well done?" in *ICASSP 2019-2019 IEEE International Conference on Acoustics, Speech and Signal Processing* (*ICASSP*). IEEE, 2019, pp. 626–630.
- [29] A. W. Rix, J. G. Beerends, M. P. Hollier, and A. P. Hekstra, "Perceptual evaluation of speech quality (PESQ)-a new method for speech quality assessment of telephone networks and codecs," in 2001 IEEE international conference on acoustics, speech, and signal processing. Proceedings (Cat. No. 01CH37221), vol. 2. IEEE, 2001, pp. 749–752.
- [30] C. H. Taal, R. C. Hendriks, R. Heusdens, and J. Jensen, "A shorttime objective intelligibility measure for time-frequency weighted noisy speech," in 2010 IEEE international conference on acoustics, speech and signal processing. IEEE, 2010, pp. 4214–4217.
- [31] C. K. Reddy, V. Gopal, and R. Cutler, "DNSMOS P. 835: A non-intrusive perceptual objective speech quality metric to evaluate noise suppressors," in *ICASSP 2022-2022 IEEE International Conference on Acoustics, Speech and Signal Processing* (*ICASSP*). IEEE, 2022, pp. 886–890.
- [32] J. Rasley, S. Rajbhandari, O. Ruwase, and Y. He, "Deepspeed: System optimizations enable training deep learning models with over 100 billion parameters," in *Proceedings of the 26th ACM SIGKDD International Conference on Knowledge Discovery & Data Mining*, 2020, pp. 3505–3506.