Mitigating the Impact of Outlier Channels for Language Model Quantization with Activation Regularization

Aniruddha Nrusimha¹ Mayank Mishra² Naigang Wang³ Dan Alistarh^{4,5} Rameswar Panda² Yoon Kim¹

¹Massachusetts Institute of Technology ²MIT-IBM Watson AI Lab ³IBM Research ⁴IST Austria ⁵Neural Magic, Inc.

anin@mit.edu

Abstract

We consider the problem of accurate quantization for language models, where both the weights and activations are quantized to 4 bits per parameter with uniform quantization, the lowest bitwidth format natively supported by existing GPU hardware. In this context, the key challenge is activation quantization: it is known that language models contain outlier channels whose values on average are orders of magnitude higher than than other channels, which prevents accurate low-bitwidth quantization with known techniques. We systematically study this phenomena and find that these outlier channels emerge early in training, and that they occur more frequently in layers with residual streams. We then propose a simple strategy which regularizes a layer's *inputs* via quantization-aware training (QAT) and its outputs via activation kurtosis regularization. We show that regularizing both the inputs and outputs is crucial for preventing a model's "migrating" the difficulty in input quantization to the weights, which makes post-training quantization (PTQ) of weights more difficult. When combined with weight PTQ, we show that our approach can obtain a W4A4 model with integer quantization that performs competitively to the standard-precision W16A16 baseline.¹

1 Introduction

Large language models (LLM) have been shown to contain *outlier channels*, i.e., feature dimensions whose values are orders of magnitude higher than the others. These outlier channels are known to be highly correlated with strong model performance (Kovaleva et al., 2021; Puccetti et al., 2022), but pose significant challenges from a model compression perspective, for instance via post-training quantization (PTQ) (Dettmers et al., 2022; Xiao et al., 2023; Wei et al., 2022). Concretely, to enable the use of low-bitwidth integer matrix multiplications—which can lead to significant speed-ups—both the activations and the weights need to be quantized. However the presence of high outlier values in the model activations results in high quantization errors, and thus overall poor PTQ accuracy (see, e.g., Xiao et al. (2023)).

To mitigate the effect of outlier channels for activation quantization at the per-tensor level, existing works have explored various approaches, including keeping some of the computations in higher precision (Dettmers et al., 2022; Ashkboos et al., 2023; Zhao et al., 2023), or "migrating" the difficulty of quantizing outlier channels to other parts of the model (Xiao et al., 2023; Wei et al., 2023; Liu et al., 2023). While the above strategies have been effective for achieving INT8 activation quantization, INT4 quantization with PTQ methods remains an open challenge, with current methods still facing nontrivial degradations in perplexity (Wu et al., 2023; Shao et al., 2023; Yuan et al., 2023).

In this work, we perform an empirical study of outlier channel phenomena from a pretraining perspective. We find that dimensions with outlier channels emerge relatively early in training (see fig. 1(a), top), suggesting that their mitigation requires early intervention. These outlier channels are particularly prevalent in the output projection layer of the first

¹Code is available at https://github.com/aninrusimha/qat-pretrain

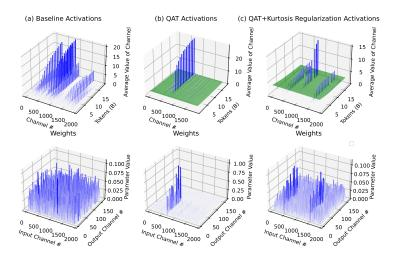


Figure 1: (Top) Average of the absolute activation values of a KV projection layer for a 1B language model trained with (a) standard training, (b) QAT with learned clipping values in the input layer, and (c) QAT on the inputs and kurtosis regularization on the layer's outputs. For the QAT runs, we show the learned clip value as a green 2d manifold. (Bottom) Parameter values of individual weights in the KV projection of the same layer corresponding to each model after training. QAT-only training results in the model's weights' becoming harder to quantize, whereas kurtosis regularization mitigates this.

layer, as well as the query-key-value projection layers of the other layers. Next, we explore a simple strategy that regularizes a layer's input and output. On the input side, we show that a quantization-aware training (QAT) approach which *learns* the clipping values for each activation layer (Choi et al., 2018; Bhalgat et al., 2020) is effective at controlling the number of outlier channels, in addition to mitigating the effect of outliers through clipping (see fig. 1(b), top). However, while this approach can train a W16A4 model that has similar perplexity to a W16A16 model, post-training weight quantization to W4A4 results in nontrivial perplexity degradations, due to the model's *weights* now becoming more difficult to quantize (see fig. 1(b), bottom). We thus additionally regularize the kurtosis of a layer's *output*, which discourages the creation of outliers wholesale. Specifically, this discourages the layer's *weights* having pathologically large rows (fig. 1(c), bottom).

Putting all these elements together, we show that we can train a language model at moderate scale (1 billion parameter models trained on 20 billion tokens) whose W4A4 perplexity is competitive to the standard-precision W16A16 baseline.

2 Background and Related Work

2.1 Uniform Quantization & Quantized Matmuls

We focus on uniform quantization, where the quantized values are evenly spaced between an interval range. Formally, for a given matrix $\mathbf{A} \in \mathbb{R}^{n \times n}$ that we wish to quantize to *b* bits, let c^- and c^+ be the pre-defined (or learned) clipping values. The quantization function $Q : \mathbb{R}^{n \times m} \to \mathbb{Z}^{n \times m}$ is then given by,

 $Q(\mathbf{A}) = \operatorname{round}(s \times \operatorname{clamp}(\mathbf{A}, c^{-}, c^{+}) + z),$

where $s = \frac{2^b-1}{c^+-c^-}$ is the scale factor and $z = \text{round}(s \times c^-)$ is the (optional) zero-point offset. This function, which can be generalized to different granularities of **A** (e.g., rows, columns or subgroups) transforms the entries of **A** into integers between $[0, 2^b - 1]$.

The quantized matrix $\mathbf{Q}_{\mathbf{A}} = Q(\mathbf{A})$ can be utilized in two different ways. First, the value can be dequantized to its original precision via $\widehat{\mathbf{A}} = \frac{1}{s}(\mathbf{Q}_{\mathbf{A}} - z)$ before multiplication. This method is typically used by pure weight quantization schemes, which multiply in the precision the model was trained in. Weight-only quantization can reduce a model's memory footprint, and insofar as LLM inference is often memory bound, it can also enable faster inference by reducing the amount of time spent on memory operations during the forward pass (Lin et al., 2023; Frantar & Alistarh, 2024). However, the fact that the actual matmul is done in high precision is a fundamental limitation of weight-only quantization.

Second, the quantized values can be directly used for the matrix multiplication. Let $\mathbf{Q}_{\mathbf{U}} = Q(\mathbf{U})$, $\mathbf{Q}_{\mathbf{V}} = Q(\mathbf{V})$ be the quantized versions of $\mathbf{U} \in \mathbb{R}^{n \times k}$, $\mathbf{V} \in \mathbb{R}^{k \times m}$ with the respective scaling factors $s_{\mathbf{U}}, s_{\mathbf{V}}$ and offsets $z_{\mathbf{U}}, z_{\mathbf{V}}$. We can approximate $\mathbf{U}\mathbf{V}$ with

$$\mathbf{UV} \approx \widehat{\mathbf{U}}\widehat{\mathbf{V}} = \frac{1}{s_{\mathbf{U}}s_{\mathbf{V}}} \times (\mathbf{Q}_{\mathbf{U}} - z_{\mathbf{U}})(\mathbf{Q}_{\mathbf{V}} - z_{\mathbf{V}}),$$

where we can make use of low-precision matmuls for $(\mathbf{Q}_{\mathbf{U}} - z_{\mathbf{U}})(\mathbf{Q}_{\mathbf{V}} - z_{\mathbf{V}})$. In cases where the *rows* of **U** and *columns* of **V** are quantized separately with the corresponding scaling vectors $\mathbf{s}_{\mathbf{U}} \in \mathbb{R}^{n}, \mathbf{s}_{\mathbf{V}} \in \mathbb{R}^{m}$ and offset vectors $\mathbf{z}_{\mathbf{U}} \in \mathbb{Z}^{n}, \mathbf{z}_{\mathbf{V}} \in \mathbb{Z}^{m}$, we can still make use of integer matmuls since $\widehat{\mathbf{U}}\widehat{\mathbf{V}}$ is given by

$$\operatorname{diag}(\mathbf{s}_{\mathbf{U}})^{-1}(\mathbf{Q}_{\mathbf{U}} - \mathbf{z}_{\mathbf{U}} \otimes \mathbf{1}_{k})(\mathbf{Q}_{\mathbf{V}} - \mathbf{1}_{k} \otimes \mathbf{z}_{\mathbf{V}})\operatorname{diag}(\mathbf{s}_{\mathbf{V}})^{-1}$$

where $\mathbf{1}_k \in \mathbb{Z}^k$ is a vector of 1s and \otimes is the outer product.² Note, however, lower-precision matmuls cannot straightfowardly be used if the **U** is quantized at the *column* level.

This second strategy which makes use of lower-precision matmuls can significantly improve inference latency and energy efficiency on supported hardware. For example, INT4 tensor core matmuls can be up to four times faster than FP16 tensor core matmuls on the NVIDIA Ampere architecture,³ while from a hardware-efficiency perspective, dedicated hardware for integer operations require much less area and energy usage than their floating-point counterparts (Jouppi et al., 2021; van Baalen et al., 2023).

2.2 Challenges in LLM Quantization

In LLMs, the majority of FLOPs are spent on dense matmuls of the form **XW** where $\mathbf{X} \in \mathbb{R}^{L \times d_{in}}$ are the input activations (for *L* input tokens) and $\mathbf{W} \in \mathbb{R}^{d_{in} \times d_{out}}$ are the model weights. For the Transformer architecture in particular this corresponds to the key, query, value projection layers, as well as the FFN layers. Given the sheer number of FLOPs in LLMs, inference efficiency can be improved significantly through lower-precision matmuls.

While there has been much work on post-training weight-only quantization for pretrained LLMs (Frantar et al., 2022; Dettmers & Zettlemoyer, 2023; Lin et al., 2023; Kim et al., 2023; Dettmers et al., 2023; Chee et al., 2023; Lee et al., 2023; Egiazarian et al., 2024, *inter alia*), PTQ for activations remains difficult due to the presence of outlier channels in LLMs trained with standard precision (Dettmers et al., 2022; Xiao et al., 2023). Informally, outlier channels are a set of input channels (i.e., columns of **X**) whose values are many orders of magnitudes higher than the others, and have been shown to be crucial for performance (Kovaleva et al., 2021). If one were just interested in quantizing **X** independently, outlier channels could be managed by quantizing each column of **X** separately such that the scaling factor associated with an outlier channel is commensurate. However, as outlined in the previous section this would not enable the use of lower-precision matmuls, which requires **X** to be quantized by (at most) rows; unfortunately row-level (i.e., per-token) quantization results in significant performance degradations (Xiao et al., 2023).

2.3 Quantization-Aware Training

Quantization-aware training (QAT) describes a class of techniques which aims to enable better quantization by simulating quantization during training (Zhou et al., 2016; Jacob et al., 2018; Zhang et al., 2018; Jung et al., 2019; Jain et al., 2020, *inter alia*). While there are many methods for QAT, we use a simple modified version of PACT (Choi et al., 2018) and LSQ (Bhalgat et al., 2020), which learn the clip values c^- and c^+ for the activations. This approach uses the learned clip values to perform quantization during the forward pass, and uses the straight-through estimator for the gradients with respect to the clip values. While QAT has been studied extensively in the context of (typically smaller) vision models, QAT for pretraining language models with more than a billion parameters remains less explored.

²If the offset vectors are not integers we can expand the expression and still use integer matmuls for $\mathbf{Q}_{\mathbf{U}}\mathbf{Q}_{\mathbf{V}}$. For the cross terms we can use the identity $(\mathbf{z}_{\mathbf{u}} \otimes \mathbf{1}_{k})\mathbf{Q}_{\mathbf{V}} = \mathbf{z}_{\mathbf{u}} \otimes (\mathbf{1}_{k}^{\top}\mathbf{Q}_{\mathbf{V}})$, and thus we can still make use of integer matmuls for most of the FLOPs.

³https://developer.nvidia.com/blog/nvidia-ampere-architecture-in-depth/

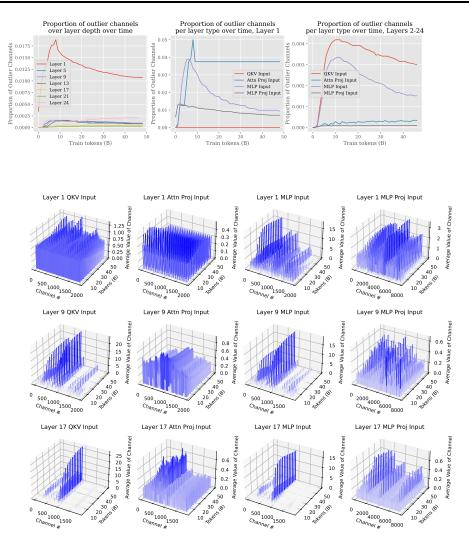


Figure 3: Trajectory of a channel's activations across 50B tokens of training. We show each channel's absolute activation value averaged across 500K tokens.

3 Motivating Study: Outlier Channels in Language Models

We first conduct a preliminary analysis to study the emergence of outlier channels during pretraining, with both our own and open-source models. For our own pretrained models, we use the standard "pre-LayerNorm" Transformer architecture (Xiong et al., 2020), where given layer *l*'s input $\mathbf{X}^{(l)} \in \mathbb{R}^{L \times d}$ we obtain the next layer $\mathbf{X}^{(l+1)}$ via,

$$\begin{split} \mathbf{Y}_1 &= \text{LayerNorm}(\mathbf{X}^{(l)}), \quad \mathbf{Q}, \mathbf{K}, \mathbf{V} = \mathbf{Y}_1 \mathbf{W}_{QKV}, \quad \mathbf{Y}_2 = \text{softmax}(\mathbf{Q}\mathbf{K}^\top \odot \mathbf{M})\mathbf{V}, \\ \mathbf{Z} &= \mathbf{X} + \mathbf{Y}_2 \mathbf{W}_O, \quad \mathbf{Y}_3 = \text{LayerNorm}(\mathbf{X} + \mathbf{Y}_2 \mathbf{W}_O), \quad \mathbf{Y}_4 = \sigma(\mathbf{Y}_2 \mathbf{W}_1), \quad \mathbf{X}^{(l+1)} = \mathbf{Z} + \mathbf{Y}_4 \mathbf{W}_2. \end{split}$$

Here $\mathbf{W}_{QKV} \in \mathbb{R}^{d \times 3d}$, $\mathbf{W}_O \in \mathbb{R}^{d \times d}$, $\mathbf{W}_1 \in \mathbb{R}^{d \times 4d}$, $\mathbf{W}_2 \in \mathbb{R}^{4d \times d}$ are learnable matrices, and the bias vectors are omitted for brevity. Our study focuses on the following activations that have been previously found to contain outlier channels: QKV Input (\mathbf{Y}_1), Attn Proj Input (\mathbf{Y}_2), *MLP Input* (\mathbf{Y}_3), *MLP Proj Input* (\mathbf{Y}_4). We train 1 billion parameter (24-layer model with 1920 dimensions) on 50 billion tokens from the SlimPajama dataset (Soboleva et al., 2023). We periodically collect activation statistics for all layers by running model checkpoints on (the same) 500K tokens from the C4 dataset.

First, we attempt to measure the prevalence of outlier channels aggregated by layer type and depth. For the purposes of this analysis, we name a channel an outlier if the average absolute value of the channel is over six times the average absolute value of all the input activations. This definition of an outlier channel is somewhat arbitrary, but similar definitions in the literature based on the other metrics (Kovaleva et al., 2021) generate similar results; we use this definition as opposed to definitions on the absolute values (Dettmers et al., 2022) to

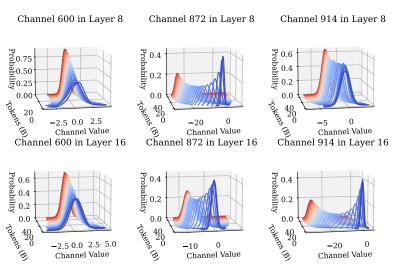


Figure 4: The distribution of activations over of a non-outlier channel (left) and two outlier channels (middle, right) over training.

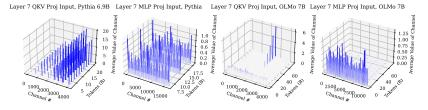


Figure 5: Activation development in two open-source models: Pythia 6.9b (Biderman et al., 2023) and OLMo 7B (Groeneveld et al., 2024). We show activations for a layer that reads from the residual stream (QKV Input) and one that does not (MLP Proj Input). Note that the OLMo data includes a step-0 checkpoint (i.e., at initialization).

enable comparison across different layers. The results of this analysis are in fig. 2. Our results generally follow what has been established in the literature: while outliers are distributed throughout depth, the layers which tend to have the most outlier channels in their input are those whose inputs are the residual stream of the network. Interestingly, we find that outlier channels emerge early in training, and rapidly become numerous. The proportion of outlier channels within a layer then decreases gradually and eventually plateaus.

We next perform a more granular analysis, where we analyze the average absolute value of channels over the training of a 1B model with 50B tokens. This is shown in fig. 3. Within channels, we observe that the development of outliers occurs early on during training. In most cases outliers primarily occur in layers that take as input the residual stream, although there is still significant variation in the average magnitude of channels in the input to other layers. We take a closer examination of the development of some the largest individual outlier channels for a particular layer in fig. 4. Channel 600, which is not an outlier channel, has channel values that are distributed roughly as a Gaussian with a mean of zero. The outlier channels, in comparison, have mean values that are significantly different from zero. This initial examination suggests that outlier channels are not *scaled* differently than non outlier channels, but have a *shifted* distribution. This potentially indicates why scaling and shifting methods, like OmniQuant (Shao et al., 2023), outperform scaling-only methods such as SmoothQuant (Xiao et al., 2023).

Open-source Models. To validate the generality of our observations, we perform our analysis on two publicly available 7B models with public checkpoints, Pythia (Biderman et al., 2023) and OLMo (Groeneveld et al., 2024). In fig. 5 we can see the development of activation outliers early on in the training of both models, although the outliers in OLMo take longer to develop. Furthermore, we confirm a pattern found across the literature, that the primary place where outliers develop is not between layers in a given attention or MLP block but in the residual stream between blocks. That is, the types of layers that do or do

Algorithm 1 QAT forward pass Algorithm 2 QAT backward pass **Require: A**, c^- , c^+ , b, align_zero; **Require: A**, c^- , c^+ , b, s, $\nabla \widehat{\mathbf{A}}$; $s = \frac{2^{v} - 1}{c^+ - c^-}$ $\mathbf{Q} = s \times (\mathbf{A} - c^{-})$ $\mathbf{E} = (\mathbf{Q} - \operatorname{round}(\mathbf{Q})) / (2^b - 1)$ if align_zero then $\mathbf{E} = (\mathbf{Q} - \operatorname{round}(\mathbf{Q})) / (2^{\circ} - 1)$ $\nabla \mathbf{A}_{ij} = \begin{cases} 0 & \text{if } \mathbf{A}_{ij} > c^{+} \text{ or } \mathbf{A}_{ij} < c^{-} \\ \nabla \widehat{\mathbf{A}}_{ij} & \text{otherwise} \end{cases}$ $\mathbf{C}_{ij}^{+} = \begin{cases} \nabla \widehat{\mathbf{A}}_{ij} & \text{if } \mathbf{A}_{ij} > c^{+} \\ -\mathbf{E}_{ij} \times \nabla \widehat{\mathbf{A}}_{ij} & \text{elif } \mathbf{A}_{ij} > c^{-} \\ 0 & \text{otherwise} \end{cases}$ $\mathbf{C}_{ij}^{-} = \begin{cases} -\mathbf{E}_{ij} \times \nabla \widehat{\mathbf{A}}_{ij} & \text{if } \mathbf{A}_{ij} < c^{+} \\ \nabla \widehat{\mathbf{A}}_{ij} & \text{elif } \mathbf{A}_{ij} < c^{+} \\ 0 & \text{otherwise} \end{cases}$ $\nabla c_{ij}^{+} = \sum_{ij} \mathbf{C}_{ij}^{+} = \nabla c_{ij}^{-} - \sum_{ij} \mathbf{C}_{ij}^{-} \end{cases}$ $z = round(s \times c^{-})$ else z = 0end if $\mathbf{Q}_{\mathbf{A}} = \operatorname{round}(s \times \operatorname{clamp}(\mathbf{A}, c^{-}, c^{+}) + z)$ $\widehat{\mathbf{A}} = \frac{1}{s} (\mathbf{Q}_{\mathbf{A}} - z)$ return Â Figure 6: The forward and backward passes of QAT. Here **A** is the activation tensor, b is the

bit width, c^- and c^+ are the learned clip values, and $\nabla \widehat{\mathbf{A}}$ is the gradient with respect to $\widehat{\mathbf{A}}$.

 $\nabla c^+ = \sum_{ij} \mathbf{C}^+_{ij}, \qquad \nabla c^- = \sum_{ij} \mathbf{C}^-_{ij}$ return $\nabla \mathbf{A}, \nabla c^+, \nabla c^-$

not develop outliers are the same in both our model and the pretrained models (e.g., QKV Input activations have outlier channels, while MLP Proj Input activations do not).

4 Mitigating Outlier Channels with Activation Regularization

Based on insights from the previous section, we propose a simple regularization strategy for quantizing the activations of the linear layers, where we use QAT on the input activations and simultaneously penalize the kurtosis of the layer's outputs.

4.1 Input Activations: QAT with Learned Clip Values

As evident from §2.1, the clip values c^{-} and c^{+} play a key role in uniform quantization. Following PACT (Choi et al., 2018) and LSQ (Bhalgat et al., 2020), we treat these quantization parameters as learnable parameters and optimize them with gradient descent. Concretely, during the forward pass we run the quantization/dequantization step, as shown in algorithm 1. For the backward pass, we use a straight-through estimator to obtain $\nabla \mathbf{A}$, ∇c^+ , ∇c^{-} from $\nabla \widehat{\mathbf{A}}$ (the gradients with respect to the quantized/dequantized layer). This is shown in algorithm 2. We will show in our experiments that quantizing during training is crucial for 4-bit quantization; just clamping the activations without quantization leads to poor performance.

4.2 Output Activations: Kurtosis Regularization

In our initial experiments we found that QAT on a layer's input is sufficient to train a W16A4 model that matches the performance of a W16A16. However, since we do not perform QAT for the weights, efficient deployment requires post-training weight quantization to 4 bits. While existing work has shown that weight-only PTQ to 4 bits (i.e., W16A16 \rightarrow W4A16) can be done almost losslessly (Frantar et al., 2022; Shao et al., 2023), we observed this to not be the case with QAT models, with W16A4 \rightarrow W4A4 resulting in nontrivial perplexity degradations. This is due to the fact that a model can essentially "migrate" the outlier channels to the corresponding rows of the weight matrix, which makes per-column weight PTQ more difficult (as shown in fig. 1(b), bottom).

One approach to mitigating these *outlier weights* would be to directly regularize the weights via QÅT or some other approach (e.g., ℓ_{∞} -norm regularization). However, we found these direct regularization approaches to result in much worse performance and/or unstable training. We thus adopt a more indirect regularization strategy, exploiting the fact that high input channel weights typically lead to a layer's outputs having outliers, i.e., the output distribution is heavy-tailed (see fig. 1). Our approach thus regularizes the output distribution's kurtosis, which intuitively measures how heavy-tailed a distribution is. An estimate of the kurtosis of a set of values $\mathbf{x} \in \mathbb{R}^d$ is given by

$$\operatorname{Kurtosis}(\mathbf{d}) = \frac{\sum_{i}^{k} (\mathbf{x}_{i} - \mu)^{4}}{\sigma^{4} + \epsilon},$$

	Native Activations			4-bit Activations			
Weight Precision	16	4	4	4	3	3	
Weight Quantizer	None	GPTQ	GPTQ	RTN	GPTQ	RTN	
Baseline	23.57	24.10	113233	11855	11755	17187	
Activation Clamping	23.73	24.85	378	423	568	663	
Kurtosis Regularization	23.72	24.57	8720	8140	10235	19665	
QAT	24.30	25.32	25.32	27.76	32.56	46.47	
QAT + Kurtosis Regularization	24.10	24.57	24.57	24.90	26.83	30.46	
Baseline	25.70	26.16	8430	10028	9107	14498	
Activation Clamping	26.38	27.60	32378	6852	26120	15908	
Kurtosis Regularization	26.28	26.95	7319	6852	9066	15908	
QAT	26.72	27.86	27.87	32.70	64.61	58.81	
QAT + Kurtosis Regularization	26.11	26.56	26.56	27.13	30.12	33.46	

Table 1: Perplexity of 1B models on C4 (top) and PTB (bottom). Native activation are 16 bits for *Baseline, Activation Clamping, Kurtosis Regularization;* and 4 bits for *QAT, QAT + Kurtosis Regularization*.

where μ and σ are respectively the empirical mean and standard deviation of **x**, and ϵ is a small term for numerical stability. We multiply the sum of the kurtosis estimates for each token with hyperparameter λ , and add the result to the cross-entropy loss. While prior work has shown the benefits of regularizing the kurtosis of a layer's activation distribution to be close to that of a uniform distribution (Chmiel et al., 2020), regularizing the output distribution's kurtosis to make it less heavy-tailed has not been explored before to our knowledge.

4.3 Post-training Weight Quantization

After training the model to W16A4 with activation regularization on both the inputs/outputs, we experiment with two methods for quantizating the weights to 4 bits. The simplest baseline we use is round-to-nearest (RTN) quantization, which for our purposes implies per-token (for activations)⁴ or per-output-channel (for weights) uniform min-max quantization. While the underperformance of RTN weight quantization versus more sophisticated quantization strategies that use calibration data is widely known, we deliberately include this simple data-agnostic baseline to show that activation regularization results in weights that are also easier to quantize (i.e., less perplexity degradation with RTN). Our second approach applies GPTQ (Frantar et al., 2022), which uses a small amount of calibration data to quantize the weights, and is still near the state-of-the-art for 4-bit weight quantization.

5 Empirical Study

5.1 Experimental Setup

We use the Megatron-LM (Shoeybi et al., 2020) codebase and train on the SlimPajama dataset (Soboleva et al., 2023). While the trajectory analyses in §3 were done for 50B tokens, due to limited compute we train for 20B tokens for these experiments.

Baselines. In order to isolate the contributions of each component of our method, we compare against several baselines, on top of the standard-precision baseline. The *activation clamping* baseline uses static, per-layer clipping values to clamp the input activations. To advantage this approach as much as possible, we use an "oracle" clipping values obtained from QAT to decide the per-layer clipping values, which was found to be more effective than grid-searching on the clipping values. In activation clamping the activations are not quantized during training, and thus this baseline isolates the effect of QAT. The *kurtosis regularization* baseline applies kurtosis regularization just on the outputs, without QAT. The *QAT*-only baseline just applies QAT in the input activations.

Hyperparameters. All hyperparameters were tuned for our 1B W16A16 baseline and kept constant throughout experiments, except for weight decay where we selected between $\{0.1, 0.01\}$ for all methods. We use a batch size of 1M tokens, learning rate of 1.5e-4, cosine

⁴While there are more sophisticated activiation quantization approaches (Yuan et al., 2023; Chee et al., 2023), these typically have additional overhead (for low-precision matmuls) and are thus not as fast as simple RTN integer quantization.

Model	Setting	HellaSwag	PIQA	ARC-easy
Baseline	W16A16	32.13%	65.51%	48.32%
QAT	W16A4	31.79%	65.56%	47.85%
QAT + Kurtosis Regularization	W16A4	31.50%	64.96%	48.36%

Table 2: Downstream evaluation of our 1B models on HellaSwag, PIQA, and ARC-easy.

	Native Activations			4b Activations			
Weight Precision	16	4	4	4	3	3	
Weight Quantizer	None	GPTQ	GPTQ	RTN	GPTQ	RTN	
Baseline	29.23	30.36	4288	3864	4820.5	3923.96	
QAT	30.25	31.30	31.30	32.55	36.47	44.73	
QAT+Kurtosis Regularization	29.95	30.83	30.83	31.73	35.47	45.04	
Baseline	32.61	34.12	2974	2896	3767	2950	
QAT	33.56	34.83	34.83	34.24	47.51	51.22	
QAT+ Kurtosis Regularization	33.14	34.23	34.23	34.55	40.74	52.63	

Table 3: Perplexity of 300M models on C4 (top) and PTB (bottom). Native activation are 16 bits for *Baseline, Activation Clamping, Kurtosis Regularization*; and 4 bits for *QAT*, *QAT* + *Kurtosis Regularization*.

learning decay, and FP16 precision. For QAT we initialize our clipping values to ± 4 for clipping value initializations, unless the layer's input is bounded. We use the same learning rate but no momentum or weight decay for clip values. For kurtosis we use 1e-5 as the regularization strength.

Evaluation. We evaluate the perplexity of each model on the C4 and PTB datasets. We test models in three different weight quantization categories: 16 bits, 4 bits, and 3 bits. The 4-bit and 3-bit experiments test with both RTN and GPTQ. For activations, we test in native precision (16 bits for non-QAT models, and 4 bits for the QAT models) as well as in 4 bits. For GPTQ we use a small amount of C4 data for calibration.

5.2 Results

We report the results of our 1B experiments on the C4 and PTB dataset in table 1. We observe that our approach can learn a W4A4 model that has respectable performance compared to the W16A16 baseline. We also observe that the gap between the QAT model with and without kurtosis expands as weights are quantized more and more. At full precision, the gap is less than 1%. At 4 bits, this expands to between 3% and 4%, and at 3 bits this gap widens to 21%. All non-QAT methods have catastrophic performance degradations with 4-bit activations: Activation clamping is the only method that achieves less than two orders of magnitude increase in perplexity. In table 2 we perform experiments on downstream tasks for select models to validate our usage of perplexity as a proxy for downstream performance. We observe that models with similar perplexity exhibit similar downstream performance.

We also perform a suite of experiments at the 300M scale, where we just experiment with the QAT baselines. This is shown in table 3. We largely observe the same trends, with one exception: the gap between the QAT and QAT+Kurtosis Regularization model is smaller than at the 1B scale.

5.3 Analysis

Post-Training Quantization of Activations. Our method shows that QAT from scratch is effective for training a model with 4-bit activations. However, given that most available pretrained models are not trained with 4-bit activations, it would be ideal if we could take a 16-bit activation model and then finetune it with QAT to 4 bits. To test for whether this is possible, we performed an extensive hyperparameter search for QAT finetuning on the pretrained 300M baseline model, where we finetune with QAT for 1B tokens. Even with extensive hyperparameter tuning, QAT finetuning resulted in a W4A4 model with a 16% degradation in perplexity over the W16A16 baseline. Upon further investigation, we found that while our QAT-pretrained models were able to learn to clip outliers without hurting performance, the QAT finetuning models struggled to do so. Finetuning the model longer than 1 billion tokens did not improve results.

Model size	Batch size	Baseline	QAT(torch.compile)	QAT (our custom CUDA kernel)
1B	1M tokens	41913	20195	37510
3B	2M tokens	15161	7519	13142

Table 4: Throughput in terms of tokens per second (TPS) on a single node with eight H100s (higher is better). The baseline achieves approximately 50% mean FLOPs utilization (MFU), while our kernel achieves 45%.

We also tried applying OmniQuant (Shao et al., 2023), a state-of-the-art weight-andactivation method for PTQ, to go from W16A16 to W4A4. We found this approach to not perform well, with a significant degradation in perplexity with the 1B model (74.99 on C4 and 107.29 on PTB). Our degradation is larger than what has been reported for pretrained models in the original paper, which could potentially be due to our use of a smaller model (which are typically harder to quantize). Given that the outlier channels seem to emerge early in training (§3), these negative results highlight the importance of early-training interventions for achieving 4-bit activation models.

Direct Approaches for Weight Regularization. Our use of kurtosis regularization on the output activations to mitigate the effect of "quantization difficulty migration" from the activations to the weights is admittedly indirect. We also experimented with more direct methods for controlling the outliers in the weights: regularizing the kurtosis of the weights instead (at the tensor-level or at the column-level); and regularizing the weight's l_{∞} norm. Despite an extensive hyperparameter search, these methods led to unstable training, and we were unable to get these models to converge (unless the regularization-strength hyperparameter was so low that there was effectively no regularization). QAT on the weights also proved unsuccesful, with QAT-weight models underperforming baselines by a significant margin.

Training Throughput. Our QAT approach requires modifying the forward and backward passes, which adds nontrivial overhead with an unoptimized, torch.compile-only implementation. This is mainly due to the reduction step in the clip val gradient in the backward pass. We thus implemented our own CUDA kernels that perform a blockwise reduction followed by atomic additions to enable faster throughput. The throughput of our custom kernels on a single H100 node (with eight GPUs) is shown in table 4. We find that while there is still some reduction in throughput, it is closer to the baseline setting than the torch.compile implementation. Given that the numbers in table 4 are from a single node, we anticipate that the actual throughput differences would be even smaller when taking into account the necessary overheads of distributed training.

6 Limitations & Discussion

There are several limitations to our study. While we experiment with language modeling at moderate scale, we were unable to perform experiments on larger models (and train for longer) due to limited compute resources. However, we note that while the 300M parameter models did not benefit as much from the kurtosis intervention on top of QAT, at 1B there was quite a large benefit; this gives us optimism for the utility of our methods at larger scale.

Our study targets integer quantization to 4 bits to enable the use of INT4 matmuls, which is supported by the Ampere architecture GPUs. The more recent GPU architectures (Hopper, Blackwell) unfortunately do not natively support INT4 matmuls, which limit the applicability of our approach on these GPUs. However, the latest Blackwell architecture supports FP4 computations,⁵ and it is possible that QAT may improve FP4-training and moreover enable even lower-precision quantization.

Finally, our study focuses on quantizing only the activations of inputs to linear layers, since linear matmuls consumes the majority of FLOPs during LLM inference (on moderate-length sequences). Future work could consider applying QAT to quantize the activations involved in the attention computations, which could be extremely useful in long-context settings.

⁵https://www.nvidia.com/en-us/data-center/technologies/blackwell-architecture/

7 Conclusion

We study outlier channels in language models from a pretraining perspective. We show that these channels emerge early in pretraining, and are moreover particularly numerous in activations with residual streams. Based on these findings, we propose a simple strategy for mitigating the effect of these outlier channels through activation regularization. We regularize the input activations with QAT plus learned clip values, and we further regularize the output activations via the kurtosis. Our approach is able to learn a W4A4 language model at reasonable scale (1 billion parameters trained on 20B tokens) that is competitive with the standard-precision W16A16 baseline.

Acknowledgments

This study was supported by MIT-IBM Watson AI Lab.

References

- Saleh Ashkboos, Ilia Markov, Elias Frantar, Tingxuan Zhong, Xincheng Wang, Jie Ren, Torsten Hoefler, and Dan Alistarh. Towards end-to-end 4-bit inference on generative large language models. *arXiv preprint arXiv:2310.09259*, 2023.
- Yash Bhalgat, Jinwon Lee, Markus Nagel, Tijmen Blankevoort, and Nojun Kwak. Lsq+: Improving low-bit quantization through learnable offsets and better initialization, 2020.
- Stella Biderman, Hailey Schoelkopf, Quentin Anthony, Herbie Bradley, Kyle O'Brien, Eric Hallahan, Mohammad Aflah Khan, Shivanshu Purohit, USVSN Sai Prashanth, Edward Raff, Aviya Skowron, Lintang Sutawika, and Oskar van der Wal. Pythia: A suite for analyzing large language models across training and scaling, 2023.
- Jerry Chee, Yaohui Cai, Volodymyr Kuleshov, and Christopher De Sa. Quip: 2-bit quantization of large language models with guarantees, 2023.
- Brian Chmiel, Ron Banner, Gil Shomron, Yury Nahshan, Alex Bronstein, Uri Weiser, et al. Robust quantization: One model to rule them all. *Advances in neural information processing systems*, 33:5308–5317, 2020.
- Jungwook Choi, Zhuo Wang, Swagath Venkataramani, Pierce I-Jen Chuang, Vijayalakshmi Srinivasan, and Kailash Gopalakrishnan. Pact: Parameterized clipping activation for quantized neural networks, 2018.
- Tim Dettmers and Luke Zettlemoyer. The case for 4-bit precision: k-bit inference scaling laws. In *International Conference on Machine Learning*, pp. 7750–7774. PMLR, 2023.
- Tim Dettmers, Mike Lewis, Younes Belkada, and Luke Zettlemoyer. Llm.int8(): 8-bit matrix multiplication for transformers at scale, 2022.
- Tim Dettmers, Ruslan Svirschevski, Vage Egiazarian, Denis Kuznedelev, Elias Frantar, Saleh Ashkboos, Alexander Borzunov, Torsten Hoefler, and Dan Alistarh. Spqr: A sparsequantized representation for near-lossless llm weight compression, 2023.
- Vage Egiazarian, Andrei Panferov, Denis Kuznedelev, Elias Frantar, Artem Babenko, and Dan Alistarh. Extreme compression of large language models via additive quantization. *arXiv preprint arXiv:*2401.06118, 2024.
- Elias Frantar and Dan Alistarh. Marlin: a fast 4-bit inference kernel for medium batchsizes. https://github.com/IST-DASLab/marlin, 2024.
- Elias Frantar, Saleh Ashkboos, Torsten Hoefler, and Dan Alistarh. GPTQ: Accurate post-training compression for generative pretrained transformers. *arXiv preprint arXiv:*2210.17323, 2022.

- Dirk Groeneveld, Iz Beltagy, Pete Walsh, Akshita Bhagia, Rodney Kinney, Oyvind Tafjord, Ananya Harsh Jha, Hamish Ivison, Ian Magnusson, Yizhong Wang, Shane Arora, David Atkinson, Russell Authur, Khyathi Raghavi Chandu, Arman Cohan, Jennifer Dumas, Yanai Elazar, Yuling Gu, Jack Hessel, Tushar Khot, William Merrill, Jacob Morrison, Niklas Muennighoff, Aakanksha Naik, Crystal Nam, Matthew E. Peters, Valentina Pyatkin, Abhilasha Ravichander, Dustin Schwenk, Saurabh Shah, Will Smith, Emma Strubell, Nishant Subramani, Mitchell Wortsman, Pradeep Dasigi, Nathan Lambert, Kyle Richardson, Luke Zettlemoyer, Jesse Dodge, Kyle Lo, Luca Soldaini, Noah A. Smith, and Hannaneh Hajishirzi. Olmo: Accelerating the science of language models, 2024.
- Benoit Jacob, Skirmantas Kligys, Bo Chen, Menglong Zhu, Matthew Tang, Andrew Howard, Hartwig Adam, and Dmitry Kalenichenko. Quantization and training of neural networks for efficient integer-arithmetic-only inference. In *Proceedings of the IEEE conference on computer vision and pattern recognition*, pp. 2704–2713, 2018.
- Sambhav Jain, Albert Gural, Michael Wu, and Chris Dick. Trained quantization thresholds for accurate and efficient fixed-point inference of deep neural networks. *Proceedings of Machine Learning and Systems*, 2:112–128, 2020.
- Norman P Jouppi, Doe Hyun Yoon, Matthew Ashcraft, Mark Gottscho, Thomas B Jablin, George Kurian, James Laudon, Sheng Li, Peter Ma, Xiaoyu Ma, et al. Ten lessons from three generations shaped google's tpuv4i: Industrial product. In 2021 ACM/IEEE 48th Annual International Symposium on Computer Architecture (ISCA), pp. 1–14. IEEE, 2021.
- Sangil Jung, Changyong Son, Seohyung Lee, Jinwoo Son, Jae-Joon Han, Youngjun Kwak, Sung Ju Hwang, and Changkyu Choi. Learning to quantize deep networks by optimizing quantization intervals with task loss. In *Proceedings of the IEEE/CVF Conference on Computer Vision and Pattern Recognition*, pp. 4350–4359, 2019.
- Sehoon Kim, Coleman Hooper, Amir Gholami, Zhen Dong, Xiuyu Li, Sheng Shen, Michael W. Mahoney, and Kurt Keutzer. Squeezellm: Dense-and-sparse quantization, 2023.
- Olga Kovaleva, Saurabh Kulshreshtha, Anna Rogers, and Anna Rumshisky. Bert busters: Outlier dimensions that disrupt transformers. *arXiv preprint arXiv:2105.06990*, 2021.
- Changhun Lee, Jungyu Jin, Taesu Kim, Hyungjun Kim, and Eunhyeok Park. Owq: Lessons learned from activation outliers for weight quantization in large language models. *arXiv* preprint arXiv:2306.02272, 2023.
- Ji Lin, Jiaming Tang, Haotian Tang, Shang Yang, Xingyu Dang, Chuang Gan, and Song Han. Awq: Activation-aware weight quantization for llm compression and acceleration, 2023.
- Jing Liu, Ruihao Gong, Xiuying Wei, Zhiwei Dong, Jianfei Cai, and Bohan Zhuang. Qllm: Accurate and efficient low-bitwidth quantization for large language models, 2023.
- Giovanni Puccetti, Anna Rogers, Aleksandr Drozd, and Felice Dell'Orletta. Outlier dimensions that disrupt transformers are driven by frequency. In Yoav Goldberg, Zornitsa Kozareva, and Yue Zhang (eds.), *Findings of the Association for Computational Linguistics: EMNLP 2022*, pp. 1286–1304, Abu Dhabi, United Arab Emirates, December 2022. Association for Computational Linguistics. doi: 10.18653/v1/2022.findings-emnlp.93. URL https://aclanthology.org/2022.findings-emnlp.93.
- Wenqi Shao, Mengzhao Chen, Zhaoyang Zhang, Peng Xu, Lirui Zhao, Zhiqian Li, Kaipeng Zhang, Peng Gao, Yu Qiao, and Ping Luo. Omniquant: Omnidirectionally calibrated quantization for large language models. *arXiv preprint arXiv:2308.13137*, 2023.
- Mohammad Shoeybi, Mostofa Patwary, Raul Puri, Patrick LeGresley, Jared Casper, and Bryan Catanzaro. Megatron-lm: Training multi-billion parameter language models using model parallelism, 2020.

- Daria Soboleva, Faisal Al-Khateeb, Robert Myers, Jacob R Steeves, Joel Hestness, and Nolan Dey. SlimPajama: A 627B token cleaned and deduplicated version of RedPajama. https://www.cerebras.net/blog/ slimpajama-a-627b-token-cleaned-and-deduplicated-version-of-redpajama, 2023. URL https://huggingface.co/datasets/cerebras/SlimPajama-627B.
- Mart van Baalen, Andrey Kuzmin, Suparna S Nair, Yuwei Ren, Eric Mahurin, Chirag Patel, Sundar Subramanian, Sanghyuk Lee, Markus Nagel, Joseph Soriaga, et al. Fp8 versus int8 for efficient deep learning inference. *arXiv preprint arXiv:2303.17951*, 2023.
- Xiuying Wei, Yunchen Zhang, Xiangguo Zhang, Ruihao Gong, Shanghang Zhang, Qi Zhang, Fengwei Yu, and Xianglong Liu. Outlier suppression: Pushing the limit of low-bit transformer language models. In *Proceedings of NeurIPS*, 2022.
- Xiuying Wei, Yunchen Zhang, Yuhang Li, Xiangguo Zhang, Ruihao Gong, Jinyang Guo, and Xianglong Liu. Outlier suppression+: Accurate quantization of large language models by equivalent and optimal shifting and scaling, 2023.
- Xiaoxia Wu, Cheng Li, Reza Yazdani Aminabadi, Zhewei Yao, and Yuxiong He. Understanding int4 quantization for language models: Latency speedup, composability, and failure cases. In *Proceedings of the 40th International Conference on Machine Learning*, Proceedings of Machine Learning Research, pp. 37524–37539, 2023.
- Guangxuan Xiao, Ji Lin, Mickael Seznec, Hao Wu, Julien Demouth, and Song Han. Smoothquant: Accurate and efficient post-training quantization for large language models, 2023.
- Ruibin Xiong, Yunchang Yang, Di He, Kai Zheng, Shuxin Zheng, Chen Xing, Huishuai Zhang, Yanyan Lan, Liwei Wang, and Tieyan Liu. On layer normalization in the transformer architecture. In *International Conference on Machine Learning*, pp. 10524–10533. PMLR, 2020.
- Zhihang Yuan, Lin Niu, Jiawei Liu, Wenyu Liu, Xinggang Wang, Yuzhang Shang, Guangyu Sun, Qiang Wu, Jiaxiang Wu, and Bingzhe Wu. Rptq: Reorder-based post-training quantization for large language models. *arXiv preprint arXiv:2304.01089*, 2023.
- Dongqing Zhang, Jiaolong Yang, Dongqiangzi Ye, and Gang Hua. Lq-nets: Learned quantization for highly accurate and compact deep neural networks. In *Proceedings of the European Conference on Computer Vision (ECCV)*, September 2018.
- Yilong Zhao, Chien-Yu Lin, Kan Zhu, Zihao Ye, Lequn Chen, Size Zheng, Luis Ceze, Arvind Krishnamurthy, Tianqi Chen, and Baris Kasikci. Atom: Low-bit quantization for efficient and accurate llm serving. *arXiv preprint arXiv:*2310.19102, 2023.
- Shuchang Zhou, Yuxin Wu, Zekun Ni, Xinyu Zhou, He Wen, and Yuheng Zou. Dorefa-net: Training low bitwidth convolutional neural networks with low bitwidth gradients. *arXiv* preprint arXiv:1606.06160, 2016.