Cross-Correlated Force Measurement for Thermal Noise Reduction in Torsion Pendulum

Yusuke Okuma,^{1,*} Kiwamu Izumi,^{2,†} Kentaro Komori,^{3,1} and Masaki Ando^{3,1}

¹Department of Physics, University of Tokyo, Bunkyo, Tokyo 113-0033, Japan

²Department of Space Astronomy and Astrophysics,

Institute of Space and Astronautical Science, JAXA

³Research Center for the Early Universe (RESCEU), Graduate School of Science,

University of Tokyo, Bunkyo, Tokyo 113-0033, Japan

(Dated: April 2, 2024)

The torsion pendulum is a prevailing instrument for measuring small forces acting on a solid body or those between solid bodies. While it offers powerful advantages, the measurement precision suffers from thermal noises of the suspending wires giving rise to stochastic torque noises. This letter proposes a new scheme to reduce the effect of such noise by employing a double torsion pendulum and cross-correlation technique based on the theoretical analysis that the thermal torque noise appears at each end of the suspending wire differentially. Cross-correlating two synthesized data streams which are composed of the rotation angles of two torsion stages, it yields the power spectral density estimate of external forces acting on the lower stage with the reduced effect from the thermal torque noises. As an example use case, we discuss the application to the study on the coupling strength of ultra light dark matter to standard model particles. Our evaluation indicates that the upper limit may be improved by an order of magnitude than the previous experiments at 2 mHz, which corresponds to about 8×10^{-18} eV.

INTRODUCTION

Precision measurement of small forces acting on a solid body has played an indispensable role in exploring modern physics. In these measurements, the torsion pendulum has been often employed as a core instrument. Since the epoch-making measurements of the Coulomb force and gravitational constant [1] in the late 18th century, the torsion pendulum has remained as a powerful experimental tool. Nowadays, it has been successfully utilized in multiple disciplines such as Casimir force measurements [2], tests of the equivalence principle [3], verification of gravitational inverse square law [4] and test of gravitational coupling between small masses [5]. Moreover, using optical spring have made torsion pendulum technique more sensitive sensor [6, 7].

The torsion pendulum offers advantages critical for the precision force measurement, including the provision of a low mechanical resonant frequency and decoupling of the rotational mode from the gravitational pull from the Earth [8]. However, it has been known that the measurement precision for external forces is limited by thermal noise from the suspending wire(s) [9, 10]. A straightforward workaround is to cryogenically cool down the apparatus to reduce the magnitude of thermal noise [11]. However, in practice, it could introduce a set of complex systems and therefore the design must be carried out with a great care. Furthermore, the setup must not lose the desired surrounding environment relevant to the application.

In this letter, we propose a new measurement concept for reducing the effect of thermal noise in the torsion pendulum while maintaining the ability to measure small torques or equivalently forces acting on the torsion pendulum. The core idea is to synthesize two measurement signal streams such that the cross correlated spectrum between the two provides an estimate of power spectral density (PSD) of the forces where the contamination from thermal noise is integrated away due to the lack of coherence. We determined that the scheme can be implemented in a double torsion setup as opposed to the single one. This scheme can be implemented together with a cryogenic system and other noise attenuation systems.

Albeit the drawback of losing the phase information associated with the forces being measured, it offers a way to probe the magnitude of the forces in the form of PSD. A number of experiments may benefit from this scheme, including test of gravitational inverse square law [12], gravitational coupling between small masses [5], dark matter search [13] and the ground verification of the gravitational reference sensors for space gravitational wave antennas [14–17].

Additionally, this letter discusses the application to the study on the coupling strength of ultra light dark matter to standard model particles, $g_{B-L}[13]$, as an example. We show that our scheme can improve the sensitivity level by an order of magnitude than the previous record at 2 mHz.

SETUP AND DEFINITIONS

Let us assume the torques or forces being measured to be stationary stochastic. The quantity we desire to estimate in the measurement is the torques in an amplitude spectral density in $\text{Nm}/\sqrt{\text{Hz}}$. The torque can be

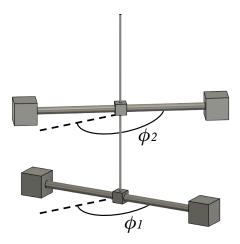


FIG. 1. Illustration of two stage torsion pendulum.

subsequently converted into the effective force acting on a mass by taking the lever arm into account.

As discussed later, thermal noise from the suspending wire would not be reduced if a single-stage torsion pendulum was employed. For the reason, we begin the discussion with a two-stage torsion pendulum as shown in Fig. 1. The lower wire suspends the first torsion mass. The upper wire and second torsion mass suspends the lower wire underneath. Each stage rotates about the wire horizontally with natural frequencies at some mHz. For simplicity, the discussion hereafter is focused on these rotational degrees of freedom only.

The upper and lower stages receive external torques as well as thermal torque noises from the wires. The rotational angles of the two stages, ϕ_1 and ϕ_2 , are continuously measured and recorded. The equations of motion for the two stages in the rotational degrees of freedom can be expressed by

$$\begin{pmatrix} I_1 \ddot{\phi_1} \\ I_2 \dot{\phi_2} \end{pmatrix} = \begin{pmatrix} -I_1 \omega_1^2 & I_1 \omega_1^2 \\ I_1 \omega_1^2 & -I_2 \omega_2^2 - I_1 \omega_1^2 \end{pmatrix} \begin{pmatrix} \phi_1 \\ \phi_2 \end{pmatrix} + \begin{pmatrix} n_1 \\ n_2 \end{pmatrix},$$
(1)

where I_j , ω_j and n_j are the moments of inertia, resonant frequencies and torques applied to the *j*-th stage with $j \in$ 1, 2. In our convention, j = 1 corresponds to the lower stage while j = 2 for the upper (see Fig. 1). To reduce clutter, damping effects are implicitly incorporated in the resonant frequencies, such that ω_j^2 can be later replaced in the frequency domain by $\omega_j^2 (1 + iQ_j^{-1})$ with Q_j the Q value.

Fourier transforming Eq. (1), we obtain

$$\begin{pmatrix} \Phi_1 \\ \Phi_2 \end{pmatrix} = \hat{M} \begin{pmatrix} N_1 \\ N_2 \end{pmatrix}, \tag{2}$$

where $N_j(\omega)$ and $\Phi_j(\omega)$ are the Fourier domain representations of the torques $n_j(t)$ and rotational angles $\phi_j(t)$, respectively. $\hat{M}(\omega)$ is a transfer matrix of the system defined by

$$\hat{M} = a \begin{pmatrix} -I_2(\omega_2^2 - \omega^2) + I_1\omega_1^2 & I_1\omega_1^2 \\ I_1\omega_1^2 & I_1(\omega_1^2 - \omega^2) \end{pmatrix}, \quad (3)$$
$$a = \frac{1}{I_1I_2\omega^4 - I_1(I_1\omega_1^2 + I_2\omega_2^2 + I_2\omega_1^2)\omega^2 + I_1I_2\omega_1^2\omega_2^2}.$$

It is obvious that the rotational motions are consequences of the torques which are linearly combined.

Now, even if no external forces exist, the stages rotate in stochastic manner due to the presence of torques generated by thermal noise of the two wires. Such thermal torque noise in the lower stage can be calculated by directly applying the fluctuation dissipation theorem [9] as,

$$S_{\rm th}^N = 4k_B T \Re \left\{ \frac{1}{i\omega M_{11}} \right\} \quad [{\rm N}^2 {\rm m}^2/{\rm Hz}], \tag{4}$$

where M_{11} is the (1,1) element of the transfer matrix M, k_B is the Boltzmann constant and T the temperature.

An important remark is that Eq. (4) is consistent with the physical process that thermal torque noise of the lower wire drives both upper and lower stages in differential fashion. For this reason and later convenience, we redefine the torque vector in Eq. (2) as,

$$\vec{N} = N_1 \begin{pmatrix} 1\\0 \end{pmatrix} + N_{\text{th}2} \begin{pmatrix} 0\\1 \end{pmatrix} + N_{\text{th}1} \begin{pmatrix} 1\\-1 \end{pmatrix}, \qquad (5)$$

where we have introduced three independent and uncorrelated torques, N_1 and N_{thj} $(j \in 1, 2)$. N_1 represents an external torque acting on the lower stage with thermal noise torques removed. This is the quantity we desire to measure. On the other hand, N_{th1} and N_{th2} represent thermal torque noises from the lower and upper wires, respectively.

One can prove that N_{th1} indeed comes into the system differentially on the upper and lower stages by propagating the PSD of thermal torque noises $S_{\text{thj}}^N = 4k_BTI_j\omega_j^2/\omega Q_j$ via the equation of motion to the net torques as seen in the lower stage. It results in the identical expression to Eq. (4).

CROSS-CORRELATED FORCE MEASUREMENT

Plugging torque vector (5) into Eq. (2), one can explicitly write down the rotational angles as,

$$\Phi_1 = M_{11}N_1 + M_{12}N_{\text{th}2} + (M_{11} - M_{12})N_{\text{th}1}, \quad (6)$$

$$\Phi_2 = M_{21}N_1 + M_{22}N_{\text{th}2} + (M_{21} - M_{22})N_{\text{th}1}.$$
 (7)

There are three unknown quantities i.e., N_1 and $N_{\rm thj}$, while the number of equations is only two. Therefore, given the measurement of angles Φ_j , one cannot solve the equation for N_1 without a contamination from $N_{\rm thj}$. Nonetheless, we discovered a generic solution to estimate the PSD of N_1 , namely S_{11}^N , independently of the other two. Linearly combining Eqs (6) and (7), one can obtain two synthesized data streams as,

$$N_1 + N_{\text{th}2} = \frac{(M_{22} - M_{21})\Phi_1 - (M_{12} - M_{11})\Phi_2}{\det \hat{M}}, (8)$$

$$N_1 + N_{\text{th}1} = \frac{M_{22}\Phi_1 - M_{12}\Phi_2}{\det \hat{M}},$$
(9)

where det \hat{M} is the determinant of matrix \hat{M} . Subsequently, taking the cross correlated spectrum of two synthesized data sets, one obtains,

$$S_{11}^{N} = \frac{1}{|\det \hat{M}|^{2}} \{ M_{22}(M_{22} - M_{21})^{*} S_{11}^{\Phi} - M_{22}(M_{12} - M_{11})^{*} S_{12}^{\Phi} - M_{12}(M_{22} - M_{21})^{*} S_{21}^{\Phi} + M_{12}(M_{12} - M_{11})^{*} S_{22}^{\Phi} \},$$
(10)

where N_1 and N_{thj} are assumed to be independent of each other i.e., $S_{1\text{thj}}^N = S_{\text{th1th2}}^N = 0$. With measurements for a sufficiently long duration of time, one can obtain S_{11}^N separated from the contributions of the thermal noises. We note that since an external torque acting on the upper stage come into the system in the manner identical to N_{th2} , it is also rejected as long as it is incoherent to the others.

Plugging Eq. (3) into (10), one can explicitly write down the PSD of torque acting on the lower stage as,

$$S_{11}^{N} = I_{1}^{2}\omega^{2}(\omega^{2} - \omega_{1}^{*2})S_{11}^{\Phi} + I_{1}^{2}\omega^{2}\omega_{1}^{*2}S_{12}^{\Phi} + I_{1}I_{2}(\omega^{2} - \omega_{2}^{2})(\omega^{2} - \omega_{1}^{*2})S_{21}^{\Phi} + I_{1}I_{2}(\omega^{2} - \omega_{2}^{2})\omega_{1}^{*2}S_{22}^{\Phi}.$$
(11)

This serves as a recipe for obtaining the cross-correlated force estimate. The rotation angles ϕ_j must be continuously monitored and recorded to obtain the auto- and cross-correlated spectra, S_{jk}^{Φ} . Note that, in real experiment, one must take the real part of Eq. (11) to obtain the PSD. Taking the absolute value of Eq. (11) is fine for evaluating only S_{11}^N . But considering residual thermal noise (see following sections), taking the real part results in smaller noise. Besides, the mechanical properties must be characterized to obtain the handful parameters, namely I_j and ω_j . An implicit assumption is that the mechanical properties are time-invariant throughout the measurements.

We remark that the single-stage torsion pendulum cannot adopt this cross-correlated force estimate. In the case of a single-stage torsion pendulum, it is equivalent to set $I_2 \rightarrow \infty$, resulting in det $\hat{M} \rightarrow 0$ in Eq. (3). This means that N_1 and $N_{\text{th}1}$ are degenerate unless another information is incorporated.

One drawback in this scheme is that the phase information becomes inaccessible. The resulting estimation of external torque n_1 is presented in the form of PSD. Therefore, it is not possible to bring this quantity back into a set of time series data representing n_1 .

PRACTICAL LIMITATIONS

The discussion so far has been restricted to an ideal situation. However, in practice, the performance of the force estimation would be deteriorated in three aspects, namely an estimation bias, residual thermal noise torques and sensing noises. While the first two effects arise due to inaccurate knowledge on the system parameters, the last adds another noise into the estimation independently of the accuracy for the system parameters.

As written in Eq. (11), the system parameters I_j , ω_j and Q_j have to be known accurately. Any errors in the system parameter values would lead to an incomplete result. In fact, the resulting PSD estimate would underestimate or overestimate the true value S_{11}^N and simultaneously leave residual thermal noise torques. When the system parameters are inaccurate, the right hand side in Eq. (11) can be expressed by,

$$(\text{RHS}(11)) = S_{11}^N + \Delta S_{11}^N + \Delta S_{\text{th1}}^N + \Delta S_{\text{th2}}^N, \quad (12)$$

where ΔX denotes the error associated with quantity X. While the first term represents the true value, the second term acts as an estimation bias against the true value. The last two terms are residual thermal torque noises which would mask the true value in the spectrum.

Table I summarizes the contributions of various errors to the estimation. The errors were expanded up to the first order and propagated to the resulting estimate in two distinct frequency regimes, namely $\omega \ll \omega_j$ and $\omega_j \ll \omega$. As seen in the table, the relative signs between the errors matter.

To quantitatively highlight such effects, we ran a numerical simulation with a concrete set of system parameters as T = 300 K, $I_j = 3 \times 10^{-3}$ kg m², $\omega_j/(2\pi) = 10^{-3}$ Hz and Q = 10. In the simulation, the system parameters were deliberately changed by $\alpha + \delta \alpha$ ($\alpha \in I_j, \omega_j, Q_j$), with $\delta \alpha$ an error with respect to the true vale α . We adopted the Monte Carlo analysis [18], where we assumed $\delta \alpha$ to obey a gaussian distribution with zero-mean and fractional standard deviation of 0.01. In total, 100,000 realizations were computed. The system parameters were randomly sampled at each time.

The left panel in Fig. 2 shows the effect from the residual thermal torque noises in the PSD. As summarized in Table I, the dominant contributors at frequencies higher than the resonances were identified to be errors in the moment of inertia or $\delta I_{1,2}/I_{1,2}$. This is because the mechanical responses of the system resemble a free mass response in this regime. In contrast, residual thermal torque noise was confirmed to scale as ω^2 in PSD at frequencies lower than the resonances. Therefore, thermal noise is further suppressed at low frequencies.

The right panel in Fig. 2 shows the simulation results for the estimation bias against the true value in $S_{1,1}^N$. The relative bias normalized by the true value is almost flat

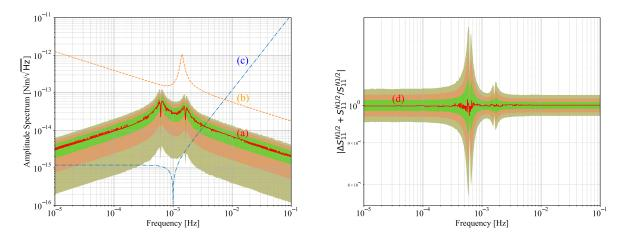


FIG. 2. (Left) Contribution of residual thermal torque and sensing noises to the torque sensitivity of lower stage. The colored contours represent the occurrence intervals of 99.7%, 95% and 68% at given frequency points. (a) Red line represents the most frequent value. (b) Dashed line shows thermal noise without cross-correlated technique using Eq (4) for comparison. (c) Dash-dotted line shows sensing noise. (Right) Relative bias in the estimate of S_{11}^N . Filled contours obey the same color scheme as the left panel based on the occurrence. (d) Red line represents the most frequent value.

TABLE I. Summary of various contributions to the resulting torque estimate.

	Low freq., $\omega \ll \omega_{1,2}$	High freq., $\omega_{1,2} \ll \omega$
Residual thermal	$\frac{\omega^2}{\omega_1^{*2}} \left(-\frac{\delta I_1}{I_1} + \frac{\delta I_2}{I_2} + 2\frac{\delta \omega_2^*}{\omega_2^*} \right) S_{\text{th1}}^N + \frac{2I_1 \omega^2}{I_2 \omega_2^2} \frac{\delta \omega_1}{\omega_1} S_{\text{th2}}^N$	$\left(rac{\delta I_1}{I_1}-rac{\delta I_2}{I_2} ight)S_{ m th1}^N$
Relative uncertainty	$\left(\frac{\delta I_1}{I_1} + \frac{\delta I_2}{I_2} + \frac{2\delta\omega_1}{\omega_1} + \frac{2\delta\omega_2^*}{\omega_2^*}\right)S_{11}^N$	$\frac{2\delta I_1}{I_1}S_{11}^N$
Sensing noise	$-I_1 I_2 \omega_1^{*2} \omega_2^2 S_{n2}^{\Phi}$	$I_1^2 \omega^4 S_{n1}^{\Phi}$

across the frequency band with amplification structures at around the resonant frequencies.

Finally, the effect of sensing noise is studied. We add moderate sensing noise of $\sqrt{S_{nj}^{\Phi}} = 10^{-8} \text{ rad}/\sqrt{\text{Hz}}$ to the measurements of the rotational degrees of freedom. As shown in Table I, the lower moment of inertia and the lower resonant frequency, the smaller level sensing noise limit lie. This is because a small moment of inertia and resonant frequencies lead to mechanically soft system which gives a large response in rotation angles for given torques. At frequencies above ω_j , sensing noise reaches the level as high as those without the cross-correlation scheme. In this region, the sensing noise scales as ω^4 in PSD.

The system parameters may be fine-tuned offline to minimize the residual thermal torque noises and bias in the estimation. Even if such an optimization is implemented, sensing noise would persist as a major source limiting the torque sensitivity. Nonetheless, sensing noise can be also reduced if a pair of independent angular sensors are introduced for each stage. In fact, such a scheme has been used in the development of the gravitational reference sensor [19]. Therefore both thermal and sensing noises would be eliminated with the measurement for infinitely long time. In reality, the measurement time of approximately a day is required for the cross-correlated spectrum to reach the level limited by the inaccuracy of system parameters as shown in Fig(2) above 1 mHz.

DISCUSSION

One of the experiments that may benefit from the cross-correlated force measurement is the dark matter search using a torsion pendulum. Ultra light dark matter (ULDM), a candidate for dark matter, has the possibility to be composed of vector field [23] and could couple to B-L with B and L being baryon and lepton numbers, respectively. Using the torsion pendulum, one can experimentally study the coupling strength of ULDM to standard model particles, $g_{\rm B-L}$. The Eöt-Wash equivalence principle experiment [22] limits $g_{\rm B-L} \leq 1 \times 10^{-24}$ below tens of mHz. At 2 mHz, the upper limit for $g_{\rm B-L}$ is set to be less than 1×10^{-25} [13], which is the most stringent limit to our best knowledge.

The cross-correlated force measurement is capable of improving these limits below a few mHz including the one at 2 mHz by an order of magnitude as shown in

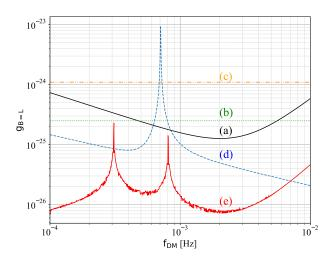


FIG. 3. Expected upper limits on the coupling strength of ULDM to standard model particle. (a) Upper limits on the amplitude of field along X axis in geocentric celestial coordinates [13]. (b) Upper limit by MICROSCOPE [20, 21]. (c) Upper limit by Eöt-Wash equivalence principle experiment [22]. (d) Thermal noise without cross-correlation. (e) Sum of the most frequent value and sensing noise.

Fig. 3. Our expectation is derived based on [24]. We ran another set of Monte-Carlo simulation using the system parameters T = 300 K, $I_j = 3.78 \times 10^{-5}$ kg m², $\omega_j/(2\pi) = 0.5 \times 10^{-3}$ Hz, $Q_j = 200$, l = 0.05 m, $m = 19.4 \times 10^{-3}$ kg, $\tau = 91.4$ days and $\Delta_{\rm B-L} = 0.0359$, where l is the arm length of torsion pendulum, m is the mass of test bodies, τ is the data measurement time and $\Delta_{\rm B-L}$ the difference in the charge to-mass ratios of the two atomic species in the dipole. Also in this simulation, I_j , ω_j and Q_j are assumed to obey a gaussian distribution with zero-mean and fractional standard deviation of 0.01. We chose small Q values comparing to [13] in which Q = 460,000 is achieved. This is because a small Q value makes it easy to commission the apparatus in practice.

CONCLUSION

This letter proposes a new scheme, the cross-correlated force measurement. The scheme utilizes the crosscorrelation to overcome the sensitivity limit of thermal torque noises which would otherwise limit the sensitivity of precision force measurement in the torsion pendulum. Both qualitative and quantitative analyses for the sensitivity are presented. Inaccurate knowledge on the system parameters would limit the practical sensitivity, which invites a concrete idea for offline optimization scheme to further reduce residual thermal torque noises. The scheme can be implemented with the sensing noise reduction method [19], enabling an apparatus to be significantly less sensitive to both thermal and sensing noises. As a use case, the application to the Ultra-light dark matter search is discussed. The cross-correlated force measurement is capable of improving the upper limits of $g_{\rm B-L}$ at frequencies below tens of mHz. The scheme, however, shall be experimentally verified.

- * okuma-yusuke319@g.ecc.u-tokyo.ac.jp
- [†] kiwamu@astro.isas.jaxa.jp
- H. Cavendish, Philosophical Transactions of the Royal Society of London, 469 (1798)
- [2] S. K. Lamoreaux, Physical Review Letters 78, 5 (1997)
- [3] E. G. Adelberger, C. Stubbs, B. R. Heckel, Y. Su, H. Swanson, G. Smith, J. Gundlach, and W. Rogers, Physical Review D 42, 3267 (1990)
- [4] J. Hoskins, R. Newman, R. Spero, and J. Schultz, Physical Review D 32, 3084 (1985)
- [5] T. Westphal, H. Hepach, J. Pfaff, and M. Aspelmeyer, Nature 591, 225 (2021)
- [6] Q.-L. Wang, H.-C. Yeh, Z.-B. Zhou, and J. Luo, Physical Review A 80, 043811 (2009)
- [7] K. Komori, Y. Enomoto, C. P. Ooi, Y. Miyazaki, N. Matsumoto, V. Sudhir, Y. Michimura, and M. Ando, Physical Review A 101, 011802 (2020)
- [8] G. Gillies and R. Ritter, Review of scientific instruments 64, 283 (1993)
- [9] P. R. Saulson, Physical Review D 42, 2437 (1990)
- [10] G. I. González and P. R. Saulson Physics Letters A 201, 12 (1995)
- [11] R. Newman, M. Bantel, E. Berg, and W. Cross, Philosophical Transactions of the Royal Society A: Mathematical, Physical and Engineering Sciences 372, 20140025 (2014)
- [12] W.-H. Tan, S.-Q. Yang, C.-G. Shao, J. Li, A.-B. Du, B.-F. Zhan, Q.-L. Wang, P.-S. Luo, L.-C. Tu, and J. Luo, Physical Review Letters 116, 131101 (2016)
- [13] E. Shaw, M. Ross, C. Hagedorn, E. Adelberger, and J. Gundlach, Physical Review D 105, 042007 (2022)
- [14] P. Amaro-Seoane, H. Audley, S. Babak, J. Baker, E. Barausse, P. Bender, E. Berti, P. Binetruy, M. Born, D. Bortoluzzi, *et al.*, arXiv preprint arXiv:1702.00786 (2017)
- [15] J. Luo, L.-S. Chen, H.-Z. Duan, Y.-G. Gong, S. Hu, J. Ji, Q. Liu, J. Mei, V. Milyukov, M. Sazhin, et al., Classical and Quantum Gravity 33, 035010 (2016)
- [16] W.-R. Hu and Y.-L. Wu, The taiji program in space for gravitational wave physics and the nature of gravity (2017)
- [17] S. Kawamura, M. Ando, N. Seto, S. Sato, T. Nakamura, K. Tsubono, N. Kanda, T. Tanaka, J. Yokoyama, I. Funaki, *et al.*, Classical and Quantum Gravity 28, 094011 (2011)
- [18] N. Metropolis and S. Ulam, Journal of the American statistical association 44, 335 (1949)
- [19] L. Carbone, G. Ciani, R. Dolesi, M. Hueller, D. Tombolato, S. Vitale, W. J. Weber, and A. Cavalleri, Physical Review D 75, 042001 (2007)
- [20] P. Touboul, G. Métris, M. Rodrigues, Y. André, Q. Baghi, J. Bergé, D. Boulanger, S. Bremer, P. Carle, R. Chhun, et al., Physical Review Letters 119,

 $231101\ (2017)$

- [21] P. Fayet, Physical Review D 97, 055039 (2018)
- [22] T. A. Wagner, S. Schlamminger, J. Gundlach, and E. G. Adelberger, Classical and Quantum Gravity 29,

184002 (2012)

- [23] A. E. Nelson and J. Scholtz, Physical Review D 84, 103501 (2011)
- [24] J. Manley, M. D. Chowdhury, D. Grin, S. Singh, and D. J. Wilson, Physical Review Letters 126, 061301 (2021)