Oscillations in the Dark?

Luis A. Escamilla, 1,2,* Supriya Pan, 3,4,† Eleonora Di Valentino, 1,‡ Andronikos Paliathanasis, $^{4,5,\$}$ José Alberto Vázquez, 2,¶ and Weigiang Yang 6,**

¹School of Mathematics and Statistics, University of Sheffield,

Hounsfield Road, Sheffield S3 7RH, United Kingdom

²Instituto de Ciencias Físicas, Universidad Nacional Autónoma de México, Cuernavaca, Morelos, 62210, México

³Department of Mathematics, Presidency University, 86/1 College Street, Kolkata 700073, India

⁴Institute of Systems Science, Durban University of Technology,

PO Box 1334, Durban 4000, Republic of South Africa

⁵Departmento de Matemáticas, Universidad Católica del Norte,

Avda. Angamos 0610, Casilla 1280 Antofagasta, Chile

⁶Department of Physics, Liaoning Normal University, Dalian, 116029, P. R. China

The main aim of this work is to use a model-independent approach, along with late-time observational probes, to reconstruct the Dark Energy (DE) equation of state $w_{\rm DE}(z)$. Our analysis showed that, for a late time universe, $w_{\rm DE}$ deviates from being a constant but in contrast exhibits an oscillatory behavior, hence both quintessence ($w_{\rm DE} > -1$) and phantom ($w_{\rm DE} < -1$) regimes are equally allowed. In order to portray this oscillatory behavior, we explored various parametrizations for the equation of state and identified the closest approximation based on the goodness of fit with the data and the Bayesian evidence analysis. Our findings indicated that while all considered oscillating DE parametrizations provided a better fit to the data, compared to the cosmological constant, they are penalized in the Bayesian evidence analysis due to the additional free parameters. Overall, the present article demonstrates that in the low redshift regime, the equation of state of the DE prefers to be dynamical and oscillating. We anticipate that future cosmological probes will take a stand in this direction.

I. INTRODUCTION

The physics of the dark sector in our universe, consisting of two dominant components (which together make up nearly 96% of the total energy budget), namely, a non-luminous Dark Matter (DM) fluid and Dark Energy (DE), has remained a significant mystery for cosmologists for the past two decades. The DM sector plays a crucial role in the observed structure formation of our universe, while the DE is believed to be responsible for the unknown mechanism driving the current accelerating phase of our universe. Based on existing observational evidence, DM behaves as a pressure-less or cold fluid (referred to as CDM), while DE is adequately described by a positive cosmological constant, Λ , incorporated into the gravitational equations of Einstein's General Relativity. The cosmological constant corresponds to the vacuum energy with a constant equation of state $w = p_{\Lambda}/\rho_{\Lambda} = -1$, where p_{Λ} and ρ_{Λ} are the pressure and energy density of the vacuum energy sector, respectively. In this case the DE is non-dynamical. The resulting picture – known as ΛCDM or standard model cosmology – has been quite successful in explaining a large span of the observational datasets. However, the Λ CDM cosmology is facing both

theoretical and observational challenges. The cosmological constant problem [1] and the cosmic coincidence problem [2] were among the initial challenges for Λ CDM, and motivated cosmologists to explore alternative scenarios. On the other hand, recent advancements in observational data consistently report discrepancies in the estimations of key cosmological parameters obtained from early-time measurements, such as those from the cosmic microwave background radiation analyzed by Planck (under the assumption of the Λ CDM paradigm), when compared to estimations from other astronomical probes. Specifically, the $\sim 5\sigma$ tension on the Hubble constant H_0 between the Λ CDM based Planck [3] and the SH0ES (Supernova H0 for the Equation of State) collaboration [4] has emerged as a significant issue and probably demands a revision of the standard cosmological model. Given the impressive fit of Λ CDM with numerous astronomical probes, one may expect that this model might be an approximate version of the ultimate cosmological picture that is yet to be unveiled. As a consequence, several revisions of it have been suggested and they have been consequently investigated using various astronomical probes [5–12]. In particular in the DE sector, among the others in the late time universe, revisions can be categorized into two main directions: DE scenarios in the context of Einstein's General Relativity [13–15] and alternative models based on modified gravity [16–22].

The simplest revision of Λ CDM cosmology appears in the introduction of the dynamical DE, where the DE equation of state $w_{\rm DE} = p_{\rm DE}/\rho_{\rm DE}$ is either a constant with a value different from -1, or, it is a function of the cosmic variables. Since there is no fundamental

^{*} luis.escamilla@icf.unam.mx

[†] supriya.maths@presiuniv.ac.in

[‡] e.divalentino@sheffield.ac.uk

[§] anpaliat@phys.uoa.gr

javazquez@icf.unam.mx

^{**} d11102004@163.com

principle to derive $w_{\rm DE}$, therefore, an infinite number of models can be proposed and finally confronted with observational data. This is one of the potential approaches in which the observational data are used to restrict the choices of the dynamical DE models. On the contrary, one can reconstruct the evolution of $w_{\rm DE}$ without making any prior assumptions about the underlying model. This alternative approach is appealing because it leads to a model-independent reconstruction of the DE equation of state and, because of this characteristic, it could be used to discriminate between the dark energy parametrizations. Recognizing the potential of this approach in discriminating between the DE parametrizations based on their equation of state, we conducted a model-independent reconstruction of $w_{\rm DE}$. Our analysis revealed that the reconstructed $w_{\rm DE}$ exhibits oscillatory behavior (in the following sections, we will elaborate on the methodology of this reconstruction and present corresponding plots to illustrate our findings). The possibility of an oscillating $w_{\rm DE}$ can also be found in earlier works [23]. However, the specific expression for an oscillating $w_{\rm DE}$ is not yet known, and henceforth, one can try to model $w_{\rm DE}$ through different phenomenological parametrizations. This henceforth became a motivation to test oscillating DE equation of state parametrizations in this work. From a theoretical point of view, the proposal for an oscillating $w_{\rm DE}$ is very interesting. As the evolution of DE is not yet uncovered, therefore, in principle, the oscillation in the DE equation of state cannot be excluded unless the observational data is in strong disagreement with such possibility. This motivated several investigators to work with the oscillating DE equation of state [24–38]. And the reconstructed $w_{\rm DE}$ as done in this article further strengthens the possibility of oscillations in the DE equation of state.

The article is organized as follows. In section II we describe the gravitational equations and introduce the oscillating DE parametrizations. In section III, we describe the observational data and methodology. Then in section IV we discuss the results and their implications. Finally, in section \overline{V} , we give our conclusions.

II. OSCILLATING DARK ENERGY

We consider that the geometry of our universe is well described by the Friedmann-Lemaître-Robertson-Walker (FLRW) line element given by

$$ds^{2} = -dt^{2} + a^{2}(t) \left[\frac{dr^{2}}{1 - Kr^{2}} + r^{2}(d\theta^{2} + \sin^{2}\theta d\phi^{2}) \right],$$
(1)

in which (t, r, θ, ϕ) are the co-moving coordinates; a(t) is the expansion scale factor of the universe (hereafter denoted simply by "a"); K stands for the spatial geometry of the universe where K = 0 corresponds to a spatially flat universe; K = -1 corresponds to an open universe,

and K=1 corresponds to a closed universe. We assume that the gravitational sector of the universe is described by Einstein's General Relativity and the matter sector of the universe is minimally coupled to gravity. In this framework, one can write down the Einstein's gravitational equations as follows

$$\rho = \frac{3}{8\pi G} \left(H^2 + \frac{K}{a^2} \right),\tag{2}$$

$$\frac{\ddot{a}}{a} = -\frac{4\pi G}{3}(3p + \rho),\tag{3}$$

where an overhead dot represents the derivative with respect to the cosmic time; $H \equiv \dot{a}/a$ is the Hubble rate of the FLRW universe; p and ρ are, respectively, the pressure and energy density of the total matter sector of the universe. From equations (2) and (3), or alternatively, using the Bianchi's identity, one arrives at the conservation equation of the total fluid

$$\dot{\rho} + 3H(p+\rho) = 0. \tag{4}$$

As ρ includes the total energy density of all the fluids and if the fluids do not interact with each other (which is the case of this article), hence, for the *i*-th fluid, the conservation equation becomes $\dot{\rho}_i + 3H(p_i + \rho_i) = 0$. Now, as usual, we consider that the matter sector of the universe is comprised of pressure-less matter (baryons+cold DM) and a DE fluid. We have neglected radiation as its effects are negligible in the late time. All the fluids obey a barotropic equation of state $p_i = w_i \rho_i$ where for pressure-less matter $w_{\rm m}=0$ and for DE, $w_{\rm DE}$ is dynamical. From the conservation equation of each fluid, one can derive that $\rho_{\rm r} = \rho_{\rm r0}(a/a_0)^{-4}$, $\rho_{\rm m} = \rho_{\rm m0}(a/a_0)^{-3}$, where $\rho_{\rm r0}$ and $\rho_{\rm m0}$ are respectively the present values of $\rho_{\rm r}$ and $\rho_{\rm m}$; a_0 is the scale factor at present time, which from now on we set to be unity (i.e., $a_0 = 1$). Finally, the evolution of the DE density becomes:

$$\rho_{\rm DE} = \rho_{\rm DE,0} \, \exp\left(-\int_{a_0}^a \frac{1 + w_{\rm DE}}{a} \, da\right),$$
(5)

which dictates that depending on the functional form of $w_{\rm DE}$, the evolution of the energy density varies. In this work, we assume that $w_{\rm DE}$ has an oscillating nature. As one can propose a variety of oscillating DE EoS parametrizations, in this work we started with some already known ones with many free parameters and then considered some other new parametrizations with fewer free parameters. In Table I, we summarize the EoS parametrizations that we wish to study. Some of them have already been proposed in the literature, and some of them are new, proposed in this work. The new parameterizations in this work (models 8-12) are proposed as a way to reproduce a heavy oscillatory behavior at late times (0 < z < 3) with as few parameters as possible (2) in this case). This does not mean that these are the only available parameterizations to exhibit these features, but rather that we choose to focus on them. Other options

are possible, but their study is beyond the scope of this work. Let us note that given a particular choice of the oscillating $w_{\rm DE}$, one can further investigate how this affects other cosmic variables. For example, the deceleration parameter $q=-(1+\dot{H}/H^2)$ can be expressed in terms of the cosmic fluids as follows:

$$q = -1 - \frac{K}{a^2 H^2} + 4\pi G \left(\frac{p+\rho}{H^2}\right). \tag{6}$$

Now, for a specific equation of state of DE, one can trace the evolution of the universe from eqn. (6) and investigate whether for this particular equation of state of DE, our universe enters into the accelerating phase from the decelerating one. In this article we have considered the spatial flatness of the FLRW universe, i.e., K=0.

III. OBSERVATIONAL DATA AND THE METHODOLOGY

As our objective is to carry out parameter inference within various DE models, it is imperative to have suitable datasets at our disposal. In this study, we will utilize the following ones:

- The PantheonPlus supernova type Ia (SNeIa) sample [40], which encompasses 1701 light curves corresponding to 1550 unique SNeIa within the redshift range of 0.001 < z < 2.26. This dataset will be referred to as SN.
- Measurements of Baryon Acoustic Oscillation (BAO) containing the SDSS Galaxy Consensus, quasars and Lyman- α forests [41]. The sound horizon is calibrated by using BBN [42]. These datasets are thoroughly detailed in Table 3 of Ref. [41]. In this work, we will collectively refer to this set of measurements as BAO.
- The Hubble parameter serves as a key indicator of the Universe's expansion rate. This parameter is determined by collecting measurements from ancient stars, referred to as cosmic chronometers, which effectively act as "standard clocks" in cosmology. In our study, we rely on a compilation of these cosmic chronometers [43–49], denoted as *CC* in the datasets. This dataset is available in the repository [50].
- The SDSS-IV sample of the growth rate parameter from redshift space distortions (RSD) [41], which contains 6 measurements of $f\sigma_8$ as a function of redshift. We will refer to this dataset as fs8.

To determine the optimal parameter values for our models, we employ a customized Bayesian inference code, known as SimpleMC [51, 52], specifically designed for computing expansion rates and distances based on the

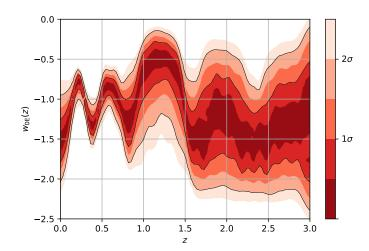


FIG. 1. The reconstructed equation of state for DE for 20 bins using the combined dataset from CC+SN+BAO+fs8 reveals an oscillating feature of $w_{\rm DE}$, particularly at low redshifts.

Friedmann equation. For each model, we calculate its Bayesian evidence denoted as E_i . To facilitate a comparison between two different models (designated as 1 and 2), we rely on the Bayes' factor $B_{1,2}$, defined as the ratio of their respective evidences, or more precisely, the natural logarithm of this ratio. When using the empirical revised Jeffreys' scale, shown in Table II, we gain a robust understanding of the relative performance of alternative models.

In assessing the goodness of fit of our reconstructions, particularly in relation to $\Lambda \mathrm{CDM}$, we employ the value $-2\ln\mathcal{L}_{\mathrm{max}}$ for each model, where $\mathcal{L}_{\mathrm{max}}$ is the maximum likelihood obtained within a Bayesian context. For a comprehensive review of cosmological Bayesian inference, we refer to [53]. The SimpleMC code also makes use of the dynesty library [54], which leverages nested sampling techniques to compute the Bayesian evidence. The selection of the number of live points adheres to the general rule of thumb, specifically $50 \times \mathrm{ndim}$ [55], where ndim denotes the total number of parameters subject to sampling.

As stated in the introduction, the first reconstruction made consists of a model independent approach using a binning scheme. In this method, steps or bins are used to represent any function f, connecting them with hyperbolic tangents to ensure continuity. The target function is defined as follows:

$$f(z) = f_1 + \sum_{i=1}^{N-1} \frac{f_{i+1} - f_i}{2} \left(1 + \tanh\left(\frac{z - z_i}{\xi}\right) \right), \quad (7)$$

where N is the number of bins, f_i is the amplitude of the bin value, z_i is the position where the bin begins in the z axis, and ξ is a smoothness parameter. For a detailed explanation on how this approach to a reconstruction works please refer to [56]. In this case the reconstructed quantity is the equation of state parameter $w_{\rm DE}(z)$, so

TABLE I. The table summarizes a variety of oscillating dark energy parametrizations considered in this work. It is very important to note that in all the parametrizations displayed above, w_0 does not always refer to the present value of the DE EoS. We have kept similar notations as used by the corresponding authors. Thus, the present value of the DE EoS is the one that can be obtained by setting z = 0 in $w_{\text{DE}}(z)$. For example, in Models 4 - 7, w_0 is the present value of the DE EoS, but in Model 1, 2, 3, the present value of the DE EoS are, $w_0 + w_1 \cos(A \ln(1/a_c))$, $w_1 + w_2 \cos(w_3 + a_c)$ and $w_c - A \sin(\theta)$, respectively. On the other hand, for Models 8 - 12, the present value of the DE EoS is -1.

Model No.	Expression of $w_{\rm DE}$	Free parameters	Reference
1	$w_0 + w_1 \cos(A \ln(a/a_c))$	4	Ref. [27]
2	$w_1 + w_2 a \cos(w_3 a + a_c)$	4	Ref. [39]
3	$w_c - A\sin(B\ln a + \theta)$	4	Ref. [26]
4	$w_0 + b \{1 - \cos[\ln(1+z)]\}$	2	Ref. [34]
5	$w_0 + b\sin\left[\ln(1+z)\right]$	2	Ref. [34]
6	$w_0 + b \left[\frac{\sin(1+z)}{1+z} - \sin 1 \right]$	2	Ref. [34]
7	$w_0 + b \left[\frac{z}{1+z} \right] \cos(1+z)$	2	Ref. [34]
8	$-1 + \frac{w_1}{1+z^2} \sin(w_2 z)$	2	This work
9	$-1 + \frac{w_1 z}{1 + z^2} \sin\left(w_2 z\right)$	2	This work
10	$-1 + \frac{w_1 z}{1+z^2} \cos\left(w_2 z\right)$	2	This work
11	$-1 + \frac{w_1 z}{1+z^2} (\cos(w_2 z))^2$	2	This work
12	$-1 + \frac{w_1 z}{1+z^2} (\cos(w_2 z))^3$	2	This work

TABLE II. Revised Jeffreys' scale for model selection.

$\ln B_{12}$	Odds	Probability	Strength of evidence
< 1.0	<3:1	< 0.75	Inconclusive
1.0	\sim 3:1	0.750	Weak evidence
2.5	\sim 12:1	0.923	Moderate evidence
5.0	\sim 150:1	0.993	Strong evidence

the bins take the form of w_i . The number of bins is N=20 and the smoothness parameter takes the value of $\xi=0.1$. The flat priors will be $w_i(z_i):[-2.5,0.0]$.

Regarding the flat priors of the cosmological parameters for every reconstruction, including the EoS parametrizations, the following ranges were imposed: Ω_m (matter density parameter) was constrained within the range of [0.1, 0.5], $\Omega_b h^2$ (physical baryon density) within [0.02, 0.025], and h (dimensionless Hubble parameter, where $H_0 = 100h \text{ s}^{-1} \text{ Mpc}^{-1} \text{ km}$) within [0.4, 0.9]. For the model-specific parameters of the oscillating EoS parametrizations we choose the following flat priors:

• Model 1:
$$w_0 = [-2.0, 0.0], w_1 = [-5.0, 5.0], A = [-5.0, 5.0], a_c = [0.001, 10]$$

• Model 2:
$$w_1 = [-2.0, 0.0], w_2 = [-5.0, 5.0], w_3 =$$

$$[-5.0, 5.0], a_c = [0.001, 10]$$

- Model 3: $w_c = [-2.0, 0.0], A = [-5.0, 5.0], B = [-5.0, 5.0], \theta = [0.001, 10]$
- Models 4-7: $w_0 = [-2.0, 0.0], b = [-5.0, 5.0]$
- Models 8-10: $w_1 = [-5.0, 5.0], w_2 = [-10.0, 10.0]$
- Models 11-12: $w_1 = [-5.0, 5.0], w_2 = [-3.0, 3.0]$

IV. RESULTS AND THEIR IMPLICATIONS

Here we summarize the results obtained from all the parametrizations after conducting parameter inference on them. We begin with the reconstructed equation of state of DE using bins and CC+SN+BAO+fs8, as shown in Fig. 1. From 1, it is evident that the reconstructed $w_{\rm DE}$ exhibits oscillatory behavior around $w_{\rm DE}=-1$ during late times. This oscillation implies a transition between the quintessence ($w_{\rm DE}>-1$) and phantom ($w_{\rm DE}<-1$) regimes. This finding aligns with recent studies suggesting an oscillating nature of $w_{\rm DE}$ in the late-time evolution of the universe [23, 57]. We can also observe a preference for this behavior reflected in the $-2\Delta \ln \mathcal{L}_{\rm max}$ value of -14.72 (as shown in Table III). However, this preference

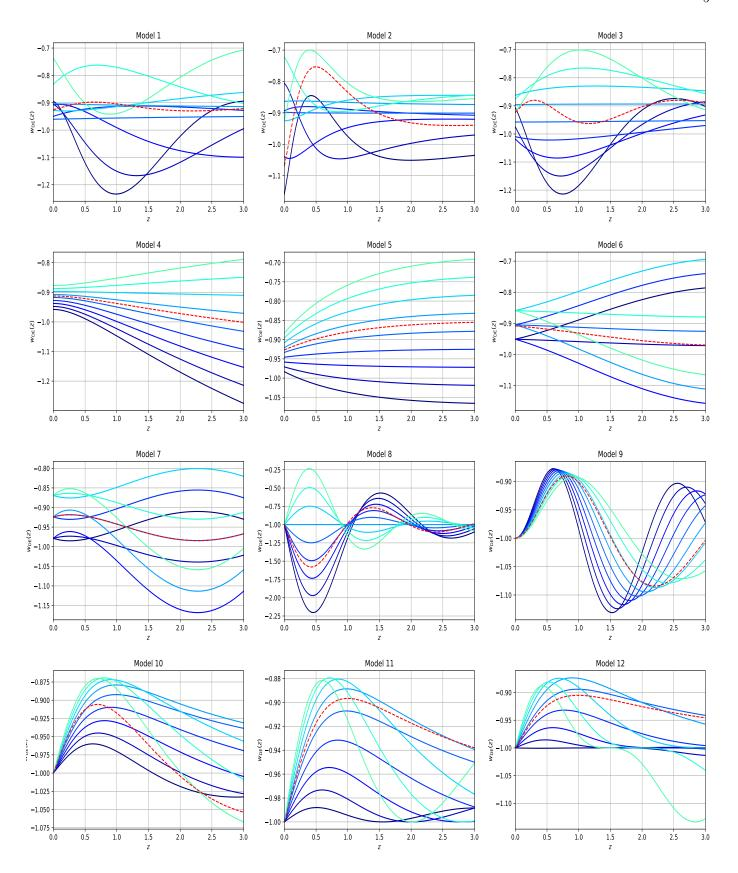


FIG. 2. The best-fit curve (red line) together with the 1σ curves representing $w_{\rm DE}$ for all the DE parametrizations considering the combined dataset CC+SN+BAO+fs8. The different curves represent the behaviour of each parameterization when taking values distributed along the inferred 1σ range of their respective parameters.

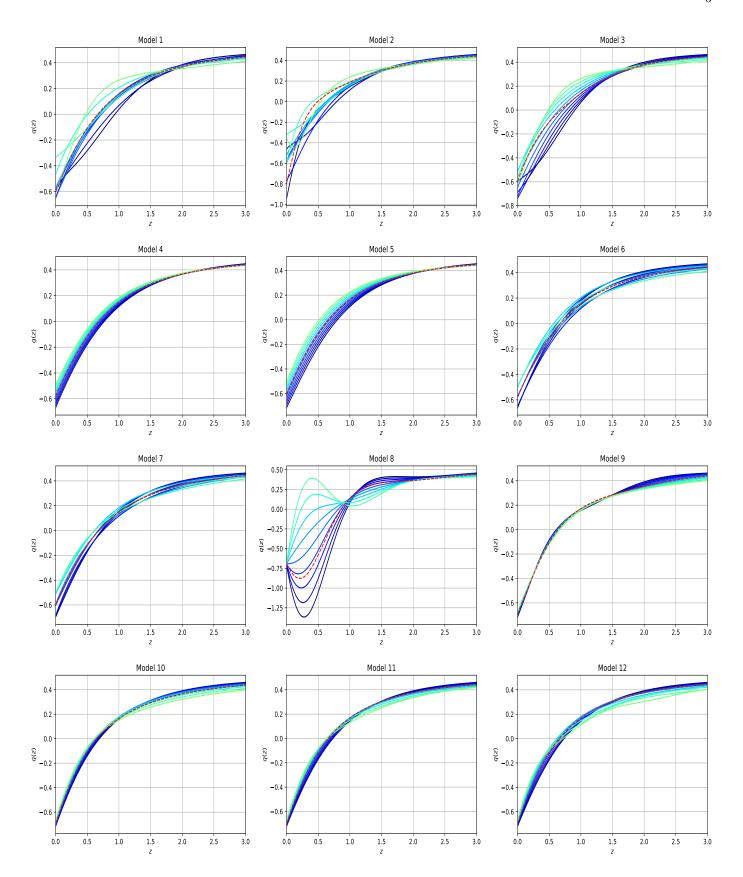


FIG. 3. The statistical behavior of the deceleration parameter for all the DE parametrizations has been displayed considering the combined dataset CC+SN+BAO+fs8. In each graph the red curve represents the best-fit curve filled with the 1σ region.

can also be attributed to the high number of parameters (20) used for this reconstruction, which enables a better fit to the data. Nonetheless, these additional degrees of freedom come with a significant caveat: a penalty in the value of the Bayes' Factor, which is 4.41 in this case, indicating it as the least favored among the options. Now, having this reconstructed version of $w_{\rm DE}$, one can further investigate the viability of the existing oscillating DE parametrizations. However, there's an opportunity to enhance these models by utilizing fewer additional parameters to avoid substantial penalization. Let us now discuss the parameterizations displayed in Table I. Their performance in fitting the data and Bayesian Evidence is reported in Table III. The best-fit values of all the free parameters of the oscillating DE parametrizations are reported in Table IV. And finally, Figs. 2 and 3 highlight the qualitative features of all the DE parametrizations in terms of their equation of state and deceleration parameter q(z). In Fig. 2, the evolution of all the DE parametrizations is depicted. It is noticeable that, except for Model 11, all the parametrizations allow for both quintessence and phantom behavior within 1σ . In Fig. 3, we present the evolution of the deceleration parameter, revealing a clear transition from the past decelerating phase to the current accelerating phase for all parametrizations. In addition, for Model 8, we observe an indication (even if not statistically significant) for the slowing down of the cosmic acceleration and based on the turning nature of the curve, maybe in future our universe could enter into a decelerating phase.

At last in Fig. 4 we show the best-fit values of $w_{\rm DE}$ at present time (i.e. $w_{\rm DE}(z=0)$) obtained in all the oscillating DE parametrizations for the combined dataset CC+SN+BAO+fs8. Note that for Models 8-12, because of the way they are defined, they attain $w_{DE}(z=0) =$ -1. For the remaining parametrizations, the current nature (z = 0) of the oscillating DE EoS is quintessential in most of the cases (phantom nature only for Model 2), which is reflected from Fig. 4. Introducing an extra parameter for models 8-12 to attain a different value at z = 0 could potentially exhibit a similar tendency. However, we have opted to retain them as they are to maintain the number of degrees of freedom at a minimum. Nonetheless, we believe that exploring extensions to these parameterizations to address this behavior might be worthwhile in future work. In what follows we focus on each parametrization and their responses to the observational data.

Models 1, 2, 3: Models 1, 2 and 3 are some of the earliest examples of parameterizations where the EoS was allowed to oscillate, being particularly inspired by a quintom DE (a DE whose EoS can cross the phantom divide line $w_{\rm DE}=-1$). Given that these three models have the largest number of free parameters, i.e. 4, it is not unexpected that they should present a really good fit, which is reflected in their $-2\Delta \ln \mathcal{L}_{\rm max}$ values as -7.41, -7.64 and -7.49, respectively. Surprisingly, though, their Bayes' factor is lower than some of the other models with fewer

TABLE III. The table summarizes the mean values and the standard deviations (in parenthesis) for the parameters h and $\Omega_{m,0}$ for the combined dataset CC+SN+BAO+fs8. The last two columns correspond to the Bayes Factor, which, if positive, indicates a preference for Λ CDM, and the $-2\Delta \ln \mathcal{L}_{\max} \equiv -2\ln(\mathcal{L}_{\max,\Lambda\text{CDM}}/\mathcal{L}_{\max,i})$ evaluated for each oscillating DE parametrization which are used to compare the fit with respect to the standard Λ CDM model.

Model		h	Ω	m,0	$\ln B_{\Lambda\mathrm{CDM},i}$	$-2\Delta \ln \mathcal{L}_{\rm max}$
Λ CDM	0.696	(0.017)	0.310	(0.012)	_	_
20 bins	0.688	(0.019)	0.298	(0.014)	$4.41\ (0.21)$	-14.72
1	0.669	(0.020)	0.292	(0.015)	2.55 (0.21)	-7.41
2	0.670	(0.020)	0.294	(0.015)	$2.84\ (0.20)$	-7.64
3	0.669	(0.020)	0.295	(0.015)	2.68 (0.22)	-7.49
4	0.678	(0.023)	0.298	(0.019)	3.17(0.20)	-3.71
5	0.668	(0.024)	0.288	(0.021)	3.51 (0.21)	-4.11
6	0.676	(0.023)	0.297	(0.019)	3.49(0.20)	-5.17
7	0.678	(0.023)	0.299	(0.019)	3.51 (0.21)	-5.24
8	0.683	(0.020)	0.298	(0.014)	2.52 (0.20)	-6.94
9	0.682	(0.019)	0.302	(0.014)	2.62(0.21)	-8.91
10	0.675	(0.022)	0.304	(0.015)	2.59 (0.20)	-7.02
11	0.677	(0.022)	0.299	(0.015)	1.21 (0.20)	-5.86
12	0.681	(0.022)	0.302	(0.015)	1.17 (0.22)	-5.49

free parameters, yet they still present moderate evidence in favor of $\Lambda \mathrm{CDM}.$

Models 4, 5, 6: This triad of models shows some improvement in fitting the data, although it is the smallest among the models studied. This limitation arises from a significant drawback: they lack a parameter to adjust the frequency of oscillations. Consequently, during a parameter inference procedure, their oscillations remain static. While these models indeed exhibit oscillatory behavior, it occurs primarily at early times (high redshifts) rather than at late times (low redshifts). Introducing a new parameter to modify the oscillation frequency would be necessary to address this issue. However, it is worth noting that such an addition would likely result in a worse Bayesian Evidence, and they already have moderate evidence against them when compared to the standard model.

Model 7: Similar to Models 4, 5, and 6, Model 7 shares a disadvantage: lacking a parameter to modulate the oscillation frequency. This is apparent when looking at its $-2\Delta \ln \mathcal{L}_{\rm max}$ value of -5.24, making it the fourth worst among the group. However, it does exhibit a crossing of the phantom divide line at low redshift. The Bayes' factor aligns with expectations, considering its number of parameters and the similarity in their priors with the preceding three models.

Models 8, 9, 10: Models 8 and 9 exhibit the most notable oscillatory behavior, evident at the 1σ level, as illustrated in Fig 2. Model 8 demonstrates the ability to cross the phantom divide line up to 3 times, while model 9 achieves up to 2 crossings. Notably, Model 9 boasts the best fit among all the models studied in this work. Their

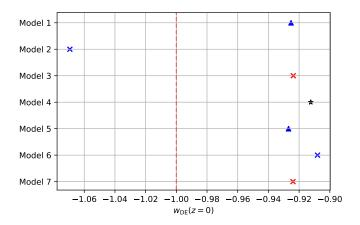


FIG. 4. The best-fit value of each EoS parameterization today ($w_{\rm DE}(z=0)$). Models 8-12 cannot have an initial value different from -1 because of the way they are defined. The dotted vertical line corresponds to w(z=0)=-1.

Bayes' factors provide moderate evidence against themselves, in line with expectations, given the presence of 2 extra parameters and relatively broad priors compared to other models. Model 10 shares some visual similarities with models 7 and 9, with the latter also numerical presenting similar a Bayes' factor albeit a worse fit to the data (but not by much).

Models 11, 12: These last two entries show the most favorable Bayes' factors in the comparison, although they still fall short compared to the standard one, exhibiting only weak evidence against them according to the revised Jeffreys' scale. This is likely due to the narrower prior on the parameter w_2 compared to Models 4-10. Their fit to the data is moderate, and this might be attributed to certain characteristics of these parameterizations: Model 11, by definition, cannot cross the phantom divide line, a behavior favored by every other reconstructed EoS in this work, putting it at a disadvantage; Model 12, featuring a cubic cosine function, introduces some flatness in the oscillations at certain intervals, attempting to identify this characteristic in Fig 1 (which is model-independent) will prove to be a futile task, making this particular behavior less preferred when using these datasets.

V. SUMMARY AND CONCLUSIONS

With the abundance of astronomical data and the availability of sophisticated numerical packages, cosmology has become increasingly exciting in the twenty-first century. Understanding the dynamics of the universe has emerged as a pivotal challenge for modern cosmology over the last several years. While the standard ΛCDM cosmology has been successful in explaining numerous astronomical surveys, this century has highlighted that ΛCDM may not be the ultimate theory of the universe. Discrep-

TABLE IV. The table summarizes the mean values and the standard deviations (in parenthesis when symmetric) for the model-specific parameters.

Model				
	w_0	w_1	A	a_c
1	-0.98 (0.09)	$0.01\ (0.21)$	0.99(4.23)	5.01 (2.89)
	w_1	w_2	w_3	a_c
2	$-0.89 (0.11)$ w_c	$0.002 \ (0.207) \ A$	$-0.304 \ (7.134)$ B	$5.14 \begin{array}{c} (2.81 \\ \theta \end{array}$
3	$-0.98^{+0.19}_{-0.06}$	$\begin{array}{c} -0.04^{+0.18}_{-0.15} \\ b \end{array}$	$6.21_{-4.11}^{+0.29}$	6.32 (2.81
	w_0	b	_	_
4	-0.912 (0.045)	-0.109 (0.279)	_	_
5	$-0.927\ (0.056)$	$0.073\ (0.156)$	_	_
6	$-0.908 \; (0.047)$	$0.057 \ (0.191)$	_	_
7	$-0.924 \ (0.055)$	0.088 (0.187)	-	_
	w_1	w_2	_	_
8	$-0.71^{+1.94}_{-0.79}$	$3.22^{+0.43}_{-0.32}$	_	_
9	$-0.23^{+0.02}_{-0.05}$	$-2.08^{+0.51}_{-1.03}$	_	_
10	$0.24^{+0.12}_{-0.13}$	$-0.81^{+1.19}_{-0.31}$	_	_
11	$0.207 \ (0.168)$	$-0.003\ (1.011)$	_	_
12	0.191 (0.194)	$0.064\ (1.303)$	_	_

ancies between early and late cosmological probes, with the H_0 tension being a major challenge, suggest the need for alternative explanations.

Understanding the evolutionary history of the universe generally involves two approaches. The simplest and most commonly used approach, as documented in existing literature, is to propose a cosmological model and assess how well available astronomical data aligns with this model. This method enables the introduction of a sequence of cosmological models with the aim of identifying the most optimal one based on observational data. Alternatively, one can reconstruct the expansion history of the universe through cosmological variables. For instance, by employing a suitable numerical algorithm, one can reconstruct the Hubble parameter and its derivatives. Subsequently, a cosmological parameter expressed as a function of these variables can be reconstructed. Unlike the previous approach, this method is model-independent, as it does not require the assumption of an arbitrary parametrization.

In seeking to understand how the model-independent approach influences the evolution of DE, we have discovered that $w_{\rm DE}$ may exhibit an oscillating nature between quintessence and phantom states (see Fig. 1) and this result is in agreement with earlier reports by other authors [23, 57]. This served as inspiration to revisit oscillating DE parametrizations previously introduced in the literature by numerous investigators [25–37]. In this article, we have considered 12 oscillating DE parametrizations (see Table I), among which 7 models have been previously proposed in earlier works, while 5 models are newly introduced. The aim is to determine which of these 12 distinct parametrizations offers the best approxima-

tion. Among all these parametrizations, we find that Models 8 and 9 exhibit the most remarkable oscillatory features (see Fig. 2). Specifically, for Model 8, $w_{\rm DE}$ crosses the phantom divide line $w_{\rm DE}=-1$ up to 3 times, while for Model 9, 2 crossings of the phantom divide line are observed. Hence, these two models can be considered to have similar (though not identical) features as depicted in Fig. 1.

On the other hand, concerning the fit to the data, our analyses clearly demonstrate that every parametrization considered in this work fits the data significantly better compared to the $\Lambda \mathrm{CDM}$ model, as quantified through $-2\Delta \ln \mathcal{L}_{\mathrm{max}}$ (see the last column of Table III). However, in terms of Bayesian evidence analysis (see the fourth column of Table III), none of the models are preferred over $\Lambda \mathrm{CDM}$. This is because the present oscillating DE parametrizations have 2-4 extra free parameters compared to the $\Lambda \mathrm{CDM}$ model, resulting in a higher number of degrees of freedom. While having more degrees of freedom generally leads to a better fit, it also entails being penalized by the Bayes' Factor.

In summary, this study aims to identify an oscillating DE parametrization capable of replicating the behavior of the model-independent reconstruction of $w_{\rm DE}$ (Fig. 1) up to z=3, thereby incorporating low redshift cosmological probes into the analysis. It's important to note that i) high redshift cosmological probes have not been considered in the reconstruction, and ii) upcoming astronomical surveys are expected to introduce more potential cosmological probes in the coming years. As a result, the final conclusion in this regard may hold surprises for future investigations.

ACKNOWLEDGMENTS

LAE acknowledges support from the Consejo Nacional de Humanidades, Ciencias y Tecnologías (CONAHCyT, National Council of Humanities Science and Technology of Mexico) and from the Programa de Apoyo a Proyectos de Investigación e Innovación Tecnológica (PA-PIIT) from UNAM IN117723. SP acknowledges the financial support from the Department of Science and Technology (DST), Govt. of India under the Scheme "Fund for Improvement of S&T Infrastructure (FIST)" SR/FST/MS-I/2019/41). EDV acknowledges support from the Royal Society through a Royal Society Dorothy Hodgkin Research Fellowship. thanks UCN for the support by the Resolución VRIDT 098/2022 and the Núcleo de Investigación Geometría Diferencial y Aplicaciones, Resolución VRIDT N°096/2022. AP thanks Nikolaos Dimakis and the Universidad de La Frontera for the hospitality provided when this work was carried out. JAV acknowledges the support provided by FOSEC SEP-CONACYT Investigación Básica A1-S-21925, FORDECYT-PRONACES-CONACYT/304001/2020 and UNAM-DGAPA-PAPIIT IA104221. WY has been is supported by the National Natural Science Foundation of China under Grants No. 12175096, and Liaoning Revitalization Talents Program under Grant no. XLYC1907098. We also want to thank the Unidad de Cómputo of ICF-UNAM for their assistance in the maintenance and use of the computing equipment. This article is based upon work from the COST Action CA21136 "Addressing observational tensions in cosmology with systematics and fundamental physics (CosmoVerse), supported by COST (European Cooperation in Science and Technology).

S. Weinberg, The Cosmological Constant Problem, Rev. Mod. Phys. 61, 1 (1989).

^[2] I. Zlatev, L.-M. Wang, and P. J. Steinhardt, Quintessence, cosmic coincidence, and the cosmological constant, Phys. Rev. Lett. 82, 896 (1999), arXiv:astroph/9807002.

^[3] N. Aghanim et al. (Planck), Planck 2018 results. VI. Cosmological parameters, Astron. Astrophys. 641, A6 (2020), [Erratum: Astron.Astrophys. 652, C4 (2021)], arXiv:1807.06209 [astro-ph.CO].

^[4] A. G. Riess et al., A Comprehensive Measurement of the Local Value of the Hubble Constant with 1 km s⁻¹ Mpc⁻¹ Uncertainty from the Hubble Space Telescope and the SH0ES Team, Astrophys. J. Lett. 934, L7 (2022), arXiv:2112.04510 [astro-ph.CO].

^[5] L. Verde, T. Treu, and A. G. Riess, Tensions between the Early and the Late Universe, in *Nature Astronomy 2019* (2019) arXiv:1907.10625 [astro-ph.CO].

^[6] L. Knox and M. Millea, Hubble constant hunter's guide, Phys. Rev. D 101, 043533 (2020), arXiv:1908.03663 [astro-ph.CO].

^[7] E. Di Valentino et al., Snowmass2021 - Letter of interest cosmology intertwined II: The hubble constant tension, Astropart. Phys. 131, 102605 (2021), arXiv:2008.11284 [astro-ph.CO].

^[8] K. Jedamzik, L. Pogosian, and G.-B. Zhao, Why reducing the cosmic sound horizon alone can not fully resolve the Hubble tension, Commun. in Phys. 4, 123 (2021), arXiv:2010.04158 [astro-ph.CO].

^[9] E. Di Valentino, O. Mena, S. Pan, L. Visinelli, W. Yang, A. Melchiorri, D. F. Mota, A. G. Riess, and J. Silk, In the realm of the Hubble tension—a review of solutions, Class. Quant. Grav. 38, 153001 (2021), arXiv:2103.01183 [astro-ph.CO].

^[10] E. Abdalla et al., Cosmology intertwined: A review of the particle physics, astrophysics, and cosmology associated with the cosmological tensions and anomalies, JHEAp 34, 49 (2022), arXiv:2203.06142 [astro-ph.CO].

^[11] M. Kamionkowski and A. G. Riess, The Hubble Tension and Early Dark Energy, Ann. Rev. Nucl. Part. Sci. 73, 153 (2023), arXiv:2211.04492 [astro-ph.CO].

^[12] A. R. Khalife, M. B. Zanjani, S. Galli, S. Günther, J. Lesgourgues, and K. Benabed, Review of Hub-

- ble tension solutions with new SH0ES and SPT-3G data, arXiv:2312.09814 (2023), arXiv:2312.09814 [astro-ph.CO].
- [13] E. J. Copeland, M. Sami, and S. Tsujikawa, Dynamics of dark energy, Int. J. Mod. Phys. D 15, 1753 (2006), arXiv:hep-th/0603057.
- [14] K. Bamba, S. Capozziello, S. Nojiri, and S. D. Odintsov, Dark energy cosmology: the equivalent description via different theoretical models and cosmography tests, Astrophys. Space Sci. 342, 155 (2012), arXiv:1205.3421 [grqc].
- [15] I. Tutusaus, M. Kunz, and L. Favre, Solving the Hubble tension at intermediate redshifts with dynamical dark energy, arXiv:2311.16862 (2023), arXiv:2311.16862 [astroph.CO].
- [16] S. Nojiri and S. D. Odintsov, Introduction to modified gravity and gravitational alternative for dark energy, eConf C0602061, 06 (2006), arXiv:hep-th/0601213.
- [17] T. P. Sotiriou and V. Faraoni, f(R) Theories Of Gravity, Rev. Mod. Phys. 82, 451 (2010), arXiv:0805.1726 [gr-qc].
- [18] A. De Felice and S. Tsujikawa, f(R) theories, Living Rev. Rel. 13, 3 (2010), arXiv:1002.4928 [gr-qc].
- [19] T. Clifton, P. G. Ferreira, A. Padilla, and C. Skordis, Modified Gravity and Cosmology, Phys. Rept. 513, 1 (2012), arXiv:1106.2476 [astro-ph.CO].
- [20] Y.-F. Cai, S. Capozziello, M. De Laurentis, and E. N. Saridakis, f(T) teleparallel gravity and cosmology, Rept. Prog. Phys. 79, 106901 (2016), arXiv:1511.07586 [gr-qc].
- [21] S. Nojiri, S. D. Odintsov, and V. K. Oikonomou, Modified Gravity Theories on a Nutshell: Inflation, Bounce and Late-time Evolution, Phys. Rept. **692**, 1 (2017), arXiv:1705.11098 [gr-qc].
- [22] S. Bahamonde, K. F. Dialektopoulos, C. Escamilla-Rivera, G. Farrugia, V. Gakis, M. Hendry, M. Hohmann, J. Levi Said, J. Mifsud, and E. Di Valentino, Teleparallel gravity: from theory to cosmology, Rept. Prog. Phys. 86, 026901 (2023), arXiv:2106.13793 [gr-qc].
- [23] G.-B. Zhao et al., Dynamical dark energy in light of the latest observations, Nature Astron. 1, 627 (2017), arXiv:1701.08165 [astro-ph.CO].
- [24] D. Tamayo and J. A. Vazquez, Fourier-series expansion of the dark-energy equation of state, Mon. Not. Roy. Astron. Soc. 487, 729 (2019), arXiv:1901.08679 [astro-ph.CO].
- [25] C. Rubano, P. Scudellaro, E. Piedipalumbo, and S. Capozziello, Oscillating dark energy: A Possible solution to the problem of eternal acceleration, Phys. Rev. D 68, 123501 (2003), arXiv:astro-ph/0311535.
- [26] E. V. Linder, On oscillating dark energy, Astropart. Phys. 25, 167 (2006), arXiv:astro-ph/0511415.
- [27] B. Feng, M. Li, Y.-S. Piao, and X. Zhang, Oscillating quintom and the recurrent universe, Phys. Lett. B 634, 101 (2006), arXiv:astro-ph/0407432.
- [28] S. Nojiri and S. D. Odintsov, The Oscillating dark energy: Future singularity and coincidence problem, Phys. Lett. B 637, 139 (2006), arXiv:hep-th/0603062.
- [29] A. Kurek, O. Hrycyna, and M. Szydlowski, Constraints on oscillating dark energy models, Phys. Lett. B 659, 14 (2008), arXiv:0707.0292 [astro-ph].
- [30] D. Jain, A. Dev, and J. S. Alcaniz, Cosmological bounds on oscillating dark energy models, Phys. Lett. B **656**, 15 (2007), arXiv:0709.4234 [astro-ph].
- [31] D. Saez-Gomez, Oscillating Universe from inhomogeneous EoS and coupled dark energy, Grav. Cosmol. 15,

- 134 (2009), arXiv:0804.4586 [hep-th].
- [32] A. Kurek, O. Hrycyna, and M. Szydlowski, From model dynamics to oscillating dark energy parametrisation, Phys. Lett. B 690, 337 (2010), arXiv:0805.4005 [astroph].
- [33] F. Pace, C. Fedeli, L. Moscardini, and M. Bartelmann, Structure formation in cosmologies with oscillating dark energy, Mon. Not. Roy. Astron. Soc. 422, 1186 (2012), arXiv:1111.1556 [astro-ph.CO].
- [34] S. Pan, E. N. Saridakis, and W. Yang, Observational Constraints on Oscillating Dark-Energy Parametrizations, Phys. Rev. D 98, 063510 (2018), arXiv:1712.05746 [astro-ph.CO].
- [35] G. Panotopoulos and A. Rincón, Growth index and statefinder diagnostic of Oscillating Dark Energy, Phys. Rev. D 97, 103509 (2018), arXiv:1804.11208 [astroph.CO].
- [36] M. Rezaei, Observational constraints on the oscillating dark energy cosmologies, Mon. Not. Roy. Astron. Soc. 485, 550 (2019), arXiv:1902.04776 [gr-qc].
- [37] R.-Y. Guo, T.-Y. Yao, X.-Y. Zhao, Y.-H. Li, and P. Wang, Constraining neutrino mass in dynamical dark energy cosmologies with the logarithm parametrization and the oscillating parametrization, 2211.05956 (2022).
- [38] M. Rezaei, Oscillating dark energy in light of the latest observations and its impact on the Hubble tension, 2403.18968 (2024).
- [39] G.-B. Zhao, J.-Q. Xia, M. Li, B. Feng, and X. Zhang, Perturbations of the quintom models of dark energy and the effects on observations, Phys. Rev. D 72, 123515 (2005), arXiv:astro-ph/0507482.
- [40] D. Scolnic et al., The Pantheon+ Analysis: The Full Data Set and Light-curve Release, Astrophys. J. 938, 113 (2022), arXiv:2112.03863 [astro-ph.CO].
- [41] S. Alam et al. (eBOSS), Completed SDSS-IV extended Baryon Oscillation Spectroscopic Survey: Cosmological implications from two decades of spectroscopic surveys at the Apache Point Observatory, Phys. Rev. D 103, 083533 (2021), arXiv:2007.08991 [astro-ph.CO].
- [42] R. Cooke, M. Pettini, R. A. Jorgenson, M. T. Murphy, and C. C. Steidel, Precision measures of the primordial abundance of deuterium, Astrophys. J. 781, 31 (2014), arXiv:1308.3240 [astro-ph.CO].
- [43] R. Jimenez, L. Verde, T. Treu, and D. Stern, Constraints on the equation of state of dark energy and the Hubble constant from stellar ages and the CMB, Astrophys. J. 593, 622 (2003), arXiv:astro-ph/0302560.
- [44] J. Simon, L. Verde, and R. Jimenez, Constraints on the redshift dependence of the dark energy potential, Phys. Rev. D 71, 123001 (2005), arXiv:astro-ph/0412269.
- [45] D. Stern, R. Jimenez, L. Verde, M. Kamionkowski, and S. A. Stanford, Cosmic Chronometers: Constraining the Equation of State of Dark Energy. I: H(z) Measurements, JCAP 02, 008, arXiv:0907.3149 [astro-ph.CO].
- [46] M. Moresco, L. Verde, L. Pozzetti, R. Jimenez, and A. Cimatti, New constraints on cosmological parameters and neutrino properties using the expansion rate of the Universe to z~1.75, JCAP 07, 053, arXiv:1201.6658 [astro-ph.CO].
- [47] C. Zhang, H. Zhang, S. Yuan, T.-J. Zhang, and Y.-C. Sun, Four new observational H(z) data from luminous red galaxies in the Sloan Digital Sky Survey data release seven, Res. Astron. Astrophys. **14**, 1221 (2014), arXiv:1207.4541 [astro-ph.CO].

- [48] M. Moresco, Raising the bar: new constraints on the Hubble parameter with cosmic chronometers at z \sim 2, Mon. Not. Roy. Astron. Soc. **450**, L16 (2015), arXiv:1503.01116 [astro-ph.CO].
- [49] M. Moresco, L. Pozzetti, A. Cimatti, R. Jimenez, C. Maraston, L. Verde, D. Thomas, A. Citro, R. Tojeiro, and D. Wilkinson, A 6% measurement of the Hubble parameter at z ~ 0.45: direct evidence of the epoch of cosmic re-acceleration, JCAP 05, 014, arXiv:1601.01701 [astro-ph.CO].
- [50] M. Moresco, https://gitlab.com/mmoresco/ CCcovariance.
- [51] A. Slosar and J. A. Vazquez, https://github.com/ ja-vazquez/SimpleMC.
- [52] E. Aubourg et al., Cosmological implications of baryon acoustic oscillation measurements, Phys. Rev. D 92, 123516 (2015), arXiv:1411.1074 [astro-ph.CO].

- [53] L. E. Padilla, L. O. Tellez, L. A. Escamilla, and J. A. Vazquez, Cosmological Parameter Inference with Bayesian Statistics, Universe 7, 213 (2021), arXiv:1903.11127 [astro-ph.CO].
- [54] J. S. Speagle, dynesty: a dynamic nested sampling package for estimating Bayesian posteriors and evidences, Mon. Not. Roy. Astron. Soc. 493, 3132 (2020), arXiv:1904.02180 [astro-ph.IM].
- [55] J. Speagle, https://dynesty.readthedocs.io/en/ stable/index.html.
- [56] L. A. Escamilla and J. A. Vazquez, Model selection applied to reconstructions of the Dark Energy, Eur. Phys. J. C 83, 251 (2023), arXiv:2111.10457 [astro-ph.CO].
- [57] Z. Zhang, G. Gu, X. Wang, Y.-H. Li, C. G. Sabiu, H. Park, H. Miao, X. Luo, F. Fang, and X.-D. Li, Nonparametric dark energy reconstruction using the tomographic Alcock-Paczynski test, Astrophys. J. 878, 137 (2019), arXiv:1902.09794 [astro-ph.CO].