Magnetothermopower of nodal line semimetals

Poulomi Chakraborty,¹ Aaron Hui,¹ Grigory Bednik,² and Brian Skinner¹

¹Department of Physics, The Ohio State University, Columbus, Ohio 43202, USA

²Department of Physics, University of Nebraska, Omaha, Nebraska 68182, USA

(Dated: June 24, 2024)

The search for materials with large thermopower is of great practical interest. Dirac and Weyl semimetals have recently proven to exhibit superior thermoelectric properties, particularly when subjected to a quantizing magnetic field. Here we consider whether a similar enhancement arises in nodal line semimetals, for which the conduction and valence band meet at a line or ring in momentum space. We compute the Seebeck and Nernst coefficients for arbitrary temperature and magnetic field and we find a wealth of different scaling regimes. Most strikingly, when a sufficiently strong magnetic field is applied along the direction of a straight nodal line or in the plane of a nodal ring, the large degeneracy of states leads to a large, linear-in-B thermopower that is temperature-independent even at low temperatures. Our results suggest that nodal line semimetals may offer significant opportunity for efficient, low-temperature thermoelectrics.

I. INTRODUCTION

Charge carriers in a solid material generally also carry heat, so that the phenomena of electrical and thermal conduction become mixed. Under steady-state conditions where no current is flowing, a temperature gradient leads to a gradient of carrier concentration and therefore to a measurable voltage difference; this is known as the thermoelectric effect. The strength of the thermoelectric effect is typically characterized by the Seebeck coefficient (thermopower), defined via [1–3]

$$S_{xx} = \frac{(\Delta V)_x}{(\Delta T)_x},\tag{1}$$

where $(\Delta T)_x$ is the difference in temperature along the x direction and $(\Delta V)_x$ is the voltage difference along the same direction. Identifying or designing materials with large Seebeck coefficient has great utility in practical applications such as thermocouples, thermoelectric coolers, and thermoelectric generators, since the thermoelectric effect allows one to convert waste heat to electric current, or to convert applied electric current to heating or cooling power [4].

In typical conductors, however, the thermoelectric effect is generically weak. For example, in a single-band conductor with a large Fermi surface the Seebeck coefficient is of order $(k_B/e)(k_BT/E_F)$ with E_F the Fermi energy and -e the electron charge [1, 5, 6]. The quantity $k_B/e \approx 86 \,\mu\text{V/K}$ represents the natural unit of thermopower. Typical metals, for which $k_BT \ll E_F$, therefore have a greatly suppressed thermopower. On the other hand, materials with low E_F , such as doped semiconductors or insulators, are poor electrical conductors; they can achieve high thermopower but have high electrical resistance, hampering their ability to provide efficient power conversion [3, 6, 7].

The recently-discovered Dirac and Weyl semimetals [8] are potentially very useful for thermoelectric applications because they offer the promise of arbitrarily low Fermi energy combined with robust electrical conductivity. Par-

ticularly notable is a strong magnetothermoelectric effect: a series of recent works [9-21] has demonstrated that an applied magnetic field can greatly enhance the thermopower of Dirac and Weyl semimetals while still maintaining metallic-like electrical conduction.

A particularly striking magnetothermoelectric effect was pointed out in Ref. [13], which showed that a Dirac or Weyl semimetal can exhibit a nonsaturating linear-in-B growth of the Seebeck coefficient when the magnetic field B is large enough to achieve the extreme quantum limit (EQL), in which all electrons reside in the lowest Landau level. The crux of this effect lies in the way that a large magnetic field increases the electronic entropy. In the limit where the magnetic field is large enough to produce a large Hall angle (i.e., where electric current flows nearly perpendicular to the electric field), the Seebeck coefficient becomes directly proportional to the electronic entropy [13, 14, 22–28]:

$$S_{xx} = \frac{n_s}{\rho_e},\tag{2}$$

where n_s is the entropy density and ρ_e is the charge density of mobile carriers. At low temperatures the entropy density of an electronic system is directly proportional to the density of states ν near the Fermi level: $n_s \simeq (\pi^2/3)k_B^2 T \nu(E_F)$. Since the degeneracy of a given Landau level, and therefore the value of ν , grows linearly as a function of B, the Seebeck coefficient S_{xx} grows linearly in B when only a single Landau level is occupied. This linear-in-B enhancement of the Seebeck coefficient was observed experimentally in Refs. 15–17, and 29, for example. Notice, however, that S_{xx} vanishes as $T \to 0$, such that achieving a large thermopower at low temperature requires a very large magnetic field.

In this paper we consider whether a similar magneticfield enhancement of thermopower can appear in nodal line semimetals (NLSs), for which gapless points in the dispersion relation form a 1D manifold such as a line (illustrated in Fig. 1) or a ring in momentum space [30– 34]. We focus on the case where the nodal line exists at a constant energy, and we calculate the longitudinal and

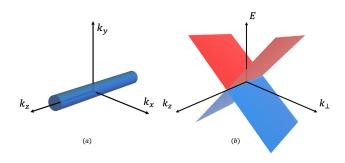


FIG. 1. (a) Schematic of a cylindrical Fermi surface. (b) The plot of the dispersion relation in the $k_x - k_y$ plane, i.e. perpendicular to the direction of the nodal line.

transverse thermopower (the Seebeck and Nernst coefficients) as a function of both temperature and magnetic field across the entire range of both parameters. We find that the thermopower generally exhibits a strong enhancement with magnetic field. Most prominently, the thermopower rises linearly with B in the extreme quantum limit, as for Dirac and Weyl semimetals, but for NLSs the flat dispersion along the nodal line enables a huge electronic entropy even at low temperature. Consequently, the Seebeck coefficient in the extreme quantum limit is large, linear-in-B, and temperature-independent at low temperature. This effect may lead to practical low-temperature thermoelectrics. For example, as we show below, in the realistic case of a NLS with electron density $n = 10^{18}$ cm⁻³, Fermi velocity $v_F = 10^5$ m/s, and a circular nodal line with radius 0.1 Å⁻¹, increasing the strength of an applied magnetic field from B = 0 to B = 10 T can increase the thermopower at T = 10 K from $S_{xx} \approx 40 \,\mu \text{V/K}$ to $S_{xx} \approx 300 \,\mu \text{V/K}$. At lower doping, the effect is even more dramatic: a NLS with $n = 10^{17} \text{ cm}^{-3}$ sees its thermopower increase from $S_{xx} \approx 150 \,\mu\text{V/K}$ to $S_{xx} \approx 3000 \,\mu \text{V/K}$ under the same conditions.

The remainder of this paper is organized as follows. In Sec. II we explain our mathematical setup and we show how to calculate the Seebeck and Nernst coefficients at arbitrary B and T using two complementary approaches. In Sec. III, we discuss the results for a straight nodal line, considering each regime of B and T. In Sec. IV, we discuss the generalization of our results to the case of a circular nodal line. We conclude in Sec. V with a summary and a brief discussion of NLS materials and limitations of our theory.

II. CALCULATIONAL APPROACH

A. Setup and Definitions

Our goal in this paper is to compute the thermoelectric tensor \hat{S} as a function of magnetic field B and temperature T; the diagonal component of \hat{S} is the Seebeck coefficient (in a particular direction) and the off-diagonal component is the Nernst cofficient. The tensor \hat{S} can be defined by considering the equations that govern the electrical and heat current densities, \mathbf{J}^{E} and \mathbf{J}^{Q} :

$$\mathbf{J}^E = \hat{\sigma} \mathbf{E} - \hat{\alpha} \boldsymbol{\nabla} T \tag{3}$$

$$\mathbf{J}^Q = T\hat{\alpha}\mathbf{E} - \hat{\kappa}\boldsymbol{\nabla}T.$$
(4)

Here, **E** is the electric field and $\hat{\sigma}$, $\hat{\alpha}$, $\hat{\kappa}$ are the electrical, Peltier, and thermal conductivity tensors respectively. The appearance of the same coefficient $\hat{\alpha}$ in the "offdiagonal" term of both Eqs. (3) and (4) is a reflection of Onsager reciprocity [1]. The thermoelectric tensor is defined by $\mathbf{E} = \hat{S} \nabla T$ under conditions where the electrical current $\mathbf{J}^E = 0$ [as in Eq. (1)], and therefore

$$\hat{S} = \hat{\sigma}^{-1} \hat{\alpha}. \tag{5}$$

Writing out the Seebeck S_{xx} and Nernst S_{xy} coefficients explicitly gives

$$S_{xx} = \frac{\alpha_{xx}\sigma_{xx} + \alpha_{xy}\sigma_{xy}}{\sigma_{xx}^2 + \sigma_{xy}^2} \tag{6}$$

$$S_{xy} = \frac{\alpha_{xy}\sigma_{xx} - \alpha_{xx}\sigma_{xy}}{\sigma_{xx}^2 + \sigma_{xy}^2}.$$
 (7)

Following Refs. [14, 35], we calculate \hat{S} across the full range of B and T by using two complementary approaches. When many Landau levels are occupied (i.e., when the Landau level spacing is small compared to the Fermi energy), we can use a semiclassical approach to directly calculate the electrical and Peltier conductivity tensors $\hat{\sigma}$ and $\hat{\alpha}$. In the extreme quantum limit, however, where only a single Landau level is occupied, direct calculation of these tensors becomes difficult. The electron dispersion relation is strongly modified by Landau quantization and the mobility in the field direction becomes strongly different from the mobility in the perpendicular directions. Calculating $\hat{\alpha}$ is particularly subtle, requiring one to invoke Landau level broadening effects.

Fortunately, at sufficiently large magnetic field one can use the generic expression given by Eq. (2), which only requires one to calculate the thermodynamic entropy of the electron system. This formula is valid whenever $\sigma_{xy} \gg \sigma_{xx}$; we refer to this limit as the "dissipationless" limit since the dissipative conductivity σ_{xx} is negligible. Our two calculational schemes – the semiclassical and dissipationless limits – have an overlapping regime of validity, and we show below that both approaches agree quantitatively in the overlap regime.

Throughout this paper we assume that the charge density of carriers in the nodal band is constant. That is, we take $n_e - n_h = \text{constant}$, where n_e and n_h are the concentration of electron- and hole-type carriers, respectively, in the nodal bands. Both n_e and n_h can in general depend on T and B. This assumption of constant charge density is natural when there are no other trivial bands nearby in energy. In cases where another band with large density of states coexists in energy, one can instead have a condition where the chemical potential μ in the nodal band is constant as a function of T and B due to the large trivial band acting as a reservoir. Such pinning of the chemical potential affects the temperature dependence of the thermopower when T is much larger than the Fermi temperature T_F , leading to quantitative but not qualitative changes to the results we discuss below.

B. Semiclassical limit

In the limit of sufficiently small magnetic field that many Landau levels are occupied, we can ignore Landau quantization effects and calculate the electrical and Peltier conductivity tensors via the usual semiclassical approach [1]:

$$\sigma_{ij} = \int d\epsilon \left(-\frac{\partial f}{\partial \epsilon} \right) \sigma_{ij}(\epsilon) \tag{8}$$

$$\alpha_{ij} = \frac{1}{eT} \int d\epsilon (\epsilon - \mu) \left(-\frac{\partial f}{\partial \epsilon} \right) \sigma_{ij}(\epsilon).$$
(9)

Here, $\sigma_{ij}(\epsilon)$ corresponds to the conductivity of carriers at energy ϵ (i.e., to the zero-temperature conductivity when the chemical potential μ is equal to ϵ) and $f(\epsilon) \equiv \left(\exp\left(\frac{\epsilon-\mu}{k_BT}\right)+1\right)^{-1}$ is the Fermi-Dirac distribution. Thus, Eq. (8) corresponds to a weighted average of quasiparticle contributions to conductivity in a thermally-broadened window around the chemical potential. Similarly, α_{ij} corresponds to a weighted-average of quasiparticle contributions to the thermal current under an applied electric field, and therefore includes both $(\epsilon - \mu)$ energy and σ_{ij} electrical factors. At low temperatures $T \ll T_F$, a Sommerfeld expansion directly yields the usual Mott formula [1]

$$\hat{S} = \frac{k_B}{e} \frac{\pi^2}{3} k_B T \hat{\sigma}(\epsilon)^{-1} \left. \frac{d\hat{\sigma}(\epsilon)}{d\epsilon} \right|_{\epsilon=\mu}.$$
(10)

We remark that the Mott formula is generic at low temperature $T \ll T_F$, independent of particular assumptions about $\sigma_{ij}(\epsilon)$. It breaks down only when either $T \gg T_F$, such that one can no longer use a Sommerfeld expansion for the integrals in Eqs. (8) and (9), or when $\hat{\sigma}$ becomes discontinuous as a function of chemical potential (such as in the regime of strong Landau quantization).

Throughout the main text of this paper we assume that the chemical potential μ is determined self-consistently from the condition of constant charge density within the nodal line-bands, i.e.,

$$n_e - n_h = \int_0^\infty d\epsilon \,\nu(\epsilon) f(\epsilon) - \int_{-\infty}^0 d\epsilon \,\nu(\epsilon) (1 - f(\epsilon)) = \text{const.}$$
(11)

The first term on the right-hand side of this expression represents the number of electrons in the conduction band, while the second term describes the number of holes in the valence band. At low temperatures $(T \ll T_F)$, the chemical potential $\mu \simeq E_F$. At high temperatures $(T \gg T_F)$, evaluating Eq. (11) gives a chemical potential $\mu \simeq E_F^2/(4k_BT \ln 2)$, assuming low enough temperature that the typical quasiparticle momentum is small compared to the diameter of the nodal line. We discuss in Appendix A how our results are modified if μ is taken to be constant as a function of temperature, as may result from pinning by a trivial electron band that coexists in energy with the nodal-line bands.

In Sec. III we give special consideration to the case of a straight nodal line, for which the bands are dispersionless along the k_z direction. In this case only the component $\mathbf{B} \cdot \hat{\mathbf{z}} \equiv B$ of the magnetic field along the z direction is relevant, since electrons have infinite mass along the z direction. In order to calculate the tensors $\hat{\sigma}$ and $\hat{\alpha}$ in this case, we use the relaxation-time approximation with a momentum relaxation time τ . In this case the energy-dependent conductivities $\sigma_{ij}(\epsilon)$ are given by

$$\sigma_{xx}(\epsilon) = \frac{\nu_{2\mathrm{D}}(\epsilon)}{2} \frac{e^2 v_F^2 \tau}{1 + \omega_c^2(\epsilon) \tau^2} \tag{12}$$

$$\sigma_{xy}(\epsilon) = \frac{\nu_{2D}(\epsilon)}{2} \frac{e^2 v_F^2 \tau}{1 + \omega_c^2(\epsilon) \tau^2} \omega_c(\epsilon) \tau.$$
(13)

Here,

$$\omega_c(\epsilon) = \frac{eBv_F^2}{\epsilon} \tag{14}$$

is the energy-dependent cyclotron frequency, with v_F the Fermi velocity in the direction perpendicular to the magnetic field and

$$\nu_{\rm 2D}(\epsilon) = \frac{g}{2\pi} \frac{|\epsilon|}{\hbar^2 v_F^2} \tag{15}$$

being the density of states per value of the momentum along the nodal line. The constant g denotes the degeneracy per momentum state (spin × valley). The full, three-dimensional density of states $\nu(\epsilon)$ is equal to $\nu_{2D}(\epsilon)$ multiplied by the length of the nodal line in reciprocal space. Notice that ω_c has the same sign as the energy ϵ , so that electrons and holes have opposite signs of the cyclotron frequency. For simplicity, we assume throughout this paper that τ is independent of ϵ ; incorporating a power-law energy dependence into τ changes various order-1 numerical coefficients but does not affect the way that \hat{S} scales with T, B, τ , or E_F [36].

C. Dissipationless limit

In the dissipationless limit $\sigma_{xy} \gg \sigma_{xx}$, the Seebeck coefficient is given directly by Eq. (2), such that for a given charge density one need only calculate the thermodynamic entropy. The entropy per unit volume is generically given by [14, 27, 37]

$$n_{s} = -k_{B} \sum_{n} \int d\epsilon_{n} \ \nu(\epsilon_{n}) \Big[f(\epsilon_{n}) \ln f(\epsilon_{n}) + (1 - f(\epsilon_{n})) \ln(1 - f(\epsilon_{n})) \Big], (16)$$

where the sum is taken over the Landau level index n. [14, 26, 38] One can view Eq. (16) as the Shannon entropy $-k_B[f \ln f + (1 - f) \ln(1 - f)]$ for a quantum state that is occupied with probability f, integrated over all quantum states. Thus, calculating the Seebeck coefficient in this high-B limit requires only knowledge of the density of states $\nu(\epsilon)$ and the Landau level spectrum ϵ_n . In this paper we take $\nu(\epsilon)$ to be that of the noninteracting band structure, essentially ignoring electron-electron interactions in our calculation of the entropy. This assumption fails at sufficiently low temperatures, as we discuss in Sec. V.

For the straight nodal line with magnetic field *B* applied along the axis of the nodal line, which is our primary consideration in this paper, the expressions for ν and ϵ_n are [14, 39]

$$\epsilon_n(B) = \operatorname{sign}(n) v_F \sqrt{2e\hbar B|n|} \tag{17}$$

$$\nu(\epsilon) = \frac{eB}{\hbar} k_0 g \sum_n \delta(\epsilon - \epsilon_n), \qquad (18)$$

where $2\pi k_0$ is the k-space length of the nodal line. (We denote the length of the nodal line as $2\pi k_0$ for reasons of notational consistency with the case of a circular nodal line considered in Sec. IV.)

III. STRAIGHT NODAL LINE

In this section we focus on the case of a NLS with a straight nodal line. That is, we consider an electronic system with the Hamiltonian

$$H = v_F \left(\sigma_x p_x + \sigma_y p_y + \sigma_z F(p_z)\right), \qquad (19)$$

where v_F is the Fermi velocity (Dirac velocity), which we take to be a constant, σ_i are the Pauli matrices, and p_i is the momentum in direction i. The nodal line resides along the p_z direction, and the function $F(p_z)$ produces a variation in energy ("corrugation") of the nodal line. For the remainder of this paper we take $F(p_z) \equiv 0$, so that the nodal line resides at a single energy. We discuss the effects of corrugation of the nodal line in Sec. V. A schematic Fermi surface and dispersion relation are plotted in Fig. 1. The Hamiltonian (19) with $F(p_z) \equiv 0$ is equivalent to that of graphene, and therefore one can think of a NLS with a straight and flat nodal line as equivalent to a stack of noninteracting 2D graphene lavers. In this case, as mentioned above, only the magnetic field component in the stacking direction (z direction) has any influence on the electronic system (neglecting

Zeeman coupling to the electron spin), and therefore we assume without loss of generality that the magnetic field $\mathbf{B} = B\hat{\mathbf{z}}$ is aligned along the nodal line.

Before presenting results for the thermopower, we pause to discuss the physical scales associated with the problem; these are demarcated by the various regions in Fig. 2. At finite electron concentration n_e , a NLS at zero temperature has a Fermi energy $E_F = \hbar v_F k_F$, where $k_F = \sqrt{4\pi n_e/(gk_0)}$ is the Fermi wave vector. The Fermi energy sets the characteristic temperature $T_F = E_F/k_B$ of the electronic system. Thus we can first partition our parameter space by comparing T against T_F .

At low temperature $T \ll T_F$, there are two characteristic magnetic field scales: a scale B_1 at which $\omega_c(\epsilon = E_F)\tau = 1$ and a scale $B_{\rm EQL}$ above which only the lowest Landau level is occupied. Using Eq. (14) gives

$$B_1 = \frac{E_F}{ev_F^2 \tau}.$$
(20)

At fields $B \gg B_1$ one can think that the conductivity tensor is strongly modified from its B = 0 value and $\sigma_{xy} \gg \sigma_{xx}$. Calculationally, in the limit $B \gg B_1$ we can simplify the denominator of Eq. (12) and Eq. (13) when performing asymptotic estimates of S_{ij} . The larger field scale

$$B_{\text{EQL}} = \frac{2\pi\hbar n_e}{egk_0} = \frac{E_F^2}{2e\hbar v_F^2} = B_1 \frac{E_F \tau}{\hbar}$$
(21)

can be identified by the condition that the degeneracy of the lowest Landau level exceeds the electron concentration. The two field scales are well separated, $B_{\rm EQL} \gg B_1$, so long as the scattering rate $1/\tau \ll E_F/\hbar$, which is a generic requirement for having a conductor with welldefined quasiparticles. Thus at $T \ll T_F$ there are three regimes of magnetic field: a low field regime $B \ll B_1$, an intermediate field regime $B_1 \ll B \ll B_{\rm EQL}$, and a high field regime $B \gg B_{EQL}$.

At high temperatures $T \gg T_F$, both field scales B_1 and $B_{\rm EQL}$ are modified due to the energy-dependence of ω_c and the proliferation of thermally-excited holes in the valence band. Notably, the large concentration of holes implies that the Hall conductivity σ_{xy} is significantly reduced for a given field strength relative to its T = 0 value, since the contribution of holes to σ_{xy} has the opposite sign as the electron contribution. Thus, at $T \gg T_F$ the field scale B_1 splits into two different values: a smaller value associated with $\omega_c (\epsilon = k_B T) \tau = 1$, since the quasiparticles have characteristic energy $\epsilon \sim k_B T$, and a larger value associated with $\sigma_{xx} = \sigma_{xy}$ [where σ_{xx} and σ_{xy} refer to the thermally-averaged values of the conductivity, given by Eq. (8), and not to the values at a specific fixed energy, given by Eqs. (12) and (13)]. The smaller value associated with $\omega_c(\epsilon = k_B T)\tau = 1$ is given by $B \sim (T/T_F)B_1$, while the larger value associated with $\sigma_{xx} = \sigma_{xy}$ is given by $B \sim (T/T_F)^3 B_1$. The onset of the EQL is also delayed to $B \sim (T/T_F)^2 B_{EQL}$ at such high temperatures, since it corresponds to the condition where

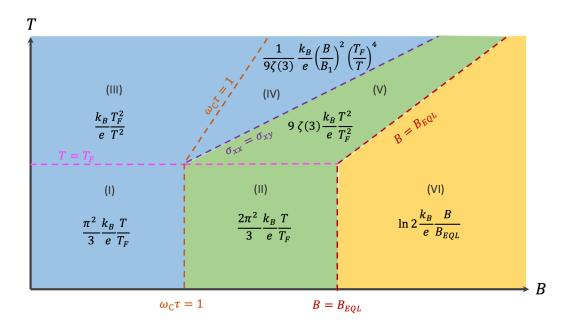


FIG. 2. A schematic plot of the Seebeck coefficient S_{xx} versus B and T for a NLS with a straight nodal line in various asymptotic regimes. The two axes are depicted on a logarithmic scale. Blue-shaded regions correspond to regimes where S_{xx} is calculated using a semiclassical approach, yellow regions correspond to regimes for which S_{xx} is calculated using the dissipationless limit approach, and green regions correspond to regimes where both approaches are valid and give the same result. The various dashed lines denote the relevant temperature and magnetic field scales that define the different regimes. B_1 and B_{EQL} are defined in Eq.(20) and (21).

the Landau level spacing is larger than $k_B T_F$ rather than E_F . Thus at $T \gg T_F$ there are four distinct regimes of magnetic field.

The different regimes of field and temperature are summarized in Fig. 2, along with the corresponding asymptotic relation for the Seebeck coefficient S_{xx} . In the remainder of this section we summarize the behavior in each of these regimes.

A. Seebeck Coefficient

We now compute the Seebeck coefficient S_{xx} across the various regimes outlined above (see Fig. 2). In the limit of low temperature $T \ll T_F$ and outside the EQL $(B \ll B_{\rm EQL})$, which corresponds to regions (I) and (II) in Fig. 2, one can calculate the Seebeck coefficient using the usual Mott formula [Eq. (10)]. These calculations give

$$S_{xx}^{\rm I} \simeq \frac{\pi^2}{3} \frac{k_B}{e} \frac{T}{T_F} \tag{22}$$

for the regime of $\omega_c(\epsilon = E_F)\tau \ll 1$ (small Hall angle), and

$$S_{xx}^{\rm II} \simeq \frac{2\pi^2}{3} \frac{k_B}{e} \frac{T}{T_F} \tag{23}$$

for the regime of $\omega_c(\epsilon = E_F)\tau \gg 1$ (large Hall angle). The exact numerical prefactors in these expres-

sions are dependent on our assumption of an energyindependent scattering time τ ; introducing a power-law dependence $\tau(\epsilon)$ would introduce different numeric prefactors to Eqs. (22) and (23) [36]. But the proportionality of the Seebeck coefficient to T/T_F is universal. One can think that this dependence arises because the electronic entropy is vanishingly small at low temperature: at low temperature only a small fraction $\sim T/T_F$ of electrons contribute significantly to the entropy, so that the ratio of entropy to charge is also proportional to T/T_F .

At high temperatures $T \gg T_F$ there are many thermally excited electron-hole pairs, so that the total carrier density $n_e + n_h \sim k_0 (k_B T)^2 / (\hbar v_F)$ greatly exceeds its value at low temperature. In this way the longitudinal conductivity σ_{xx} is greatly enhanced by temperature. The longitudinal Peltier conductivity α_{xx} , on the other hand, is greatly reduced by increased temperature. In the absence of magnetic field, electrons and holes move in opposite direction under the presence of an electric field, and consequently they carry heat in opposite directions so that their contributions to α_{xx} cancel. Evaluating Eqs. (6) and (9) in the limit of high temperature and low magnetic field (region III in Fig. 2), one arrives at

$$S_{xx}^{\text{III}} \simeq \frac{k_B}{e} \frac{T_F^2}{T^2}.$$
 (24)

Comparing Eqs. (22) and (24), one can see that at low magnetic field the Seebeck coefficient first increases then decreases with temperature, achieving a maximum of or-

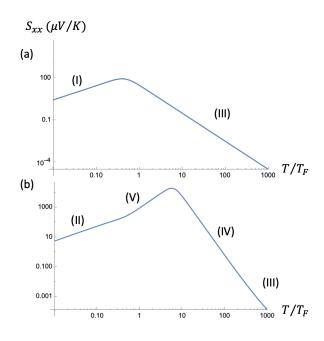


FIG. 3. (a) Variation of the Seebeck coefficient with temperature at a weak magnetic field $B = 0.1B_1$ (i.e., $\omega_c \tau \ll 1$). (b) Variation of the Seebeck coefficient with temperature at a strong magnetic field $B = 27B_1$ (i.e., $\omega_c \tau \gg 1$ at $T \ll T_F$). Results are calculated using Eqs. (6), (8), and (9).

der k_B/e at a temperature $T \sim T_F$. This behavior is shown in Fig. 3(a), which gives a full calculation of $S_{xx}(T)$ at low B.

As one turns on B at high temperatures $T \gg T_F$ (see Fig. 4), the electrical conductivity tensor is modified due to the Lorentz force, and at sufficiently large Bthat $\omega_c(\epsilon = k_B T)\tau \gg 1$ it becomes strongly modified. Within this large-field limit, the distinct regimes IV and V in Fig. 2 are demarcated by whether σ_{xx} remains much larger than σ_{xy} . In regime IV we find

$$S_{xx}^{\rm IV} \simeq \frac{1}{9\zeta(3)} \frac{k_B}{e} \left(\frac{B}{B_1}\right)^2 \left(\frac{T_F}{T}\right)^4,\tag{25}$$

where $\zeta(x)$ is the Riemann zeta function. Equation (25) implies a strong, B^2 enhancement of the thermopower by magnetic field. Conceptually, this strong enhancement arises because electron and hole type carriers are able to carry heat in parallel via a longitudinal component of the $\mathbf{E} \times \mathbf{B}$ drift [35].

In regime V, where $\sigma_{xy} \gg \sigma_{xx}$ (the "dissipationless limit"), we find

$$S_{xx}^{\rm V} \simeq 9\zeta(3)\frac{k_B}{e}\frac{T^2}{T_F^2}.$$
(26)

Notice that at such large fields the Seebeck coefficient reaches a plateau value that is enormously enhanced relative to the B = 0 value by a factor $(T/T_F)^4$. Such a large

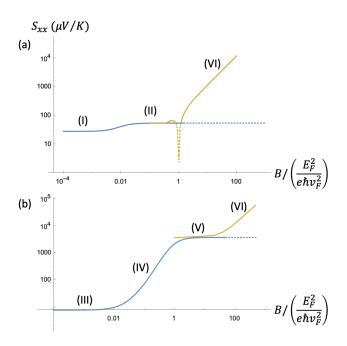


FIG. 4. (a) Variation of the Seebeck coefficient with magnetic field at a low temperature $T = 0.1T_F$. The unit of magnetic field on the x axis is equal to $2B_{EQL}$. (b) Variation of the Seebeck coefficient with magnetic field at a high temperature $T = 2T_F$. Blue lines in this plot (regimes I, II, III, IV, and V) are calculated using the semiclassical approach of Eqs. (6), (8), and (9), while the yellow lines (regimes II, V and VI) correspond to the dissipationless limit calculation [Eqs. (2) and (16)]. In both plots the value of the momentum relaxation time is taken to be $\tau = 100\hbar/E_F$.

enhancement arises due to the large Hall effect, which allows electron and hole carriers to contribute additively to the thermopower, since their motion is governed by the $\mathbf{E} \times \mathbf{B}$ drift, rather than canceling as they do at small field [13, 35]. Within regime V the thermopower increases quadratically with temperature, arising from the strongly increasing electronic entropy. Indeed, at such large temperatures the electron system resembles a two-component plasma with nearly equal concentrations of electrons and holes. Since the thermally populated density of carriers $n_e + n_h$ increases as T^2 , the Seebeck coefficient does as well. The strong enhancement of S_{xx} by magnetic field is shown in Figs. 3(b) and 4(b).

For sufficiently large $B \gg B_{\rm EQL}$, only one (dispersionless) Landau level is occupied. At $B \gg B_{\rm EQL}$ this lowest Landau level approaches half-filling, since it is electronhole degenerate and the hole states are filled. Thus, S_{xx} is completely determined by the configurational entropy associated with half-filling a highly degenerate Landau level [e.g., Eq. (2)]. Using the Landau level degeneracy $N_{\rm flat} = gk_0/l_B^2$ per volume, we can write the entropy density

$$n_s = k_B \ln \left(\frac{N_{\text{flat}}}{\frac{N_{\text{flat}}}{2}}\right) \simeq k_B N_{\text{flat}} \ln 2 = k_B \frac{g k_0}{l_B^2} \ln 2. \quad (27)$$

Here $l_B = \sqrt{\hbar/(eB)}$ is the magnetic length. Since the entropy scales linearly with B, it is clear that the Seebeck coefficient scales as $S_{xx} \propto B$ with no *T*-dependence. More explicitly, we have

$$S_{xx}^{VI} \simeq 2\ln 2\frac{k_B}{e} \frac{ev_F^2\hbar}{E_F^2}B = \ln 2\frac{k_B}{e}\frac{B}{B_{EQL}}.$$
 (28)

The strong enhancement of S_{xx} upon entering the EQL is shown in Fig. 4. The brief, sharp dip in $S_{xx}(B)$ that can be seen in Fig. 4(a) at $B \sim B_{EQL}$ arises because of a suppression of the electronic entropy when the chemical potential lies in the gap between the lowest and secondlowest Landau levels. We note that in deriving Eq. (28) we have implicitly assumed that the density of states is well-described by a noninteracting electron picture (as mentioned in Sec. II C). At sufficiently low temperatures this assumption becomes invalidated due to exchange splitting of the lowest Landau level. We discuss this issue in Sec. V.

B. Nernst Coefficient

Let us now summarize the behavior of the Nernst coefficient S_{xy} as a function of T and B. We limit our discussion here to the semiclassical regime, where S_{xy} can be computed using Eqs. (7), (8), and (9). Unlike the Seebeck coefficient, the Nernst coefficient is not well defined in the dissipationless limit $\tau \to \infty$, since the value of S_{xy} always depends on a longitudinal electrical or thermoelectric conductivity $[\sigma_{xx} \text{ or } \alpha_{xx}, \text{ see Eq. (7)}]$. Such longitudinal conductivities cannot be defined without reference to a momentum relaxation mechanism (unlike Hall conductivities, which remain finite even when there is no scattering due to the $\mathbf{E} \times \mathbf{B}$ drift of carriers). However, we show here that the peak value of the Nernst coefficient arises at fields corresponding to $\sigma_{xy} \sim \sigma_{xx}$, which are well below B_{EQL} . Thus, increasing B into the EQL does not provide additional benefit for the Nernst effect.

At low temperature $T \ll T_F$ and within the semiclassical regime, $B \ll B_{EQL}$, we can again apply the Mott formula [Eq. (10)]. This calculation gives

$$S_{xy}^{\rm I} \simeq \frac{\pi^2}{3} \frac{k_B}{e} \frac{B}{B_1} \frac{T}{T_F} \tag{29}$$

for the regime of $\omega_c(\epsilon=E_F)\tau\ll 1$ (small Hall angle) and

$$S_{xy}^{\rm II} \simeq \frac{\pi^2}{3} \frac{k_B}{e} \frac{B_1}{B} \frac{T}{T_F} \tag{30}$$

for the regime of $\omega_c(\epsilon = E_F)\tau \gg 1$ (large Hall angle). Thus, the Nernst coefficient achieves a peak value $S_{xy} \sim (k_B/e)(T/T_F)$ at a field $B \sim B_1$.

At high temperatures $T \gg T_F$, we must again consider the coexistence of thermally excited electrons and holes. For small enough fields that $\omega_c(\epsilon = k_B T)\tau \ll 1$, we find

$$S_{xy}^{\text{III}} \simeq \frac{k_B}{e} \frac{B}{B_1} \frac{T_F}{T}.$$
(31)

As the magnetic field is increased, this linear increase of S_{xy} with *B* continues uninterrupted until sufficiently large fields that $\sigma_{xy} \sim \sigma_{xx}$. In other words,

$$S_{xy}^{\rm IV} = S_{xy}^{\rm III} \simeq \frac{k_B}{e} \frac{B}{B_1} \frac{T_F}{T}.$$
(32)

At large enough fields that $\sigma_{xy} \gg \sigma_{xx}$ the value of S_{xy} declines again with *B* according to

$$S_{xy}^{\rm V} \simeq (9\zeta(3))^2 \frac{k_B}{e} \frac{B_1}{B} \left(\frac{T}{T_F}\right)^5.$$
 (33)

These results imply that at $T \gg T_F$ the maximum in S_{xy} is achieved not at $B \sim B_1$; instead, the linearin-*B* growth of the Nernst coefficient is continued to a much larger field $B \sim (T/T_F)^3 B_1$. Correspondingly, the maximum value of the Nernst coefficient is not of order k_B/e , but is much larger: $S_{xy}^{(\max)} \sim (k_B/e)(T/T_F)^2$. This large enhancement of the peak Nernst coefficient by magnetic field is reminiscent of a similar effect in conventional semimetals [35].

IV. CIRCULAR NODAL LINE

In this section we consider the applicability of our results to the case where the conduction and valence bands meet at a circle in momentum space rather than a straight line. Such (approximately) circular nodal lines appear in materials such as ZrSiS [40], HfSiS [41], and Ca₃P₂ [42]. One model Hamiltonian for describing a circular nodal line in the $k_x - k_z$ plane is [43, 44]

$$H = \frac{\hbar^2}{2m} (k_x^2 + k_z^2 - k_0^2) \sigma_x + \hbar v_F k_y \sigma_y, \qquad (34)$$

where k_0 is the radius of the nodal line in reciprocal space. The corresponding conduction and valence bands have a linear dispersion for momenta close to the nodal line, with a Fermi velocity v_F in the y direction (perpendicular to the nodal line) and a velocity $v_{\parallel} = \hbar k_0/m$ in the x and z directions (within the plane of the nodal line). The corresponding Fermi surface at finite E_F is depicted in Fig. 6. Throughout this section we assume that $E_F, k_BT \ll \hbar^2 k_0^2/m$, so that the Fermi surface takes the shape of a thin torus.

We note that, in general, the nodal line in real materials is not constrained to reside at a single energy. The "corrugation" of the nodal line provides an additional energy scale which is not within our description. Thus the results we derive here are applicable when either E_F or $k_B T$ is much larger than the corrugation of the nodal

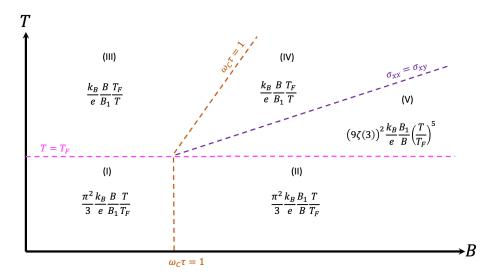


FIG. 5. A schematic diagram showing asymptotic expressions for the Nernst coefficient S_{xy} within different regimes of temperature and magnetic field. The labels for each regime are the same as in Fig. 2. The magnetic field scale B_1 is defined by Eq. (20).

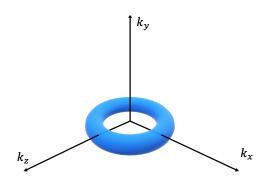


FIG. 6. Schematic of the Fermi surface of a NLS with a circular nodal line in the $k_x - k_z$ plane.

line in energy. We discuss this assumption further in the conclusion.

Let us now consider the behavior of the Seebeck coefficient as a function of magnetic field. We first consider the case where **B** is in the x-z nodal-line plane; without loss of generality we take $\mathbf{B} = B\hat{\mathbf{z}}$. Since the Lorentz force does not act on currents in the $\hat{\mathbf{z}}$ -direction, we do not expect S_{zz} to be modified from its zero-field value, and thus the Seebeck coefficient follows either Eq. (22) or (24), depending on whether T or large or small compared to T_F . The thermopower S_{xx} and S_{yy} along the directions orthogonal to **B**, on the other hand, do exhibit a magnetic field enhancement. For S_{xx} , the dominant contribution to thermoelectric transport arises from regions of the Fermi surface which have high velocity along the x direction. These are the regions where the nodal ring is nearly parallel to **B**. Since the Fermi surface is locally cylindrical, the behavior of the thermopower reduces to an analogue of the straight nodal line case considered in Sec. III, with some "effective length" of the nodal line that is of order k_0 [45]. Correspondingly, we expect $S_{xx}(B)$ to match the behavior outlined in Fig. 2 up to order-1 numeric prefactors. For the thermopower S_{yy} along the y direction, the entirety of the nodal line is strongly dispersive along the y direction, but only those parts of the Fermi surface that are nearly parallel to **B** experience a significant Lorentz force. For such regions the thermopower is again similar to what is shown in Fig. 2. So we arrive at the conclusion that both $S_{xx}(B)$ and $S_{yy}(B)$ are equivalent to the case of the straight nodal line up to numeric prefactors. (We are neglecting in our discussion the effects of weak localization, which can provide a correction to the conductivity tensor at low magnetic field that is strongly dependent on the field direction [45].)

Let us consider in detail the behavior of the Seebeck coefficient in the EQL (regime VI). For the case of a straight nodal line, the large, linear-in-B and temperature-independent value of S_{xx} [Eq. (28)] arises from the existence of a zero-energy Landau level that is shared by conduction and valence band states and that does not disperse along the field direction. In fact, the circular nodal line also exhibits a zero-energy Landau level that is dispersionless for k_z in the range $-k_0 < k_z < k_0$ (see Fig. 7); this result was derived in Refs. 31, 46, and 47. We also provide a detailed derivation of the Landau level spectrum in Appendix B. The dispersionless portion of the zero-energy Landau level enables a Seebeck coefficient enhancement that is very similar to that of Eq. (28).

Quantitatively, we can estimate the value of $S_{xx}(B)$ at $B \gg B_{\text{EQL}}$ by assuming that carriers half-populate

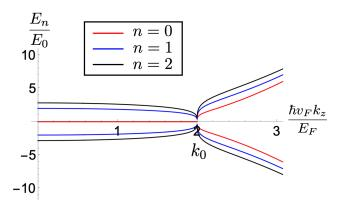


FIG. 7. Dispersion relation for the lowest three Landau levels of a NLS with a circular nodal line in the $k_x - k_z$ plane, plotted as a function of the momentum k_z along the field direction [using Eqs. (B33) and (B36)]. This example uses $k_0 = 2E_F/(\hbar v_F)$. The unit of energy on the y-axis $E_0 = \sqrt{\hbar^2 e B v_F k_0/m} = \hbar (v_F v_{\parallel})^{1/2}/l_B$. Notice that the zeroth Landau level (red curve) is electron-hole degenerate for $|k_z| < k_0$.

the flat portion of the n = 0 Landau level. At temperatures which are low compared to $\sqrt{\hbar^2 v_F k_0 eB/m}$ (the spacing between the zeroth and first Landau levels at small k_z), the configurational entropy of carriers within this flat portion of the zeroth Landau level provides the primary contribution to the entropy. The degeneracy of the flat band is $N_{\text{flat}} = gk_0/(\pi l_B^2)$ per volume, where $l_B = \sqrt{\hbar/eB}$ is the magnetic length. The flat band is half-filled and therefore the entropy density is

$$n_s = k_B \ln \left(\frac{N_{\text{flat}}}{\frac{N_{\text{flat}}}{2}}\right) \simeq k_B N_{\text{flat}} \ln 2 = k_B \frac{gk_0}{\pi l_B^2} \ln 2. \quad (35)$$

The charge density is given by

$$\rho_e = eg \frac{\pi k_{F\perp} k_{F\parallel} \cdot (2\pi k_0)}{(2\pi)^3} = \frac{gm E_F^2 e}{4\pi \hbar^3 v_F}.$$
 (36)

Here, the numerator in the first equality of Eq. (36) represents the volume of the toroidal Fermi surface, with $k_{F\perp}$ and $k_{F\parallel}$ being the Fermi momentum in the directions perpendicular (y-direction) and parallel (x-z plane) to the circular nodal line, respectively. Note that the toroidal Fermi surface need not have circular cross-section. In the second equality, we use the relations $E_F = \hbar v_F k_{F\perp} =$ $\hbar v_{\parallel} k_{F\parallel}$, where E_F is the energy measured relative to the nodal line. Thus, we find

$$S_{xx}^{\rm VI} \simeq 4\ln 2\frac{k_B}{e}\frac{e\hbar^2 v_F k_0}{mE_F^2}B.$$
(37)

As argued above, we recover the large, linear-in-B and temperature-independent behavior of the Seebeck coefficient obtained for the case of a straight nodal line. In fact, one can obtain this result directly from Eq. (28) by making the simple replacement $v_F^2 \rightarrow v_{\parallel} v_F$ and inserting an additional factor of 2 associated with the fact that occupied states range from $-k_0$ to k_0 .

Finally, let us consider the case where $\mathbf{B} = B\hat{\mathbf{y}}$ is applied out of the nodal-line plane. At zero magnetic field, the thermopower is identical to the case of the straight nodal line, since the Fermi surface is everywhere locally cylindrical. Significant magnetic field effects appear only when $\omega_c \tau$ becomes order-1 or larger, where in this case the value of ω_c depends on the mass associated with cyclotron motion in the x-z plane. For such motion the effective mass is of order m [where the parameter m is defined by the Hamiltonian, Eq. (34)], rather than the much smaller effective mass associated with "out of plane" cyclotron motion: $m_{\perp} \equiv \hbar k_F / v_F$. When $m_{\perp}/m \sim \hbar \sqrt{n_e}/(v_F m \sqrt{k_0}) \ll 1$, i.e. for sufficiently large k_0 or low electron concentration, the strength of an outof-plane B-field necessary to produce significant magnetic field effects is much larger than for the in-plane case. For example, a NLS with charge density $n = 10^{18} \,\mathrm{cm}^{-3}$, Fermi velocity $v_F \sim 10^5$ m/s and nodal line radius $k_0 \sim 0.1 \,\text{\AA}^{-1}$ would have $m_{\perp}/m \sim 0.03$, so that producing strong magnetic effects by an out-of-plane magnetic field would require a thirty times larger field than for the case of an in-plane magnetic field. We therefore leave the case of out-of-plane field to be explored by future work.

V. SUMMARY AND OUTLOOK

We have studied the behavior of the thermoelectric coefficients of nodal line semimetals across all regimes of temperature and magnetic field. Our results broadly apply regardless of the shape of the nodal line, as discussed in Sec. IV. We find that magnetic field produces a large enhancement of both the Seebeck and Nernst coefficients, as depicted in Figs. 2-5, so that both can be driven well above k_B/e .

It should be emphasized that it is usually difficult in real materials to achieve a thermopower that is parametrically enhanced above the natural unit $k_B/e \approx 86 \,\mu\text{V/K}$ within the metallic state, due to the fundamental tradeoff between having low electronic entropy at low temperature and having cancellation between electron and hole contributions to thermal transport at high temperature. But a strong magnetic field is able to circumvent this limitation by enabling a transverse mechanism of thermoelectric transport in which electrons and holes carry heat in parallel via the $\mathbf{E} \times \mathbf{B}$ drift [13]. Some preliminary evidence for this strong magnetic field enhancement has been seen in the NLS Mg₃Bi₂ [48].

Our most dramatic finding is that at sufficiently large magnetic field that only the lowest Landau level is occupied, i.e. in the extreme quantum limit, a NLS exhibits a large, linear-in-B and temperature-independent Seebeck coefficient, as given by Eq. (28). This large thermopower arises fundamentally from the huge entropy associated with a half-filled and electron-hole degenerate lowest Landau level, which is a hallmark of topological semimetals. As we discussed in Sec. IV, this feature exists for both straight and circular nodal lines. Given the simplicity of this result, it is worth writing Eq. (28) in experimental units:

$$S_{xx}^{\text{VI}} \simeq 289 \frac{\mu \text{V}}{\text{K}} \times \frac{(k_0 [\text{in Å}^{-1}])(B [\text{in T}])}{n_e [\text{in 10}^{18} \text{ cm}^{-3}]}.$$
 (38)

In this expression, $2\pi k_0$ corresponds to the length of the nodal line. Notice that even under very realistic experimental conditions, such as $k_0 \sim 0.1 \text{ Å}^{-1}$, B = 10 T, and $n_e = 10^{18} \text{ cm}^{-3}$, it becomes possible to attain a large thermopower $S_{xx} \approx 300 \,\mu\text{V/K}$ even at very low temperature. Under more optimistic conditions, where the carrier concentration is reduced significantly below 10^{18} cm^{-3} , it may be possible to realize thermopower on the order of mV/K at low temperature.

It should be noted that for most practical applications the thermodynamic efficiency is determined not by the Seebeck coefficient alone but by the thermoelectric figure of merit $zT = S_{xx}^2 T/\rho\kappa$, which depends on the electrical resistivity ρ and the thermal conductivity κ . (In the presence of a magnetic field both ρ and κ are tensors, but this expression for the figure of merit remains accurate with the substitutions $\rho \to \rho_{xx}$ and $\kappa \to \kappa_{xx}$ so long as $\kappa_{xy} \ll \kappa_{xx}$ [13].) In materials with low Fermi energy, κ is dominated by phonons at all but extremely small temperatures, while the resistivity ρ_{xx} may be subject to strong and nontrivial magnetoresistance effects. Calculating these quantities is therefore beyond the scope of this paper. However, we note that within the EQL (regime VI) one can write the figure of merit as

$$zT \simeq 0.36 \frac{(B/B_{\rm EQL})^2}{(\kappa_{xx}/T \,[{\rm in \ Wm^{-1}K^{-2}}])(\rho_{xx} \,[{\rm in \ }\mu\Omega{\rm cm}])}.$$
 (39)

The quantities in the denominator of this expression can realistically be of order unity (e.g., in ZrSiS [49, 50]). Achieving large zT at low temperature therefore seems plausible if the EQL can be achieved, or in other words if the magnetic field is strong enough and the level of unintentional doping is sufficiently low. Of course, practical applications will also require reducing the field scale $B_{\rm EQL}$ to the level that can be achieved by a permanent magnet (below 1-2 T), so that additional power input is not required to generate the magnetic field.

So far we have assumed the nodal line to be flat in energy, meaning that we neglect variations in energy along the nodal line ("corrugations" of the nodal line). In general there is no symmetry that constrains a nodal line to reside at constant energy (e.g., the function $F(p_z)$ in Eq. (19) need not be zero), and any such variation introduces an additional energy scale that competes with the magnetic field effects we are discussing. Specifically, when the Fermi energy is small compared to the corrugation energy scale, the toroidal Fermi surface depicted in Fig. 6 breaks up into contiguous electron and hole pockets. Such an effect is apparently prominent in

ZrSiS, for example [40, 51], and it puts a lower limit on the achievable carrier density that is apparently of order $n_e \sim 10^{19} \,\mathrm{cm^{-3}}$ [49, 52]. Practical efforts to achieve low-temperature thermoelectrics using NLSs may therefore find it fruitful to identify materials with a nearly flat nodal line.

Finally, we mention that throughout this paper we have worked within a noninteracting band picture, ignoring the effects of electron-electron interactions. Such a picture is not generally applicable in a flat band at very low temperature, since the exchange interaction tends to split a degenerate band into spin- or orbital-polarized subbands. For example, two-dimensional graphene has a zero energy Landau level that is nominally four-fold degenerate, but at liquid helium temperatures and high fields this Landau level is split by the exchange interaction into spin- and valley-polarized subbands [53]. This exchange splitting limits the entropy of the electron system and bounds the measured Seebeck coefficient at just a few times k_B/e [54]. Whether such exchange splitting is relevant for three-dimensional NLSs remains to be seen, but if it is relevant then its primary effect will be to limit the applicability of our results to temperatures above the exchange splitting scale.

ACKNOWLEDGMENTS

The authors thank Mingda Li for helpful discussions. This work was primarily supported by the Center for Emergent Materials, an NSF-funded MRSEC, under Grant No. DMR-2011876. G.B. is supported by the U.S. Department of Energy (DOE) Established Program to Stimulate Competitive Research (EPSCoR) Grant No. DE-SC0024284.

Appendix A: Comments on the chemical potential

Throughout the main text we have assumed that the charge density $n_e - n_h$ of carriers within the nodal-line bands remain constant as a function of magnetic field and temperature. This assumption is natural if there are no other electron bands within $\sim k_B T$ of the Fermi level. Using this assumption we can calculate the dependence of the chemical potential on temperature using Eq. (11), which gives the result shown in Fig. 8. At low temperature the value of μ approaches E_F , while at high temperatures $T \gg E_F$ we have $\mu \simeq E_F^2/(4k_BT \ln 2)$.

On the other hand, if there are other bands with high density of states intersecting the chemical potential, then these bands can have the effect of pinning the value of μ so that it does not evolve (or evolves more weakly) as a function of temperature. Such a situation apparently arises in the Dirac semimetal ZrTe_5 [16] and in the Weyl semimetal NbP [15], for example. Thus, it is worth briefly considering how our results are modified in the case where μ is constant as a function of temperature.

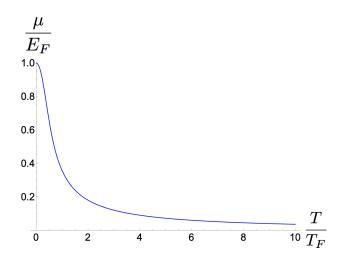


FIG. 8. Chemical potential μ as a function of temperature T for the case of fixed charge density in the nodal-line bands.

Figures 9 and 10 show the corresponding values of the Seebeck and Nernst coefficients for the case where μ is constant as a function of temperature. In general the expressions are unmodified at low temperatures $T \ll T_F$, since in this case the chemical potential μ approaches E_F in any situation. The value of S_{xx} is also unchanged in the EQL (regime VI, not shown in Figs. 9 and 10). At higher temperatures $T \gg T_F$ the power-law dependence on temperature is modified due to the chemical potential not sinking down toward the nodal line at higher temperatures, although the qualitative dependence on T remains the same in all regimes. The power-law dependence of both S_{xx} and S_{xy} to B is unchanged in all regimes

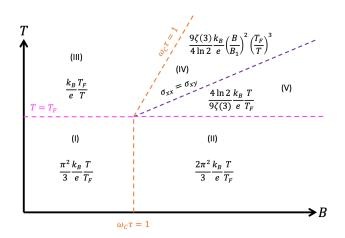


FIG. 9. A schematic plot of the Seebeck coefficient S_{xx} against B and T for a NLS with a straight nodal line in various asymptotic regimes, assuming a constant chemical potential μ as a function of T. The two axes are depicted on a logarithmic scale and the various regimes of T and B are the same as in Fig. 2. B_1 is as defined in Eq. (20).

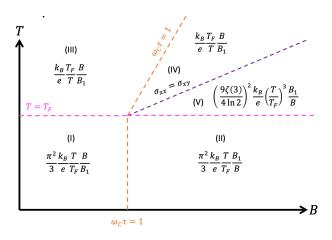


FIG. 10. A schematic plot of the Seebeck coefficient S_{xy} against B and T for a NLS with a straight nodal line in various asymptotic regimes, assuming a constant chemical potential μ as a function of T. The two axes are depicted on a logarithmic scale and the various regimes of T and B are the same as in Fig. 5 B_1 is as defined in Eq. (20).

Appendix B: Landau levels of a circular nodal line

The Hamiltonian for electron bands near a circular nodal line is given by Eq. (34). The first term describes the circular nodal line in the momentum space, with the radius k_0 . The second term describes the linear dispersion in the k_z direction. σ_x and σ_y are the Pauli matrices.

We assume the magnetic field to be oriented in the plane parallel to the plane of the nodal line, and in the z direction. We can introduce this field using a Peierls substitution $p_y \rightarrow \hbar k_y - eBx$, so that the Hamiltonian can be written as:

$$H = \frac{\hbar^2}{2m} (k_z^2 - k_0^2 - \partial_x^2) \sigma_x + v_F (\hbar k_y - eBx) \sigma_y.$$
(B1)

1. Zero Energy Modes

We begin by calculating the eigenstates with zero energy. By substitution, and solving the Schrodinger equation, we find that the possible solutions exist only when $p_x < p_0$. Multiplying out the matrix equation (B1) for a wave function $(\psi_1, \psi_2)^{\mathrm{T}}$, we arrive at

$$\left[\frac{1}{2m}(p_z^2 - p_0^2 - \hbar^2 \partial_x^2) + iv_F(p_y - eBx)\right]\psi_1 = 0 \quad (B2)$$

$$\left[\frac{1}{2m}(p_z^2 - p_0^2 - \hbar^2 \partial_x^2) - iv_F(p_y - eBx)\right]\psi_2 = 0.$$
(B3)

To solve for ψ_2 we rewrite the equation as:

$$\hbar^2 \partial_x^2 \psi_2 = 2miv_F eB\left(x - \frac{p_y}{eB} + \frac{p_z^2 - p_0^2}{2imv_F eB}\right)\psi_2.$$
 (B4)

Using the new variable

$$x' = x - \frac{p_y}{eB} + \frac{p_z^2 - p_0^2}{2imv_F eB}$$
(B5)

this equation becomes

$$\hbar^2 \frac{\partial^2 \psi_2}{\partial x'^2} = 2miv_F eBx'\psi_2. \tag{B6}$$

Introducing another new variable $z = (2miv_F eB/\hbar^2)^{1/3}x'$, the equation turns into the Airy equation:

$$\frac{\partial^2 \psi_2}{\partial z^2} = z \psi_2. \tag{B7}$$

The solution to this equation is the Airy function

$$\psi_2 = \operatorname{Ai}(z). \tag{B8}$$

Coming back to the original variable,

$$\psi_2 = \operatorname{Ai}\left(\left(\frac{2imv_F eB}{\hbar^2}\right)^{1/3} \left(x - \frac{p_y}{eB} + \frac{p_z^2 - p_0^2}{2imv_F eB}\right)\right)$$
(B9)

Using the asymptotic expression for Airy functions as the argument $z \to \infty$,

$$\operatorname{Ai}(z) \simeq \frac{\exp\left[-\frac{2}{3}z^{3/2}\right]}{2\sqrt{\pi}z^{1/4}}$$
 (B10)

we get

$$\psi_{2} \simeq \frac{\exp\left[-\frac{2}{3}\left(2imv_{F}eB/\hbar^{2}\right)^{1/2}\left(x-\frac{p_{y}}{eB}+\frac{p_{z}^{2}-p_{0}^{2}}{2imv_{F}eB}\right)^{3/2}\right]}{2\sqrt{\pi}\left(2imv_{F}eB/\hbar^{2}\right)^{1/12}\left(x-\frac{p_{y}}{eB}+\frac{p_{z}^{2}-p_{0}^{2}}{2imv_{F}eB}\right)^{1/4}}$$
(B11)

In the limit $x \to \infty$ this expression decays exponentially.

Now, we would study the behavior of the wave function when the x variable changes from ∞ to $-\infty$, and therefore when the argument z of the Airy function changes from $e^{i\pi/6}\infty$ to $e^{-5i\pi/6}\infty$ or $e^{7i\pi/6}\infty$. For $p_z > p_0$, in the complex plane y lies below zero; to obtain continuous expression we assume at $x \to -\infty$, $z \to e^{-5i\pi/6}\infty$ and therefore $z^{3/2} \to e^{-5i\pi/4}\infty$. For $p_z < p_0$, in the complex plane x lies below zero; to obtain continuous expression we assume at $x \to -\infty$, $z \to e^{\frac{7i\pi}{6}}\infty$ and therefore $z^{3/2} \to e^{7i\pi/4}\infty$. Therefore at $x \to -\infty$, ψ_2 only decays at $p_z < p_0$

The calculation for ψ_1 is very similar to the calculation for ψ_2 . The equation is:

$$\hbar^2 \partial_x^2 \psi_1 = -2miv_F eB \left(x - \frac{p_y}{eB} + \frac{p_z^2 - p_0^2}{-2imv_F eB} \right) \psi_1.$$
(B12)

Similarly, we declare a new variable

$$x' = x - \frac{p_y}{eB} + \frac{p_z^2 - p_0^2}{-2imv_F eB},$$
 (B13)

and the equation becomes

$$\hbar^2 \frac{\partial^2 \psi_1}{\partial x'^2} = -2miv_F eBx'\psi_1. \tag{B14}$$

Introducing a new variable $z = \left(\frac{-2miv_F eB}{\hbar^2}\right)^{\frac{1}{3}} x'$, the equation turns into Airy equation:

$$\frac{\partial^2 \psi_1}{\partial z^2} = z \psi_1. \tag{B15}$$

The solution of this equation is

$$\psi_1 = \operatorname{Ai}(z) \sim \frac{e^{-\frac{2}{3}z^{3/2}}}{2\sqrt{\pi}z^{1/4}}.$$
(B16)

At the limit $x \to \infty$, $z^{3/2} \sim e^{-i\pi/4}$, this expression decays exponentially. At the limit $x \to -\infty$, $z^{3/2} \sim e^{-7i\pi/4}\infty$ for $p_z < p_0$ and $z^{3/2} \sim e^{5i\pi/4}\infty$ at $p_z > p_0$. So we conclude that zero modes exist only at $p_z < p_0$.

2. Solutions with non-zero energies

a. Preliminary Steps

In order to calculate the non-zero energy eigenstates, we first write the wave function in terms of its Fourier transform:

$$\psi_{1(2)}(p_z, p_y, x) = \int \frac{dp_x}{2\pi\hbar} e^{ip_x x/\hbar} \psi_{1(2)}(p_x, p_y, p_z).$$
 (B17)

The \hat{x} operator transforms as $\hat{x} \to i\hbar \frac{\partial}{\partial p_x}$. The Hamiltonian in momentum representation can be written as:

$$H = \frac{1}{2m} (p_x^2 + p_z^2 - p_0^2) \sigma_x + v_F \left(p_y - ieB\hbar \frac{\partial}{\partial p_x} \right) \sigma_y.$$
(B18)

We introduce a change of variables

$$\psi_{1(2)}(p) = e^{-ip_x p_y/eB\hbar} \phi_{1(2)}, \tag{B19}$$

so that the eigenvalue problem $H\psi = E\psi$ looks like

$$\frac{E}{v_F e B} \begin{pmatrix} \phi_1 \\ \phi_2 \end{pmatrix} = \begin{pmatrix} 0 & A^{\dagger} \\ A & 0 \end{pmatrix} \begin{pmatrix} \phi_1 \\ \phi_2 \end{pmatrix}.$$
(B20)

Here, A and A^{\dagger} are defined as

$$A = \hbar \frac{\partial}{\partial p_x} + \frac{p_x^2 + p_z^2 - p_0^2}{2mv_F eB} \tag{B21}$$

$$A^{\dagger} = -\hbar \frac{\partial}{\partial p_x} + \frac{p_x^2 + p_z^2 - p_0^2}{2mv_F eB}.$$
 (B22)

The corresponding eigenvalues and eigenfunctions can be solved using the following equations:

$$\left(\frac{E}{v_F eB}\right)^2 \phi_1 = A^{\dagger} A \phi_1 \tag{B23}$$

$$\left(\frac{E}{v_F e B}\right)^2 \phi_2 = A A^{\dagger} \phi_2. \tag{B24}$$

The explicit forms of the operators on the RHS are:

$$A^{\dagger}A = -\hbar^2 \frac{\partial^2}{\partial p_x^2} + \frac{(p_x^2 + p_z^2 - p_0^2)^2}{(2mv_F eB)^2} - \frac{\hbar p_x}{mv_F eB}$$
(B25)

$$AA^{\dagger} = -\hbar^2 \frac{\partial^2}{\partial p_x^2} + \frac{(p_x^2 + p_z^2 - p_0^2)^2}{(2mv_F eB)^2} + \frac{\hbar p_x}{mv_F eB}.$$
 (B26)

In the remainder of this subsection we derive solutions to these eigenvalue equations for the separate cases where the momentum $|p_z| < p_0$ and $|p_z| > p_0$.

$$b. \quad |p_z| < p_0$$

We now evaluate the energy levels for the case where $|p_z| < p_0$. The Schrödinger equation in this case is given by

$$\left(\frac{E}{v_F eB}\right)^2 \phi_2 = \left[-\hbar^2 \frac{\partial^2}{\partial p_x^2} + V(p_x)\right] \phi_2, \qquad (B27)$$

where

$$V(p_x) = \frac{(p_x^2 + p_z^2 - p_0^2)^2}{(2mv_F eB)^2} + \frac{\hbar p_x}{mv_F eB}$$
(B28)

plays the role of a "potential" in momentum space. The potential $V(p_x)$ has the form of a "Mexican hat" potential with two degenerate minima as a function of p_x located at

$$p_x = \pm \sqrt{p_0^2 - p_z^2} - \frac{\hbar m v_F eB}{2(p_0^2 - p_z^2)}.$$
 (B29)

Expanding the potential around these minima and using the limit $4m\hbar v_F eB \ll (p_z^2 - p_0^2)^{3/2}$, the potential can be written as

$$V(p_x) \approx \pm \frac{\sqrt{p_0^2 - p_z^2}}{\hbar^2 m v_F eB} + \frac{p_0^2 - p_z^2}{(\hbar m v_F eB)^2} (\delta p_x)^2, \quad (B30)$$

where δp_x is given by

$$\delta p_x = p_x - \left[\pm \sqrt{p_0^2 - p_z^2} - \frac{\hbar m v_F eB}{2(p_0^2 - p_z^2)} \right].$$
(B31)

We justify our assumption of small δp_x below.

Equation (B30) implies that the Schrodinger equation becomes that of a one-dimensional harmonic oscillator, which gives us the following energy eigenvalues

$$E = \pm (p_0^2 - p_z^2)^{1/4} \sqrt{\frac{2\hbar v_F e B(n+1)}{m}},$$
 (B32)

for the minima denoted by '+' and

$$E = \pm (p_0^2 - p_z^2)^{1/4} \sqrt{\frac{2\hbar v_F eBn}{m}}$$
(B33)

for the minima denoted by '-'. In both cases the integer $n = 0, 1, 2, \dots$ This latter equation implies the existence of a zero-energy Landau level at $p_z < p_0$.

$$c. \quad |p_z| > p_0$$

We now calculate the energy values for the case $|p_z| > p_0$. If we assume again that δp_z is small enough that $4m\hbar v_F eB \ll (p_z^2 - p_0^2)^{3/2}$, then we arrive at a parabolic potential $V(p_x)$ with only one minimum located at

$$p_x = -\frac{\hbar m v_F eB}{p_z^2 - p_0^2}.\tag{B34}$$

Expanding $V(p_x)$ around this minima by Δp_x , the Schrodinger equation again becomes that of a harmonic oscillator:

$$(2mE)^{2}\phi_{2} \simeq \left[-4(\hbar m v_{F} eB)^{2} \frac{\partial^{2}}{\partial p_{x}^{2}} + \dots \right]$$

$$(B35)$$

$$(p_{z}^{2} - p_{0}^{2})^{2} + 2(p_{z}^{2} - p_{0}^{2})(\delta p_{x})^{2} \phi_{2}.$$

The corresponding energy eigenvalues are

$$E = \pm \frac{1}{2m} \sqrt{(p_z^2 - p_0^2)^2 + 2\sqrt{2\hbar}mv_F eB} \sqrt{p_z^2 - p_0^2} (2n+1)$$
(B36)

The results from Eqs. (B33) and (B36) are plotted in Fig. 7 of the main text for n = 0, 1, 2.

- [1] N. Ashcroft and N. Mermin, *Solid State Physics* (Holt, Rinehart and Winston, 1976).
- [2] A. F. Ioffe, Semiconductor Thermoelements and Thermoelectric Cooling (Infosearch, London, 1957).
- [3] A. Shakouri, Recent Developments in Semiconductor Thermoelectric Physics and Materials, Annu. Rev. Mater. Res. 41, 399 (2011).
- [4] G. J. Snyder and E. S. Toberer, Complex thermoelectric materials, Nature Materials 7, 105 (2008).
- [5] S. M. Girvin and K. Yang, Modern Condensed Matter Physics (Cambridge University Press, 2019).
- [6] H. Fritzsche, A general expression for the thermoelectric power, Solid State Commun. 9, 1813 (1971).
- [7] T. Chen and B. I. Shklovskii, Anomalously small resis-

tivity and thermopower of strongly compensated semiconductors and topological insulators, Phys. Rev. B 87, 165119 (2013).

- [8] N. P. Armitage, E. J. Mele, and A. Vishwanath, Weyl and dirac semimetals in three-dimensional solids, Rev. Mod. Phys. 90, 015001 (2018).
- [9] B. Peng, H. Zhang, H. Shao, H. Lu, D. W. Zhang, and H. Zhu, High thermoelectric performance of weyl semimetal taas, Nano Energy 30, 225 (2016).
- [10] H. Wang, X. Luo, W. Chen, N. Wang, B. Lei, F. Meng, C. Shang, L. Ma, T. Wu, X. Dai, *et al.*, Magnetic-field enhanced high-thermoelectric performance in topological dirac semimetal Cd₃As₂ crystal, Science Bulletin **63**, 411 (2018).
- [11] J. Xiang, S. Hu, M. Lyu, W. Zhu, C. Ma, Z. Chen, F. Steglich, G. Chen, and P. Sun, Large transverse thermoelectric figure of merit in a topological dirac semimetal, Sci. China Phys. Mech. Astron. 63, 237011 (2019).
- [12] C. Fu, Y. Sun, and C. Felser, Topological thermoelectrics, APL Mater. 8, 040913 (2020).
- [13] B. Skinner and L. Fu, Large, nonsaturating thermopower in a quantizing magnetic field, Sci. Adv. 4, 10.1126/sciadv.aat2621 (2018).
- [14] V. Kozii, B. Skinner, and L. Fu, Thermoelectric hall conductivity and figure of merit in dirac/weyl materials, Phys. Rev. B 99, 155123 (2019).
- [15] E. F. Scott, K. A. Schlaak, P. Chakraborty, C. Fu, S. N. Guin, S. Khodabakhsh, A. E. Paz y Puente, C. Felser, B. Skinner, and S. J. Watzman, Doping as a tuning mechanism for magnetothermoelectric effects to improve *zt* in polycrystalline nbp, Phys. Rev. B 107, 115108 (2023).
- [16] W. Zhang, P. Wang, B. Skinner, R. Bi, V. Kozii, C.-W. Cho, R. Zhong, J. Schneeloch, D. Yu, G. Gu, L. Fu, X. Wu, and L. Zhang, Observation of a thermoelectric hall plateau in the extreme quantum limit, Nature Communications 11, 1046 (2020).
- [17] F. Han, N. Andrejevic, T. Nguyen, V. Kozii, Q. T. Nguyen, T. Hogan, Z. Ding, R. Pablo-Pedro, S. Parjan, B. Skinner, A. Alatas, E. Alp, S. Chi, J. Fernandez-Baca, S. Huang, L. Fu, and M. Li, Quantized thermoelectric hall effect induces giant power factor in a topological semimetal, Nat. Commun. 11, 6167 (2020).
- [18] S. J. Watzman, T. M. McCormick, C. Shekhar, S.-C. Wu, Y. Sun, A. Prakash, C. Felser, N. Trivedi, and J. P. Heremans, Dirac dispersion generates unusually large nernst effect in weyl semimetals, Phys. Rev. B 97, 161404 (2018).
- [19] T. Liang, J. Lin, Q. Gibson, T. Gao, M. Hirschberger, M. Liu, R. J. Cava, and N. P. Ong, Anomalous nernst effect in the dirac semimetal Cd₃As₂, Phys. Rev. Lett. 118, 136601 (2017).
- [20] Z. Zhu, X. Lin, J. Liu, B. Fauqué, Q. Tao, C. Yang, Y. Shi, and K. Behnia, Quantum oscillations, thermoelectric coefficients, and the fermi surface of semimetallic wte₂, Phys. Rev. Lett. **114**, 176601 (2015).
- [21] H. Wang, X. Luo, K. Peng, Z. Sun, M. Shi, D. Ma, N. Wang, T. Wu, J. Ying, Z. Wang, and X. Chen, Magnetic field-enhanced thermoelectric performance in dirac semimetal cd3as2 crystals with different carrier concentrations, Advanced Functional Materials 29, 1902437 (2019).
- [22] I. OBRAZTSOV, Thermal emf of semiconductors in a quantizing magnetic field(thermoelectromotive force of

semiconductors in strong magnetic field where effect of current carrier scattering is negligible), FIZIKA TVER-DOGO TELA 7, 573 (1965).

- [23] P. S. Zyryanov and G. I. Guseva, Quantum theory of thermomagnetic phenomena in metals and semiconductors, Soviet Physics Uspekhi 11, 538 (1969).
- [24] K. Tsendin and A. Efros, Theory of thermal emf in a quantizing magnetic field in kane model, SOVIET PHYSICS SOLID STATE, USSR 8, 306 (1966).
- [25] J. P. Jay-Gerin, Thermoelectric power of semiconductors in the extreme quantum limit. I. The "electron-diffusion" contribution., J. Phys. Chem. Solids 35, 81 (1974).
- [26] S. M. Girvin and M. Jonson, Inversion layer thermopower in high magnetic field, J. Phys. C: Solid State Phys. 15, L1147 (1982).
- [27] D. L. Bergman and V. Oganesyan, Theory of dissipationless nernst effects, Phys. Rev. Lett. 104, 066601 (2010).
- [28] A. A. Abrikosov, Fundamentals of the Theory of Metals (Courier Dover Publications, 2017).
- [29] T. Liang, Q. Gibson, J. Xiong, M. Hirschberger, S. P. Koduvayur, R. J. Cava, and N. P. Ong, Evidence for massive bulk dirac fermions in Pb_{1-x}Sn_xSe from nernst and thermopower experiments, Nature communications 4, 1 (2013).
- [30] C. Fang, H. Weng, X. Dai, and Z. Fang, Topological nodal line semimetals, Chinese Physics B 25, 117106 (2016).
- [31] A. A. Burkov, M. D. Hook, and L. Balents, Topological nodal semimetals, Phys. Rev. B 84, 235126 (2011).
- [32] G. Xu, H. Weng, Z. Wang, X. Dai, and Z. Fang, Chern semimetal and the quantized anomalous hall effect in hgcr₂se₄, Phys. Rev. Lett. **107**, 186806 (2011).
- [33] Y. Chen, Y. Xie, S. A. Yang, H. Pan, F. Zhang, M. L. Cohen, and S. Zhang, Nanostructured carbon allotropes with weyl-like loops and points, Nano Lett. 15, 6974 (2015).
- [34] W. L. Min-Xue Yang and W. Chen, Quantum transport in topological nodal-line semimetals, Advances in Physics: X 7, 2065216 (2022).
- [35] X. Feng and B. Skinner, Large enhancement of thermopower at low magnetic field in compensated semimetals, Phys. Rev. Mater. 5, 024202 (2021).
- [36] E. H. Hwang, E. Rossi, and S. Das Sarma, Theory of thermopower in two-dimensional graphene, Phys. Rev. B 80, 235415 (2009).
- [37] L. D. Landau and E. M. Lifshitz, *Statistical physics, Part I* (Pergamon, 1980) Vol. 5.
- [38] B. I. Halperin, Quantized hall conductance, currentcarrying edge states, and the existence of extended states in a two-dimensional disordered potential, Phys. Rev. B 25, 2185 (1982).
- [39] A. K. Geim and K. S. Novoselov, The rise of graphene, Nature Materials 6, 183 (2007).
- [40] L. M. Schoop, M. N. Ali, C. Straßer, A. Topp, A. Varykhalov, D. Marchenko, V. Duppel, S. S. P. Parkin, B. V. Lotsch, and C. R. Ast, Dirac cone protected by non-symmorphic symmetry and three-dimensional dirac line node in zrsis, Nature Communications 7, 11696 (2016).
- [41] D. Takane, Z. Wang, S. Souma, K. Nakayama, C. X. Trang, T. Sato, T. Takahashi, and Y. Ando, Dirac-node arc in the topological line-node semimetal hfsis, Phys. Rev. B 94, 121108 (2016).
- [42] L. S. Xie, L. M. Schoop, E. M. Seibel, Q. D. Gibson, W. Xie, and R. J. Cava, A new form of Ca3P2 with a

ring of Dirac nodes, APL Materials 3, 083602 (2015).

- [43] Y. Kim, B. J. Wieder, C. L. Kane, and A. M. Rappe, Dirac line nodes in inversion-symmetric crystals, Phys. Rev. Lett. 115, 036806 (2015).
- [44] Y. Huh, E.-G. Moon, and Y. B. Kim, Long-range coulomb interaction in nodal-ring semimetals, Phys. Rev. B 93, 035138 (2016).
- [45] S. V. Syzranov and B. Skinner, Electron transport in nodal-line semimetals, Phys. Rev. B 96, 161105 (2017).
- [46] J.-W. Rhim and Y. B. Kim, Landau level quantization and almost flat modes in three-dimensional semimetals with nodal ring spectra, Phys. Rev. B 92, 045126 (2015).
- [47] Z. Yan, R. Bi, H. Shen, L. Lu, S.-C. Zhang, and Z. Wang, Nodal-link semimetals, Phys. Rev. B 96, 041103 (2017).
- [48] T. Feng, P. Wang, Z. Han, L. Zhou, W. Zhang, Q. Liu, and W. Liu, Large transverse and longitudinal magneto-thermoelectric effect in polycrystalline nodalline semimetal mg3bi2, Advanced Materials 34, 2200931 (2022).
- [49] R. Singha, A. K. Pariari, B. Satpati, and P. Mandal, Large nonsaturating magnetoresistance and signature of nondegenerate Dirac nodes in ZrSiS, Proceedings of the

National Academy of Sciences **114**, 2468 (2017), publisher: Proceedings of the National Academy of Sciences.

- [50] G. Hussain, X. Rao, N. Li, W. Chu, X. Liu, X. Zhao, and X. Sun, Electron transport in dirac nodal-line semimetal zrsis, Physics Letters A 384, 126938 (2020).
- [51] M. Neupane, I. Belopolski, M. M. Hosen, D. S. Sanchez, R. Sankar, M. Szlawska, S.-Y. Xu, K. Dimitri, N. Dhakal, P. Maldonado, P. M. Oppeneer, D. Kaczorowski, F. Chou, M. Z. Hasan, and T. Durakiewicz, Observation of topological nodal fermion semimetal phase in ZrSiS, Physical Review B 93, 201104 (2016).
- [52] M. Matusiak, J. R. Cooper, and D. Kaczorowski, Thermoelectric quantum oscillations in ZrSiS, Nature Communications 8, 15219 (2017).
- [53] Y. Zhao, P. Cadden-Zimansky, Z. Jiang, and P. Kim, Symmetry breaking in the zero-energy landau level in bilayer graphene, Phys. Rev. Lett. **104**, 066801 (2010).
- [54] F. Ghahari Kermani, Interaction Effects on Electric and Thermoelectric Transport in Graphene, Ph.D. thesis, Columbia University (2014).