Highly-Efficient Persistent FIFO Queues*

Panagiota Fatourou^{1,2}, Nikos Giachoudis¹, and George Mallis^{1,2}

FORTH ICS, Greece {faturu,ngiachou}@ics.forth.gr University of Crete, Greece csd4165@csd.uoc.gr

Abstract. In this paper, we study the question whether techniques employed, in a conventional system, by state-of-the-art concurrent algorithms to avoid contended hot spots are still efficient for recoverable computing in settings with Non-Volatile Memory (NVM). We focus on concurrent FIFO queues that have two end-points, head and tail, which are highly contended.

We present a persistent FIFO queue implementation that performs a pair of persistence instructions per operation (enqueue or dequeue). The algorithm achieves to perform these instructions on variables of low contention by employing Fetch&Increment and using the state-of-the-art queue implementation by Afek and Morrison (PPoPP'13). These result in performance that is up to 2x faster than state-of-the-art persistent FIFO queue implementations.

Keywords: Non-volatile memory (NVM) \cdot NVM-based computing \cdot Persistence \cdot Recoverable algorithms \cdot Recoverable data structures \cdot Concurrent data structures \cdot FIFO queue \cdot Lock-freedom \cdot Persistence cost analysis.

1 Introduction

Non-Volatile Memory (NVM) has been proposed as an emerging memory technology to provide the persistence capabilities of secondary storage at access speeds that are close to those of DRAM. In systems with NVM, concurrent algorithms can be designed to be recoverable (or persistent), by persisting parts of the data they use. This enables to restore their states after system-crash failures. In this direction, a vast amount of papers that appear in the literature propose persistent implementations for a wide collection of concurrent data structures, including stacks [9,23], queues [9,11,25], heaps [9], and many others. Moreover, a lot of papers have focused on designing general transformations [1,2,9] and universal constructions [3,4,9,22] that can be applied on many conventional concurrent data structures to get their persistent analogs. (This list of references is by no means exhaustive.)

In this paper, we study the question whether techniques employed, in a conventional system, by state-of-the-art concurrent algorithms, to avoid contended hot spots, are still efficient for persistent computing in settings with NVMs. We focus on concurrent queues that have two end-points, head and tail, which are highly contended. Accesses to the queue's endpoints result in bottlenecks, making most existing concurrent queue implementations non-scalable. Several papers have proposed techniques for reducing this cost. One approach uses software combining [6,5,7,8,18,13], a technique that attempts to reduce synchronization by having a thread, the combiner, to collect and apply operations (of the same type) on each of the endpoints. Other papers [5,7,10,20] use Fetch&Increment (FAI) to avoid hotspots; FAI is an atomic primitive which increases by one the value of a shared variable it takes as a parameter, and returns its previous value. Avoiding hotspots using FAI, when designing a concurrent FIFO queue, resulted in LCRQ, the state-of-the-art concurrent queue implementation, for which it has been experimentally shown [20] to significantly outperform the previously-proposed state-of-the-art algorithm [6], which was based on software-combining.

The performance power of software combining in persistence has been studied in [6]. The combining-based persistent FIFO queue implementation [6] has been shown to outperform all other persistent queue implementations, specialized or not. As specialized algorithms take into

^{*} Supported by the Hellenic Foundation for Research and Innovation (HFRI) under the "Second Call for HFRI Research Projects to support Faculty Members and Researchers" (project number: 3684).

consideration the semantics of the data structure to make design decisions in favor of performance, this was kind of surprising. However, the specialized persistent queues that are proposed in the literature [11,25] are not based on state-of-the-art queue implementations [20,9].

In this paper, we examine whether the use of FAI is a more promising approach for designing persistent queues than employing combining. Specifically, we focus on the state-of-the-art queue implementation (LCRQ) [20], and study the correctness and performance implications of different persistence choices to make it persistent. We end up with a persistent FIFO queue implementation, called Perloral Perloral performs much better than any previous such implementation.

LCRQ is inspired by the simple idea of using an infinite array, \mathcal{Q} (which initially contains \perp), and two FAI objects, Tail and Head (initially 0). An enqueuer executes a FAI on Tail to get an index i of the array where the new item should be enqueued. Then, it performs a Get&Set to swap the element to be inserted with the current value of $\mathcal{Q}[i]$ (which in a successful enqueue it should be \perp). Similarly, a dequeuer executes FAI on Head, to get the array index from where it will dequeue an item by swapping the value of that element with \top . This way, each element of the array has at most one engueuer that tries to insert an element in it and at most one dequeuer that tries to dequeue from it. This simple algorithm, which we call IQ, is not practical, as it requires an array of infinite size. Moreover, it may result in a livelock with an enqueuer and a dequeuer always interfering with one another without ever making progress. CRQ [20] follows similar ideas as IQ but it uses a circular array (of bounded size) to store the new items. This introduces many more cases where synchronization is needed between enqueuers and dequeuers, but results in a more practical algorithm. To solve the live-lock problem (and the space limitation of the static array), LCRQ employs several CRQ instances, connected in a linked list to form a queue as in the well-known lock-free queue implementation in [19]. (Section 3 presents the details of IQ, CRQ and LCRQ.)

Our effort focuses on making LCRQ persistent with the least possible persistence cost (Section 4), i.e. without paying a high performance overhead to support persistence, in periods of time where no failures occur. A shared variable can be persisted by executing a pair of persistence instructions: pwb, which requests the system to flush back the current value of a shared variable to NVM and works in a non-blocking way, and psync, that blocks until flushing has been completed for all preceeding pwbs. Persistence can easily be supported on top of an existing concurrent algorithm by persisting all shared variables [15] every time they are updated. However, this technique would have excessive performance overhead. On the other hand, the simple approach of persisting only Head (Tail) every time a FAI is executed on it, results also in excessive performance cost as it violates two major persistence principles crucial for performance [1]: a) it executes many persistence instructions per operation, and b) it applies persistence instructions on highly contended shared variables accessed by all threads.

We focused first on achieving persistence with a single pair of persistence instructions per operation, which is optimal. Starting from IQ, we managed to persist only once per operation. This required careful design of the algorithms' recovery functions (the recovery function of an implementation is executed by the system, after a crash, to bring the data structure in a coherent state). It also required long argumentation to prove that the proposed algorithms are indeed correct (i.e., they satisfy durable linearizability [16]). We consider these to be main contributions of the paper, as the persistence part of the algorithms themselves (without considering the recovery functions) had to be maintained as simple and minimal as possible for achieving our performance goals. We next observed that even when we persist only once, we cannot beat the state-of-the-art combining based approaches [9], if persistence instructions are executed on Head and Tail that are highly contended. So, we came up with persistent variants of the algorithms, where an enqueue operation op persists only the last value it writes into Q. Moreover, for IQ, we came up with PERIQ, where dequeue operations persist also only the last value they write

into Q. As each position of the array is accessed by only two threads, both persistence principles mentioned above are respected by PERIQ. This results in low performance overhead.

Respecting the persistence principles [1], when designing PERCRQ (the persistent version of CRQ) was more challenging. A position i of Q can now be accessed by any operation that reads i+kR in Tail (or Head), where $k\geq 0$ is an integer and R is the size of the circular array. This leads to the necessity to persist Head every time an item is dequeued to ensure durable linearizability. However, as explained previously, doing so has considerable performance overhead. To avoid this cost, we introduce the following technique. Each thread maintains a local copy of Head. Every time it is about to complete a dequeue operation, it persists the local copy of Head (instead of its shared version, on which FAI is executed to get an index in Q). Since the local copies of Head are single-writer, single-reader variables, this significantly reduces the cost of persistence (Section 5, Figures 2, 3). We believe that this technique is of independent interest and can be used to get persistent versions of many other state-of-the-art concurrent algorithms.

Our experimental analysis (Section 5) shows that PERLCRQ is at least 2x faster than its best competitor, PBQUEUE [9]. We also provide experiments to support all our claims above.

Performing a single pair of persisting instructions per operation in PerIQ introduces some recovery cost. (The recovery cost is the time needed to execute the recovery function.) The recovery function of PerIQ has to scan Q until it finds a streak of n subsequent \bot values. This might end up to be expensive, as bigger parts of Q has to be scanned as the time is progressing. On the other hand, we may choose to trade performance at normal execution time (where no failures occur) by periodically persisting Head and Tail. This illustrates an interesting tradeoff between the performance at normal execution time and the recovery cost: better performance at normal execution time results in higher cost at recovery (and vice versa). It is an interesting problem to study whether this trade-off appears when designing the persistence versions of other state-of-the-art techniques for ensuring synchronization and for designing concurrent data structures in a conventional (non-NVM) setting. We believe that this trade-off is inherent in many cases.

We provide experiments (Section 5) to simulate failures which allows us to measure the recovery cost. To the best of our knowledge, none of the papers on persistent data structures in shared memory systems provide experiments to measure the recovery cost.

Summarizing, the main contributions of this paper are the following:

- (1) We present PERLCRQ, a persistent implementation of a FIFO queue that is much faster than existing state-of-the-art persistent queue implementations. PERLCRQ promotes the idea of starting from the state-of-the-art implementation of a concurrent data structure (DS) to come up with an efficient persistent implementation of it. This departs from the approach followed in previous specialized persistent FIFO queue implementations [11,25].
- (2) We illustrate an interesting tradeoff between the persistence cost of an algorithm at normal execution time and its recovery cost.
- (3) We provide a framework to simulate failures and measure the recovery cost.
- (4) Our experimental analysis shows that a) PERLCRQ is at least two times faster than its competitors, and that b) respecting the persistence principles presented in [1] is indeed crucial for performance.
- (5) Based on our experiments, we propose a new technique for reducing the persistence cost, namely using local copies of highly-contended shared variables by each thread and persisting them instead. This technique transfers part of the persistence cost from normal execution time to recovery, and is of independent interest.

2 Preliminaries

We consider a system where n asynchronous threads run concurrently and communicate using shared objects. In addition to read/write objects, that support atomic reads and writes on/to the state of the object, the system also provides the following atomic primitives: a)

FETCH&INCREMENT(V) (FAI), which adds 1 to V's current value and returns the value that V had before the increment, b) GET&SET(V, v'), which stores value v' into V and returns V's previous value, c) COMPARE&SWAP(V, v_{old} , v_{new}) (CAS), which checks the value of V and if it is v_{old} , it changes its value to v_{new} and returns true, otherwise it makes no change and returns false. A variant of CAS is CAS2(V, (v_0^{old} , v_1^{old}), (v_0^{new} , v_1^{new})), which operates atomically on an array V of two elements. Specifically, it checks if $V[0] == v_0^{old} \wedge V[1] == v_1^{old}$ and if this is true it changes the value of V to { v_0^{new} , v_1^{new} } and returns true; otherwise it returns false without changing V. Finally, Test&Set(B) changes the value of a shared bit E to 1 and returns its value before the change; it comes together with Reset(E), which resets the value of E to 0. In the pseudocodes in later sections, the names of shared objects start with a capital letter. We assume the E total Store Order (E to E to E model, where writes become visible in program order.

The system's memory is comprised of a non-volatile part and its volatile components (registers, caches, DRAM). We study persistence under the *full-system crash failure* (or *system-wide crash failure*) model [17]. When a failure occurs, the values of all variables stored in volatile memory are lost and are reset to their initial values at recovery time. On the contrary, any data that was written back (*persisted*) to NVM persist (i.e., they are available at recovery time).

We assume explicit epoch persistency [17], where a write-back to the persistent memory is initiated through a specific instruction called persistent write-back (pwb); pwb is asynchronous, i.e., the order in which pwbs take effect may not be preserved inherently. To enforce ordering when necessary, a pfence instruction ensures that all pwb instructions performed before the pfence, are realized before those that follow it. However, pfence is also asynchronous, so it does not provide any guarantee that the pwbs that preceded it have occured by the time of a crash. A psync instruction causes a thread to block until all prior pwb instructions have been realized (i.e., the data they flush have indeed been written back to the NVM). We collectively refer to pwb, pfence, and psync as the set of persistence instructions. The persistence cost of an operation's instance (an execution) is the time overhead incurred from executing its persistence instructions.

We assume that a recoverable implementation has an associated recovery function (for the system as a whole). After a system failure, the recovery function is invoked to bring the system in a consistent state. Then, the system may (asynchronously) recover failed threads, which start by invoking new operations. The recovery cost of an implementation is the time needed to execute its recovery function. We usually measure it by taking the average among several runs, in each of which the recovery function is executed at the end after a system-wide failure (see details in Section 5).

Consider an execution α , and let c_1, c_2, \ldots be crash events in α , in order. We divide α into epochs E_1, E_2, \ldots . The first epoch starts at C_0 and ends with c_1 , if C_1 exists, otherwise E_1 is the entire execution. For each k > 0, epoch E_k starts with the event following c_{k-1} and ends with c_k , if c_k exists in E_k . If c_k does not exist, E_k is the suffix of α after c_{k-1} .

An operation op has an invocation and may have a response; op's execution interval starts with its invocation and ends with its response (if it exists) or it is the suffix of an execution starting with its invocation (otherwise). An implementation is lock-free, if in every infinite execution it produces, it holds that if the number of failures is finite, an infinite number of operations respond.

In a conventional setting where threads never recover after a crash, an execution α is linearizable [14] if there exists a sequential execution σ which contains all completed operations in α (and possibly some of the uncompleted ones), such that a) the response of every operation in α is the same as that of the corresponding operation in σ , and b) the order of operations in σ respects the partial order induced by the execution intervals of operations in α . An algorithm is linearizable, if all the executions it produces are linearizable.

We now consider a setting where failed threads may recover. Briefly, an execution is *durably linearizable* [17], if the state of the object after every crash reflects all the changes performed by the operations that have completed by the time of the crash (and possibly by some of the

uncompleted operations). Our goal is to design durably linearizable implementations of FIFO queues with low persistence cost.

3 LCRQ: A Brief Description

LCRQ [20] uses multiple instances of a static circular FIFO queue implementation, called CRQ. CRQ is based on a simple but impractical algorithm, which we call IQ and we discuss it first. **The IQ algorithm.** In IQ (black lines in Algorithm 1), the queue is represented as an array (Q) of infinite size, initialized with \bot in all of its cells, and two variables Head and Tail, initially 0. Head stores the index of Q's item that is going to be dequeued next, whereas Tail stores the index of the next available Q's cell to store a new item.

Enqueue uses FAI to read Tail and get the current available index of Q. It then attempts to store the new item there using GeT&Set. If the GeT&Set returns \bot , the enqueue is successful. Otherwise, it re-tries by applying the steps described above. A dequeue uses FAI to identify the next item to be removed by reading Head. It then attempts to read that item and replace it with \top by using GeT&Set. If GeT&Set returns a not \bot item, the dequeue is successful and returns it. If GeT&Set returns \bot and Head > Tail, the dequeue returns EMPTY (i.e., the queue is empty). Otherwise, these steps are repeated until either some non- \bot value or EMPTY is returned.

The IQ algorithm is very simple but unrealistic, because of the infinite table it uses. Another issue of the IQ algorithm is that if a dequeue operation continuously swaps \top in cells that an enqueue operation is trying to access, we would have a *livelock*.

The CRQ algorithm. To address the infinite array issue, CRQ (see black lines of Algorithm 3) implements \mathcal{Q} as a circular array, of size R. As in IQ, Head and Tail are implemented as FAI objects, whose values are incremented indefinitely. Each enqueue (dequeue) reads the value i in Tail (Head). Consider an enqueue (dequeue) operation that reads index i by executing FAI on Tail (Head) and stores (removes) an element in (from) $\mathcal{Q}[i \mod R]$. We say that the *index* of the operation is i. A pair of enqueue and dequeue operations that both have index i are called matching operations, and we denote them by enq_i and deq_i .

Every cell in the array now stores a 3-tuple object (s, i, v), containing the *safe bit*, an *index*, and the *value* of the item it stores; its initial value is $(1, u, \bot)$, where u is the actual index of each cell of the array. If the node's value is \bot then that node is *unoccupied*, otherwise it is *occupied*. An enqueue with index i and value v tries to store the triplet (1, v, i) in $\mathcal{Q}[i \mod R]$, if this array cell is unoccupied. CRQ ensures that only the dequeue with index i can dequeue this item.

The use of a circular array results in several synchronization challenges between enqueuers and dequeuers. Specifically, CRQ copes with the following cases: a) a dequeue deq finds an element of Q it accesses to store an index less than or equal to the index it uses and be unoccupied (empty transition), and b) deg finds Q's element occupied by an item that an enqueue other than its matching one has inserted (unsafe transition). A transition is a change of the value of an array cell. A dequeue operation deg performs a dequeue transition if it successfully executes the CAS2 in line 34, changing the value of item $Q[t \mod R]$ from (s,t,v) to $(s,t+R,\bot)$. In order to have that transition, t should match the index i of the cell, and the cell must be also occupied (line 32). deg executes an empty transition if it arrives before the enqueue that gets index t stores its item in the cell, and finds the cell unoccupied. Then, the CAS2 is called (line 41) to change the index of that cell to t+R. This prevents an eng that reads i in Tail to add its item in this array element. This is needed to ensure linearizability, as there will be no dequeuer to dequeue this item (a dequeuer has already exhausted index i). Finally, deg performs an unsafe transition, if it arrives while the cell is occupied with index t - kR, where k > 0. Then, deq executes the CAS2 of line 38 to change the safe bit to 0. This way it informs later enqueuers to be careful, as the items they want to store in this position may never be removed. An enqueuer has to check whether Head > i and if this is so, the dequeuer may have already passed from this position, so they try the insertion with the next available index.

Algorithm 1 Persistent IQ (PerIQ). Ignore code in blue to get the pseudocode for IQ.

```
1: function Enqueue(x: Item)
                                                                                       15:
                                                                                                           pwb(Q[h]); psync()
                                                                                       16:
                                                                                                           return EMPTY
 2:
          while true do
 3:
               t \leftarrow \text{Fetch&Increment}(\text{Tail})
 4:
               if Get&Set(Q[t], x) == \bot then
                                                                                       17: function Recovery
 5:
                   pwb(Q[t]); psync()
                                                                                                  count_{\perp} = 0
 6:
                   return OK
                                                                                       19:
                                                                                                  while count_{\perp} < n do
 7: function Dequeue
                                                                                       20:
                                                                                                       if Q[Tail] == \bot then count_\bot = count_\bot + 1
          while true do
                                                                                       21:
                                                                                                       else count_{\perp} = 0
 8:
                                                                                       22:
                                                                                                       \mathtt{Tail} \leftarrow \mathtt{Tail} + 1
9:
              h \leftarrow \text{Fetch}\&\text{Increment}(\text{Head})
                                                                                       23.
10:
               x \leftarrow \text{Get\&Set}(\mathcal{Q}[h], \top)
                                                                                                  \mathbf{Tail} \leftarrow \mathbf{Tail} - n + 1
                                                                                       24:
                                                                                                  \texttt{Head} \leftarrow \texttt{Tail}
11:
               if x \neq \bot then
                                                                                                  while \mathcal{Q}[\mathtt{Head}] 
eq \top and \mathtt{Head} \ge 0 do
                                                                                       25:
12:
                    pwb(Q[h]); psync()
13:
                                                                                       26:
                                                                                                      \mathtt{Head} \leftarrow \mathtt{Head} - 1
                    return x
               \textbf{if Tail} \leq h+1 \ \textbf{then}
                                                                                                  \texttt{Head} \leftarrow \texttt{Head} + 1
14:
```

Before attempting its insertion, a thread executing an ENQUEUE(crq, x), that reads t in Tail (line 4), checks that: a) the index i of cell $\mathcal{Q}[t \bmod R]$ is at most as big as the value t (line 14) (otherwise, the enqueue operation tries the next potentially available cell, as another operation with index higher than t has already processed this item), b) the safe bit s is equal to 1 or Head is at most t (line 14) (the second condition ensures that the dequeue with index t has not started its execution yet, so the signal through the safe bit does not concern it). An enqueue transition succeeds when the CAS2 operation in line 14 succeeds.

Linearizability of IQ and CRQ are discussed in [20]. CRQ implements a *tantrum* queue, i.e. a FIFO queue with relaxed semantics: any enqueue operation may return a special value CLOSED (which identifies that the array is full or that it faces a livelock when trying to insert a new element in it); as soon as an enqueue returns CLOSED on an instance of CRQ, all other enqueue operations on the same CRQ instance should also return CLOSED.

The LCRQ implementation. The main idea of LCRQ (see black lines of Algorithm 5) is to use a linked list of nodes, each representing an instance of CRQ. The linked list together with two pointers (First and Last) to its endpoints, implement a FIFO queue, which closely follows the lock-free FIFO queue implementation by Michael and Scott [19]. When an enqueue on the current instance of CRQ returns CLOSED, it creates a new CRQ instance containing the item to be inserted and appends it to the list. When a dequeue on the CRQ instance pointed by First, returns EMPTY, it dequeues this node by moving First to point to the next CRQ node in the list. LCRQ is a linearizable implementation of a FIFO queue [20].

4 Persistent FIFO Queue Algorithm

4.1 Persistent IQ

PERIQ (Algorithm 1) works like IQ and persists just the last write into \mathcal{Q} of each operation. This is optimal, but also it ensures low persistence cost due to low contention [1], as IQ ensures that each element of \mathcal{Q} is accessed by at most two threads. Note that persisting Head and Tail, instead, could also work, but it would be more expensive in terms of performance, since these variables are accessed by all threads and thus they are highly contended (see Section 5, Figure 6).

On the other hand, avoiding writing back Head and Tail, adds complexity, and thus also performance overhead, to the recovery function. To recover Tail, PERIQ searches the array for the first continuous streak of n unoccupied cells, where n is the total number of threads in the system. Note that when a crash happens, some of the active enqueuers may already have inserted their items into \mathcal{Q} (and their write-backs to NVM has taken effect) but others might not. However, all the unoccupied positions between two occupied are taken from enqueue operations that are active at the time of the crash. Since there are n processes running concurrently, it is

Algorithm 2 Period linearization procedure

```
Execution \alpha and set of epochs \mathcal{E} := \{E_1, E_2, \ldots\} in \alpha
1: LinQ auxiliary infinite array
2: head(LinQ) accessor to head index of LinQ
3: tail(LinQ) accessor to tail index of LinQ
4: for each epoch k = 1, 2, \dots do
5:
        for each event j = 1, 2, ... in epoch E_k do
6:
             if e_j = \langle t \leftarrow \text{Fetch\&Increment(Tail)} \rangle then
7:
                 Let enq(x) be the enqueue that executes e_i
8:
                if e_j is the last FAI of enq(x) and enq(x) is persisted
                   or \exists matching deque \in E_k for enq(x), which is persisted then
9:
                     LinO[t] \leftarrow x
10:
                     tail(\texttt{LinQ}) \leftarrow t + 1
11:
                     Linearize that enqueue operation at e_i
12:
             else if e_i is a Tail read by \langle deq: per \rangle such that
               Tail \leq Head at the time of the read then
13:
                 Linearize that dequeue operation at e_i
14:
             while head(LinQ) < tail(LinQ) do
15:
                 h \leftarrow \min\{i : \mathtt{LinQ}[i] \neq \bot\}
16:
                 Let deq() be the dequeue whose FAI returns h
17:
                 if deq() not active in e_1, \ldots, e_j of E_k then
18:
19:
                 if deq() is persisted or \exists a following persisted dequeue to deq() in E_k then
20:
                     x \leftarrow \mathtt{LinQ}[h]
21:
                     \mathtt{LinQ}[h] \leftarrow \bot
22:
                     head(\mathtt{LinQ}) \leftarrow h + 1
23:
                     Linearize that dequeue operation at e_i
```

easy to see that l < n. Thus, there are at most n - 1 unoccupied cells between two occupied. Because of this, when the recovery function in Period finds the first streak of n unoccupied cells in Q, it sets Tail to the first cell of that streak.

To find Head, PERIQ (Algorithm 1) starts from Tail and traverses towards the beginning of \mathcal{Q} until it first sees the value \top . Head is set to point to the element on the right of this \top in \mathcal{Q} (or to 0 if such an element does not exist). This way, there does not exist an element with the value \top between Head and Tail.

We now discuss why PerIQ ensures durable linearizability. We denote by enq_j the enqueue operation that reads j in Tail (line 3) in its last iteration of the while loop (line 2) and successfully inserts an item x_j in position $\mathcal{Q}[j]$. A dequeue operation $matches\ enq_j$ if it reads j in Head (line 9) and replaces x_j with \top in $\mathcal{Q}[j]$ (line 10). We denote by deq_j the matching dequeue operation of enq_j . Any dequeue that reads j'>j in Head (line 9) and replaces a value $\notin \{\top,\bot\}$ with \top in $\mathcal{Q}[j']$ (line 10) is called a following dequeue to deq_j . An operation $belongs\ to$ an epoch E_k , if it performs a FAI in E_k . A dequeue operation is successful if it replaces a value $x\notin \{\top,\bot\}$ with \top in \mathcal{Q} (line 10). We say that an enqueue operation is persisted if it has executed the Get&Set (line 4), the return value is \bot , and the write-back of the new value has taken effect. A dequeue operation is persisted, if it has executed the Get&Set (line 10), read a value $x\not\in \bot$, and the write-back of \top has taken effect. Persisted operations terminate if the system does not crash.

We linearize an enqueue enq that belongs to an epoch E_k , if either enq is persisted in E_k , or there exists a matching dequeue deq to enq which is persisted in E_k ; enq is linearized at the last FAI it executes. We linearize a dequeue deq of E_k , if either it is persisted in E_k , or there exist a matching enqueue to deq that has been included in the linearization and a following dequeue to deq of E_k is persisted. If a dequeue returns EMPTY, it is linearized when it reads Tail on line 14. The linearization points of successful dequeues are assigned in the same order as the linearization points of their matching enqueues, so that the FIFO property holds. Algorithm 2 assigns linearization points to PERIQ in a formal (algorithmic) way.

Roughly speaking, all enqueue and dequeue operations that have been persisted by the time of the crash are linearized. This is needed to ensure durable linearizability, as such operations may have also returned. We linearize all active non-persisted enqueue operations that have matching

Algorithm 3 PERCRQ, code for thread p_i . Ignore code in blue to get the pseudocode for CRQ. Instances of Q, Head, and Tail refer to crq.Q, crq.Head and crq.Tail.

```
1: function Enqueue(crq, x)
                                                                                  42:
                                                                                                              goto line 43
                                                                                                 (cb,t) \leftarrow \mathtt{Tail}
 2:
         closedFlag: integer, initially 0
                                                                                  43:
 3:
         while true do
                                                                                  44:
                                                                                                 if t \le h+1 then
 4:
              (cb, t) \leftarrow \text{Fetch} \& \text{Increment}(\text{Tail})
                                                                                  45:
                                                                                                     pwb(Head_i); psync()
                                                                                                     FixState(crq)
 5:
              if cb == 1 then // closed bit is set
                                                                                  46:
 6:
                  if closedFlag == 0 then
                                                                                  47:
                                                                                                     return EMPTY
 7:
                       pwb(Tail); psync()
                                                                                  48: function FixState(crq)
 8:
                       closedFlag \leftarrow 1
                                                                                            while True do
 9:
                  return CLOSED
                                                                                  50:
                                                                                                 h \leftarrow \text{Fetch&Add}(\text{crq.head}, 0)
10:
              e \leftarrow \mathcal{Q}[t \mod R] // get item
                                                                                  51:
                                                                                                 t \leftarrow \text{Fetch\&Add}(\text{crq.tail}, 0)
11:
              v \leftarrow e.val // get item's value
                                                                                                 if crq.tail \neq t then
                                                                                  52:
              (s,i) \leftarrow (e.s,e.idx) // get safe bit and index
12:
                                                                                  53:
                                                                                                     continue
13:
              if v == \bot then
                                                                                  54:
                                                                                                 if h \leq t then
14:
                   if i \le t and (s == 1 \text{ or Head} \le t) and
                                                                                  55:
                                                                                                     return
                      CAS2(\mathcal{Q}[t \bmod R], (s, i, \bot), (1, t, x)) then
                                                                                  56:
                                                                                                 if CAS(crq.tail, t, h) then
15:
                       pwb(Q[t \mod R]); psync()
                                                                                  57:
                                                                                                     return
16:
                       {f return} OK
17:
              h \leftarrow \texttt{Head} \ // \ read \ \textit{Head}
                                                                                  58: function Recovery
18:
              if t - h > R or starving then
                                                                                            R: size of circular array
19:
                   Test&Set(Tail.cb)
                                                                                            \mathtt{Head} \leftarrow \max_{i=1...n} \mathtt{Head}_i
                                                                                  60:
20:
                   pwb(Tail); psync()
                                                                                  61:
                                                                                            (cb,t) \leftarrow \texttt{Tail}
21:
                   closedFlag \leftarrow 1
                                                                                  62:
                                                                                            Tail \leftarrow (cb, 0)
22:
                   return CLOSED
                                                                                            for i \leftarrow 0; i < R; i++ do
                                                                                  63:
                                                                                  64:
                                                                                                 if Q[i].val \neq \bot and Tail < Q[i].idx + 1 then
23: function Dequeue(crq)
                                                                                  65:
                                                                                                     \mathtt{Tail} \leftarrow \mathcal{Q}[i].idx + 1
24:
          while true do
                                                                                                 else if Q[i].val == \bot and Q[i].idx \ge R then
                                                                                  66:
25:
              \text{Head}_i \leftarrow \text{Fetch}\& \text{Increment}(\text{Head})
                                                                                  67:
                                                                                                     if Tail < Q[i].idx - R + 1 then
26:
              h \leftarrow \mathtt{Head}_i
                                                                                                         \mathtt{Tail} \leftarrow \mathcal{Q}[i].idx - R + 1
                                                                                  68:
27:
              e \leftarrow \mathcal{Q}[h \mod R] // read item
                                                                                  69:
                                                                                            \textbf{if Head} > \texttt{Tail then Tail} \leftarrow \texttt{Head} \ / / \ \textit{Empty queue}
28:
              while true do
                                                                                  70:
                                                                                            \mathbf{else}// \mathit{Head} \leq \mathit{Tail}
29:
                   v \leftarrow e.v // read item's value
                                                                                  71:
                                                                                                 max \leftarrow \texttt{Head}
30:
                   (s,i) \leftarrow (e.s,e.idx)
                                                                                  72:
                                                                                                 for i \leftarrow \texttt{Head}; i \mod R \neq \texttt{Tail} \mod R; i + + \mathbf{do}
31:
                   if i > h then goto line 43
                                                                                  73:
                                                                                                     if Q[i \mod R].val == \bot and
32:
                   if v \neq \bot then
                                                                                                        Q[i \mod R].idx - R > max then
33:
                       if i == h then
                                                                                  74:
                                                                                                         max \leftarrow \mathcal{Q}[i \mod R].idx - R + 1
34:
                            if CAS2(Q[h \mod R], (s, h, v), (s, h + e)
                                                                                  75:
                                                                                                 Head \leftarrow max
                            R, \perp)) then // dequeue transition
                                                                                  76:
                                                                                                 min \leftarrow \texttt{Tail}
35.
                                 pwb(Head_i); psync()
                                                                                  77:
                                                                                                 for i \leftarrow \texttt{Head}; i \mod R \neq \texttt{Tail} \mod R; i + + do
36:
                                 {f return}\ v
                                                                                                     if \mathcal{Q}[i \mod R].val \neq \bot and \mathcal{Q}[i \mod R].idx <
                                                                                  78:
37:
                                                                                                     min \text{ and } \mathcal{Q}[i \mod R].idx \geq \text{Head then}
38:
                            if CAS2(Q[h \mod R], (s, i, v), (0, i, v))
                                                                                  79:
                                                                                                         min \leftarrow \mathcal{Q}[i \mod R].idx
                            then // unsafe transition
                                                                                  80.
                                                                                                 \textbf{if} \ min < \texttt{Tail then Head} \leftarrow min
39:
                                 goto line 43
                                                                                  81:
                                                                                            for i = \text{Head} - 1; i \mod R \neq \text{Tail} \mod R; i - \text{do}
40:
                   else
                                                                                                 Q[i \bmod R] \leftarrow (1, i + R, \bot)
                                                                                  82:
41:
                       if CAS2(Q[h \mod R], (s, i, \bot), (s, h +
                                                                                  83:
                                                                                            for i = 0; i < R; i \leftarrow i + 1 do \mathcal{Q}[i].s \leftarrow 1
                       (R, \perp)) then // empty transition
```

dequeue operations which are persisted. Since all persisted dequeue operations are linearized, linearizing also their matching enqueues (even if they are not persisted) is necessary for correctness. We linearize an active non-persisted dequeue deq only if there is a matching enqueue operation enq that has been included in the linearization and a following dequeue deq' to deq that is persisted in E_k (and thus it is linearized). This is necessary because in the absence of the linearization of deq, the linearization of deq' would violate the FIFO property of the queue (given that enq has been linearized). Note that if we do not assign a linearization point to an enqueue and its matching dequeue, the FIFO property of the rest operations is not violated. So, we do not linearize deq, if there is no following dequeue that is linearized in E_k .

4.2 Persistent CRQ

PERCRQ (Algorithm 3) builds upon CRQ, so we focus on how to support persistence on top of CRQ. As in PERIQ, our goal is to execute a single pwb instruction in each operation. An

enqueue operation, enq, either returns CLOSED (line 9 or 22), or it returns OK (line 16). As shown in Algorithm 3, we managed to insert a single pair of pwb-psync instructions in each of these cases. Apparently, the new value written by enq has to be written back to NVM before it completes, to ensure durable linearizability. So, the pair of pwb-psync in line 15 is necessary. In order to respect the semantics of a tantrum queue, if enq returns CLOSED, all other enqueues on this instance of CRQ that will be linearized after enq should also return CLOSED. Thus, PERCRQ has to ensure that the state of Tail is CLOSED after recovery. This means that we need to persist the CLOSED value in Tail, as soon as it is written there. This justifies the pwb-psync pair of line 20. However, a pair of pwb-psync is also needed in line 7, to avoid the following bad scenario: Assume that a thread performs the TAS of line 19 and becomes slow before executing the pwb instruction of line 20. Afterwards, another thread reads in Tail the value 1 for the closed bit and returns CLOSED in line 9 without persisting the closed bit. Then, if a crash occurs, at recovery time, Tail will not be closed anymore. So, it may happen that a subsequent enqueue operation returns OK, violating the semantics of a tantrum queue.

To reduce the persistence cost, we use a known technique [1,9], which uses a flag (*closedFlag*) to indicate whether executing the persistence instructions can be avoided.

Consider now a dequeue operation, deq. Assume first that deq has executed the CAS of line 34 (dequeue transition), successfully, and thus, at the absence of a crash, it will return in line 36. Our first effort was to follow the same approach as in PERIQ, and persist the triplet written by deq into Q. Scenario 1 explains why persisting just this triplet is not enough.

Scenario 1 Consider a circular array Q of size R = 5 and let its state consist of the following triplets: $\{(1, x_0, 0), (1, x_1, 1), (1, x_2, 2), (1, x_8, 8), (1, \bot, 4)\}$ (see Fig. 1a for a graphical illustration). Assume that the values of these triplets are stored in NVM. If a crash occurs, at recovery time, Algorithm 3 cannot distinguish between the following two cases: (a) the enqueue with index (enq_8) occurs after the enqueue with index (enq_3) and its matching dequeue (deq₃) have been completed. (b) enq₈ stores its item in Q[3] before enq₃ stores its own item there and no dequeue operations (at all) have been executed. In both cases we linearize enqueues enq₀, enq₁, enq₂ and enq₈ (as they are persisted operations). However, in the first case, we have to also linearize enq₃ and dequeues deq₀, deq₁, deq₂, and deq₃, to ensure the FIFO property. Thus, at recovery time Head should have a value at least 4. Note that in the second case, only enqueue operations are executed, hence at recovery time Head should be equal to 0. Since these two cases are indistinguishable to PERCRQ, RECOVERY cannot choose a correct value for Head.

From the above, we figured out that the value of Head should be written back to NVM. However, we made the following observation: as long as the value of Head is written back to NVM, writing the triplet of line 34 back is unnecessary. If deq reads h in Head, then by writing Head back, no dequeue after the crash gets index h or less, and deq is considered to be persisted.

Writing Head back to NVM only in a successful dequeue is not enough. To argue that the pair of pwb-psync of line 45 is needed, assume it is omitted from the code. Then, there is an execution which results in a state where before the crash the last linearized operation is a dequeue which returns EMPTY, whereas after the crash we can have a dequeue operation that returns some item without any enqueue operation to be linearized between these two dequeues. This violates the FIFO property. Note that after any pwb-psync instruction pair, an operation will return in the absence of a crash. This gives us the optimal one pwb-psync instruction pair for each operation.

We now describe the recovery function for PERCRQ. To find Tail, we traverse the entire array (line 63) and search for an index that is at least as large as the maximum index recorded in each occupied cell of \mathcal{Q} (lines 64-65). This is needed to ensure that all items that have been written back before the crash will be dequeued. We have to also consider unoccupied elements of \mathcal{Q} , because they can result from pairs of enqueues-dequeues which are linearized³. Hence Tail

³ As we explain later, this may occur in two cases. Either because the system, through a system cache invalidation, writes back the triplet, or because an obsolete enqueue operation executes a pwb instruction writing it back.

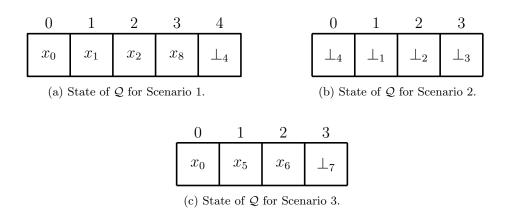


Fig. 1: Circular array states. On top of the array are the array indexes. Each cell has a value; the subscript corresponds to the index field value.

should get a bigger index. To achieve this, Tail gets the maximum index of unoccupied elements (minus R), which is greater than its current value (lines 66-68).

We next focus on Head, which, at recovery time, gets a value at least as large as the value of Head that is written back in NVM by the time of the crash. This is ensured by lines 71-80. To find the recovered value of Head, we need to examine the indexes in the unoccupied cells between current Head and Tail. We do so because RECOVERY cannot distinguish if these elements are the result of a CAS of line 34 or 41. In the former case, by the way linearization points are assigned, there will be a linearized deq, that we have to consider in order to ensure durable linearizability. Scenario 2 provides the details.

Scenario 2 Let R=4 be the size of the circular array \mathcal{Q} . Consider an enqueue, $enq_0(x_0)$, which executes its CAS of line 14 successfully and then becomes slow. Now, a dequeue, $deq_0()$, becomes active, executes its CAS of line 34 successfully removing x_0 , and then becomes slow. Next, $enq_0(x_0)$ finishes its execution and returns $\mathfrak{O}K$. Because of the pair of pwb-psync in line 15, $\mathcal{Q}[0]$ (which contains the triplet $(s,4,\perp)$) is written back to NVM. The state of \mathcal{Q} at this point is illustrated in Fig. 1b. Then, a system-wide failure occurs. At crash time, the value of Head is equal to 1, but it has not been written back.

Since $enq_0(x_0)$ has been completed by the time of the crash, durable linearizability requires that it is linearized. The question is whether we will linearize $deq_0()$. Since the triplet $(s,4,\perp)$ has been written back, no dequeue can return x_0 after recovery. Thus, if we do not linearize $deq_0()$, durable linearizability will be violated. If we linearize $deq_0()$, the value of Head must be set to 1 at recovery time. By considering only occupied cells of the array this will not be the case. Thus, RECOVERY cannot ignore triplets containing the value \perp .

In PERCRQ, RECOVERY traverses all elements from Head to Tail (line 72) to find the largest index (minus R), max, stored into an unoccupied cell, that is larger than the current value of Head. We check if the maximum of these values is larger than or equal to max, where max is initialized to the written back value of Head (line 71). If it is, we update max to store the maximum such value (line 74).

RECOVERY also examines the occupied elements between Head and Tail. We follow a similar approach (as for max) for now finding the minimum index among these elements (lines 76-80). Scenario 3 explains why doing this is necessary.

Scenario 3 Let R=4 be the size of the circular array Q. Assume that four enqueue operations, enq_0, \ldots, enq_3 are executed successfully returning OK. Next, deq_0 executes its FAI (line 25) and then becomes slow. There are three more dequeue operations deq_1, \ldots, deq_3 that execute successfully. These deques return items x_1, \ldots, x_3 , respectively, and write \bot_5, \ldots, \bot_7 to their respective

cells, $Q[1], \ldots, Q[3]$. Next, three more enqueue operations enq_4, \ldots, enq_6 begin their execution. Enqueue enq_4 executes its FAI (line 4) and then becomes slow. The other two, enq_5 and enq_6 insert successfully their items, x_5 and x_6 , and return OK. Now a crash occurs. Fig. 1c illustrates the state of Q at crash time.

After the execution of lines 61-68 of RECOVERY, Tail's recovered value is 7. Moreover, because of deq_3 , the value stored in NVM for Head is 4 at crash time. After executing lines 71-74, Head's value does not change. Thus, Head points to Q[0], which contains element x_0 whose index 0 is less than 4. Since enq_0 and deq_1, \ldots, deq_3 have terminated, they have to be linearized. To ensure the FIFO property, deq_0 should be linearized as well. Thus, the value of Head must be higher than 0 at recovery time. To address this problem, PERCRQ sets Head to the smallest index of an occupied cell between the current Head and Tail. Hence, after lines 69-80 are executed Head = 5 and Tail = 7.

RECOVERY also initiates all elements of Q outside the range Head...Tail with the appropriate value for serving subsequent enqueue operations (lines 81-83).

Local Persistence. Experiments show (Figure 2 of Section 5) that having each successful dequeue executing a pwb instruction on Head is quite costly. The reason for this is that Head is a heavily contended variable.

PERCRQ introduces the following technique to reduce the cost of persisting a variable var that is highly contended. Every thread p_i maintains a local copy, var_i , of var. Thus, there exists an array of n elements, one for each thread, where the thread stores its local copy of the variable. This array is maintained in NVM. Every time the thread performs an operation on var, it also updates its local copy with the value read. Then, p_i persists var_i rather than var. Since var_i is a single-reader, single-writer variable, persisting it is very cheap [1].

For instance, in PERCRQ, every thread p_i maintains a local copy, Head_i , of Head , and persists Head_i rather than Head . This happens every time Head is to be persisted by $\operatorname{PERCRQ}(\operatorname{lines} 35$ and 45). The recovery function begins by setting the initial value of Head to be the maximum value found in every element of the array of local copies of the Head values in NVM.

We believe that this technique, which we call *local persistence*, is of general interest, and can be applied to reduce the persistence cost of many other algorithms.

Durable Linearizability. We now discuss how to assign linearization points to ensure durable linearizability. We say that an enqueue (dequeue) operation has index i if it reads i into Tail (Head) at its last iteration of the while loop of line 3 (line 24). We use enq_i to denote the enqueue with index i that successfully inserts the triplet $(1, i, x_i)$ in cell $\mathcal{Q}[i \mod R]$. A dequeue operation matches enq_i , if it reads i in Head (line 25); let deq_i be this dequeue.

An enqueue operation is *persisted* in some epoch E_k , if it has executed successfully the CAS of line 14 and the write-back of the new value has taken effect by c_k . A persisted enqueue will terminate successfully if the system does not crash. Consider now a dequeue operation deq that has read the value i into Head the last time it read it. We say that deq is persisted in E_k , if either some value of Head $\geq i$ has been written back by c_k or a value $idx \geq i + R$ stored in some element of \mathcal{Q} (by a CAS of lines 34, 41) has been written back by c_k .

We assign linearization points to enqueue and dequeue operations of E_k according to the following rules:

Enqueue operations: Consider an enqueue operation, enq, for which the FAI of the last iteration of the while loop (line 3) before c_k reads i from Tail. We linearize enq in the following cases:

- (1) If eng has been persisted by c_k .
- (2) If there exists a dequeue operation, deq, that reads i into Head at its last iteration of the while loop, and deq has been persisted by c_k .

Algorithm 4 PercrQ linearization procedure

```
Execution \alpha and set of epochs \mathcal{E} := \{E_1, E_2, \ldots\} in \alpha
1: Lin0: auxiliary infinite array
2: head(LinQ): head index of LinQ
3: tail(LinQ): tail index of LinQ
4: for each epoch k = 1, 2, \dots do
        for each event j = 1, 2, ... in epoch E_k do
5:
6:
           if e_j is a TAS of line 19 by enq(x) and its change has been persisted by c_k then
7:
               Linearize enq(x) at e_i
            else if e_j is a FAI of line 4 by enq(x) that reads 1 in the closed bit of Tail and the closed bit is persisted by
8:
9:
                Linearize enq(x) at e_i
10:
            else if e_i is a FAI of enq(x) in E_k then
                if e_i is the last FAI of enq(x) and enq(x) is persisted
11:
                or there exists a deq such that:

 a) deq has executed successfully the CAS of line 34,

                b) deq reads i into Head at its last iteration of the while loop
                (line 24), and deg has persisted in E_k then
12:
                    LinQ[t] \leftarrow x
13:
                    tail(\texttt{LinQ}) \leftarrow t + 1
14:
                    Linearize enq(x) at e_i
15:
            else if e_i is a Tail read of line 43 by deq that gives an empty queue and deq has been persisted in E_k then
16:
                Linearize that dequeue operation at e_i
17:
            while head(LinQ) < tail(LinQ) do
18:
                h \leftarrow \min\{i : \mathtt{LinQ}[i] \neq \bot\}
19:
                Let deq be the dequeue whose FAI at its last iteration returns h
20:
                if deq not active in e_1, \ldots, e_j of E_k then
21:
22:
                if deq has executed successfully the CAS of line 34,
                deq reads h into Head at its last iteration of the while loop
                (line 24), and deq has persisted in E_k then
23:
                    x \leftarrow \mathtt{LinQ}[h]
24:
                    \mathtt{LinQ}[h] \leftarrow \bot
                    head(\texttt{LinQ}) \leftarrow h + 1
25:
26:
                    Linearize that dequeue operation at e_i
```

- (3) If enq has read 1 in the closed bit of Tail and this value has been written back by c_k .
- (4) If enq has executed successfully the TAS of line 19 and the new value of Tail.cb has been written back by c_k .

In the first three cases, enq is linearized at the point that it executed its last FAI operation. In the fourth case, enq is linearized at the time it executes the TAS of line 19.

Dequeue operations: Consider a dequeue operation, deq, for which the FAI of the last iteration of the while loop (line 24) before c_k reads i in Head. We linearize deq if it has been persisted by c_k and one of the following two conditions hold:

- (1) The matching enqueue operation to deq has successfully executed the CAS of line 14.
- (2) deq has read a value $t \le i + 1$ into Tail (line 43).

In the first case, deq is assigned a linearization point either exactly after the linearization point of the enqueue operation enq that read i in Tail, if deq is active at that point, or at the first point in which it is active and all dequeues that have smaller indices than deq have been linearized. In the second case, deq is assigned a linearization point at the read of Tail in line 43.

Algorithm 4 assigns linearization points to PERCRQ in a formal (algorithmic) way. We continue to argue that PERCRQ is durably linearizable. We start with the following lemma.

Lemma 1. Assume that a dequeue deq reads a value i into **Head** and assume that deq writes back **Head** to NVM by a failure c_k . Then, at recovery time, the following hold: (a) **Head** will have a value greater than i, and (b) **Tail** will have a value greater than i.

Proof. Since deq is persisted, either a value of Head greater than i has been written back by c_k , or an index with value at least i + R has been written into Q and into NVM by c_k .

In case (a), Head has a value greater than i at the beginning of the execution of the recovery code. By inspection of the code, Head is not assigned a value smaller than this initial value. In

the second case, let m be the index, which is greater than or equal to i+R. That index has been written by a CAS of line 34 or 41 into \mathcal{Q} , and it has been written back by c_k . We argue that a greater value than m-R will be written into Head during the execution of lines 71-75. By inspection of the recovery code, Tail gets a value greater than the maximum index in elements of \mathcal{Q} at recovery time. Thus, Tail has a value greater than m-R, because of lines 66-68. Due to lines 71-75, Head will be initialized to a value greater than m-R. After recovery, Head has a value greater than i. This proves case (a).

In case (b), because deq is persisted, either some value of $\operatorname{Head} > i$ has been written back by c_k or a value $idx \geq i$ has been written in some element of $\mathcal Q$ and in NVM by c_k . Assume first that a value of $\operatorname{Head} > i$ has been written back by c_k . It is apparent from lines 69-80, that $\operatorname{Tail} \geq \operatorname{Head}$, at recovery time. Thus, Tail has a value at least i at recovery time. The other case is also simple. By inspection of Algorithm 3, if at some point in time, an element of $\mathcal Q$ stores an index idx, then it will store an index at least as large as idx at all later times. At recovery time, Tail gets the maximum among all indices written in $\mathcal Q$, and by assumption, a value greater than or equal to i has been written in some element of $\mathcal Q$ and persisted by c_k .

We consider different cases regarding the execution of the algorithm at crash time.

A. Enqueue Operations

We first study enqueues that return closed and then successful enqueues.

- I. Closed enqueue: Consider an enqueue enq(x) that executes the TAS of line 19 setting the value of Tail.cb to 1. If the closed bit is written back by c_k , then after the crash any new enqueue operation on this instance of crq will return CLOSED, as needed by the semantics of a tantrum queue. Suppose the closed bit is not written back by c_k . By inspection of the code (lines 7 and 20), this implies that neither enq(x), nor any other enqueue that has read the closed bit to be 1 (at its FAI in Tail of line 4) have returned. Specifically, if one such enqueue operation had returned, then because of the pwb-psync pairs of lines 7 and 20, the closed bit would have been written back. According to Algorithm 4 and the linearization rules described above, these enqueue operations are not linearized. Thus, at recovery time, the closed bit equals 0 and no enqueue operation that returns CLOSED has been linearized in this epoch.
- II. Successful enqueue: We now focus on a successful enqueue $enq_i(x_i)$ with index i and item x_i . We proceed by case analysis. In each case, we argue about the following, at recovery time:
- If enq_i and its matching deq are linearized, then Head and Tail get a value greater than i.
- If only enq_i is linearized, then $\texttt{Head} \leq i < \texttt{Tail}$, and x_i exists in Q, at recovery time.
- If deq that read i in Head is linearized, enq_i is also linearized.
- If neither enq_i , nor its matching deq are linearized, then x_i does not exist in \mathcal{Q} after c_k .
- (i) Assume first that the triplet (s, x_i, i) stored into $\mathcal{Q}[i \mod R]$ by $enq_i(x_i)$ is written back by c_k . Then, according to Algorithm 4, $enq_i(x_i)$ is linearized at its last FAI.

We argue that Tail will have a value greater than i at recovery time. By inspection of the recovery code (lines 61-69), Tail gets a value greater than the maximum index seen in every occupied element of \mathcal{Q} . By inspection of Algorithm 3, if an element of \mathcal{Q} has an index idx, then at all later times it will get an index at least that large. Since i has been written back by c_k , Tail will get a value greater than i. To argue about Head, we consider the following cases.

(a) If no matching deq for enq_i is linearized in E_k , then we argue that x_i resides between Head and Tail at recovery time. Thus, x_i can be dequeued on a subsequent epoch. This is true if Head $\leq i <$ Tail. If there is no matching deq, then no dequeue operation has read an index greater than or equal to i, so no such dequeue has been linearized. Assume now that there exists a matching deq to enq_i . Since enq_i has been persisted by c_k and deq is not linearized, by the way we assign linearization points, deq is not persisted. Thus, no value of Head greater than or equal to i, nor an idx (in some element of Q) greater than or equal to i, have been written back by c_k . Thus, max is initialized to a value less than i (line 71). After the execution of lines 72-75, Head continues to have a value smaller than i. Then, lines 76-80 of recovery are executed. Since

 ${\tt Head} < i < {\tt Tail}$, it follows that the minimum value will be i or smaller. Thus, the value of ${\tt Head}$ after recovery is less than or equal to i.

- (b) If enq_i 's matching deq is linearized in E_k , we argue that at recovery, Head will get a value greater than i. By the way we assign linearization points, deq is persisted, and by Lemma 1 it follows that at recovery time, Head gets a value greater than i.
- (ii) Assume next that the triplet written in $Q[i \mod R]$ is not written back by c_k . We consider the following cases.
- (a) If enq_i is linearized in E_k , then there exists a deq which reads i in Head and has been persisted by c_k . By the way linearization points are assigned, deq is linearized. By Lemma 1, Head and Tail are assigned, at recovery time, a value greater than i.
- (b) If enq_i is not linearized in E_k , then by the way linearization points are assigned, enq_i cannot be persisted. Moreover, no deq that reads i in Head by c_k is persisted. Since enq_i is not persisted, x_i does not exists in \mathcal{Q} after c_k . Since no deq reads i into Head, there is no matching deq to enq_i and thus, no such deq is linearized. Otherwise, deq exists but has not been persisted. By the way we assign linearization points, deq is not linearized.

B. Dequeue operations

We now focus on a dequeue operation, deq_i with index i. Recall that deq_i will succeed to dequeue an item from Q only if the index associated with this item is equal to i. We proceed by case analysis. In each case, we argue about the following, in whatever regards the recovery time:

- If deq_i is linearized and would return $x_i \neq \texttt{EMPTY}$ (if no crash occurs), then its matching enqueue operation, $enq_i(x_i)$, is also linearized. Moreover, the recovered values of Head and Tail are greater than i.
- If deq_i is linearized and would return EMPTY (if no crash occurs), then the recovered value of Head is greater than i. Moreover, if an enqueue reads i in Tail, it does not store its item in Q[i]. It repeats the while loop of line 3 and stores its item in Q[i'], where i' > i.
- If deq_i is not linearized, whereas enq_i is linearized, then no dequeue operation with index i' > i is linearized, and the recovered value of Head is smaller than i whereas the recovered value of Tail is greater than i.
- If neither deq_i nor enq_i are linearized, then x_i does not exist in \mathcal{Q} after c_k .
- A. Dequeue that (would) return EMPTY: Assume that deq_i evaluates the condition of the if statement of line 44 to true. We consider two cases.
- (i) deq_i is persisted. Then, by Lemma 1, we get that Head has a value greater than i at recovery time. Since deq_i is persisted, all dequeues whose index is smaller than i are also persisted (by definition). By the way linearization points are assigned, no operation that has index smaller than i will be linearized after the linearization point of deq_i ; moreover, all dequeues with indexes smaller than i have been linearized before deq_i (as was the case in crq). Since deq_i reads a value less than i in Tail and it is linearized at the point that it performed this read, it follows that all enqueue operations with indexes greater than i cannot have been linearized before deq_i (since they perform their FAI on Tail at some later point than deq_i 's read of Tail). Since crq is a correct algorithm, it follows that the queue is indeed EMPTY at the linearization point of deq_i .

Moreover, we argue that if the system crashes before any other enqueue operation is linearized between the time that deq_i reads Tail and the time that the crash occurs, then the value of Tail \leq Head at recovery time. By Lemma 1, Tail is at least i at recovery time. Assume, by the way of contradiction, that the recovered value of Tail is greater than i. Since there are no enqueue operations that are linearized between the time that deq_i reads Tail and the time that the crash occurs, by the way linearization points are assigned, it follows that there does not exist any persisted enqueue with index greater than i. since deq_i returns EMPTY, it has not executed a successful dequeue transition. These imply that there does not exist any occupied cell in Q with index greater than or equal to i. By inspection of the code (lines 66-68), it follows that if the recovered value of Tail is i' > i, it is because there exists an index equal to i' + R in an unoccupied cell. By inspection of the code (lines 72-74), PERCRQ will examine this cell in order

to find the recovered value of Head. It follows that Head will get a value equal to Tail in this case.

- (ii) deq_i is not persisted. Then, neither a value of $\text{Head} \geq i$ has been written back by c_k , nor a value $idx \geq i + R$ written in some element of \mathcal{Q} has been written back by c_k . Since deq_i is not persisted, by inspection of the code, it follows that deq_i does not cause any change to the state of \mathcal{Q} . By the way linearization points are assigned, deq_i is not linearized. Note also that no enqueue will be persisted with index i. (Thus, none of the required claims is violated.)
- **B. Dequeues that (would) return a value other than EMPTY.** Assume that deq_i performs a dequeue transition (by successfully execuiting the CAS of line 34) replacing the triplet (s, i, x_i) with the triplet $(s, i + R, \bot)$ in $\mathcal{Q}[i \mod R]$. We proceed by case analysis.
- (i) Assume first that deq_i is persisted by c_k . By the way we assign linearization points, both operations, deq_i and its matching enqueue enq_i are linearized (in E_k). By Lemma 1, Head and Tail have a value greater than i at recovery time.
- (ii) Assume next that deq_i is not persisted by c_k . By definition, neither a value of $\text{Head} \geq i$ has been written back by c_k , nor a value $idx \geq i + R$, stored in \mathcal{Q} , has been written back by c_k . By the way linearization points are assigned, it follows that neither deq, nor any dequeue operation with index i' > i, is linearized. We consider the following cases.
- (a) enq_i is linearized. Since deq_i is not persisted by c_k , by the way linearization points are assigned it follows that enq_i must be persisted by c_k . By inspection of the pseudocode, it follows that x_i can only be removed from Q by a dequeue transition. Moreover, such a transition can only be executed by deq_i . Since deq_i is not persisted, x_i appears in Q at recovery time.

We argue that the value of Tail after recovery is greater than i. By inspection of RECOVERY (lines 63-69), we have that the value of Tail is (at least) the maximum index (plus one) of the occupied cells of \mathcal{Q} . Since x_i appears in Q at recovery time, Tail will be assigned a value that is greater than i (lines 61-65).

We now argue that Head will have a value less than or equal to i at recovery time. Recall that there is no persisted value of Head greater than i, hence max is initialized to a value less than or equal to i (line 71). Moreover, there is no index value idx greater than or equal to i+R written in some (unoccupied) element of \mathcal{Q} (by a CAS of line 34 or 41) that has been written back by c_k . Thus, after the execution of lines 71-75, the value of Head still has a value less than or equal to i. We now examine lines 76-80, where Head gets the minimum index of the occupied array elements (in range). Since enq_i is persisted, Head is less than or equal to i and Tail is greater than i, it follows that the recovered value of Head is less than or equal to i.

(b) Assume that enq_i is not linearized (so, neither deq_i nor enq_i are linearized). By the way linearization points are assigned, enq_i is not persisted. It follows that x_i does not appear in \mathcal{Q} at recovery time.

C. Empty and Unsafe transitions.

We now focus on the cases where a dequeue deq performs an empty or an unsafe transition (after reading index h in Head), and does not evaluate the condition of the if statement of line 44 to true. Since deq reads t in Tail (line 43) such that t > h + 1, by inspection of the code, it follows that deq neither changes the value of Head, nor performs any persistence instruction. If no crash occurs, deq will execute another iteration of the while loop of line 24, getting the next available index. Thus, no dequeue with index h will be included in the linearization. By the way linearization points are assigned, this is so even if a crash occurs by the time that deq reads Head again. Note that no persisted enqueue will have index h.

Empty transition: By inspection of the code, the enqueue enq (if it exists) that has read h into Tail has not yet executed successfully its CAS of line 14, and deq_i has executed successfully its CAS of line 41. If the triplet $(s, h + R, \bot)$ stored into $Q[h \mod R]$, when deq executes the CAS of line 41, is not written back in NVM by c_k , no change on the state of the queue has occurred, thus none of the dequeue claims are violated.)

Assume that $(s, h+R, \perp)$ is persisted by c_k . This may cause the linearization of some dequeue operations with indexes less than h. By the way linearization points are assigned, there should be matching enqueues of all these dequeues which will be also linearized. By Lemma 1, both Head and Tail have values greater than the maximum index of any of these pairs at recovery time. It follows that none of the claims mentioned above (bullets for dequeues) is violated.

Unsafe transition: By inspection of the code, the node $\mathcal{Q}[h \bmod R]$ is occupied with an index value j < h, and deq reads h into Head and successfully executes the CAS of line 38. Then, according to Algorithm 3, we have an unsafe transition which sets the safe bit s to zero. Note that the change of the safe bit is to ensure that the enqueue operation that would read h in Tail would not enqueue its item in $Q[h \bmod R]$. The unsafe transition does not cause any change to the indexes of cells, and it does not cause the linearization of any operation. Moreover, at recovery time, all safe bits are set to 1 (line 83). It follows that none of the claims mentioned above (bullets for dequeues) is violated.

4.3 Persistent LCRQ

In this section, we describe the persistent version of LCRQ, called PerlcrQ. PerlcrQ implements a lock-free linked list of nodes, each of which represents an instance of PercrQ. Each PercrQ instance has its own Head and Tail shared variables that encapsulate the head and the tail of a durably linearizable tantrum queue of finite size, as discussed in Section 4.2. PerlcrQ eliminates the disadvantage that the PercrQ queue is of finite size and transforms it from a tantrum to a FIFO queue. Specifically, when the currently active instance of PercrQ becomes Closed, a new instance is appended in the linked list. Moreover, when the queue of a PercrQ instance becomes EMPTY, a dequeuer dequeues this instance from the linked list and searches for the item to dequeue in the next element of the linked list. Two pointers, First and Last point to the first and the last element of the linked list, which operates as a queue. These pointers are stored in the NVM.

The pseudocode of PerlCRQ (Algorithm 5 in Appendix) closely follows that of the lock-free queue implementation by Michael and Scott [19]. An Enqueue(x) operation starts by reading Last (line 20), to get a reference to an instance, crq, of PercrQ (of Algorithm 3). If it manages to read the last element of the list (i.e., the next pointer of the node crq pointed by Last is equal to Null), the enqueue operation calls Enqueue(crq, x) method (line 26) to insert x into the queue of crq. If this method returns 0K then Enqueue(x) is complete and returns also 0K. If Enqueue(crq, x) returns Closed (line 26), then Enqueue(x) creates a new node (i.e., a new instance of PercrQ), containing x (line 17), and tries to append that to the list by executing the CAS of line 28. If the CAS succeeds, it tries to also change Last to point to the new PercrQ node (line 30). If the CAS fails, another PercrQ node was inserted. Then, Enqueue(x) retries by executing one more loop of its while statement (line 19).

ENQUEUE(x) does not attempt to append its node if Last does not point to the last element of the list (line 22). It rather tries (line 24) to update Last to point to the last element, and starts one more loop (line 19). This scenario might happen if after appending a new node and before updating Last, a thread becomes slow (or fails). Then, Last is *falling behind* (i.e., it does not point to the last element of the list), and other threads will have to help by setting Last to point to the last element of the list, before they try to append their nodes.

A DEQUEUE() reads First to get a pointer to the instance, crq, of PERCRQ that is first in the linked list, and calls Dequeue(crq) (lines 8-10) in an effort to dequeue an element from that instance. If Dequeue(crq) returns some value, then Dequeue is complete and returns also that value (lines 11 and 12). If Dequeue(crq) returns EMPTY, then Dequeue checks if there is no next Percra node in the list (line 13), and if that is true, then it returns also EMPTY. If there is another Percra node it tries to move the First pointer (line 15) to that node and starts a new loop (line 7).

Algorithm 5 Persistent LCRQ (PERLCRQ)

```
1: struct Node {
                                                                                 18:
                                                                                           pwb(nd.next, nd.crq.Q[0], nd.crq.Tail); psync();
 2:
        Node *next:
                                                                                19:
                                                                                           while true do
 3:
        PERCRQ Object crq;
                                                                                20:
                                                                                               \ell \leftarrow \mathtt{Last}
 4: };
                                                                                 21:
                                                                                               \mathtt{crq} \leftarrow \ell {\rightarrow} \mathtt{crq}
                                                                                 22:
                                                                                               if \ell \rightarrow next \neq Null then
                                                                                 23:
                                                                                                    pwb(\ell \rightarrow next); psync();
 5: Node *First, *Last // both initially point to a Node
                                                                                 24:
                                                                                                    CAS(Last, \ell, \ell \rightarrow \text{next})
    with next being Null and crq in initial state
                                                                                 25:
                                                                                                    continue
                                                                                 26:
                                                                                               if Enqueue(crq, x) \neq CLOSED then
 6: function Dequeue
                                                                                 27:
                                                                                                   return OK
 7:
         while true do
                                                                                28:
                                                                                               if CAS(\ell \rightarrow next, Null, nd) then
 8:
             \mathtt{f} \leftarrow \mathtt{First}
                                                                                 29:
                                                                                                   pwb(\ell \rightarrow next); psync();
9:
             \mathtt{crq} \leftarrow \mathtt{f} {\rightarrow} \mathtt{crq}
                                                                                30:
                                                                                                    CAS(\texttt{Last}, \ell, \texttt{nd})
10:
              v \leftarrow \text{Dequeue}(\text{crq})
                                                                                31:
                                                                                                    return OK
11:
              if v \neq \texttt{EMPTY then}
12:
                  return v
                                                                                32: function Perlorq Recovery
13:
              if f \rightarrow next = Null then
                                                                                33:
                                                                                           while Last\rightarrownext \neq Null do
14:
                  return EMPTY
                                                                                34:
                                                                                               Recovery(Last\rightarrowcrq) // From Algorithm 3
15.
              CAS(First, f, f \rightarrow next)
                                                                                35:
                                                                                               \mathtt{Last} {\leftarrow} \ \mathtt{Last} {\rightarrow} \mathtt{next}
                                                                                36:
                                                                                           RECOVERY(Last -> crq) // From Algorithm 3
16: function Engueue(x)
         Create a new Node nd with next equal to Null,
         x stored in nd.crq.Q[0], nd.crq.Tail = 1, and
         {\tt nd.crq.Head} = 0
```

We now discuss the persistence instructions that we added in LCRQ to make it persistent. We were able to achieve persistence without adding any persistence instruction to the dequeue code. Thus, we focus on enqueue. The pwb-psync pair of line 18 is necessary just in case the enqueue returns on line 31. However, the persistence of nd.next should be performed before the CAS of line 28 for the following reason. Assume that it occurs after the CAS of line 28. Then, if the system evicts the cache line where the next field of the node on which the CAS has been executed resides (i.e., $\ell \to \text{next}$), and before the next field of the appended node, nd, is persisted, then at recovery time, this field may not be NULL, whereas nd is the last node of the recovered list. This jeopardizes the correctness of the algorithm (for instance the condition of the if statement of line 22 may succeed, although nd is the last node in the list). Note that nd.crq.Tail and nd.crq.Q[0] can be persisted after the execution of the CAS of line 28. However, since these are fields of a struct of type Node, we place them so that they all reside in the same cache line and can be persisted all together with a single pwb. Therefore, we persist them all together to save on the number of pwbs the algorithm performs.

We now explain why the pwb-psync pair of line 29 is necessary. Assume that this pair is omitted. Consider an enqueue that returns on line 31. If a crash occurs right after the completion of the enqueue, at recovery time, the node appended by the enqueue and its enqueued item will not be included in the state of the linked list. This violates durable linearizability (as the enqueue has been completed, and this it should be linearized).

We next explain why the pwb-psync pair of line 23 is necessary. Assume that these persistent instructions are omitted. Assume that an enqueue, enq_1 executes up until ine 28 and then becomes slow. Now assume that another enqueue, enq_2 starts its execution, evaluates the condition of the if statement of line 22 to true, executes lines 24-25, and starts a new loop which makes it return on line 27. If a crash occurs at this point, the node appended by enq_1 , and the items enqueued by both enqueue operations will not appear in the recovered state of the linked list. This violates durable linearizability (as enq_2 has been completed, and thus it should be linearized).

We now focus on the recovery function. Assume that a crash occurs and the system recovers by calling the recovery function once. Since First and Last are non-volatile variables, at recovery time, they may have any value they had obtained by the crash (as the system may have evicted the cache line they reside and written it back to NVM).

At recovery time, First and Last point either to the first node of the list (if the cache line in which they reside has never been evicted by the system and written back to NVM) or to nodes that has been appended in the linked list by the crash otherwise. In the second case, note that the appended nodes may have been dequeued, by the crash, but they are still connected to the linked list, i.e., if we start from the initial node in the list and follow next pointers we will traverse these nodes).

To recover Last, we start from the value stored for it in NVM (which can be its initial value) and we traverse the list following next pointers of its Nodes, until we reach the last node. Last will be set to point to this Node. On the way, we call RECOVERY on the crq object of each Node we traverse. First pointer never changes at recovery. This has a cost in the performance of dequeues that will be executed after the crash, as they will have to traverse all Nodes until they reach the first such Node whose crq instance contains items to be dequeued.

Durable Linearizability. PERLCRQ is durably linearizable. We next discuss how to assign linearization points to operations.

Dequeue operations: Consider a dequeue operation deq. Let crq be the last instance of Percrop on which deq calls Dequeue(crq). deq is linearized in the following cases: a) Dequeue(crq) is linearized in crq and its response is not EMPTY in the linearization of the corresponding execution of crq. b) Dequeue(crq) is linearized in crq, its response is EMPTY in the linearization of the corresponding execution of crq, and deq returns EMPTY.

Enqueue operations: Consider an enqueue operation enq. Let crq be the last instance of PERCRQ on which enq calls Enqueue(crq). We linearize an enqueue operation of PERLCRQ if the following three conditions hold

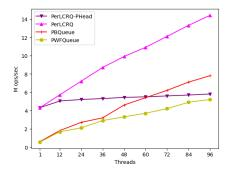
- 1. If Engueue(crq, x) returns EMPTY (line 26), we assign a linearization point at the point of the corresponding Engueue(crq, x) linearization point.
- 2. If the change to the next pointer crq.next (line 28) is written back to NVM and the new item that was enqueued is also written back by c_k . We assign a linearization point at the time the CAS operation has taken effect.

5 Performance Evaluation

For the evaluation, we used a 48-core machine (96 logical cores) consisting of 2 Intel(R) Xeon(R) Gold 5318Y processors with 24 cores each. Each core executes two threads concurrently. Our machine is equipped with a 128GB Intel Optane 200 Series Persistent Memory (DCPMM) and the system is configured in AppDirect mode. We use the 1.9.2 version of the *Persistent Memory Development Kit* [21], which provides the pwb and psync persistency instructions. The operating system is Ubuntu 20.04.6 LTS (kernel Linux 6.6.3-custom x86_64) and we use gcc v9.4.0. Threads were bound in all experiments following a scheduling policy which distributes the running threads evenly across the machine's NUMA nodes [6,7].

In the experiments, each run simulates 10^7 atomic operations in total; each thread simulates $10^7/n$ operations (where n is the number of threads). We follow a kind of standard approach [5,6,7,12,24,25], where each thread performs pairs of Enqueue and Dequeue starting from an empty queue; this kind of experiment avoids performing unsuccessful (and thus cheap) operations. Experiments where each thread executed random operations (50% of each type) did not illustrate significantly different performance trends.

We compare PerlCRQ with the state-of-the-art persistent queue implementations, namely PBQUEUE and PWFQUEUE [9]. The experimental analysis in [9] compares PBQUEUE and PWFQUEUE with the specialized persistent queue implementation in [12] (FHMP), and those recently published in [25], as well as the persistent queue implementations based on the following general techniques and transformations: a) CAPSULES-NORMAL [2], b) ROMULUS [3] c) ONE-FILE [22], d) CX-PUC [4] and CX-PTM [4], and e) REDOOPT [4]. Experiments in [9] showed



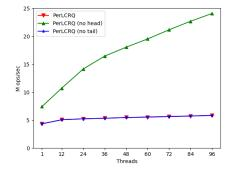


Fig. 2: Performance comparison of Perl-CRQ with PBQueue and PWFQueue.

Fig. 3: Cost of persisting Head and Tail in PERLCRQ.

that PBQUEUE is at least 2x faster than all these algorithms. For this reason, we compare the performance of PERLCRQ only with the performance of PBQUEUE and PWFQUEUE [9].

Results. Figure 2 shows the performance of PERLCRQ against PBQUEUE and PWFQUEUE. We measure throughput, i.e. number of operations executed per time unit (thus, larger is better), as the number of threads increases. We see that PERLCRQ (purple line) is 2x faster than PBQUEUE, which is the best competitor.

Figure 2 shows also the cost of persisting different instructions. Interestingly, although PerL-CRQ executes only one pwb per operation, persisting shared variable Head is too expensive. As we see, the version of PerlorQ that persists a shared version of Head (PerlorQ-PHead) instead of local copies of Head maintained by each thread, incurs high performance overhead. The throughput of PERLCRQ-PHead is much lower than that of PERLCRQ, as the number of threads increases, and eventually its performance gets surpassed by PBQUEUE and PWFQUEUE. Figure 3 provides additional evidence that the drop in performance observed in PerlCRQ-PHead, is due to how expensive persisting highly contended shared variables, such as Head is. We denote PERLCRQ in which all pwb instructions on Head have been removed, as PERLCRQ (no head) and the PERLCRQ in which all pwb instructions on Tail have been removed, PERL-CRQ (no tail). From Figure 3, we see that the persistence cost of persisting Tail is negligible. This shows that PERLCRQ persists Tail rarely (only when it closes the current instance of CRQ). Additionally, it provides evidence that the optimization of using the closedFlag to avoid persisting Tail more than once in the case a CRQ instance needs to close, works well. By comparing the throughput of PerlCRQ (from Figure 2) with that of PerlCRQ (no head) in Figure 3, we see the cost of persisting Head even when the algorithm uses a local copy of Head for each thread.

Evaluation of the recovery cost. We have developed a custom failure framework to evaluate the recovery cost of algorithms. The framework provides a shared variable called "recovery_steps". All threads "monitor" this variable and each operation periodically (or randomly) lowers the value by 1 step. When it reaches 0, any thread running will cease, effectively simulating a crash of all threads. Afterwards, the recovery function is launched by some thread; this simulates the system running the recovery function.

The above procedure - a standard run where recovery steps are being decreased, a random crash that occurs when these steps become 0, and the recovery function run - is called a *cycle*. Each evaluation test has 10 cycles and we measure only the third part of each cycle, which corresponds to the recovery cost. The average of the 10 cycles is the result shown on the graphs in Figures 4 and 5.

PERIQ can be designed to illustrate a tradeoff between the persistence cost at normal execution time (where no failures occur) and the recovery cost. The idea is that each thread, periodically, persists Head and Tail, in addition to the values it writes in Q. This may hap-

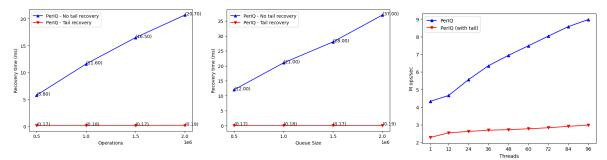


Fig. 4: of Fig. 5: Recovery time Recovery time of $_{
m size}$ Fig. 6: Throughput of PerIQ PERIQ as the number of Periq the queue as and PERIQ (no Tail). operations increases. increases.

Algorithm 6 Variant of ENQUEUE of PERIQ, used to illustrate the tradeoff between the persistence and the recovery cost.

nOps.: counter of thread p_i , initially. It counts the the number of enqueue operations p_i has performed.

```
\begin{array}{l} \textbf{function } \text{Enqueue}(x: \text{Item}) \\ \textbf{while } \text{true } \textbf{do} \\ t \leftarrow \text{Fetch\&Increment}(\text{Tail}) \\ \textbf{if } \text{nOps}_i == \textit{Threshold } \textbf{then} \\ \textbf{pwb}(\text{Tail}) \\ \textbf{psync}() \\ \textbf{nOps}_i = 0 \\ /* \textit{If } \textit{Threshold} = \infty, \textit{ then persisting } \textit{Tail } \textit{is } \textit{disabled} \\ \textbf{if } \text{Get&Set}(\mathcal{Q}[t], x) == \bot \textbf{then} \\ \textbf{pwb}(\mathcal{Q}[t]) \\ \textbf{psync}() \\ \textbf{nOps} \leftarrow \textbf{nOps} + 1 \\ \textbf{return } \textbf{OK} \\ \end{array}
```

pen e.g. every time the thread has completed the execution of a specific number of operations. Algorithm 6 presents the enhanced pseudocode of PerIQ to accommodate this variant.

Figure 4 compares the time needed to recover the queue after a crash that takes place when a predetermined number of operations have been executed. Figure 5 compares the time (lower is better) needed to recover the queue based on its size. Figure 6 shows the throughput (lower is worse) of the Period compared to the variation of persisting the tail index on each operation. We can see that there is a clear tradeoff between the throughput of the persistence of the tail index and how quick the algorithm's recovery function is. As shown in Figures 4 to 6, if we do not persist Tail, the recovery function is slower as the queue gets larger, but the throughput of the Period is high. On the other hand, if we persist Tail, the recovery function is very fast, while the throughput of Period is lower.

References

- 1. Attiya, H., Ben-Baruch, O., Fatourou, P., Hendler, D., Kosmas, E.: Detectable recovery of lock-free data structures. In: Lee, J., Agrawal, K., Spear, M.F. (eds.) PPoPP '22: 27th ACM SIGPLAN Symposium on Principles and Practice of Parallel Programming, Seoul, Republic of Korea, April 2 6, 2022. pp. 262-277. ACM (2022). https://doi.org/10.1145/3503221.3508444, https://doi.org/10.1145/3503221.3508444
- Ben-David, N., Blelloch, G.E., Friedman, M., Wei, Y.: Delay-free concurrency on faulty persistent memory. In: The 31st ACM Symposium on Parallelism in Algorithms and Architectures. pp. 253–264. SPAA '19, Association for Computing Machinery, New York, NY, USA (2019). https://doi.org/10.1145/3323165.3323187, https://doi.org/10.1145/3323165.3323187
- 3. Correia, A., Felber, P., Ramalhete, P.: Romulus: Efficient algorithms for persistent transactional memory. In: Proceedings of the 30th on Symposium on Parallelism in Algorithms and Architectures. pp. 271–282.

- SPAA '18, Association for Computing Machinery, New York, NY, USA (2018), https://doi.org/10.1145/3210377.3210392
- 4. Correia, A., Felber, P., Ramalhete, P.: Persistent memory and the rise of universal constructions. In: Proceedings of the Fifteenth European Conference on Computer Systems. EuroSys '20, Association for Computing Machinery, New York, NY, USA (2020), https://doi.org/10.1145/3342195.3387515
- Fatourou, P., Kallimanis, N.D.: A highly-efficient wait-free universal construction. In: Proceedings of the Twenty-Third Annual ACM Symposium on Parallelism in Algorithms and Architectures. pp. 325–334. SPAA '11, Association for Computing Machinery, New York, NY, USA (2011), https://doi.org/10.1145/1989493. 1989549
- Fatourou, P., Kallimanis, N.D.: Revisiting the combining synchronization technique. In: Proceedings of the 17th ACM SIGPLAN Symposium on Principles and Practice of Parallel Programming. pp. 257–626. PPoPP '12, Association for Computing Machinery, New York, NY, USA (2012), https://doi.org/10.1145/2145816. 2145849
- 7. Fatourou, P., Kallimanis, N.D.: Highly-efficient wait-free synchronization. Theory of Computing Systems 55(3), 475–520 (2014)
- Fatourou, P., Kallimanis, N.D.: Lock oscillation: Boosting the performance of concurrent data structures. In: Aspnes, J., Bessani, A., Felber, P., Leitão, J. (eds.) 21st International Conference on Principles of Distributed Systems, OPODIS 2017, Lisbon, Portugal, December 18-20, 2017. LIPIcs, vol. 95, pp. 8:1-8:17.
 Schloss Dagstuhl - Leibniz-Zentrum für Informatik (2017). https://doi.org/10.4230/LIPIcs.0P0DIS.2017.
 https://doi.org/10.4230/LIPIcs.0P0DIS.2017.8
- Fatourou, P., Kallimanis, N.D., Kosmas, E.: The performance power of software combining in persistence. In: Proceedings of the 27th ACM SIGPLAN Symposium on Principles and Practice of Parallel Programming. p. 337–352. PPoPP '22, Association for Computing Machinery, New York, NY, USA (2022). https://doi.org/ 10.1145/3503221.3508426, https://doi.org/10.1145/3503221.3508426
- Fatourou, P., Kallimanis, N.D., Ropars, T.: An efficient wait-free resizable hash table. In: Proceedings of the 30th on Symposium on Parallelism in Algorithms and Architectures. pp. 111–120. SPAA '18, Association for Computing Machinery, New York, NY, USA (2018). https://doi.org/10.1145/3210377.3210408, https://doi.org/10.1145/3210377.3210408
- 11. Friedman, M., Herlihy, M., Marathe, V., Petrank, E.: A persistent lock-free queue for non-volatile memory. SIGPLAN Not. 53(1), 28-40 (feb 2018). https://doi.org/10.1145/3200691.3178490, https://doi.org/10.1145/3200691.3178490
- 12. Friedman, M., Herlihy, M., Marathe, V., Petrank, E.: A persistent lock-free queue for non-volatile memory. ACM SIGPLAN Notices **53**(1), 28–40 (2018)
- Hendler, D., Incze, I., Shavit, N., Tzafrir, M.: Flat combining and the synchronization-parallelism tradeoff. In: Proceedings of the twenty-second annual ACM symposium on Parallelism in algorithms and architectures. pp. 355–364 (2010)
- Herlihy, M.P., Wing, J.M.: Linearizability: A correctness condition for concurrent objects. ACM Trans. Program. Lang. Syst. 12(3), 463-492 (jul 1990). https://doi.org/10.1145/78969.78972, https://doi.org/10.1145/78969.78972
- 15. Izraelevitz, J., Mendes, H., Scott, M.L.: Linearizability of persistent memory objects under a full-system-crash failure model. In: Distributed Computing 30th International Symposium, DISC 2016, Paris, France, September 27-29, 2016. Proceedings. pp. 313-327 (2016). https://doi.org/10.1007/978-3-662-53426-7_23, https://doi.org/10.1007/978-3-662-53426-7_23
- 16. Izraelevitz, J., Mendes, H., Scott, M.L.: Linearizability of persistent memory objects under a full-system-crash failure model. In: Proceedings of the 30th International Symposium of Distributed Computing. DISC '16, vol. LNCS 9888, pp. 313–327. Springer (2016)
- 17. Izraelevitz, J., Mendes, H., Scott, M.L.: Linearizability of persistent memory objects under a full-system-crash failure model. In: Distributed Computing: 30th International Symposium, DISC 2016, Paris, France, September 27-29, 2016. Proceedings 30. pp. 313–327. Springer (2016)
- 18. Klaftenegger, D., Sagonas, K., Winblad, K.: Queue delegation locking. IEEE Trans. Parallel Distributed Syst. **29**(3), 687–704 (2018). https://doi.org/10.1109/TPDS.2017.2767046, https://doi.org/10.1109/TPDS.2017.2767046
- 19. Michael, M.M., Scott, M.L.: Simple, fast, and practical non-blocking and blocking concurrent queue algorithms. In: Proceedings of the fifteenth annual ACM symposium on Principles of distributed computing. pp. 267–275 (1996)
- 20. Morrison, A., Afek, Y.: Fast concurrent queues for x86 processors. In: Proceedings of the 18th ACM SIGPLAN symposium on Principles and practice of parallel programming. pp. 103–112 (2013)
- 21. PMDK: The persistent memory development kit. https://github.com/pmem/pmdk/, https://github.com/pmem/pmdk/
- 22. Ramalhete, P., Correia, A., Felber, P., Cohen, N.: Onefile: A wait-free persistent transactional memory. In: 2019 49th Annual IEEE/IFIP International Conference on Dependable Systems and Networks (DSN). pp. 151–163. IEEE (2019)
- 23. Rusanovsky, M., Attiya, H., Ben-Baruch, O., Gerby, T., Hendler, D., Ramalhete, P.: Flat-combining-based persistent data structures for non-volatile memory. In: Stabilization, Safety, and Security of Distributed

- Systems: 23rd International Symposium, SSS 2021, Virtual Event, November 17–20, 2021, Proceedings. pp. 505–509. Springer-Verlag, Berlin, Heidelberg (2021)
- 24. Rusanovsky, M., Ben-Baruch, O., Hendler, D., Ramalhete, P.: A flat-combining-based persistent stack for non-volatile memory. CoRR abs/2012.12868 (2020 (version submitted at 23 December, 2020)), https://arxiv.org/abs/2012.12868
- 25. Sela, G., Petrank, E.: Durable queues: The second amendment. In: Proceedings of the 33rd ACM Symposium on Parallelism in Algorithms and Architectures. pp. 385–397. Association for Computing Machinery, New York, NY, USA (2021), https://doi.org/10.1145/3409964.3461791