Polygonal corona limit on multigrid dual tilings

Victor Lutfalla^{1,3,4} and Kévin Perrot^{1,2}

¹Université publique

²Aix-Marseille Univ., Univ. Toulon, CNRS, LIS, UMR 7020, Marseille, France
³Univ. de Caen, CNRS, GREYC, UMR 6072, Caen, France
⁴Aix-Marseille Univ., CNRS, I2M, UMR 7373, Marseille, France

Abstract

The growth pattern of an invasive cell-to-cell propagation (called the successive coronas) on the square grid is a tilted square. On the triangular and hexagonal grids, it is an hexagon. It is remarkable that, on the aperiodic structure of Penrose tilings, this cell-tocell diffusion process tends to a regular decagon (at the limit). On any multigrid dual tiling, it tends to a polygon which we call characteristic polygon. In this article we provide a complete and self-contained proof of this result. Exploiting this elegant duality allows to fully understand why such surprising phenomena, of seeing highly regular polygonal shapes emerge from aperiodic underlying structures, happen.

1 Introduction

A geometric edge-to-edge tiling is a covering of the two dimensional plane by polygonal tiles, such that there is no hole, no two tiles overlap, and adjacent tiles share a full edge. When all tiles are rhombuses (have four sides of equal lengths), we call it an edge-to-edge rhombus tiling. The most famous examples are certainly Penrose tilings [Pen74]. They received great attention, for their aesthetics and combinatorial properties in connexion with the growth of quasicrystals [BG17]. They have the property of being aperiodic (no translation vector leaves the tiling unchanged), and quasiperiodic (every finite subset of tiles appears infinitely often).

In [AI16], it has been proven that, at first sight surprisingly, regular decagons emerge as fundamental elements of the structure of Penrose tilings. From an initial finite set of selected tiles called patch, the edge-to-edge diffusion process (at each discrete step, tiles adjacent to the current selected patch are included in the selection) produces a regular decagon at the limit (after renormalization). This limit shape is called the corona limit. The authors of [AI16] studied the corona limits of Penrose tilings through the pattern of signal propagation in a simple growth cellular automata, using combinatorial tools related to local dynamical behaviors specific to Penrose tilings (Ammann bars). Regular corona limits obviously appear on simple periodic tilings such as triangular, square and hexagonal grids, and have also been characterized on other periodic tilings [ACIK19]. The corona limits of multigrid dual tilings are also discussed in [DHS22], where the authors state a similar result without a full formal proof.

In the 1980s, de Bruijn discovered a duality between a class of edge-to-edge rhombus tilings and regular multigrids [dB81, dB86]. That is, the former are obtained from a finite family of infinitely many evenly spaced parallel lines (along a finite set of directions called normal vectors; each group of parallel lines also has a reference position called offset) by a correspondence associating a tile to each intersection of two lines. The corresponding tile is, in terms of Euclidean distance, not far from the intersection (up to a uniform linear map). To lever the results of [AI16], we first consider corona limits on the multigrid, in order to take advantage of its embodiment of the tiling's regularities. During a second step, we transfer our characterization of corona limits on the multigrid, to the dual edge-to-edge rhombus tilings.

Limit shapes of growth processes on \mathbb{R}^d (and \mathbb{Z}^d) have been studied in [GG93], for threshold dynamics ($\theta > 0$) defined over a given finite neighborhood ($N \subset \mathbb{R}^d$): an element $x \in \mathbb{R}^d$ is added to the current selection $A \subset \mathbb{R}^d$ at the next step when the Lebesgues measure of its set of selected neighbors reaches the threshold ($|A \cap (x + N)| \ge \theta$). It has been proven that, except in degenerated cases, there is a unique limit shape which is a polygon. Growth processes on groups also received attention. In [EM23] the authors consider strongly connected groups Γ and the iterated Minkowski sum $\phi_A(W) = \{wa \mid w \in W, a \in A\}$. When A contains the neutral element and generates Γ , it has been proven that $\phi_A^n(\{v\})$ tends to Γ (as n tends to ∞). Moreover, the growth of iterated Minkowski sums $\phi_A^n(\{v\})$ provide fine informations related to the geometry of the group.

The edge-to-edge propagation of coronas on tilings can be described in terms of sandpiles [BTW87]. A sandpile configuration associates an integer to each tile, which is its number of sand grains. When a tile has as many grains as adjacent tiles, it gives one grain to each of its adjacent tiles. Considering the maximum stable configuration having, on each tile, one less grain than its number of adjacent tiles (3 in the case of rhombuses), a single grain addition at tile *t* triggers a chain reaction of topplings that corresponds to computing the successive coronas, starting from the initial patch {*t*}. In this regards, reference [FNP22] experiments the roundness of shapes obtained when adding the so called identity element of the sandpile group (on finite tilings). One may play with coronas using JS-Sandpiles, a sandpile simulator written in javascript (ready to play in your browser).

https://github.com/huacayacauh/JS-Sandpile/

Simply generate a tiling, set the maximum stable configuration, add one (or multiple) sand grains, then play. Figure 4 has been exported from this software.

We define multigrids and their dual tilings in Section 2, where we state our main result: the corona limit of any multigrid dual tiling is a polygon (defined as its characteristic polygon) having parallel opposite sides whose directions are given by the multigrid normal vectors. Section 3 splits the proof into three steps: studying first the corona along individual multigrid lines, second in the full multigrid, third transfer the result to the dual tiling. In Section 4 we conclude and present perspectives.

As mentionned above, the main result that we present here might not be considered as new because a similar one was stated in [DHS22] in the context of crystallography. However, the authors do not provide a full formal proof but rely heavily on crystallographic *folklore* results and informally reuse previous statements that were initially stated and proved for the periodic case [Zhu01, Zhu02]. Here we provide a complete, self-contained, and independent proof of this result.

2 Multigrids, dual tilings, and coronas

We identify \mathbb{R}^2 with \mathbb{C} , denote $\overline{\zeta}$ the complex conjugate of $\zeta \in \mathbb{C}$, and ζ^{\perp} its orthogonal. We denote the imaginary number i, it is usually easily distinguishable from context with the integer index *i*. Given $z, z' \in \mathbb{C}$, let $z \cdot z'$ denote their scalar product, *i.e.*, $z \cdot z' := \operatorname{Re}(z\overline{z'})$. We present multigrids and their dual tilings, which are rhombus tilings (Lemma 1). Then we introduce the corona limit of a patch, and state our main result (Theorem 1).

Definition 1 (Grid and multigrid). *We call* grid *of normal vector* $\zeta \in \mathbb{C}$ (such that $|\zeta| = 1$) and

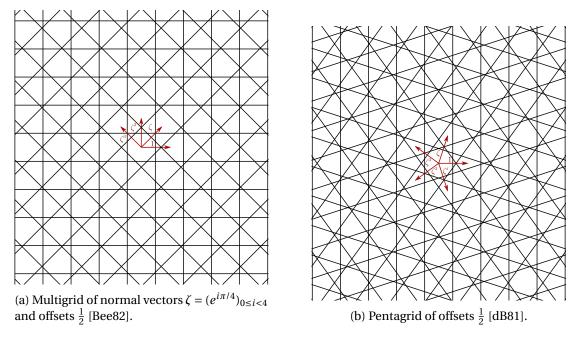


Figure 1: Examples of multigrids.

offset $\gamma \in \mathbb{R}$ the set of parallel lines

$$G(\zeta, \gamma) := \{ z \in \mathbb{C}, z \cdot \zeta - \gamma \in \mathbb{Z} \}.$$

We call multigrid a union of grids. Given an integer $d \in \mathbb{N}_+$, a d-tuple $\zeta = (\zeta_i)_{0 \le i < d}$ and a d-tuple $\gamma = (\gamma_i)_{0 \le i < d}$, the multigrid of normal vectors ζ and offsets γ is defined as

$$H(\zeta,\gamma) := \bigcup_{0 \le i < d} G(\zeta_i,\gamma_i).$$

A multigrid is called singular when there exists a point where at least 3 lines (of different grids) intersect, and regular otherwise.

When *d* is odd and $\zeta = (e^{2i\pi/d})_{0 \le i < d}$ we call $H(\zeta, \gamma)$ the *d*-fold multigrid of offsets γ . When d = 5 we call it the pentagrid of offsets γ [dB81]. See Figure 1.

Definition 2 (Dualization and multigrid dual tiling). *Given a multigrid* $H(\zeta, \gamma)$, we define the dualization function $F : \mathbb{C} \to \mathbb{C}$ as

$$F(z) := \sum_{0 \le i < d} \left[z \cdot \zeta_i - \gamma_i \right] \zeta_i.$$

The multigrid dual tiling $T(\zeta, \gamma)$ is defined by its set of vertices V and of edges E as

$$V := F(\mathbb{C}) \qquad E := \{\{z, z'\} \mid z, z' \in V \text{ and } \exists i, z' = z + \zeta_i\}.$$

Observe that $F(\mathbb{C})$ is a countable set because of the ceiling operation in the definition of *F*.

Lemma 1 (Regular multigrid dual tiling [dB81, dB86]). *The dual tiling of a regular multigrid is an edge-to-edge rhombus tiling*.

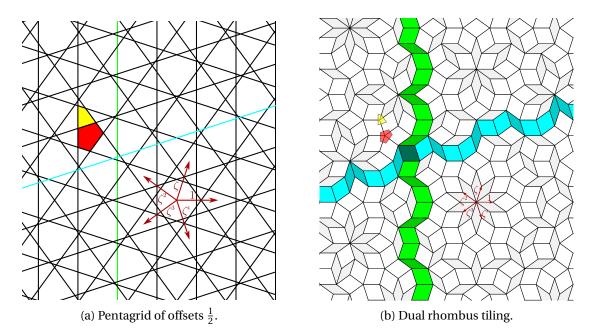


Figure 2: Example of a regular pentagrid and its dual tiling. Some elements of the multigrid and their dual in the tiling have been colored: in red and yellow two cells of the multigrid and the corresponding vertices in the tiling, and in blue and green two lines of the multigrid and the corresponding ribbons of tiles (each intersection of two grid lines corresponds to one tile).

In the following, we will mainly employ the multigrid setting to study the corona limit, and eventually go to the dual tiling at the end. Each intersection (crossing) of two multigrid lines corresponds to a tile. See Figure 2. Penrose rhombus tilings [Pen74, Pen79] are dual of regular multigrids (see Remark 2).

Definition 3 (Types of crossings and tiles). We call *i*-line or line of type *i* a line of the grid $G(\zeta_i, \gamma_i)$. We call crossing of type (i, j) the intersection point of a line of type *i* with a line of type *j*. We call tile of type (i, j) a tile that is the dual of a crossing of type (i, j).

Note that by definition a tile of type (i, j) has edges along ζ_i and ζ_j . Given a tiling *T*, denote $t \sim_T t'$ when tiles $t, t' \in T$ share an edge, *i.e.* they are adjacent in terms of the graph $H(\zeta, \gamma)$ (where each crossing is a vertex corresponding to a tile, and adjacencies are given by multigrid segments). When the tiling is clear from the context, we drop the subscript notation and simply denote \sim . A *patch P* is a finite connected subset of tiles. We denote $t \sim P$ when tile *t* is adjacent to a tile of patch *P* and $t \notin P$.

Given a patch *P*, we denote \widehat{P} the polygon associated to patch *P*, *i.e.* the contour of *P* as a collection of points linked by segments. For a point $x \in \mathbb{R}^2$, we denote $x \in P$ when *x* lies within a tile of *P*. Given a two dimensional polygon Δ , a scalar $\lambda \in \mathbb{R}^+$ and a point $x \in \mathbb{R}^2$, we denote $\frac{\Delta_x}{\lambda}$ the polygon obtained by homothety of center *x* and ratio λ . We drop *x* from the notation when *x* is the origin.

Definition 4 (Corona). *Given an edge-to-edge tiling* T *and a finite patch* P*, we call the* n*-th corona of* P *in* T *the patch of tiles that are at edge-distance at most* n *from* P*. Formally, we define the sequence* $(P_n)_{n \in \mathbb{N}}$ *with* $P_0 = P$ *and* $P_{n+1} = P_n \cup \{t \mid t \sim P_n\}$.

Examples of corona are depicted on Figure 3. The corona limit corresponds to the normalized limit of the iterated coronas.

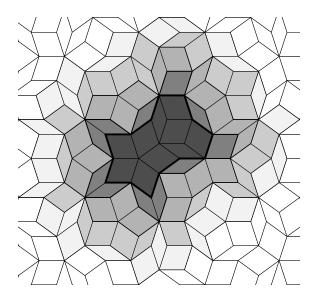



Figure 3: A patch of a Penrose tiling in dark grey and its 4 first coronas in greyscale.



(a) A single initial tile P_0 . (b) The 20th corona P_{20} . (c) The 40-th corona P_{40} .

Figure 4: Successive coronas from an initial single tile in a Penrose tiling. The 40-th corona P_{40} is already very close to a regular decagon which is the corona limit of Penrose tilings.

Definition 5 (Corona limit). Polygon Δ is the corona limit of patch P in tiling T when

$$\frac{\widehat{P_n}}{n} \underset{n \to \infty}{\longrightarrow} \Delta$$

where $(P_n)_{n \in \mathbb{N}}$ is the corona sequence of *P* and the convergence is for the Hausdorff metric. Polygon Δ is the uniform corona limit of *T* when for any patch $P \subset T$, Δ is the corona limit of *P*.

See Figure 4 for an illustration.

The uniformity condition (for any patch) can be restricted to single tiles, as demonstrated in the following lemma.

Lemma 2 (Corona limit of single tiles). Let Δ be a polygon and T a rhombus tiling. If for any single tile $t \in T$, Δ is the corona limit of patch {*t*}, then Δ is the uniform corona limit of T.

Proof. Let *T* be an edge-to-edge rhombus tiling, and Δ a polygon such that for any single tile *t* the corona limit of $\{t\}$ is Δ . Let *P* be a patch. Recall that a patch is a finite simply connected set of non overlapping tiles. Then $P = \bigcup_{i=0}^{m-1} \{t_i\}$ and for any n, $P_n = \bigcup_{i=0}^{m-1} \{t_i\}_n$. Since for any $i \in \{0, ..., m-1\}$ we have $\frac{\{t_i\}_n}{n} \to \Delta$ we also have $\frac{\widehat{P_n}}{n} \to \Delta$.

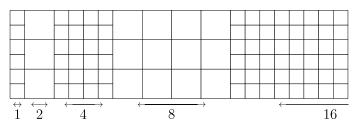


Figure 5: A simple tiling by 1×1 and 2×2 square tiles where the corona limit does not exist.

Remark 1. The definition of corona limit behaves nicely on sufficiently uniform rhombus tilings such as the multigrid dual tilings, but may not exist in general. For example, consider a tiling by 1×1 and 2×2 square tiles aranged in vertical strips of increasing width, see Figure 5. In such a tiling, the corona limit does not exist as the coronas spread with speed 1 in the strips of 1×1 squares and with speed 2 in the strips of 2×2 squares. So if both the 1-strips and the 2-strips have unbounded width there is no "average growth speed" and therefore no corona limit.

In the case of rhombus tilings dual of regular multigrids, corona limits always exist and the polygon can be computed from the normal vectors defining the multigrid. We call it the characteristic polygon of the multigrid/tiling, and state our main result (Theorem 1).

Definition 6 (Characteristic polygon χ). *Given a regular multigrid* $H(\zeta, \gamma)$ *and its dual tiling* $T(\zeta, \gamma)$. Let χ be the 2*d*-gone with vertices $\pm \chi_i \zeta_i^{\perp}$ for $0 \le i < d$ with

$$\chi_i := \left(\sum_{0 \le j < d} |\zeta_i^{\perp} \cdot \zeta_j|\right)^{-1}.$$

Let $\tilde{\chi}$ be the 2*d*-gone with vertices $\pm \chi_i$ for $0 \le i < d$ with

$$\widetilde{\chi_i} := \chi_i \sum_{0 \le j < d} (\zeta_i^{\perp} \cdot \zeta_j) \zeta_j = \frac{\sum_{0 \le j < d} (\zeta_i^{\perp} \cdot \zeta_j) \zeta_j}{\sum_{0 \le j < 0} |\zeta_i^{\perp} \cdot \zeta_j|}$$

We say that χ and $\tilde{\chi}$ are the characteristic polygons of $H(\zeta, \gamma)$ and $T(\zeta, \gamma)$, respectively.

The value $|\zeta_i^{\perp} \cdot \zeta_j|^{-1}$ is the distance along a *i*-line between two intersection points with a *j*-line in the multigrid, so $|\zeta_i^{\perp} \cdot \zeta_j|$ is the frequency of (i, j) points on a *i*-line. Hence χ_i is the inverse of the sum of the frequencies of intersection points along a *i*-line, *i.e.*, χ_i is the average distance between consecutive multigrid vertices along a *i*-line. This explains why the growth of the corona limit along a *i*-line is χ_i . In the definition of $\widetilde{\chi_i}$, we can recognize a formula similar to the dualization function *F* from Definition 2, up to the absence of floor $\lfloor \rfloor$ and offsets γ . Essentially, $\widetilde{\chi_i} \approx F(\chi_i)$.

Example 1 (Characteristic polygon for Penrose tilings). In the case of Penrose tilings the directions are the fifth roots of unit $\zeta_k = e^{\frac{2ik\pi}{5}}$ [dB81]. Therefore we have $\chi_0 = \chi_1 = \dots = \chi_4 = \left(2\sin\left(\frac{2\pi}{5} + 2\sin\left(\frac{4\pi}{5}\right)\right)^{-1} \approx 0.32$. This can be seen as the fact that in the pentagrid (5-fold multigrid), the average distance between consecutive intersection points along a line is the same in all directions, and is equal to $\chi_0 \approx 0.32$. From this we get that the vertices of χ are $\pm \chi_0 \zeta_k^{\perp}$ for $0 \le k < 5$, see Figure 6. In particular, the characteristic polygon is a regular decagon. We obtain that $\tilde{\chi_0} = \chi_0 \sum_{0 \le j < d} (\zeta_0^{\perp} \cdot \zeta_j) \zeta_j = \chi_0 i(2\sin^2(\frac{2\pi}{5}) + 2\sin^2(\frac{4\pi}{5})) = \frac{5\chi_0}{2} i \approx 0.81i$. Adapting this to all other directions, we get $\tilde{\chi_k} = \frac{5\chi_0}{2} \zeta_k^{\perp} \approx 0.81 \zeta_k^{\perp}$. Note that $\frac{5\chi_0}{2} \approx 0.81$ is the expected width of rhombuses along a chain of rhombuses in a Penrose tiling, meaning the average width of fat and thin rhombuses weighted by their respective densities.

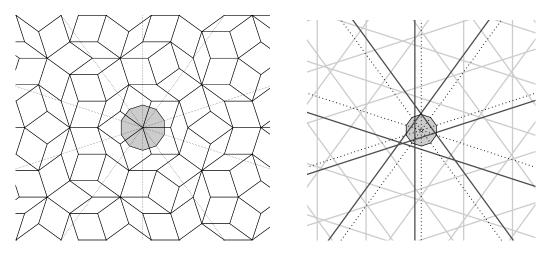


Figure 6: Characteristic polygons on Penrose tiling (left) and pentagrid (right). In dotted, the lines of orthogonal vector ζ_k passing through the origin.

Note that the characteristic 2d-gones of multigrids and their dual tilings have parallel opposite sides. We can now state our main result and some observations.

Theorem 1 (Corona limit). *The corona limit of any multigrid dual tiling is its characteristic polygon. In particular:*

- the corona limit only depends on the directions of the grid and not on its offsets,
- the corona limit of a n-fold multigrid dual tiling is a regular 2n-gone.

Remark 2 (Pentagrids and Penrose tilings). *Penrose rhombus tilings can be defined as the pentagrid dual tilings (or 5-fold dual tilings) where the sum of the offsets is 0 modulo 1 [dB81, Rob96]. The corona limit of Penrose tilings is known to be a regular decagon [AI16]. Our result proves that it is also the case for all pentagrid dual tilings even when the sum of the offsets is not 1. In particular, it also holds for the Antipenrose tilings where the sum of the offsets is 1/2.*

Remark 3 (In cut-and-project terms). *Multigrid dual tilings are cut-and-project tilings [dB86, GR86]. The result can be reformulated as the fact that the corona limit of a multigrid dual tiling depends only on its cut-and-project slope, and not on its cut-and-project intercept. For more insight on this result through the lens of cut-and-projection see [DHS22], in particular the characteristic polygon \tilde{\chi} is in this context the projection of the intersection of the cut-and-project slope of the tiling with the orthoplex (the polyhedron with vertices \pm e_i where (e_i)_{0 \le i < d} is the canonical basis of the higher dimensional space).*

3 Polygonal corona limit on multigrid dual tilings

For technical reasons we will first consider the corona limit on the multigrid itself in Subsections 3.1 (along individual lines of the multigrid) and 3.2 (on the full multigrid), before returning to the dual tiling in Subsection 3.3 (thanks to the fact that up to a linear map the multigrid intersection points are close, in terms of Euclidean distance, to their corresponding tile). Indeed, we take advantage of the regularities within the multigrid, before transferring the result to the tiling (which may have a non trivial aperiodic structure). The characteristic polygon χ (or $\tilde{\chi}$) embeds this reasoning: its main directions of propagation are along individual lines (or ribbons), and other multigrid intersection points (or other tiles) adhere to this movement (this is the main technical difficulty).

We consider here the multigrid as a graph: the vertices are the crossing points of the grid lines and two vertices are connected by an edge if they are two consecutive crossing points along a grid line. Let us redefine some of the concepts in this setting. We call *patch* a finite and connected set of multigrid vertices, and *n*-th *corona* of a patch the set of multigrid vertices that are at distance at most *n* from the patch. To differenciate them from tiling patches, we denote *C* a multigrid patch and $(C_n)_{n \in \mathbb{N}}$ the corona sequence starting at $C_0 = C$.

Remark 4. Note that, even if C_0 is simply connected, it is not always the case that C_i is simplyconnected for all *i*. Consider for example a crescent shaped C_0 . However, there always exists some *N* such that for any $i \ge N$, the patch C_i is simply-connected.

For the rest of this section we fix an integer *d*, a tuple of directions $\zeta = (\zeta_i)_{0 \le i < d}$ and a tuple of offsets $\gamma = (\gamma_i)_{0 \le i < d}$. That is, we fix a regular multigrid $H(\zeta, \gamma)$ and dual tiling $T(\zeta, \gamma)$.

3.1 Endpoints in the multigrid

We start the study of corona limits by considering their behavior along multigrid lines taken individually. For this purpose, we select one line in each direction given by normal vectors ζ .

Definition 7 (Dominant line). *In the multigrid* H, we choose one line of each type, called dominant line, and denote them $\mathbf{L} = (L_i)_{0 \le i < d}$.

The intuition is that we take for each direction the multigrid line closest to the origin, and we study the corona sequence of a patch *C* close to the origin, the typical case being a patch that intersects all the dominant lines. Remark that for any initial multigrid patch C_0 , there exist a *k* such that the *k*-th corona C_k intersects all dominant lines. This holds because each dominant line is at finite graph distance to C_0 . So without loss of generality, we assume in the rest of this section that C_0 intersects all dominant lines.

Definition 8 (Endpoints E_n and polygonal hull $\widehat{E_n}$.). *Given an initial patch C, define the end*points $E_n = (e_{n,i}^+, e_{n,i}^-)_{0 \le i < d}$, with $e_{n,i}^+$ and $e_{n,i}^-$ the intersection points at graph distance n from the initial patch C along the dominant line L_i in both directions. Define the polygonal hull $\widehat{E_n}$ as the polygon with vertices $\{e_{n,i}^+, e_{n,i}^-\}$.

Remark 5. For large enough n the $e_{n,i}$ are distinct and the polygonal hull $\widehat{E_n}$ is a 2d-gone.

Note that, since the multigrid has been chosen to be regular (no three lines intersect), the *n*-th vertex along a line from a starting point is always well defined. However, it might be hard to visualize as some intersection points might be arbitrarily close.

The following lemma is illustrated on Figure 8. It introduces a notation to consider the number of intersections between one line in direction ζ_i and the grid (collection of parallel lines) in direction ζ_i .

Lemma 3 (Intersection points along a grid line). Given a line ℓ of normal direction ζ_i , a point $z \in \ell$ and a positive real number α , denote $c_j(z, z + \alpha \zeta_i^{\perp})$ the number of crossings of type (i, j) along ℓ between z and $z + \alpha \zeta_i^{\perp}$. It is almost α times the absolute scalar product $|\zeta_i^{\perp} \cdot \zeta_j|$. More precisely, we have

$$\left|c_{j}(z, z + \alpha \zeta_{i}^{\perp}) - \alpha |\zeta_{i}^{\perp} \cdot \zeta_{j}|\right| \leq 2$$

and in particular

$$\frac{c_j(z,z+\alpha\zeta_i^{\perp})}{\alpha} \underset{\alpha \to +\infty}{\longrightarrow} |\zeta_i^{\perp} \cdot \zeta_j|.$$

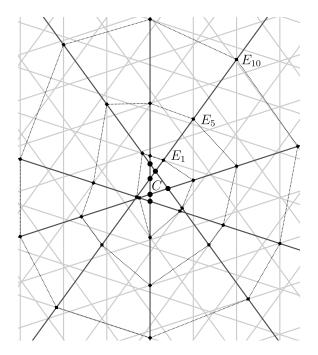


Figure 7: A pentagrid, a patch *C* in round dots, and a selection of dominant lines in darker grey. Endpoints E_1 , E_5 , E_{10} for a direction are depicted, with the corresponding polygonal hull in dotted lines.

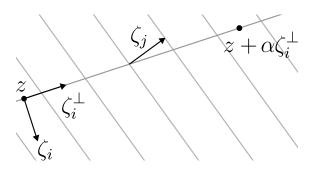


Figure 8: Crossings of type (i, j) along a *i*-line.

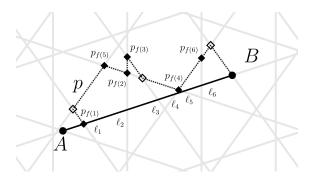


Figure 9: Two vertices *A* and *B* along a grid line. If the multigrid is regular then a shortest path between *A* and *B* is along the segment *AB*.

Proof. The general idea is that the distance along a *i*-line between two consecutive (i, j) crossings is precisely $(\zeta_i^{\perp} \cdot \zeta_j)^{-1}$. So along a *i*-line, on a segment of length α , there are about $\alpha |\zeta_i^{\perp} \cdot \zeta_j|$ crossings of type (i, j).

Formally, an intersection of type (i, j) is a complex z such that $(z \cdot \zeta_j + \gamma_j) \in \mathbb{Z}$. So by definition, $c_j(z, z + \alpha \zeta_i^{\perp})$ is precisely the number of complex numbers of the form $z + x\zeta_i^{\perp}$ with $x \in [0, \alpha]$ and such that $((z + x\zeta_i^{\perp}) \cdot \zeta_j + \gamma_j) \in \mathbb{Z}$.

So we can reformulate it as

$$c_j(z, z + \alpha \zeta_i^{\perp}) = \left| \left[z \cdot \zeta_j + \gamma_j \right] - \left[(z + \alpha \zeta_i^{\perp}) \cdot \zeta_j + \gamma_j \right] \right|.$$

From this we get the expected result with $|\lfloor x \rfloor - x| \le 1$.

The next corollaries are immediate consequences.

Corollary 1 (Intersection points with all grids along a grid line). *Given a line* ℓ *of normal direction* ζ_i , *a point* $z \in \ell$ *and a positive real number* α , *denote* $c(z, z + \alpha \zeta_i^{\perp})$ *the tuple of the number of crossings of type* (i, j) *along* ℓ *between* z *and* $z + \alpha \zeta_i^{\perp}$ *for all* $j \neq i$, i.e.,

$$c(z, z + \alpha \zeta_i^{\perp}) := \left(c_j(z, z + \alpha \zeta_i^{\perp}) \right)_{i \neq i}.$$

Then $c(z, z+\alpha\zeta_i^{\perp})$ is almost α times the tuple of (absolute) scalar products $|\zeta_i^{\perp} \cdot \zeta_j|$. More precisely, we have

$$\left\| c(z, z + \alpha \zeta_i^{\perp}) - \alpha \left(|\zeta_i^{\perp} \cdot \zeta_j| \right)_{j \neq i} \right\|_{\infty} \le 2$$

and in particular

$$\frac{c(z,z+\alpha\zeta_i^{\perp})}{\alpha}\underset{\alpha\to+\infty}{\longrightarrow} \left(|\zeta_i^{\perp}\cdot\zeta_j|\right)_{j\neq i}.$$

Recall that $\chi_i = \left(\sum_{0 \le j < d, j \ne i} |\zeta_i^{\perp} \cdot \zeta_j|\right)^{-1}$.

If we denote $n_c(\alpha)$ the sum of the $c_j(z, z + \alpha \zeta_i^{\perp})$ for $j \neq i$, we have $\frac{n_c(\alpha)}{\alpha} \xrightarrow[\alpha \to +\infty]{} \sum_{j \neq i} |\zeta_i^{\perp} \cdot \zeta_j| =$

 χ_i^{-1} . Note that since we inverse the role of α and n, we go from $n \approx \alpha \chi_i^{-1}$ to $\alpha \approx n \chi_i$. This is formalized in the next corollary.

Corollary 2. *n*-th intersection point with a grid line] Given a line ℓ of normal direction ζ_i and a point $z \in \ell$, denote $z_n = z + \alpha_n \zeta_i^{\perp}$ the *n*-th intersection point along ℓ in direction ζ_i^{\perp} . There exists a constant δ_0 (depending only on the multigrid order and directions) such that for any $n \in \mathbb{N}$,

$$|\alpha_n - n\chi_i| \leq \delta_0$$

and in particular

$$\frac{\alpha_n}{n} \underset{n \to +\infty}{\longrightarrow} \chi_i.$$

We can now characterize the limit shape of $\widehat{E_n}$ in terms of the characteristic polygon of the multigrid $H(\zeta, \gamma)$.

Proposition 1 (The limit shape of $\widehat{E_n}$ is χ). Let *C* be a finite initial patch. There exists $\delta_1 \in \mathbb{R}^+$ such that for any $n \in \mathbb{N}$,

$$(n-\delta_1)\chi \subseteq \widehat{E_n} \subseteq (n+\delta_1)\chi$$

and in particular, the limit shape of $\widehat{E_n}$ is the characteristic polygon χ .

By convention, we consider that when $(n - \delta_1) \le 0$ we have $(n - \delta_1)\chi = \emptyset$ so that we only need to consider the case $n > \delta_1$.

Proof. Let z_i^+ and z_i^- be the extremal points of *C* along its dominant grid line of normal ζ_i for $0 \le i < d$. Take $n \ge 0$, by Corollary 2 we have $|(e_{n,i}^+ - z_i^+) - n\chi_i| \le \delta_0$. Now take δ_1 as

$$\delta_1 := \frac{\delta_0 + \max_{z \in C} |z|}{\min_{0 \le i < d} |\chi_i|}.$$

We have $|e_{n,i}^+ - n\chi_i\zeta_i^\perp| \le \delta_0 + |z_i^+| \le \delta_i\chi_i$, and similarly $|e_{n,i}^- + n\chi_i\zeta_i^\perp| \le \delta_i\chi_i$. Overall we get $(n - \delta_1)\chi \subseteq \widehat{E_n} \subseteq (n + \delta_1)\chi$, and therefore $\widehat{E_n}/n$ converges in Hausdorff distance to χ .

3.2 Corona in the multigrid

We now aim at considering all multigrid lines. For this purpose, we start by considering the distance between pairs of crossings in the multigrid, *i.e.* the shortest path between the corresponding vertices when we see the multigrid as a graph. It can also be seen as the distance between tiles in the edge-to-edge rhombus tiling, and is directly correlated to the growth of the corona sequence.

Lemma 4 (Regular multigrid distance 1). Let A and B be two vertices along a grid line ℓ . The straight path from A to B along ℓ in the multigrid is a shortest path for the graph distance.

Proof. See Figure 9 for an illustration. Recall that *H* is a regular multigrid: no three lines intersect in a single point. Let ℓ be a grid line in *H* and let *A* and *B* be two vertices on ℓ . Let *p* be a graph path from *A* to *B*. We prove that *p* has at least as many intermediate vertices as the straight segment ℓ_{AB} . Let *k* be the number of intermediate vertices in ℓ_{AB} and *m* be the number of intermediate vertices on *p*. We write $p = (A, p_1, p_2, ..., p_m, B)$ where p_i is the *i*-th intermediate vertex along *p* starting from *A*.

Let $(\ell_i)_{0 \le i \le k}$ be the lines that intersect ℓ_{AB} strictly between *A* and *B* (*H* is regular, hence each vertex along ℓ_{AB} corresponds to exactly one crossing line). Since the ℓ_i are (straight) lines, each ℓ_i that crosses ℓ_{AB} also crosses *p*, and each crossing is a vertex. Consequently, for each *i*, $\ell_i \cap p$ contains at least one vertex. Let *f* be the function from [1, k] to [1, m] that to *i* associates the smallest *j* such that p_i belongs to ℓ_i , *i.e.*,

$$f(i) := \min\{j \in [1, m] \mid p_j \in \ell_i\}.$$

We prove that f is injective, thus $m \ge k$ and the length of path p is at least as long as ℓ_{AB} , which proves the lemma. For the sake of contradiction, assume we have $i \ne i'$ such that f(i) = f(i') = j. It follows that ℓ_i and $\ell_{i'}$ both intersect on vertex p_j of p. However, since H is regular, p_j is exactly the intersection of ℓ_i and $\ell_{i'}$. If j = 1, this means that the edge $p_A p_1$ is a segment of ℓ_i or $\ell_{i'}$, which is a contradiction since ℓ_i and $\ell_{i'}$ intersect ℓ strictly between A and B, and cannot have two intersection points with ℓ . If j > 1, we have that $p_{j-1}p_j$ is a segment of ℓ_i or $\ell_{i'}$, which implies that p_{j-1} is either in ℓ_i which contradicts f(i) = j, or in $\ell_{i'}$ which contradicts f(i') = j.

When two vertices do not belong to a common grid line, a shortest path can be found along two grid lines (following one, then the other, in order to reach the second vertex from the first vertex). The two grid lines are consecutive or adjacent, which we define below, before stating the lemma.

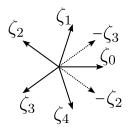


Figure 10: Adjacency of directions for the 5-fold multigrid : ζ_0 is adjacent to ζ_2 and ζ_3 .

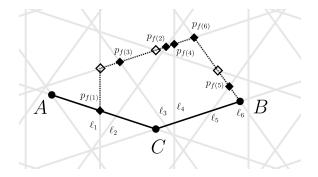


Figure 11: Three vertices *A*, *B* and *C*, such that *C* is at the intersection of the two adjacent multigrid directions. If the multigrid is regular then a shortest path between *A* and *B* is along the two segments *AC* then *CB*.

Definition 9 (Adjacent directions). Directions ζ_i and ζ_j are adjacent if there is no other multigrid direction ζ_k in the cone delimited by ζ_i and ζ_j . Formally, consider $(\epsilon_i \zeta_i)_{0 \le i < d}$ with $\epsilon_i = \pm 1$ such that $\arg(\epsilon_i \zeta_i) \in [0, \pi[$. Now order the $\epsilon_i \zeta_i$ by increasing argument in $[0, \pi[$. We say that ζ_i and ζ_j are adjacent directions if $\epsilon_i \zeta_i$ and $\epsilon_j \zeta_j$ are consecutive in this ordering, considering that the last and first ones are also consecutive.

Lemma 5 (Regular multigrid distance 2). Let ζ_i and ζ_j be adjacent multigrid directions, and let ℓ be a *i*-line and ℓ' be a *j*-line. Denote C the intersection point of ℓ and ℓ' . For any vertices A of ℓ and B of ℓ' such that $(C - A) \cdot (B - C) \ge 0$, the path from A to B in the multigrid that goes along ℓ until C then along ℓ' is a shortest path for the graph distance.

Proof. See Figure 11 for an illustration. Denote ℓ_{AC} and ℓ_{CB} the straight paths from *A* to *C* and from *C* to *B* respectively, and ℓ_{ACB} the union of ℓ_{AC} and ℓ_{CB} . Let $(\ell_i)_{0 < i \le k}$ be the lines that intersect ℓ_{AC} strictly between *A* and *C*, or ℓ_{CB} strictly between *C* and *B*. Note that since ℓ and ℓ' are adjacent directions, there is no line that crosses both ℓ between *A* and *C* and ℓ' between *C* and *B*.

Let $p = (A, p_1, ..., p_m, B)$ be any path from A to B, and denote k the number of intermediate vertices between in ℓ_{ACB} , excluding A, B and C. Applying twice the same reasoning as in the proof of Lemma 4 gives $m \ge k$. Indeed, each line that crosses ℓ_{AC} or ℓ_{CB} also crosses the segment AB, because ζ_i and ζ_j are adjacent directions, and therefore it also crosses the path p. However the length of ℓ_{ACB} is k + 1, as C is also a vertex of ℓ_{ACB} .

We define ℓ_{k+1} as follows. Vertex *B* is a crossing of ℓ' with some other line ℓ'' . As *p* ends at *B*, the last edge of *p* is either along ℓ or ℓ' . If the last segment of *p* is along line ℓ' , then set $\ell_{k+1} := \ell'$, otherwise set $\ell_{k+1} := \ell''$. With this extra convention we obtain an injective mapping *f* from $[\![1, k+1]\!]$ to $[\![1, m]\!]$.

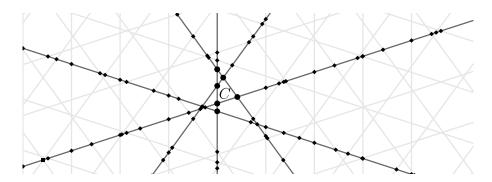


Figure 12: In round dots a patch *C*, with dominant lines shown in dark grey. The dominant line vertices H^L are depicted in diamonds.

With this understanding of the distance between pairs of crossings (vertices of the multgrid graph), we are able to approximate the corona limit of a patch. For this purpose we start again by first considering only the crossings on dominant lines, and then include other crossings by exploiting our previous result (Lemma 5) that distances can be approximated using two adjacent multigrid directions. Let us introduce the notions of dominant line vertices, two lines vertices, and their respective approximations of a given patch (their intersection with it).

Definition 10 (Dominant line vertices and approximant). *Given the dominant lines* $\mathbf{L} = (L_i)_{0 \le i < d}$, denote H^L the set of vertices that are on a dominant line. Given a patch D, we call dominant line approximant of D the set of vertices $D \cap H^L$, i.e., the vertices in D that are on a dominant line.

An example of vertex set H^L is presented on Figure 12.

Lemma 6 (Dominant line approximant of the coronas). *Let C be a finite initial patch. There exists* $\delta_2 \in \mathbb{R}^+$ *such that for any* $n \in \mathbb{N}$ *,*

$$(n-\delta_2)\chi \cap H^L \subseteq C_n \cap H^L \subseteq (n+\delta_2)\chi \cap H^L.$$

Proof. Let $\mathbf{L} = (L_i)_{0 \le i < d}$ be the dominant lines of patch *C*. Denote diam(*C*) the diameter of *C* for the graph distance. Define $\delta_2 = \delta_1 + \text{diam}(C)$. Let us consider an arbitrary $n \in \mathbb{N}$. We first argue that

$$(n-\delta_2)\chi \cap H^L \subseteq (n-\delta_1)\chi \cap H^L \subseteq C_n \cap H^L.$$

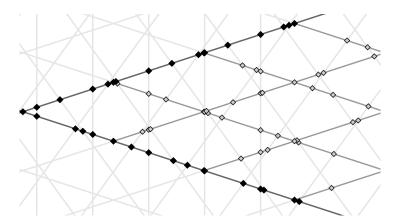
Recall that by convention, if $(n - \delta_2) \le 0$ we have $(n - \delta_2)\chi = \emptyset$ so the inclusion vacuously holds. In the following we assume $n > \delta_2$. On line L_i , the vertices in $(n - \delta_1)\chi$ are also in $\widehat{E_n}$ by Proposition 1, so they are at graph distance at most *n* from the initial endpoint $e_{0,i}^+$ or $e_{0,i}^-$ on line L_i , which means that they are at graph distance at most *n* from *C*. Consequently they are in C_n , so that

$$(n-\delta_2)\chi\cap H^L\subseteq C_n\cap H^L.$$

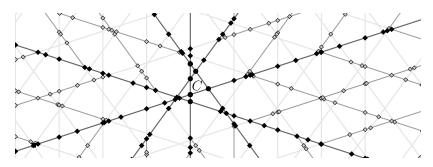
We now prove the second inclusion: $C_n \cap H^L \subseteq (n + \delta_2)\chi \cap H^L$. Consider a line L_i and a vertex z in $C_n \cap L_i$. If $z \in C$ we have in particular that $z \in \widehat{E_0} \subseteq \widehat{E_n}$, so by Proposition1 we have

$$z \in (n+\delta_1)\chi \cap H^L \subseteq (n+\delta_2)\chi \cap H^L.$$

Otherwise, if z is not in the original patch C, z is on a dominant some dominant line L_i either in direction $+\zeta_i^{\perp}$ or in direction $-\zeta_i^{\perp}$. Without loss of generality, assume z is in direction $+\zeta_i^{\perp}$.



(a) The two lines vertices $H^{\diamond(i,j)}$ in black and gery diamonds. The lines L_i and L_j on the boundary of the cone are in dark grey, and the lines parallel to L_i or L_j in the cone are in medium grey. Vertices outside of the cone or in the cone but not on a *i*-line or a *j*-line do not belong to $H^{\diamond(i,j)}$.



(b) The two lines vertices H^{\diamond} in black and grey diamonds. The dominant lines are shown in dark grey.

Figure 13: Illustration of two lines vertices $H^{\diamond(i,j)}$ and H^{\diamond} .

from $e_{0,i}^+$. Since $z \in C_n$ there exists a vertex $z' \in C$ such that the graph distance $\mathbf{d}(z, z') \leq n$. Since *C* has diameter diam(*C*) we have $\mathbf{d}(e_{0,i}^+, z') \leq \text{diam}(C)$, so $\mathbf{d}(e_{0,i}^+, z') \leq n + \text{diam}(C)$. We then get that *z* is between $e_{0,n}^+$ and $e_{n+\text{diam}(C),i}^+$ so that $z \in L_i \cap \widehat{E}_{n+\text{diam}(C)}$, and by Proposition 1 we have $z \in l_i \cap (n + \text{diam}(C) + \delta_1)\chi$. Overall we get as expected $C_n \cap H^L \subseteq (n + \delta_2)\chi \cap H^L$ with $\delta_2 = \delta_1 + \text{diam}(C)$.

Definition 11 (Two lines vertices and approximant). *Given a patch C with dominant lines* $\mathbf{L} = (L_i)_{0 \le i < d}$, and two adjacent grid directions ζ_i and ζ_j , we denote by $H^{\diamond(i,j)}$ the set of multigrid vertices that are both in the cone delimited by the dominant lines L_i and L_j , and either along a *i*-line or a *j*-line. We denote by H^\diamond the union of $H^{\diamond(i,j)}$ for all pairs of adjacent directions *i*, *j*. Given a patch D, we call two lines approximant of D the set of vertices $D \cap H^\diamond$.

Examples of vertex sets $H^{\diamond(i,j)}$ and H^{\diamond} are presented on Figure 13. Lemma 7 is the last difficult technical ingredient towards the proof of our main result.

Lemma 7 (Two lines approximant of the corona). *Let C be a finite initial patch. There exists* δ_3 *such that for any* $n \in \mathbb{N}$ *,*

$$(n-\delta_3)\chi \cap H^\diamond \subseteq C_n \cap H^\diamond \subseteq (n+\delta_3)\chi \cap H^\diamond.$$

Proof. Let $\mathbf{L} = (L_i)_{0 \le i < d}$ be the dominant lines of patch *C*. Denote $\angle_{i,j}^+$ and $\angle_{i,j}^-$ the two halfcones delimited by lines L_i and L_j where *i* and *j* are adjacent directions, and $x_{i,j}$ the intersection of lines L_i and L_j .

Remark that as the intersection of $x_{i,j} + \chi$ with $\angle_{i,j}$ is a triangle, it is convex and therefore in $\angle_{i,j}$, the $x_{i,j} + \alpha \chi$ are in some sense linear. That is : if $x \in \angle_{i,j} \cap (x_{i,j} + \alpha \chi)$ and $y \in (\angle_{i,j} - x_{i,j}) \cap \beta \chi$ then $x + y \in \angle_{i,j} \cap (x_{i,j} + (\alpha + \beta)\chi)$. Recyprocally, if $x \in \angle_{i,j} \cap (x_{i,j} + \alpha \chi)$, and $x + y \in \angle_{i,j} \cap (x_{i,j} + (\alpha + \beta)\chi)$ with $y \in \angle_{i,j} - x_{i,j}$ then $y \in \beta \chi$.

Denote v the ratio between the maximum of the modulus of the intersection points of the dominant lines of adjacent directions and the minimal modulus of the vertices χ_i of the characteristic polygon χ_i , *i.e.*,

$$\nu := \max_{i,j \text{ adjacent directions}} |x_{i,j}| / \min_i |\chi_i|.$$

In particular, we have that all $x_{i,j}$ are in $v\chi$, which we will use later. Define

$$\delta_3 = [\delta_2] + [\delta_1] + [\nu] + \nu + 2$$

We prove the first inclusion. As H^{\diamond} is simply the union of the 2*d* half-cones $\angle_{i,j}^{\pm}$, we prove it separately for each half cone. Let *i* and *j* be adjacent directions, let $x \in H^{\diamond}$ in the half cone $\angle_{i,j}^{+}$ such that $x \in (n - v)\chi$. By definition of *v* we have $(n - v)\chi \subset x_{i,j} + n\chi$ and therefore $x \in$ $x_{i,j} + n\chi$. By definiton of H^{\diamond} , *x* is the intersection of a *i*-line or a *j*-line in a half-cone $\angle_{i,j}^{+}$ or $\angle_{i,j}^{-}$. Without loss of generality, assume *x* on a *i*-line which we denote ℓ_i . If ℓ_i is actually the dominant line L_i , the inequality holds due to Lemma 6. Otherwise, the line ℓ_i crosses the other dominant line L_j at some point *x'*. Because *i* and *j* are adjacent directions, we have $x' \in (x_{i,j} + \alpha n\chi)$ and $x \in \ell_i \cap (x' + (1 - \alpha)n\chi$ for some $\alpha \in [0, 1]$. It follows by Lemma 6 that $x' \in C_{\lceil \alpha n \rceil + \lceil \delta_2 \rceil + \lceil \delta_2 \rceil + \lceil \delta_1 \rceil + \lceil v \rceil + 2$.

We have proved that for any n, $(n - v)\chi \cap H^{\diamond} \subset C_{n + \lceil \delta_2 \rceil + \lceil \delta_1 \rceil \lceil v \rceil + 2}$. We can reformulate it as for any n, $(n - \delta_3)\chi \cap H^{\diamond} \subset C_n$, as expected.

Now we prove the second inequality. Take $x \in C_n \cap H^\diamond$. If x is on a dominant line, the inequality holds due to Lemma 6. We now assume x is not on a dominant line. By definition there exist adjacent directions i, j such that x is in $\angle_{i,j}^{\pm}$. Without loss of generality, assume that x is on some j-line ℓ_j in $\angle_{i,j}^+$. Denote $x' = L_i \cap \ell_j$. Recall that, without loss, we assume that the original patch C_0 intersects all dominant line. Let x'' be a point of $C_0 \cap L_i$. By Lemma 5, a shortest path from x'' to x is through x'. Consequently, $\mathbf{d}(x'', x) = \mathbf{d}(x'', x') + \mathbf{d}(x', x)$ and since $x \in C_n$ we have $\mathbf{d}(x'', x) \leq n$. So there exists k < n such that $\mathbf{d}(x'', x') = k$ and $\mathbf{d}(x', x) \leq n - k$. Applying Lemma 6 we have

$$x' \in C_k \cap H^L \subseteq (k + \delta_2)\chi$$

and by Corollary 1 we have $x - x' = a\zeta_j^{\perp}$ with $a \le (n - k + \delta_1)\chi_j$, which means that $x \in x' + (n - k + \delta_1)\chi$. Since *x* is in the cone $\angle_{i,j}^+$ and x - x' is in the 0-centered cone $\angle_{i,j}^+ - x_{i,j}$, we obtain

$$x \in (k + \delta_2 + (n - k) + \delta_1)\chi \subseteq (n + \delta_3)\chi$$

The following simple result shows that crossings of a given type (i, j) are relatively dense, in the sense that there is a fixed radius (in terms of Euclidean distance or graph distance) such that around any crossing involving an *i*-line, one can find a crossing of type (i, j). From this relative density, we obtain the relative density of H^{\diamond} , so that the two lines approximants of the coronas are close to the actual coronas (as formalized in Proposition 2). **Lemma 8** (Multigrid bounded distance). In the multigrid H, there exists a radius $r' \in \mathbb{R}^+$ and $k'_r \in \mathbb{N}$ such that for any two distinct grid directions ζ_i and ζ_j , and any multigrid vertex z on a *i*-line, there is a vertex z' intersection of that same *i*-line with a *j*-line, such that the Euclidean distance from z to z' is at most r' and the graph distance from z to z' is at most k'_r.

Proof. Simply take $r' := \max_{i \neq j} (\zeta_i^{\perp} \cdot \zeta_j)^{-1}$ the maximum over $j \neq i$ of the distance along some *i*-line between two consecutive crossings of type (i, j), and $k'_r := (d-1)\lceil r \rceil$ because between two vertices at Euclidean distance r' on some *i*-line, there are at most $\lceil r' \rceil$ crossings of type (i, j) for each $j \neq i$.

Corollary 3. In the multigrid H, there exist a radius $r \in \mathbb{R}^+$ and $k_r \in \mathbb{N}$ such that for any two distinct grid directions ζ_i and ζ_j , and any multigrid vertex z, there is a vertex z' intersection (i, j), such that the Euclidean distance from z to z' is at most r and the graph distance from z to z' is at most k_r .

Proof. Here we take r := 2r' and $k_r := 2k'_r$ with r' and k'_r from Lemma 8. Let z be a multigrid vertex. z is on some k-line ℓ . At euclidean distance at most r' and graph distance at most k'_r from z there is a point z'' of type (i, k), and at euclidean distance at most r' and graph distance at most k'_r from z'' there is a point z' of type (i, j). Overall z' is at euclidean distance at most r = 2r' at graph distance at most $k_r = 2k'_r$ from z.

The next Proposition is the main result of this section, concluding our study of the corona limit in the multigrid. It states that from any initial patch in the multigrid, successive coronas tend to what we have defined as the characteristic polygon of the multigrid. Recall that H is a regular multigrid, seen as a graph (its set of vertices).

Proposition 2 (Multigrid corona limit). *The multigrid corona limit is the characteristic polygon* χ . For any multigrid patch C, there exists a constant $\delta_4 \in \mathbb{R}^+$ such that

$$(n-\delta_4)\chi \cap H \subseteq C_n \subseteq (n+\delta_4)\chi \cap H.$$

Proof. This proposition results from combining Lemma 7 on the shape of the two lines approximant and Corollary 3 on the relative density of vertices of a given type. For the sake of completeness we give the full details for the first inclusion.

Define $\delta_4 = \delta_3 + r + k_r$. Take $z \in (n - \delta_4)\chi \cap H$. Vertex z is in some $\angle_{i,j}$ for some adjacent directions i and j. By lemma 8, there is a vertex z' of type i or j at Euclidean distance at most r and graph distance at most k_r from z. Note that since the boundaries of $\angle_{i,j}$ are a i-line and a j-line, we can also take z' in $\angle_{i,j}$. We then have

$$z' \in (n - \delta_4 + r)\chi \cap H^\diamond$$
 i.e., $z' \in (n - k_r - \delta_3)\chi \cap H^\diamond$.

By Lemma 7 we have z' in C_{n-k_r} , and therefore $z \in C_n$. The second inclusion follows by a similar argument.

3.3 Corona in the tiling

In order to transfer Proposition 2 on the multigrid graph H, to the edge-to-edge rhombus tiling T, we employ the dualization function F. However, as an intermediate step, we define a linear function which is almost F.

Definition 12 (Linear almost dual function). We define the function \mathcal{F} as

$$\mathscr{F}(z) := \sum_{i \le 0 < d} (z \cdot \zeta_i) \zeta_i.$$

Lemma 9 (The dualization is almost linear). *The dualization function* F *is at uniformly bounded distance from the linear function* \mathcal{F} *. More precisely, for any* $z \in \mathbb{C}$ *,* $|F(z) - \mathcal{F}(z)| \le 2d$.

Proof. Recall that for any i, $|\zeta_i| = 1$ and $0 \le \gamma_i < 1$. Take $z \in \mathbb{C}$. We have

$$F(z) - \mathcal{F}(z) = \sum_{i \le 0 < d} \left(\left\lfloor z \cdot \zeta_i - \gamma_i \right\rfloor - z \cdot \zeta_i \right) \zeta_i$$

and

$$\left| \left\lfloor z \cdot \zeta_i - \gamma_i \right\rfloor - z \cdot \zeta_i \right| \le 2.$$

Consequently,

$$|F(z) - \mathscr{F}(z)| \leq \sum_{i \leq 0 < d} \left| \left(\left\lfloor z \cdot \zeta_i - \gamma_i \right\rfloor - z \cdot \zeta_i \right) \zeta_i \right| \leq \sum_{i \leq 0 < d} 2 \leq 2d.$$

The point of Lemma 9 is that, if Δ is the corona limit of a multigrid, then its linear almostdual $\mathscr{F}(\Delta)$ is the corona limit in the dual tiling, from which we obtain the main theorem.

Theorem 1 (Corona limit of a regular multigrid dual tiling). *The corona limit of a regular multigrid dual tiling is its characteristic polygon* $\tilde{\chi}$.

Proof. Let $H(\zeta, \gamma)$ be a regular multigrid and $T(\zeta, \gamma)$ its dual tiling. Let P_0 be a finite patch in $T(\zeta, \gamma)$. Denote C_0 the set of multigrid vertices in $H(\zeta, \gamma)$ such that $\widetilde{C_0} = P_0$. By Proposition 2, the corona limit of C_0 is χ . We now prove that the corona limit of P_0 is $\mathscr{F}(\chi) = \widetilde{\chi}$.

Take $n \in \mathbb{N}$, denote P_n and C_n the *n*-th corona of P_0 and C_0 . We have that $\mathscr{F}(\widehat{C_n})$ is within bounded distance of P_n . Indeed, each multigrid cell in $\widehat{C_n}$ is the dual of a vertex of a tile in P_n , and each multigrid cell that is edge adjacent to $\widehat{C_n}$ is the dual of a boundary vertex of P_n , and each multigrid cell that is neither in or edge-adjacent to $\widehat{C_n}$ is not a vertex in P_n . Recall that if *c* is a cell in $H(\zeta, \gamma)$ and *x* is its dual vertex in $T(\zeta, \gamma)$, then for all $z \in c$ we have F(z) = x. Now, by applying Lemma 9, we obtain that the Hausdorff distance between $\widehat{P_n}$ and $\mathscr{F}(\widehat{C_n})$ is at most 2*d*. From this we have $d_H(\widehat{P_n}/n, \mathscr{F}(\widehat{C_n})/n) \leq 2d/n$. Since \mathscr{F} is linear we have $\mathscr{F}(\widehat{C_n}/n) = \mathscr{F}(\widehat{C_n}/n)$. Recall also that by Proposition 2 we have $\widehat{C_n}/n \xrightarrow[n \to \infty]{} \chi$. By continuity of \mathscr{F} we have $\mathscr{F}(\widehat{C_n}/n) \xrightarrow[n \to \infty]{} \mathscr{F}(\chi)$. Overall we obtain $\widehat{P_n}/n \xrightarrow[n \to \infty]{} \mathscr{F}(\chi)$, that is : the corona limit of P_0 is $\mathscr{F}(\chi)$. We have proved that the corona limit of any finite patch is $\mathscr{F}(\chi) = \tilde{\chi}$.

4 Conclusions and perspectives

In this article, we have greatly generalized the fact that, from any initial patch of tiles in a Penrose tiling, the edge-to-edge growth process always tends to a regular decagon [AI16]. Indeed, for any multigrid dual tiling, Theorem 1 proves that this corona limit tends to a polygon with parallel opposite sides, whose orientations are given by the multigrid normal vectors (it is independent of the offsets). We call it the characteristic polygon, and formulate its coordinates in the multigrid and in the dual tiling (Definition 6). To explain this phenomenon, we have explored the corresponding growth process in the multigrid, where the successive coronas can be "averaged" thanks to the regular spacing of multigrid lines (straightforward on individual lines, but not trivial to combine). Our characterization of the corona limit smoothly transfers from the multigrid to its dual tiling, because the dualization is almost linear (Lemma 9).

Besides edge-to-edge propagation, it may be meaningful in certain contexts to study the growth process relative to a given neighborhood, in the spirit of [GG93]. The notion of neighborhood makes sense in multigrid dual tilings, because they have finite local complexity (for the atlas of Penrose tilings, see [Sen96, FL23]). The neighborhood relation may also be "directionnal", meaning that the orientation of rhombuses may be taken into account, for example by considering only the propagation in the north direction. Early simulations on Penrose tilings with fat and thin rhombuses suggest that the corona limit is still the regular decagon $\tilde{\chi}$ (see Figure 4) when the neighborhood is:

- restricted to different tile types only (thin with fat, and fat with thin, which is symmetric),
- removed for fat with fat tile types (which is symmetric),
- removed for thin with thin tile types (which is symmetric),
- restricted to the postive direction (which is not symmetric: out-neighbors are taken only on one side of the tile, according to the orientation of the multigrid lines at the corresponding crossing).

When the neighborhood is restricted to one cardinal direction (*i.e.* directed along a half-plane, which is not symmetric), we observe the polygon $\tilde{\chi}$ truncated (no propagation occurs in the direction opposite to the half-plane).

Another track of research would be to pursue the generalization of \mathbb{Z}^2 dynamics to multigrid dual tilings (in particular the most well known Penrose tilings, but arguments may not be particular to one set of normal vectors and offsets) with percolation processes. Successive coronas correspond to the propagation process where a tile is included in the selection (often refered to as being "infected") whenever it has at least one of its four adjacent tiles already selected. Bootstrap percolation is the propagation process where a tile is infected whenever it has at least two adjacent tiles (or more generaly, neighbors) already infected. From an initial configuration $c \in \{0, 1\}^{\mathbb{Z}^2}$ taken at random along a Bernoulli distribution of parameter p > 0, the probability of percolation (contaminating the full \mathbb{Z}^2) is 1 [vE87]. The same behaviour of almost sure percolation from any initial configuration taken at random along a Bernoulli of positiev parameter p appears to generalize to Penrose and multigrid dual tilings.

On \mathbb{Z}^2 , percolation processes follow a 0 - 1 law [vE87], that is, for any percolation process the probability of percolation is either 0 or 1 (and never in between) when the initial configuration is taken along a Bernoulli distribution. We conjecture that on sufficiently regular rhombus tilings, including Penrose and multigrid dual tilings, a similar 0 - 1 law holds.

Acknowledgments

This work received support from ANR-18-CE40-0002 FANs projet, STIC AmSud CAMA 22-STIC-02 (Campus France MEAE) project, HORIZON-MSCA-2022-SE-01-101131549 ACANCOS project, ANR JCJC 2019 19-CE48-0007-01 C_SyDySi project, RIN DynNet project, and a postdoctoral grant from Institut Archimède (Aix Marseille University).

References

- [ACIK19] S. Akiyama, J. Caalim, K. Imai, and H. Kaneko. Corona limits of tilings: Periodic case. *Discret. Comput. Geom.*, 61(3):626–652, 2019.
- [AI16] S. Akiyama and K. Imai. The corona limit of penrose tilings is a regular decagon. In *Proceedings of AUTOMATA*'2016, volume 9664 of *LNCS*, pages 35–48, 2016.

- [Bee82] F. P. M. Beenker. Algebraic theory of non-periodic tilings of the plane by two simple building blocks: a square and a rhombus, volume 82-WSK-04 of *EUT report. WSK, dept. of maths and computing science.* Eindhoven University of Technology, 1982.
- [BG17] M. Baake and U. Grimm. Aperiodic Order. Cambridge University Press, 2017.
- [BTW87] P. Bak, C. Tang, and K. Wiesenfeld. Self-organized criticality: An explanation of the 1/*f* noise. *Physical Review Letters*, 59:381–384, 1987.
- [dB81] N. G. de Bruijn. Algebraic theory of Penrose's non-periodic tilings of the plane. II. *Indagationes Mathematicae*, 84(1):53–66, 1981.
- [dB86] N. G. de Bruijn. Dualization of multigrids. *Journal de Physique Colloques*, 1986.
- [DHS22] D. Demski, P. Hilgers, and A. Shutov. Growth forms of grid tilings. *Acta Crystallo-graphica A*, 78:309–318, 2022.
- [EM23] J. Epperlein and T. Meyerovitch. Iterated Minkowski sums, horoballs and northsouth dynamics. *Groups, Geometry and Dynamics*, 17(1):245–292, 2023.
- [FL23] T. Fernique and V. Lutfalla. Geometrical penrose tilings are characterized by their 1-atlas, 2023.
- [FNP22] J. Fersula, C. Noûs, and K. Perrot. *Sandpile Toppling on Penrose Tilings: Identity and Isotropic Dynamics*, pages 117–143. Springer, 2022.
- [GG93] J. Gravner and D. Griffeath. Threshold growth dynamics. *Transactions of the AMS*, 340:837–870, 1993.
- [GR86] F. Gahler and J. Rhyner. Equivalence of the generalised grid and projection methods for the construction of quasiperiodic tilings. *Journal of Physics A: Mathematical and General*, 1986.
- [Pen74] R. Penrose. The role of aesthetics in pure and applied mathematical research. *Bulletin of the Institute of Mathematics and Its Applications*, 10(2):266–271, 1974.
- [Pen79] R. Penrose. Pentaplexity: A class of non-periodic tilings of the plane. *The Mathematical Intelligencer 2*, page 32–37, 1979.
- [Rob96] E. A. Robinson. The dynamical properties of penrose tilings. *Transactions of the AMS*, 348(11):4447–4464, 1996.
- [Sen96] M. Senechal. *Quasicrystals and geometry*. Cambridge University Press, 1996.
- [vE87] A. van Enter. Proof of Straley's argument for bootstrap percolation. *Journal of Statistical Physics*, 1987.
- [Zhu01] V. G. Zhuravlev. Самоподобный рост периодических разбиений и графов (selfsimilar growth of periodic tilings and graphs). Алгебра и анализ (Algebra and analysis), 2001. (in Russian).
- [Zhu02] V. G. Zhuravlev. Self-similar growth of periodic partitions and graphs. *St Petersburg Math. J.*, 2002. (editor's translation of Самоподобный рост периодических разбиений и графов, in the title "partitions" is to be understood as "tilings").