# Pb-Hash: Partitioned b-bit Hashing

Ping Li, Weijie Zhao

LinkedIn Ads 700 Bellevue Way NE, Bellevue, WA 98004, USA {pingli98,zhaoweijie12}@gmail.com

#### Abstract

Many hashing algorithms including minwise hashing (MinHash), one permutation hashing (OPH), and consistent weighted sampling (CWS) generate integers of B bits. With k hashes for each data vector, the storage would be  $B \times k$  bits; and when used for large-scale learning, the model size would be  $2^B \times k$ , which can be expensive. A standard strategy is to use only the lowest b bits out of the B bits and somewhat increase k, the number of hashes. In this study, we propose to re-use the hashes by partitioning the B bits into m chunks, e.g.,  $b \times m = B$ . Correspondingly, the model size becomes  $m \times 2^b \times k$ , which can be substantially smaller than the original  $2^B \times k$ .

There are multiple reasons why the proposed "partitioned b-bit hashing" (Pb-Hash) can be desirable: (1) Generating hashes can be expensive for industrial-scale systems especially for many user-facing applications. Thus, engineers may hope to make use of each hash as much as possible, instead of generating more hashes (i.e., by increasing the k). (2) To protect user privacy, the hashes might be artificially "polluted" and the differential privacy (DP) budget is proportional to k. (3) After hashing, the original data are not necessarily stored and hence it might not be even possible to generate more hashes. (4) One special scenario is that we can also apply Pb-Hash to the original categorical (ID) features, not just limited to hashed data.

Our theoretical analysis reveals that by partitioning the hash values into m chunks, the accuracy would drop. In other words, using m chunks of B/m bits would not be as accurate as directly using B bits. This is due to the correlation from re-using the same hash. On the other hand, our analysis also shows that the accuracy would not drop much for (e.g.,)  $m=2\sim 4$ . In some regions, Pb-Hash still works well even for m much larger than 4. We expect Pb-Hash would be a good addition to the family of hashing methods/applications and benefit industrial practitioners.

We verify the effectiveness of Pb-Hash in machine learning tasks, for linear SVM models as well as deep learning models. Since the hashed data are essentially categorical (ID) features, we follow the standard practice of using embedding tables for each hash. With Pb-Hash, we need to design an effective strategy to combine m embeddings. Our study provides an empirical evaluation on four pooling schemes: concatenation, max pooling, mean pooling, and product pooling. There is no definite answer which pooling would be always better and we leave that for future study.

#### 1 Introduction

In this paper, we focus on effectively re-using hashes and developing the theory to explain some of the interesting empirical observations. Typically, for each data vector, applying some hashing method k times generates k integers of B bits, where B can be (very) large. For example, with the celebrated minwise hashing (Broder, 1997; Broder et al., 1997, 1998; Li and Church, 2005; Li and König, 2010), we generate a permutation of length D, where D is the data dimension, and apply the same permutation to all data vectors (which are assumed to be binary). For each data vector, the location of the first non-zero entry after the permutation is the hashed value. Then we repeat the permutation process k times to generate k hash values for each data vector. For vector u, we denote its k hashes as  $h_j(u)$ , j=1,2,...,k. For vector v, we similarly have  $h_j(v)$ . It is known that the collision probability is  $Pr(h_j(u)=h_j(v))=J$ , where for minwise hashing J is the Jaccard similarity between two binary vectors u and v, i.e.,  $J=\frac{\sum_{i=1}^D 1\{u_i\neq 0 \text{ and } v_i\neq 0\}}{\sum_{i=1}^D 1\{u_i\neq 0 \text{ or } v_i\neq 0\}}$ .

When we use (e.g.,) minwise hashes for building machine learning models, we need to treat the hash values as categorical features and expand them as one-hot representations. For example, if D=4, then the minwise hash values are between 0 and 3. Supposed k=3 hashes are  $\{3, 1, 2\}$ , we will encode them as a  $2^2 \times 3 = 12$ -dimensional binary vector: [1,0,0,0,0,0,0,1,0,0,1,0,0] as the feature vector fed to the model. Let  $D=2^B$ . This scheme can easily generate extremely high-dimensional data vectors and excessively large model sizes. A common strategy is to only use the lowest b bits for each hash value, a method called "b-bit minwise hashing" (Li and König, 2010). It can be a drastic reduction from  $2^B$  is  $2^b$ , for example, B=32 and b=10. Typically, we will have to increase k the number of hashes to compensate the loss of accuracy due to the use of only b bits.

#### 1.1 Collision Probability of b-bit Hashing and the Basic Assumption

Denote  $h_j^{(b)}(u)$  and  $h_j^{(b)}(v)$  as the lowest b bits of  $h_j(u)$  and  $h_j(v)$ , respectively. Theorem 1 describes the collision probability of minwise hashing  $Pr\left(h_j^{(b)}(u) = h_j^{(b)}(v)\right)$  by assuming  $D = 2^B$  is large.

**Theorem 1.** (Li and König, 2010)  $Pr(h_j(u) = h_j(v)) = J$  is the collision probability of minwise hashing. Assume D is large. Denote  $f_1 = \sum_{i=1}^{D} 1\{u_i \neq 0\}, f_2 = \sum_{i=1}^{D} 1\{v_i \neq 0\}$ . Then

$$P_b = Pr\left(h_j^{(b)}(u) = h_j^{(b)}(v)\right) = C_{1,b} + (1 - C_{2,b})J \tag{1}$$

where

$$C_{1,b} = A_{1,b} \frac{r_2}{r_1 + r_2} + A_{2,b} \frac{r_1}{r_1 + r_2}, \quad C_{2,b} = A_{1,b} \frac{r_1}{r_1 + r_2} + A_{2,b} \frac{r_2}{r_1 + r_2},$$

$$A_{1,b} = \frac{r_1 [1 - r_1]^{2^b - 1}}{1 - [1 - r_1]^{2^b}}, \quad A_{2,b} = \frac{r_2 [1 - r_2]^{2^b - 1}}{1 - [1 - r_2]^{2^b}}, \quad r_1 = \frac{f_1}{D}, \quad r_2 = \frac{f_2}{D}$$

The result in Theorem 1 was obtained via conducting careful and tedious summations of the individual probability terms. Interestingly, if  $r_1, r_2 \to 0$ , then  $A_{1,b} = A_{2,b} = \lim_{r \to 0} \frac{r[1-r]^{2^b-1}}{1-[1-r2^b]} = \frac{1}{2^b}$ ,  $C_{1,b} = C_{2,b} = \frac{1}{2^b}$  and  $P_b = \frac{1}{2^b} + \left(1 - \frac{1}{2^b}\right)J = J + (1-J)\frac{1}{2^b}$ . This (much) simplified probability has an intuitive interpretation using (approximate) conditional probabilities:  $h_j(u) = h_j(v)$  with probability J. If  $h_j(u) \neq h_j(v)$  (which occurs with probability (1-J), there is still a roughly  $\frac{1}{2^b}$  probability to have  $h_j^{(b)}(u) = h_j^{(b)}(v)$ , because the space is of size  $2^b$ . In fact, one can also resort to the commonly used "re-hash" idea to explicitly map  $h_j(u)$  uniformly into  $[0, 1, 2, ..., 2^b - 1]$ .

Therefore, in this paper, we make the following basic assumption:

**Basic Assumption:** Apply the hash function h to two data vectors u and v to obtain h(u) and h(v), respectively, where  $h(.) \in [0, 1, 2, ..., 2^B - 1]$ . The collision probability is Pr(h(u) = h(v)) = J.  $h^{(b)}(u)$  and  $h^{(b)}(v)$  denote the values by taking b bits of h(u) and h(v), respectively, with

$$P_b = Pr\left(h^{(b)}(u) = h^{(b)}(v)\right) = c_b + (1 - c_b)J, \quad c_b = \frac{1}{2^b}$$
 (2)

We call it an "assumption" because, when the original space is large, the "re-hash" trick typically can only be done approximately, for example, through universal hashing (Carter and Wegman, 1977). There is also an obvious "descrepancy" that, in (2), we actually need  $b \to \infty$  in order to have  $Pr\left(h^{(b)}(u) = h^{(b)}(v)\right) = J$ . But here for simplicity we just assume that, when b = B, we have  $Pr\left(h^{(B)}(u) = h^{(B)}(v)\right) = J$ . Because B is typically large, we do not worry much about the discrepancy. Otherwise the analysis would be too complicated, just like Theorem 1.

The basic assumption (2) allows us to derive a simple unbiased estimator of the basic similarity J:

$$\hat{J}_b = \frac{\hat{P}_b - c_b}{1 - c_b}, \quad Var\left(\hat{J}_b\right) = \frac{Var(\hat{P}_b)}{(1 - c_b)^2} = \frac{P_b(1 - P_b)}{(1 - c_b)^2}.$$
 (3)

where the variance  $Var\left(\hat{J}_b\right)$  assumes only one sample, because the sample size k will usually be canceled out in the comparison. When b=B, the variance of  $\hat{J}$  would be simply J(1-J), i.e., the variance of the Bernoulli trial. We can compute the ratio of the variances to assess the loss of accuracy due to taking only b bits:

$$R_b = \frac{Var(\hat{J}_b)}{Var(\hat{J})} = \frac{P_b(1 - P_b)}{(1 - c_b)^2} \frac{1}{J(1 - J)} = 1 + \frac{c_b}{1 - c_b} \frac{1}{J} = 1 + \frac{1}{(2^b - 1)J}$$
(4)

Here  $R_b$  (where  $R_b \to \infty$  as  $J \to 0$ ) can be viewed as the multiplier needed for increasing the sample size by using only b bits. In real-world applications, typically only a tiny fraction of data vector pairs have relatively large similarity (J) values. For the majority of the pairs, the J values are very small. For example, when J=0.1 and b=1, we have  $R_b=11$ . In other words, if we keep only 1 bit per hash and increase the number of hashes by a factor of 11, then the variance would remain the same.

#### 1.2 Motivations for Re-using Hashes and Pb-Hash: Partitioned b-bit Hashing

Instead of using fewer bits and generating more hashes, in this paper, we study the strategy of re-using the hashes. The idea is simple. For a B-bit hash value, we break the bits into m chunks:  $b_1, b_2, ..., b_m$  with  $\sum_{i=1}^m b_i = B$ . It is often convenient to simply let  $b_1 = b_2 = ... = b_m = b$  and  $m \times b = B$ . The dimensionality is (substantially) reduced from  $2^B$  to  $m \times 2^b$ . In many scenarios, this strategy can be desirable. In industrial large-scale systems, the cost for generating hashes can often be considerable especially for serving (for example, in many user-facing applications). Thus, it is always desired if we can generate fewer hashes for better efficiency. From the perspective of privacy protection, it is also crucial to reduce k the number of hashes, because typically the needed privacy budget " $\epsilon$ " (in the  $(\epsilon, \delta)$ -DP language (Dwork et al., 2006)) is proportional to k. There is another strong motivation in that we may not be able to generate more hashes in some situations. For example, in some applications, the original data are not necessarily stored after hashing.

Interestingly, we can also directly apply the Pb-Hash idea to the original categorical (ID) features. In large-scale recommender systems (Fan et al., 2019; Zhao et al., 2019; Shi et al., 2020), the use of ID features is dominating. For companies which do not have infrastructure to handle ID features of billion or even just million categories, they can apply Ph-Hash to reduce the model dimensions.

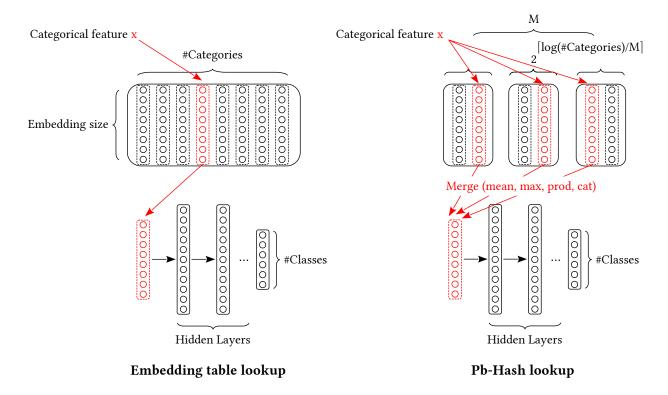


Figure 1: An visual illustration for the embedding table lookup and Pb-Hash lookup.

Figure 1 is an illustration of the idea of Pb-Hash with training for large ID data. Basically, we can first apply a random permutation on the IDs, then break the bits into m chunks so that one can substantially reduce the embedding size, for example, from the original size of  $2^B$  to  $m \times 2^b$  with  $B = m \times b$ . The number of parameters will be substantially reduced. We will need a strategy to merge these m embedding tables. The obvious choices are concatenation, mean, max, and product. Note that for this application, our Pb-Hash includes the so-called "QR-hash" (Shi et al., 2020) as a special case (which uses m = 2).

## 2 Theoretical Analysis of Pb-Hash

Recall the **Basic Assumption**:  $P_b = Pr\left(h^{(b)}(u) = h^{(b)}(v)\right) = c_b + (1 - c_b)J$ ,  $c_b = \frac{1}{2^b}$ . With Pb-Hash, the basic idea is to break the total B bits into m chunks. Let  $\sum_{i=1}^m b_i = B$ , and later we can assume  $b_1 = b_2 = \ldots = b_m$  to simplify the expressions. Then, we have the following expectations:

$$E\left(\hat{P}_{b_i}\right) = c_{b_i} + (1 - c_{b_i})J\tag{5}$$

$$E\left(\sum_{i=1}^{m} \hat{P}_{b_i}\right) = \sum_{i=1}^{m} c_{b_i} + J\sum_{i=1}^{m} (1 - c_{b_i}).$$
(6)

which allows us to write down an unbiased estimator of J:

$$\hat{J}_m = \frac{\sum_{i=1}^m \hat{P}_{b_i}}{\sum_{i=1}^m (1 - c_{b_i})} - \frac{\sum_{i=1}^m c_{b_i}}{\sum_{i=1}^m (1 - c_{b_i})}.$$
(7)

Theorem 2.

$$E\left(\hat{J}_{m}\right) = J,\tag{8}$$

$$Var\left(\hat{J}_{m}\right) = \frac{\sum_{i=1}^{m} P_{b_{i}}(1 - P_{b_{i}}) + \sum_{i \neq i'} \left(P_{b_{i} + b_{i'}} - P_{b_{i}} P_{b_{i'}}\right)}{\left(\sum_{i=1}^{m} (1 - c_{b_{i}})\right)^{2}}.$$
 (9)

where 
$$c_{b_i} = \frac{1}{2^{b_i}}$$
,  $P_{b_i} = c_{b_i} + (1 - c_{b_i})J$ ,  $P_{b_i + b_{i'}} = c_{b_i + b_{i'}} + (1 - c_{b_i + b_{i'}})J$  (10)

**Proof of Theorem 2**. Firstly, it is easy to show that

$$E\left(\hat{J}_{m}\right) = J, \quad Var\left(\hat{J}_{m}\right) = Var\left(\sum_{i=1}^{m} \hat{P}_{b_{i}}\right) / \left(\sum_{i=1}^{m} (1 - c_{b_{i}})\right)^{2}.$$

Then we expand the variance of the sum:

$$Var\left(\sum_{i=1}^{m} \hat{P}_{b_{i}}\right) = \sum_{i=1}^{m} Var\left(\hat{P}_{b_{i}}\right) + \sum_{i \neq i'} Cov\left(\hat{P}_{b_{i}}, \hat{P}_{b_{i'}}\right)$$
$$= \sum_{i=1}^{m} P_{b_{i}}(1 - P_{b_{i}}) + \sum_{i \neq i'} \left(P_{b_{i} + b_{i'}} - P_{b_{i}}P_{b_{i'}}\right).$$

Here we have used the **Basic Assumption**.

The key in the analysis of Pb-Hash is the covariance term  $Cov\left(\hat{P}_{b_i},\hat{P}_{b_{i'}}\right)$ , which in the independence case would be just zero. With Pb-Hash, however, the covariance is always non-negative. This is the reason why the accuracy of using m chunks of b-bits from the same hash value would not be as good as using m independent b-bits (i.e., m independent hashes).

#### Lemma 3.

$$P_{b_1+b_2} - P_{b_1} P_{b_2} \ge 0 (11)$$

is a concave function in  $J \in [0,1]$ . Its maximum is  $\frac{1}{4} \left(1 - \frac{1}{2^{b_1}}\right) \left(1 - \frac{1}{2^{b_2}}\right)$ , attained at J = 1/2.

#### Proof of Lemma 3

$$f(J) = P_{b_1 + b_2} - P_{b_1} P_{b_2} = J + (1 - J) \frac{1}{2^{b_1 + b_2}} - \left(J + (1 - J) \frac{1}{2^{b_1}}\right) \left(J + (1 - J) \frac{1}{2^{b_2}}\right)$$
$$f''(J) = -\left(1 - \frac{1}{2^{b_1}}\right) \left(1 - \frac{1}{2^{b_2}}\right) \le 0$$

This means that f(J) is a concave function in  $J \in [0,1]$ . Also, we have

$$f(0) = \frac{1}{2^{b_1 + b_2}} - \frac{1}{2^{b_1}} \frac{1}{2^{b_2}} = 0, \quad f(1) = 1 - 1 = 0$$

Therefore, we must have  $f(J) \ge 0$ . Furthermore, by setting f'(J) = 0, we can see that the maximum value of f(J) is attained at J = 1/2.

Figure 2 verifies the results in Lemma 3, with  $P_{2b} - P_b^2$  (left panel) and  $P_{2b} - P_1 P_{2b-1}$  (right panel). It is interesting that in both cases, the maximums are attained at J = 1/2, as predicted.

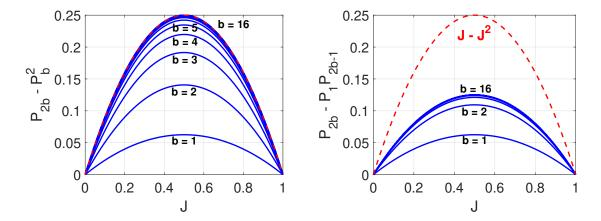


Figure 2: Plots to verify Lemma 3 that  $P_{b_1+b_2} - P_{b_1}P_{b_2} \ge 0$ . Left panel:  $P_{2b} - P_b^2$ . Right panel:  $P_{2b} - P_1P_{2b-1}$ . It is interesting that in both cases, the maximums are attained at J = 1/2.

To simplify the expression and better visualize the results, we consider  $b_1 = b_2 = ... = b_m = b$  and  $b \times m = B$ . Then we have

$$\hat{J}_m = \frac{\sum_{i=1}^m \hat{P}_{b_i}}{m(1-c_b)} - \frac{c_b}{1-c_b},\tag{12}$$

and

$$Var\left(\hat{J}_{m}\right) = \frac{P_{b}(1-P_{b}) + (m-1)\left(P_{2b} - P_{b}^{2}\right)}{m(1-c_{b})^{2}} = \frac{1}{m} \frac{P_{b}(1-P_{b})}{(1-c_{b})^{2}} + \frac{m-1}{m} \frac{P_{2b} - P_{b}^{2}}{(1-c_{b})^{2}}.$$
 (13)

We can again compare the variance of  $Var\left(\hat{J}_{m}\right)$  with, J(1-J), which is the variance of  $\hat{J}$  using all the bits:

$$R_{m,b} = \frac{Var\left(\hat{J}_m\right)}{J(1-J)} = \frac{P_b(1-P_b) + (m-1)\left(P_{2b} - P_b^2\right)}{m(1-c_b)^2 J(1-J)}, \quad m \times b = B.$$
 (14)

When  $R_{m,b}$  is close to 1, it means that Pb-Hash does not lose accuracy as much. Recall that, if we have hashed values for building learning models, the model size is  $2^B \times k$ , where k is the number of hashes. By Pb-Hash, we can (substantially) reduce the model size to be  $m \times 2^b \times k$ . In practice, the ID features can have very high cardinality, for example, a million (i.e., B = 20) or billion (i.e., B = 30). Figure 3 implies that, as long as B is not too small, we do not expect a significant loss of accuracy if  $m = 2 \sim 4$ .

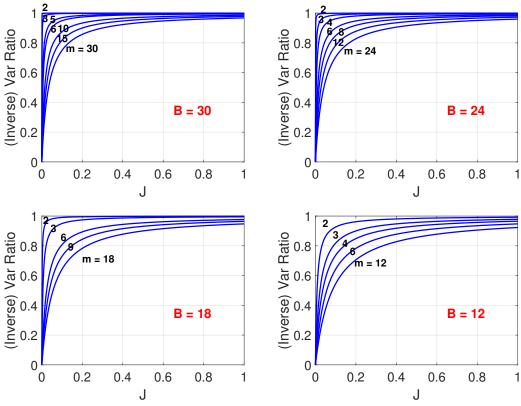


Figure 3: Plots for  $B \in \{30, 24, 18, 12\}$  to illustrate the variance ratio  $R_{m,b}$  in (14).

### 3 Applications and Experiments

Recall that in our **Basic Assumption**, we have not specified which particular hashing method is used. For the applications and experiments, we focus on minwise hashing (MinHash) for binary (0/1) data, and consistent weighted sampling (CWS) for general non-negative data.

### 3.1 Minwise Hashing (MinHash) on Binary (0/1) Data

The binary Jaccard similarity, also known as the "resemblance", is a similarity metric widely used in machine learning and web applications. It is defined for two binary (0/1) data vectors, denoted as u and v, where each vector belongs to the set  $\{0,1\}^D$ . The Jaccard similarity is calculated as:

$$J(u,v) = \frac{\sum_{i=1}^{D} 1\{u_i = v_i = 1\}}{\sum_{i=1}^{D} 1\{u_i + v_i \ge 1\}}.$$
 (15)

In this context, the vectors u and v can be interpreted as sets of items, represented by the positions of non-zero entries. However, computing pairwise Jaccard similarity becomes computationally expensive as the data size increases in industrial applications with massive datasets. To address this challenge and enable large-scale search and learning, the "minwise hashing" (MinHash) algorithm is introduced (Broder, 1997; Broder et al., 1997, 1998; Li and Church, 2005; Li and König, 2010) as a standard hashing technique for approximating the Jaccard similarity in massive binary datasets. Min-Hash has found applications in various domains, including near neighbor search, duplicate detection, malware detection, clustering, large-scale learning, social networks, and computer vision (Charikar, 2002; Fetterly et al., 2003; Das et al., 2007; Buehrer and Chellapilla, 2008; Bendersky and Croft,

2009; Chierichetti et al., 2009; Pandey et al., 2009; Lee et al., 2010; Deng et al., 2012; Chum and Matas, 2012; He et al., 2013; Tamersoy et al., 2014; Shrivastava and Li, 2014; Zhu et al., 2017; Nargesian et al., 2018; Wang et al., 2019; Lemiesz, 2021; Feng and Deng, 2021; Jia et al., 2021).

MinHash produces integer outputs. For efficient storage and utilization of the hash values in large-scale applications, Li and König (2010) proposed a variant called "b-bit MinHash". This method only retains the lowest b bits of the hashed integers, providing a memory-efficient and convenient approach for similarity search and machine learning tasks. Over the years, b-bit MinHash has become the standard implementation of MinHash (Li et al., 2011, 2015; Shah and Meinshausen, 2017; Yu and Weber, 2022). Additionally, we should mention "circulant MinHash" (C-MinHash) (Li and Li, 2022). C-MinHash employs a single circular permutation, which enhances hashing efficiency and perhaps surprisingly improves estimation accuracy. Figure 4 depicts the use case of Pb-Hash on minwise hashing, for verifying the theoretical results in Theorem 2.

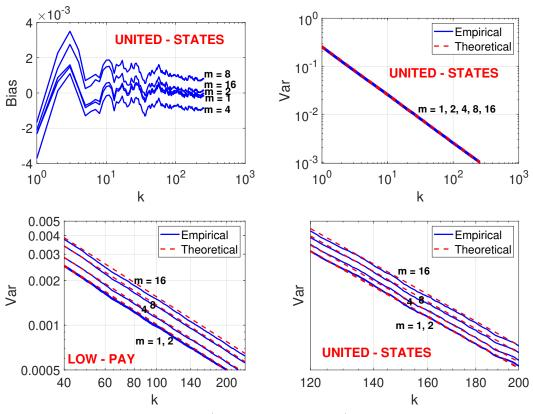


Figure 4: We use the "Words" dataset (Li and Church, 2005). The vector, denoted by "UNITED", stores whether each of  $D=2^{16}$  documents contains the word "UNITED". We use minwise hashing to estimate the Jaccard similarity between the word-pair, e.g., "UNITED–STATES", with k=1 to 1000 hashes. For each hash, we apply Pb-Hash with  $m \in \{1, 2, 4, 8, 16\}$ . We simulate each case  $10^4$  times in order to reliably estimate the biases and variances. The left upper panel plots the biases for each m and k. The biases are very small (and the bias<sup>2</sup>, which will be on the scale as the variance, will be much smaller.). For "UNITED–STATES", the variance curves all overlap in the right upper panel. Thus, we zoom in the plot and present the much magnified portion in the right bottom panel. We can see that, even at such as fine scale, the theoretical variances match the empirical simulations very well. In the left bottom panel, we provide the variance curves on another word-pair "LOW–PAY". Again, the empirical and theoretical curves match quite well. These experiments verify the accuracy of Theorem 2, even though it was based on the "Basic Assumption".

#### 3.2 Consistent Weighted Sampling (CWS) and Linear SVM

MinHash and OPH are techniques designed to process binary data, representing unweighted sets. In the literature, to tackle the real-valued data (weighted sets), the weighted Jaccard similarity is defined as follows:

$$J(u, v) = \frac{\sum_{i=1}^{D} \min\{u_i, v_i\}}{\sum_{i=1}^{D} \max\{u_i, v_i\}},$$

where  $u, v \in \mathbb{R}^{D}_{+}$  are two non-negative data vectors. In contrast to binary data, weighted data often carries more detailed information. Consequently, the weighted Jaccard similarity measure has garnered significant attention and has been extensively studied and applied across various domains, such as theory, databases, machine learning, and information retrieval (Kleinberg and Tardos, 1999; Charikar, 2002; Fetterly et al., 2003; Gollapudi and Sharma, 2009; Bollegala et al., 2011; Delgado et al., 2014; Schubert et al., 2014; Wang et al., 2014; Fu et al., 2015; Pewny et al., 2015; Manzoor et al., 2016; Raff and Nicholas, 2017; Tymoshenko and Moschitti, 2018; Bag et al., 2019; Pouget-Abadie et al., 2019; Yang et al., 2019; Zhu et al., 2019; Fuchs et al., 2020; Lei et al., 2020; Li et al., 2022; Zheng et al., 2023). This extended similarity metric enables the analysis and comparison of weighted sets, facilitating a deeper understanding of the underlying data. ChatGPT The weighted Jaccard similarity has emerged as a potential non-linear kernel, especially in the realm of large-scale classification and regression tasks (Li, 2017). It has been demonstrated to surpass the widely used RBF (Radial Basis Function) kernel in terms of performance across numerous tasks and datasets. The weighted Jaccard similarity's ability to capture intricate relationships within the datasets it is applied to makes it a promising choice for achieving superior results in various machine learning applications.

In line with this, several large-scale hashing algorithms have been developed to efficiently estimate or approximate the weighted Jaccard similarity. A series of studies (Kleinberg and Tardos, 1999; Charikar, 2002; Shrivastava, 2016; Ertl, 2018; Li and Li, 2021) have proposed and refined hashing algorithms based on the rejection sampling technique, which proves to be efficient for dense data vectors. Furthermore, researchers such as Gollapudi and Panigrahy (2006); Manasse et al. (2010); Ioffe (2010) have introduced consistent weighted sampling (CWS), offering a complexity of O(Kf) similar to that of MinHash. CWS operates effectively on relatively sparse data. To improve upon these methods, Li et al. (2021) presented Extremal Sampling (ES) based on the extremal stochastic process. Moreover, Li et al. (2019) extended the concept of "binning + densification" from OPH to CWS and proposed Bin-wise Consistent Weighted Sampling (BCWS) with a complexity of O(f). BCWS provides a significant speedup of approximately K-fold compared to standard CWS. These advancements in large-scale hashing algorithms facilitate efficient computations and estimations of the weighted Jaccard similarity for diverse datasets. We report the results of Pb-Hash on CWS in Figure 5 and Figure 6.

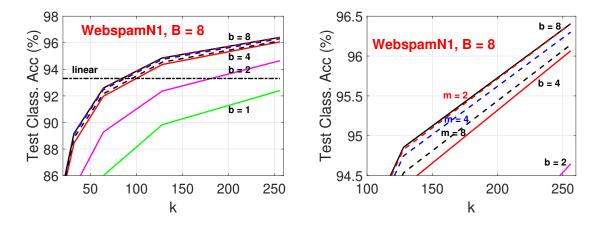


Figure 5: For the "WebspamN1" dataset (a character 1-gram dataset), we apply CWS and keep B=8 bits for each hash value. We choose  $b \in \{1,2,4,8\}$  to run the linear SVM classifier. The left panel shows that when b=1 and b=2, we observe a substantial loss of accuracy. In the right panel, we zoom in to show the Pb-Hash results (i.e., dashed curves). We can see that m=2 and m=4 barely lose any accuracy (m=2 is slightly better than m=4).

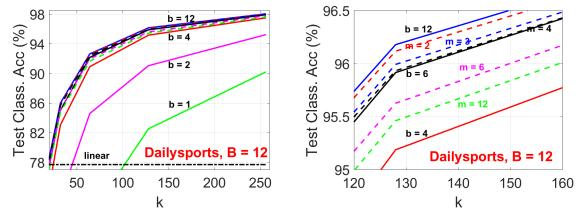


Figure 6: For the "Dailysports" dataset, we apply CWS and keep B=12 bits for each hash value. We choose  $b \in \{1, 2, 3, 4, 6, 12\}$  to run the linear SVM classifier. The left panel shows that when b=1 and b=2, we observe a substantial loss of accuracy. In the right panel, we zoom in to show the Pb-Hash results (i.e., dashed curves). We can see with  $m=2 \sim 4$  the loss of accuracy is small.

#### 3.3 CWS and Neural Nets

Next we conduct experiments with using CWS hashes for training neural nets. We first break the hash bits into m chunks (for m = 1, 2, 4, 8). For each chunk, we connect it with an embedding of size 16. We can simply concatenate all m embeddings, but to reduce the number of parameters and speed up training, we experiment 3 other pooling options: product ("Prod"), mean ("Mean"), and maximum ("Max"). Figure 7 presents the experimental results.

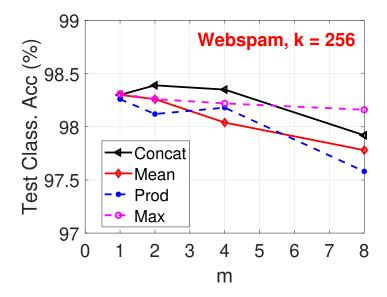


Figure 7: For the "Webspam" (3-gram) dataset, we apply CWS and keep B=16 bits for each hash value. For every hash, we apply Pb-Hash with  $m \in \{1, 2, 4, 8\}$ . We connect every (sub)-hash to an embedding of size 16. Next we aggregate m embeddings via four different pooling strategies: concatenate, mean, product, and max. Then we connect the pooled embeddings with one hidden layer of size 256.

#### 4 Conclusion

The idea of Pb-Hash, i.e., breaking the bits of one hash value into m chunks, is a very natural one after the work on b-bit minwise hashing (Li and König, 2010). At that time, Pb-Hash did not seem to have obvious advantages compared to b-bit hashing, because re-generating independent hashes would be always more accurate than re-using the hashes. In recent years, because of the privacy constraint (Li and Li, 2023), we have started to realize the importance of re-using the hashes. Furthermore, with hashing algorithms used in deep neural nets, the hashed value (i.e., new ID features) is typically connected to an embedding layer and hence there is a strong motivation to break the hash bits into chunks to reduce the embedding size. Also, it is natural to apply Pb-Hash to the original ID features (not the new features obtained via hashing).

#### References

- Sujoy Bag, Sri Krishna Kumar, and Manoj Kumar Tiwari. An efficient recommendation generation using relevant Jaccard similarity. *Information Sciences*, 483:53–64, 2019.
- Michael Bendersky and W. Bruce Croft. Finding text reuse on the web. In *Proceedings of the Second International Conference on Web Search and Web Data Mining (WSDM)*, pages 262–271, Barcelona, Spain, 2009.
- Danushka Bollegala, Yutaka Matsuo, and Mitsuru Ishizuka. A web search engine-based approach to measure semantic similarity between words. *IEEE Trans. Knowl. Data Eng.*, 23(7):977–990, 2011.
- Andrei Z Broder. On the resemblance and containment of documents. In *Proceedings of the Compression and Complexity of Sequences (SEQUENCES)*, pages 21–29, Salerno, Italy, 1997.
- Andrei Z. Broder, Steven C. Glassman, Mark S. Manasse, and Geoffrey Zweig. Syntactic clustering of the web. *Comput. Networks*, 29(8-13):1157–1166, 1997.
- Andrei Z. Broder, Moses Charikar, Alan M. Frieze, and Michael Mitzenmacher. Min-wise independent permutations. In *Proceedings of the Thirtieth Annual ACM Symposium on the Theory of Computing (STOC)*, pages 327–336, Dallas, TX, 1998.
- Gregory Buehrer and Kumar Chellapilla. A scalable pattern mining approach to web graph compression with communities. In *Proceedings of the International Conference on Web Search and Web Data Mining (WSDM)*, pages 95–106, Stanford, CA, 2008.
- Larry Carter and Mark N. Wegman. Universal classes of hash functions (extended abstract). In *Proceedings of the 9th Annual ACM Symposium on Theory of Computing (STOC)*, pages 106–112, Boulder, CO, 1977.
- Moses S Charikar. Similarity estimation techniques from rounding algorithms. In *Proceedings of the Thiry-Fourth Annual ACM Symposium on Theory of Computing (STOC)*, pages 380–388, Montreal, Canada, 2002.
- Flavio Chierichetti, Ravi Kumar, Silvio Lattanzi, Michael Mitzenmacher, Alessandro Panconesi, and Prabhakar Raghavan. On compressing social networks. In *Proceedings of the 15th ACM SIGKDD International Conference on Knowledge Discovery and Data Mining (KDD)*, pages 219–228, Paris, France, 2009.
- Ondrej Chum and Jiri Matas. Fast computation of min-hash signatures for image collections. In *Proceedings of the 2012 IEEE Conference on Computer Vision and Pattern Recognition (CVPR)*, pages 3077–3084, Providence, RI, 2012.
- Abhinandan Das, Mayur Datar, Ashutosh Garg, and Shyamsundar Rajaram. Google news personalization: scalable online collaborative filtering. In *Proceedings of the 16th International Conference on World Wide Web (WWW)*, pages 271–280, Banff, Alberta, Canada, 2007.
- Agustín D. Delgado, Raquel Martínez-Unanue, Víctor Fresno-Fernández, and Soto Montalvo. A data driven approach for person name disambiguation in web search results. In *Proceedings of the 25th International Conference on Computational Linguistics (COLING)*, pages 301–310, Dublin, Ireland, 2014.

- Fan Deng, Stefan Siersdorfer, and Sergej Zerr. Efficient jaccard-based diversity analysis of large document collections. In *Proceedings of the 21st ACM International Conference on Information and Knowledge Management (CIKM)*, pages 1402–1411, Maui, HI, 2012.
- Cynthia Dwork, Frank McSherry, Kobbi Nissim, and Adam D. Smith. Calibrating noise to sensitivity in private data analysis. In *Proceedings of the Third Theory of Cryptography Conference (TCC)*, pages 265–284, New York, NY, 2006.
- Otmar Ertl. BagMinHash minwise hashing algorithm for weighted sets. In *Proceedings of the 24th ACM SIGKDD International Conference on Knowledge Discovery & Data Mining (KDD)*, pages 1368–1377, London, UK, 2018.
- Miao Fan, Jiacheng Guo, Shuai Zhu, Shuo Miao, Mingming Sun, and Ping Li. MOBIUS: towards the next generation of query-ad matching in baidu's sponsored search. In *Proceedings of the 25th ACM SIGKDD International Conference on Knowledge Discovery & Data Mining (KDD)*, pages 2509–2517, Anchorage, AK, 2019.
- Weiqi Feng and Dong Deng. Allign: Aligning all-pair near-duplicate passages in long texts. In *Proceedings of the International Conference on Management of Data (SIGMOD)*, pages 541–553, Virtual Event, China, 2021.
- Dennis Fetterly, Mark Manasse, Marc Najork, and Janet L. Wiener. A large-scale study of the evolution of web pages. In *Proceedings of the Twelfth International World Wide Web Conference (WWW)*, pages 669–678, Budapest, Hungary, 2003.
- Min Fu, Dan Feng, Yu Hua, Xubin He, Zuoning Chen, Wen Xia, Yucheng Zhang, and Yujuan Tan. Design tradeoffs for data deduplication performance in backup workloads. In *Proceedings of the 13th USENIX Conference on File and Storage Technologies (FAST)*, pages 331–344, Santa Clara, CA, 2015.
- Gilad Fuchs, Yoni Acriche, Idan Hasson, and Pavel Petrov. Intent-driven similarity in e-commerce listings. In *Proceedings of the 29th ACM International Conference on Information and Knowledge Management (CIKM)*, pages 2437–2444, Virtual Event, Ireland, 2020.
- Sreenivas Gollapudi and Rina Panigrahy. Exploiting asymmetry in hierarchical topic extraction. In Proceedings of the 2006 ACM CIKM International Conference on Information and Knowledge Management (CIKM), pages 475–482, Arlington, VA, 2006.
- Sreenivas Gollapudi and Aneesh Sharma. An axiomatic approach for result diversification. In *Proceedings of the 18th International Conference on World Wide Web (WWW)*, pages 381–390, Madrid, Spain, 2009.
- Kaiming He, Fang Wen, and Jian Sun. K-means hashing: An affinity-preserving quantization method for learning binary compact codes. In *Proceedings of the IEEE conference on computer vision and pattern recognition*, pages 2938–2945, 2013.
- Sergey Ioffe. Improved consistent sampling, weighted minhash and L1 sketching. In *Proceedings* of the 10th IEEE International Conference on Data Mining (ICDM), pages 246–255, Sydney, Australia, 2010.
- Peng Jia, Pinghui Wang, Junzhou Zhao, Shuo Zhang, Yiyan Qi, Min Hu, Chao Deng, and Xiaohong Guan. Bidirectionally densifying LSH sketches with empty bins. In *Proceedings of the International Conference on Management of Data (SIGMOD)*, pages 830–842, Virtual Event, China, 2021.

- Jon Kleinberg and Eva Tardos. Approximation algorithms for classification problems with pairwise relationships: Metric labeling and Markov random fields. In *Proceedings of the 40th Annual Symposium on Foundations of Computer Science (FOCS)*, pages 14–23, New York, NY, 1999.
- David C. Lee, Qifa Ke, and Michael Isard. Partition min-hash for partial duplicate image discovery. In *Proceedings of the 11th European Conference on Computer Vision (ECCV)*, Part I, pages 648–662, Heraklion, Crete, Greece, 2010.
- Yifan Lei, Qiang Huang, Mohan S. Kankanhalli, and Anthony K. H. Tung. Locality-sensitive hashing scheme based on longest circular co-substring. In *Proceedings of the 2020 International Conference on Management of Data (SIGMOD)*, pages 2589–2599, Online conference [Portland, OR, USA], 2020.
- Jakub Lemiesz. On the algebra of data sketches. Proc. VLDB Endow., 14(9):1655–1667, 2021.
- Jin Li, Sudipta Sengupta, Ran Kalach, Ronakkumar N Desai, Paul Adrian Oltean, and James Robert Benton. Using index partitioning and reconciliation for data deduplication, August 18 2015. US Patent 9,110,936.
- Ping Li. Linearized GMM kernels and normalized random Fourier features. In *Proceedings of the* 23rd ACM SIGKDD International Conference on Knowledge Discovery and Data Mining (KDD), pages 315–324, Halifax, Canada, 2017.
- Ping Li and Kenneth Ward Church. Using sketches to estimate associations. In *Proceedings of the Human Language Technology Conference and the Conference on Empirical Methods in Natural Language Processing (HLT/EMNLP)*, pages 708–715, Vancouver, Canada, https://github.com/pltrees/Smallest-K-Sketch, 2005.
- Ping Li and Arnd Christian König. b-bit minwise hashing. In *Proceedings of the 19th International Conference on World Wide Web (WWW)*, pages 671–680, Raleigh, NC, 2010.
- Ping Li, Anshumali Shrivastava, Joshua L. Moore, and Arnd Christian König. Hashing algorithms for large-scale learning. In *Advances in Neural Information Processing Systems (NIPS)*, pages 2672–2680, Granada, Spain, 2011.
- Ping Li, Xiaoyun Li, and Cun-Hui Zhang. Re-randomized densification for one permutation hashing and bin-wise consistent weighted sampling. In *Advances in Neural Information Processing Systems* (NeurIPS), pages 15900–15910, Vancouver, Canada, 2019.
- Ping Li, Xiaoyun Li, Gennady Samorodnitsky, and Weijie Zhao. Consistent sampling through extremal process. In *Proceedings of the Web Conference (WWW)*, pages 1317–1327, Virtual Event / Ljubljana, Slovenia, April 19-23, 2021, 2021.
- Ping Li, Xiaoyun Li, and Gennady. P-MinHash algorithm for continuous probability measures: Theory and application to machine learning. In *Proceedings of the 31st ACM International Conference on Information and Knowledge Management (CIKM)*, Atlanta, GA, 2022.
- Xiaoyun Li and Ping Li. Rejection sampling for weighted jaccard similarity revisited. In *Proceedings* of the Thirty-Fifth AAAI Conference on Artificial Intelligence (AAAI), Virtual Event, 2021.
- Xiaoyun Li and Ping Li. C-MinHash: Improving minwise hashing with circulant permutation. In *Proceedings of the International Conference on Machine Learning (ICML)*, pages 12857–12887, Baltimore, MD, 2022.

- Xiaoyun Li and Ping Li. Differentially private one permutation hashing and bin-wise consistent weighted sampling. arXiv preprint, 2023.
- Mark Manasse, Frank McSherry, and Kunal Talwar. Consistent weighted sampling. Technical Report MSR-TR-2010-73, Microsoft Research, 2010.
- Emaad A. Manzoor, Sadegh M. Milajerdi, and Leman Akoglu. Fast memory-efficient anomaly detection in streaming heterogeneous graphs. In *Proceedings of the 22nd ACM SIGKDD International Conference on Knowledge Discovery and Data Mining (KDD)*, pages 1035–1044, San Francisco, CA, 2016.
- Fatemeh Nargesian, Erkang Zhu, Ken Q. Pu, and Renée J. Miller. Table union search on open data. *Proc. VLDB Endow.*, 11(7):813–825, 2018.
- Sandeep Pandey, Andrei Broder, Flavio Chierichetti, Vanja Josifovski, Ravi Kumar, and Sergei Vassilvitskii. Nearest-neighbor caching for content-match applications. In *Proceedings of the 18th International Conference on World Wide Web (WWW)*, pages 441–450, Madrid, Spain, 2009.
- Jannik Pewny, Behrad Garmany, Robert Gawlik, Christian Rossow, and Thorsten Holz. Cross-architecture bug search in binary executables. In *Proceedings of the 2015 IEEE Symposium on Security and Privacy (SP)*, pages 709–724, San Jose, CA, 2015.
- Jean Pouget-Abadie, Kevin Aydin, Warren Schudy, Kay Brodersen, and Vahab S. Mirrokni. Variance reduction in bipartite experiments through correlation clustering. In *Advances in Neural Information Processing Systems (NeurIPS)*, pages 13288–13298, Vancouver, Canada, 2019.
- Edward Raff and Charles K. Nicholas. An alternative to NCD for large sequences, lempel-ziv jaccard distance. In *Proceedings of the 23rd ACM SIGKDD International Conference on Knowledge Discovery and Data Mining (KDD)*, pages 1007–1015, Halifax, Canada, 2017.
- Erich Schubert, Michael Weiler, and Hans-Peter Kriegel. SigniTrend: scalable detection of emerging topics in textual streams by hashed significance thresholds. In *Proceedings of the 20th ACM SIGKDD International Conference on Knowledge Discovery and Data Mining (KDD)*, pages 871–880, New York, NY, 2014.
- Rajen Dinesh Shah and Nicolai Meinshausen. On b-bit min-wise hashing for large-scale regression and classification with sparse data. *J. Mach. Learn. Res.*, 18:178:1–178:42, 2017.
- Hao-Jun Michael Shi, Dheevatsa Mudigere, Maxim Naumov, and Jiyan Yang. Compositional embeddings using complementary partitions for memory-efficient recommendation systems. In *Proceedings of the 26th ACM SIGKDD Conference on Knowledge Discovery and Data Mining (KDD)*, pages 165–175, Virtual Event, CA, 2020.
- Anshumali Shrivastava. Simple and efficient weighted minwise hashing. In *Neural Information Processing Systems (NIPS)*, pages 1498–1506, Barcelona, Spain, 2016.
- Anshumali Shrivastava and Ping Li. In defense of minhash over simhash. In *Proceedings of the Seventeenth International Conference on Artificial Intelligence and Statistics (AISTATS)*, pages 886–894, Reykjavik, Iceland, 2014.
- Acar Tamersoy, Kevin A. Roundy, and Duen Horng Chau. Guilt by association: large scale malware detection by mining file-relation graphs. In *Proceedings of the 20th ACM SIGKDD International*

- Conference on Knowledge Discovery and Data Mining (KDD), pages 1524–1533, New York, NY, 2014.
- Kateryna Tymoshenko and Alessandro Moschitti. Cross-pair text representations for answer sentence selection. In *Proceedings of the 2018 Conference on Empirical Methods in Natural Language Processing (EMNLP)*, pages 2162–2173, Brussels, Belgium, 2018.
- Jiang Wang, Yang Song, Thomas Leung, Chuck Rosenberg, Jingbin Wang, James Philbin, Bo Chen, and Ying Wu. Learning fine-grained image similarity with deep ranking. In *Proceedings of the 2014 IEEE Conference on Computer Vision and Pattern Recognition (CVPR)*, pages 1386–1393, Columbus, OH, 2014.
- Pinghui Wang, Yiyan Qi, Yuanming Zhang, Qiaozhu Zhai, Chenxu Wang, John C. S. Lui, and Xiaohong Guan. A memory-efficient sketch method for estimating high similarities in streaming sets. In *Proceedings of the 25th ACM SIGKDD International Conference on Knowledge Discovery & Data Mining (KDD)*, pages 25–33, Anchorage, AK, 2019.
- Dingqi Yang, Paolo Rosso, Bin Li, and Philippe Cudré-Mauroux. NodeSketch: Highly-efficient graph embeddings via recursive sketching. In *Proceedings of the 25th ACM SIGKDD International Conference on Knowledge Discovery & Data Mining (KDD)*, pages 1162–1172, Anchorage, AK, 2019.
- Yun William Yu and Griffin M. Weber. Hyperminhash: Minhash in loglog space. *IEEE Trans. Knowl. Data Eng.*, 34(1):328–339, 2022.
- Weijie Zhao, Jingyuan Zhang, Deping Xie, Yulei Qian, Ronglai Jia, and Ping Li. AIBox: CTR prediction model training on a single node. In *Proceedings of the 28th ACM International Conference on Information and Knowledge Management (CIKM)*, pages 319–328, Beijing, China, 2019.
- Xinyi Zheng, Weijie Zhao, Xiaoyun Li, and Ping Li. Building k-anonymous user cohorts with consecutive consistent weighted sampling (ccws). In *Proceedings of the 46th International ACM SIGIR Conference on Research and Development in Information Retrieval (SIGIR)*, Taipei, 2023.
- Erkang Zhu, Ken Q. Pu, Fatemeh Nargesian, and Renée J. Miller. Interactive navigation of open data linkages. *Proc. VLDB Endow.*, 10(12):1837–1840, 2017.
- Erkang Zhu, Dong Deng, Fatemeh Nargesian, and Renée J. Miller. JOSIE: overlap set similarity search for finding joinable tables in data lakes. In *Proceedings of the 2019 International Conference on Management of Data (SIGMOD)*, pages 847–864, Amsterdam, The Netherlands, 2019.