Thermophysical properties of argon gas from improved two-body interaction potential

Jakub Lang,* Michał Przybytek, and Michał Lesiuk

Faculty of Chemistry, University of Warsaw, Pasteura 1, 02-093 Warsaw, Poland

Abstract

Ab initio interaction potential for the electronic ground state of the argon dimer has been developed. The potential uses previously calculated accurate Born–Oppenheimer interaction energies while significantly improving the description of relativistic effects by including the two-electron Darwin and orbit-orbit corrections. Moreover, leading-order quantum electrodynamics corrections to the potential are calculated and long-range retardation of the electromagnetic interactions is taken into account. Spectroscopic properties of the argon dimer are reported, such as the bond dissociation energy, positions of rovibrational levels, and rotational and centrifugal-distortion constants. Our potential supports eight rotationless vibrational states and the existence of a ninth level can neither be confirmed nor ruled out at the current accuracy level. Finally, thermophysical properties of the argon gas, including pressure and acoustic virial coefficients, as well as transport properties – viscosity and thermal conductivity – are evaluated using the developed potential. For the virial coefficients, the obtained *ab initio* values are somewhat less accurate than the most recent experimental results. However, the opposite is true for the transport properties, where the theoretical results calculated in this work have significantly smaller uncertainties than the data derived from measurements.

I. INTRODUCTION

Knowledge of accurate thermophysical properties of noble gases is critical in many areas of physics and chemistry and has been the subject of numerous experimental and theoretical studies. In particular, reliable values of thermophysical properties, such as the pressure, acoustic, dielectric, and refractivity virial coefficients, as well as transport properties, such as the viscosity and thermal conductivity, are needed in the field of metrology [1–7]. This is especially important for gas thermometry experiments, including the constant-volume gas thermometry [1], the acoustic gas thermometry [3], the dielectric-constant gas thermometry [4], and the refractive-index gas thermometry [5].

Many of the thermophysical properties of noble gases can be calculated theoretically using methods of statistical thermodynamics, provided that the potentials that take into account interactions in the system are known [8, 9]. In fact, computations for helium and neon gases

^{*} jakub.lang@chem.uw.edu.pl

show that the properties obtained from state-of-the-art *ab initio* interaction potentials and interaction-induced polarizabilities have uncertainties similar to or even smaller than the best experimental data [10-13]. As such, they have been utilized for calibration of highprecision experimental equipment [1, 4, 7]. Since argon represents an economical alternative to helium and neon, its thermophysical properties are of special interest. Their calculation from first principles necessitates the development of a reliable pair interaction potential, which is a challenging problem. Whereas for the lightest noble gas dimer, He₂, theoretical potentials have become more accurate than the empirical ones already in the mid-1990s [14, 15], the empirical potentials for Ar₂, such as the one developed by Aziz [16], have generally been believed to be more reliable. Until recently, the most accurate *ab initio* argon dimer potentials have been developed by Jäger *et al.* [17] and Patkowski *et al.* [18], with the latter being later refined in Ref. [19]. Other theoretical potentials published in recent years include the 2018 potential of Myatt et al. [20] based on recalibrated Morse/long-range model, the 2019 potential of Song and Yang [21] with modified repulsive part of the Tang-Toennies model, simplified *ab initio* atomic potential (SAAP) of Deiters and Sadus [22] from the same year, and the latest 2020 potential by Sheng et al. [23], where the conformality among two-body potentials of noble gas atoms is assumed.

It is worthwhile to compare spectroscopic parameters resulting from theoretical potentials with available experimental determinations. The empirical potential of Aziz [16] predicts the minimum of the potential well as -99.553 cm^{-1} at R = 3.757 Å, while the *ab initio* potentials of Jäger *et al.* [17] and Patkowski and Szalewicz [19] predict -99.48 cm^{-1} and -99.351 cm^{-1} , respectively, both at R = 3.762 Å. These results agree with the spectroscopic determination of Herman *et al.* [24] which is $-99.2(10) \text{ cm}^{-1}$ at R = 3.761(3) Å. The most recent experimental determination of the ground-state rotational (B_0) and centrifugaldistortion (D_0) constants was performed by Mizuse *et al.* [25] using time-resolved Coulomb explosion imagining. Based on spectroscopic analysis of the first 14 rotational levels, they obtained $B_0 = 0.057611(4) \text{ cm}^{-1}$ and $D_0 = 1.03(2) \times 10^{-6} \text{ cm}^{-1}$. This can be compared to the theoretical results of Jäger *et al.* [17] who reported $B_0 = 0.05760 \text{ cm}^{-1}$ without uncertainty estimates, and did not consider D_0 . Theoretical values of $B_0 = 0.057589 \text{ cm}^{-1}$ and $D_0 = 1.03 \times 10^{-6} \text{ cm}^{-1}$ resulting from the potential of Patkowski and Szalewicz [19] were calculated by Mizuse *et al.* [25] using the energies of rotational levels computed in Ref. [26].

Recently, the question has emerged [27] of how many rotationless vibrational levels are

supported by the electronic ground state of the argon dimer. Sahraeian and Hadizadeh [26] solved the momentum-space based Lippmann–Schwinger equation to obtain the vibrational states and reported nine bound levels for the potentials from Refs. [18, 19]. This came after the 2016 study of Tennyson *et al.* [28] based on the potential of Ref. [19], where eight bound vibrational levels were found using the *R*-matrix theory – a weakly bound ninth state was assessed to be a numerical artifact. Eight bounds states were also obtained for the empirical potential of Myatt *et al.* [20] using LEVEL program [29] to solve the nuclear Schrödinger equation. Somewhat later, Rivlin *et al.* [27] published a study using refined *R*-matrix theory [30] and also observed the ninth bound vibrational level for the potentials of Refs. [18, 19]. Nevertheless, the existence of the ninth vibrational state and its possible energy is still unclear. For example, Sahraeian and Hadizadeh [26] predicted the energy of only -0.20186×10^{-6} cm⁻¹ for the potential from Ref. [19], while Rivlin *et al.* [27] did not provide any specific value and concluded that the energy may be significantly different from the value obtained by Sahraeian and Hadizadeh.

To meet the current requirements for the accuracy of theoretical predictions of thermophysical properties of noble gases, the *ab initio* pair potentials used in the calculations have to account for effects beyond the non-relativistic electronic Schrödinger equation. In particular, the relativistic effects are expected to bring a considerable contribution to the interaction energy of the argon-argon dimer due to large nuclear charges of the atoms. The first calculation of the relativistic corrections to the two-body potential for this system were performed by Faas *et al.* in 2000 [31]. They calculated the contribution of the relativistic effects near the minimum of the potential using the zeroth-order regular approximation (ZORA) to the Dirac equation [32–34] and the second-order Møller–Plesset method for the treatment of correlation effects. More recent studies included relativistic corrections using other approaches. Jäger et al. [17] employed the Cowan–Griffin approximation within the first-order perturbation theory [35], while Patkowski and Szalewicz [19] used the secondorder Douglas-Kroll-Hess (DKH) relativistic Hamiltonian [36, 37]. As noted in Ref. [19], a good agreement was observed between these two methods. For example, in the region near the minimum of the potential the results differed by merely 0.012 cm⁻¹ – only about 2% of the total relativistic correction. However, both approaches account only for the one-electron relativistic effects, while two-electron effects are completely neglected. These terms may have a substantial contribution to the final results. As noted in Ref. [19], for the internuclear distance of R = 3.75 Å, i.e., near the minimum of the potential, the two-electron terms amount to -0.071 cm⁻¹ or 11.6% of the one-electron terms. Moreover, as the total twoelectron relativistic correction vanishes as R^{-4} with the increasing internuclear distance, i.e., more slowly than the one-electron correction vanishing as R^{-6} [38], its relative importance is likely to increase for larger distances.

In this work, we refine the two-body interaction potential of argon by the inclusion of the two-electron relativistic and leading-order quantum electrodynamics (QED) effects. Moreover, the retardation effects are taken into account to properly describe the dissociation limit. The rovibrational levels supported by the potential are calculated to shed a light on the existence of the ninth bound vibrational state. Next, fully quantum calculations of the second pressure and acoustic virial coefficients of argon gas are performed. Transport properties of gaseous argon, such as viscosity and thermal conductivity, are also rigorously evaluated within the same framework.

Atomic units ($e = m_e = \hbar = 4\pi\epsilon_0 = 1$, where m_e is the electron mass) are used throughout the present work unless explicitly stated otherwise. The value of the electron spin g-factor is fixed and equal to 2 and $\alpha = 1/137.035\,999\,084$ [39] denotes the fine-structure constant.

II. PAIR POTENTIAL FOR THE ARGON DIMER

A. Born–Oppenheimer interaction energy

The data of Patkowski *et al.* [18, 19] are currently the most accurate theoretical results for the non-relativistic interaction energy for two argon atoms. Their Born–Oppenheimer (BO) calculations are saturated with respect to both the basis set and electron excitation limits. Substantial improvements to this component of the two-body potential are not feasible for the foreseeable future with the current computational resources. For this reason, we reused the non-relativistic interaction energy calculated in Refs. [18, 19] for 41 grid points.

While the estimated uncertainties of the calculated BO energies for $R \ge 2$ Å are explicitly reported in Ref. [19], this is not the case for the data in the range 0.25 Å < R < 2 Å from Ref. [18]. Therefore, we assumed a conservative uncertainty estimation of 2% for the latter dataset. We justify this choice by the observation that differences between extrapolated and not extrapolated results in Ref. [18] are always less than 1.7% for small distances.

B. Relativistic correction

For systems with nuclear charges below $Z \approx 20$, the relativistic effects can be accounted for perturbatively as the expectation value of the Breit–Pauli Hamiltonian calculated with the non-relativistic wave function [40, 41]. The Breit–Pauli Hamiltonian for closed-shell systems has the following form

$$\hat{H}_{\rm BP} = \hat{H}_{\rm mv} + \hat{H}_{\rm D1} + \hat{H}_{\rm D2} + \hat{H}_{\rm oo} + \hat{H}_{\rm ssc},\tag{1}$$

where \hat{H}_{mv} is the mass-velocity operator,

$$\hat{H}_{\rm mv} = -\frac{\alpha^2}{8} \sum_i \boldsymbol{p}_i^4,\tag{2}$$

 \hat{H}_{D1} and \hat{H}_{D2} are the one- and two-electron Darwin operators,

$$\hat{H}_{\rm D1} = \alpha^2 \frac{\pi}{2} \sum_I \sum_i Z_I \,\delta(\boldsymbol{r}_{Ii}),\tag{3}$$

$$\hat{H}_{D2} = -\alpha^2 \pi \sum_{i < j} \delta(\mathbf{r}_{ij}), \qquad (4)$$

 $\dot{H}_{\rm oo}$ is the orbit-orbit operator,

$$\hat{H}_{\rm oo} = -\frac{\alpha^2}{2} \sum_{i < j} \left[\frac{\boldsymbol{p}_i \cdot \boldsymbol{p}_j}{r_{ij}} + \frac{\boldsymbol{r}_{ij} \cdot (\boldsymbol{r}_{ij} \cdot \boldsymbol{p}_j) \, \boldsymbol{p}_i}{r_{ij}^3} \right],\tag{5}$$

and $H_{\rm ssc}$ is the spin-spin contact operator,

$$\hat{H}_{\rm ssc} = -\alpha^2 \frac{8\pi}{3} \sum_{i < j} (\boldsymbol{s}_i \cdot \boldsymbol{s}_j) \,\delta(\boldsymbol{r}_{ij}). \tag{6}$$

In Eqs. (2)–(6) the indices *i* and *j* run over all electrons in the system, \mathbf{r}_i is the position of the *i*-th electron, $\mathbf{p}_i = -i\nabla_{\mathbf{r}_i}$ is the corresponding momentum operator, and $\mathbf{s}_i = 1/2 \,\boldsymbol{\sigma}_i$ is the spin operator, where $\boldsymbol{\sigma}$ is a vector of Pauli matrices. The index *I* runs over all nuclei with charges Z_I located at positions \mathbf{r}_I , while $\mathbf{r}_{Ii} = \mathbf{r}_i - \mathbf{r}_I$ and $\mathbf{r}_{ij} = \mathbf{r}_j - \mathbf{r}_i$ denote interparticle vectors. Finally, $\delta(\mathbf{r})$ is the Dirac delta function.

Expectation values of the one-electron relativistic operators, $\hat{H}_{\rm mv}$ and $\hat{H}_{\rm D1}$, are usually larger in magnitude than the expectation values of the two-electron relativistic operators, $\hat{H}_{\rm D2}$ and $\hat{H}_{\rm oo}$, but have opposite signs and cancel each other to a large extent [42]. Therefore, it is advantageous to use their sum – the Cowan–Griffin correction [35] defined as the expectation value of the operator

$$\hat{H}_{\rm CG} = \hat{H}_{\rm mv} + \hat{H}_{\rm D1}.\tag{7}$$

In the case of electronic closed-shell singlet states, such as the ground states of argon dimer and argon atom, expectation values of \hat{H}_{D2} and \hat{H}_{ssc} are related through the formula [43]

$$\langle \hat{H}_{\rm ssc} \rangle = -2 \langle \hat{H}_{\rm D2} \rangle.$$
 (8)

As a result, the total relativistic correction for a closed-shell system can be written as

$$E_{\rm rel} = \langle \hat{H}_{\rm CG} \rangle - \langle \hat{H}_{\rm D2} \rangle + \langle \hat{H}_{\rm oo} \rangle. \tag{9}$$

The relativistic correction to the interaction energy within the supermolecular approach is defined as

$$V_{\rm rel} = E_{\rm rel}^{\rm Ar_2} - 2 E_{\rm rel}^{\rm Ar},\tag{10}$$

where $E_{\rm rel}^{\rm Ar_2}$ and $E_{\rm rel}^{\rm Ar}$ are the relativistic corrections to the energy of dimer and atom, respectively. Alternatively, $V_{\rm rel}$ may be viewed as a combination of three components calculated separately

$$V_{\rm rel} = V_{\rm CG} - V_{\rm D2} + V_{\rm oo}, \tag{11}$$

where each of the potentials $V_{\rm Y}$, ${\rm Y} \in \{{\rm CG}, {\rm D2}, {\rm oo}\}$, is defined analogously as in Eq. (10), but using the expectation values of the individual operators $\hat{H}_{\rm Y}$ instead of $E_{\rm rel}$.

In the calculations of the relativistic corrections, we employed fully uncontracted singlyaugmented Dunning basis sets aug-cc-pVXZ for argon [44, 45] with cardinal numbers X in the range X = 2-5. Additionally, a set of midbond functions (3s3p2d2f1g) was placed in the middle of the argon-argon bond [19, 46]. The basis sets will be denoted XZ further in the text. We applied the so-called counterpoise scheme [47] to remove the basis set superposition error, i.e., the energies of both the dimer and the atom in Eq. (10) were computed in the basis set of the dimer [48]. All calculations were performed using the coupled-cluster method with single, double, and perturbative triple excitations [CCSD(T)] as implemented in the Dalton program [43, 49, 50]. We checked that the effects of core-core and core-valence correlation and the effects of higher excitations are negligible compared to estimated uncertainties of our calculations. The relativistic corrections were calculated for 37 internuclear distances, including 33 points with $R \ge 2$ Å on the same grid as in Ref. [19] and four points (R = 1.2, 1.4, 1.6, 1.8 Å) added to improve the accuracy of the potential for small distances.

In order to reduce the basis set incompleteness error in our calculations, and to assess the uncertainty of the *ab initio* data, we employed the Riemann extrapolation scheme introduced in Ref. [51] and used in our previous study of the helium dimer [10]. The two-point Riemann extrapolation formula reads

$$V_{\rm Y}^{\infty} = V_{\rm Y}^{X} + X^{n_{\rm Y}} \left(V_{\rm Y}^{X} - V_{\rm Y}^{X-1} \right) \left[\zeta(n_{\rm Y}) - \sum_{i=1}^{X} i^{-n_{\rm Y}} \right],\tag{12}$$

where $\zeta(s) = \sum_{i=1}^{\infty} i^{-s}$ is the Riemann zeta function, $V_{\rm Y}^{X-1}$ and $V_{\rm Y}^X$, ${\rm Y} \in \{{\rm CG}, {\rm D2}\}$, are values of the corrections calculated using basis sets with cardinal numbers X - 1 and X, respectively, and $V_{\rm Y}^\infty$ denotes the corresponding complete basis set limit. Further in the text, we denote the extrapolated results from (X - 1)Z and XZ basis sets by the symbol [(X - 1)X]Z. The rate of the convergence, characterized by the value of the exponent $n_{\rm Y}$ in Eq. (12), depends on the correction. We assumed that the Cowan–Griffin term converges to the basis set limit at the same rate as the BO energy, i.e., we used $n_{\rm CG} = 4$. In the case of the two-electron Darwin term we employed $n_{\rm D2} = 2$ according to the analytic results of Kutzelnigg [52] for the helium atom. As discussed further in the text, the orbit-orbit term was not extrapolated.

In Fig. 1 we present the Cowan–Griffin contribution to the interaction potential calculated in this work. The DKH results of Patkowski and Szalewicz [19] are given for comparison. The apparent divergence of the latter for large R is a numerical artifact originating from insufficient precision of the data from Ref. [19], where the values were provided with only one or two significant digits. Besides this, a good agreement is observed between the DKH method and our Cowan–Griffin results calculated using basis sets with cardinal numbers X > 2. This is clear in Fig. 2 where we show relative differences between both approaches. On average, within the 5Z basis set this difference is about 2.7% and increases with R. Near the minimum of the potential energy curve (R = 3.75 Å) the difference amounts to only 0.7%. As the final values of the Cowan-Griffin contribution we take the (45)Z extrapolated results with the uncertainty estimated as the absolute difference between the 5Z value and the (45)Z extrapolant. For example, at R = 3.75 Å the recommended value is -0.602(8) cm⁻¹, see Table I.

In the calculations from Ref. [19], the two-electron terms in the Breit–Pauli Hamiltonian were neglected and the missing contribution was estimated to be no larger than 15% of the one-electron correction. In this work, we explicitly calculated the two-electron terms for all required internuclear distances. Similarly as in the case of the Cowan-Griffin contribution, we consider the extrapolated (45)Z results of the two-electron Darwin correction as converged

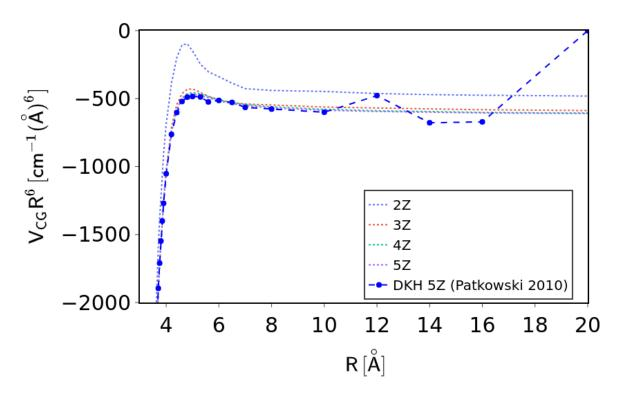


FIG. 1: The Cowan–Griffin correction, V_{CG} , to the interaction energy of the argon dimer as a function of the internuclear distance R calculated using XZ basis sets. The results are multiplied by the sixth power of the internuclear distance to show the convergence to the leading-order term in the large-R asymptotic expansion. The DKH results of Ref. [19] are presented for comparison.

with the uncertainty estimated as the absolute difference between the 5Z value and the (45)Z extrapolant. For the orbit-orbit term we encountered non-monotonic convergence of the calculated results with respect to the cardinal number X, which makes the reliability of any extrapolation questionable. Fortunately, this two-electron correction depends weakly on the basis set size (for X > 2) and the differences between the results obtained with the 4Z and 5Z basis sets are negligibly small for all considered internuclear distances. Therefore, we take the values obtained using the 5Z basis set as the recommended results for the orbit-orbit correction, and the absolute differences between the 4Z and 5Z results are used as the uncertainty estimates. In Fig. 3 we show the final values of the two-electron Darwin and orbit-orbit corrections to the interaction energy as functions of the internuclear distance.

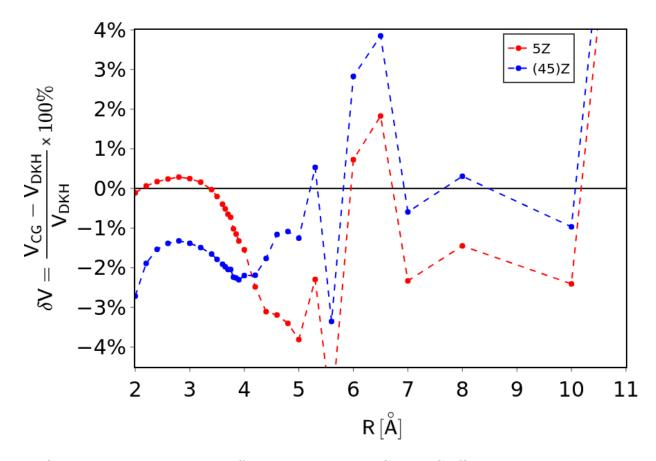


FIG. 2: Relative percentage difference between the Cowan–Griffin correction calculated in this work and the DKH results from Ref. [19]. We compare the data obtained with the 5Z basis set (red points), and results obtained from the (45)Z extrapolation (blue points).

Our value of the total two-electron relativistic correction for the distance R = 3.75 Å is 0.058(5) cm⁻¹, see Table I, slightly lower than the value of Patkowski and Szalewicz [19].

For distances up to R = 5 Å, the total two-electron relativistic correction amounts to between 5% and 12% of the Cowan–Griffin contribution. However, with increasing internuclear distance, the effect of slower asymptotic decay of the orbit-orbit term [38] starts to be visible, see Table I. At R = 5.3 Å, the two-electron terms correspond to about 23% of the Cowan–Griffin contribution, and finally become larger in magnitude than the latter for R > 7 Å.

The calculated components of the relativistic correction, together with their estimated uncertainties, can be found in Supplemental Material [53]. The combined uncertainty of the total relativistic correction was obtained as a square root of the sum of squares of the uncertainties of the components. This quantity is also provided in Supplemental Material

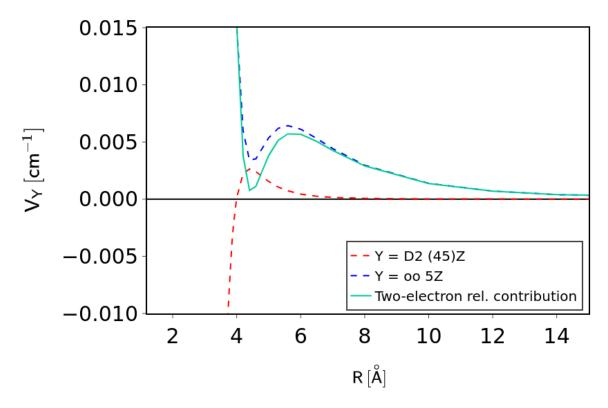


FIG. 3: Comparison of the two-electron Darwin, V_{D2} , and orbit-orbit, V_{oo} , corrections to the interaction energy of the argon dimer and the total two-electron relativistic contribution, $-V_{D2} + V_{oo}$.

[53].

C. QED correction

Another important contribution to the interaction potential originates from the QED effects of the order of α^3 . In general, the α^3 QED correction to the energy of closed-shell atomic and molecular systems is given by the expression [54–56]

$$E_{\text{QED}(\alpha^3)} = \frac{8\alpha}{3\pi} \left(\frac{19}{30} - 2\ln\alpha - \ln k_0 \right) \langle \hat{H}_{\text{D1}} \rangle - \frac{\alpha}{\pi} \left(\frac{164}{15} + \frac{14}{3}\ln\alpha \right) \langle \hat{H}_{\text{D2}} \rangle + \langle \hat{H}_{\text{AS}} \rangle,$$
(13)

where $\langle \hat{H}_{D1} \rangle$ and $\langle \hat{H}_{D2} \rangle$ are the expectation values of the relativistic one- and two-electron Darwin operators defined in Eqs. (3) and (4), respectively, $\langle \hat{H}_{AS} \rangle$ is the Araki–Sucher corTABLE I: Contributions to the pair potential of argon at the internuclear distance R = 3.75 Å, i.e., near the minimum of the potential, and at R = 8 Å. The energies are in cm⁻¹ and the uncertainties at the last digits are given in parentheses.

contribution	7	value
	R = 3.75 Å	R = 8 Å
Born–Oppenheimer ^a	-98.68(32)	-1.3238(38)
Cowan–Griffin	-0.602(8)	-0.00221(4)
two-electron Darwin $\times (-1)$	0.0087(13)	-0.000064(10)
orbit-orbit	0.049(5)	0.0030(3)
QED	0.0361(3)	0.000396(6)
total	-99.19(32)	-1.3227(38)

^a Taken from Ref. [19].

rection [57, 58], and $\ln k_0$ is the so-called Bethe logarithm [40, 59]. In principle, $\ln k_0$ for the dimer should be computed for each internuclear distance separately. However, due to the high computational cost of such calculations, we use a constant value of $\ln k_0$ corresponding to the isolated atoms limit $(R \to \infty)$ and equal to $\ln k_0$ for a single atom (the Bethe logarithm is an intense quantity). This is expected to be an excellent approximation since $\ln k_0$ depends very weakly on the internuclear distance. For example, calculations for the hydrogen molecule in the electronic ground state have shown that $\ln k_0$ changes by less than 1% when R varies from 1.5 a.u. to infinity [60]. In this work, we employed the atomic value of the Bethe logarithm for argon,

$$\ln k_0 = 8.761, \tag{14}$$

taken from Ref. [61].

The remaining QED effects (of the order of α^4 and higher) are usually dominated [62, 63] by a simple one-loop radiative correction known from the hydrogenic Lamb shift. For atoms and homonuclear dimers it is given by the expression [64]

$$E_{\text{QED}(\alpha^4,\text{one-loop})} = 2\alpha^2 Z \left(\frac{427}{96} - 2\ln 2\right) \langle \hat{H}_{\text{D1}} \rangle, \tag{15}$$

where Z is the nuclear charge of an atom. We expect that this correction provides a good

estimate of the total α^4 QED effect, at least for small and intermediate internuclear distances.

In our treatment of the QED correction to the interaction potential, we included only the effects that are proportional to the relativistic one-electron Darwin correction. Combining appropriate terms from Eqs. (13) and (15), together with the value of $\ln k_0$ from Eq. (14), one arrives at the formula

$$V_{\rm QED} = 0.0165 \, V_{\rm D1},\tag{16}$$

where the potential $V_{\rm D1}$ is constructed from the expectation values of the $\hat{H}_{\rm D1}$ operator using an expression similar to Eq. (10). Note that due to a large nuclear charge of the argon atom, the contributions to V_{QED} arising from Eqs. (13) and (15) are of similar magnitude, namely $0.0106 V_{D1}$ and $0.0059 V_{D1}$, respectively, even though they are of a different order in α . The term in Eq. (13) proportional to $\langle \hat{H}_{D2} \rangle$ can be safely neglected due to small scaling factor, equal to 0.0279, which makes this term several times smaller than the estimated uncertainty of V_{D2} , see Table I. The last term appearing in Eq. (13), the Araki–Sucher correction, is especially difficult to calculate rigorously [10, 65-67]. Its contribution to the interaction potential for the argon dimer has been evaluated previously only for the minimum of the potential, where it is of the order of -0.02 cm^{-1} [65]. Therefore, it is safe to assume that for small and intermediate internuclear distances the Araki–Sucher correction is at least an order of magnitude smaller than the dominant source of the uncertainty in the potential (the BO contribution) and is negligible within the accuracy requirements of this work. It is known, however, that the Araki–Sucher correction to the potential asymptotically decays as R^{-3} [68, 69], and must become important at larger distances. This contribution is taken care of by the Casimir–Polder theory and is included in the retardation correction considered by us in Sec. III D.

To obtain V_{QED} we reused data from the calculations of the relativistic corrections described in Sec. II B. The values computed using the 5Z basis set are treated as the recommended results for the QED correction with the uncertainty estimated as the absolute difference between the 4Z and 5Z values. The QED correction amounts to 5–20% of the relativistic Cowan–Griffin correction, with the ratio increasing with R, and is larger than the estimated uncertainty of the latter, see Table I. The calculated values of V_{QED} can be found in Supplemental Material [53].

III. FIT OF THE POTENTIAL

A. Born–Oppenheimer potential

As Patkowski and Szalewicz [19] fitted only the sum of the BO interaction energy and the DKH correction, we refitted the BO pair potential alone in order to combine it with the data for the post-BO corrections calculated by us. The analytic function used in the fitting has the following form

$$V_{\rm BO}(R) = \sum_{j=1}^{2} \sum_{i=-1}^{2} a_{ij} R^{i} e^{-\alpha_{j}R} - \sum_{k=3}^{8} \frac{C_{2k}^{\rm BO} f_{2k+1}(\eta R)}{R^{2k}},$$
(17)

where a_{ij} , α_i , and η are adjustable parameters, $f_n(x)$ are the Tang–Toennies damping functions [70]

$$f_n(x) = 1 - e^{-x} \sum_{i=0}^n \frac{x^i}{i!},$$
(18)

and C_n^{BO} are the asymptotic constants. Using C_6^{BO} , C_8^{BO} , and C_{10}^{BO} from Ref. [71], the values of higher asymptotic constants, C_{12}^{BO} , C_{14}^{BO} , and C_{16}^{BO} , were computed employing the extrapolation formula of Thakkar [72]. The values of C_n^{BO} , $n \geq 10$, obtained in this way were then fixed in Eq. (17), while C_6^{BO} and C_8^{BO} were treated as two additional parameters to be fitted.

In the fitting of $V_{\rm BO}(R)$, the values of adjustable parameters were constrained by imposing the condition

$$V_{\rm BO}(R) = \frac{18^2}{R} + (E_{\rm BO}^{\rm Kr} - 2E_{\rm BO}^{\rm Ar}) + \mathcal{O}(R^2), \tag{19}$$

that ensures the correct short-range asymptotics of the potential. The difference between the ground state energies of krypton (the united-atom limit) and two argon atoms, i.e., $(E_{BO}^{Kr} - 2E_{BO}^{Ar}) = -1698.4211$ a.u., was calculated at the coupled-cluster singles, doubles, and triples (CCSDT) level of theory [73] with the aug-cc-pV5Z basis set using the CFOUR program [74, 75]. Note that the C_n^{BO} coefficients would appear in the three fitting constraints resulting from Eq. (19) if the long-range terms R^{-n} in Eq. (17) were damped using the Tang–Toennies functions f_n as it is usually the case. Since our C_6^{BO} and C_8^{BO} are not fixed, this would severely complicate the fitting procedure. To circumvent this problem, we used a stronger damping of the long-range contributions in Eq. (17), i.e., the R^{-n} terms are multiplied by the functions f_{n+1} instead of f_n .

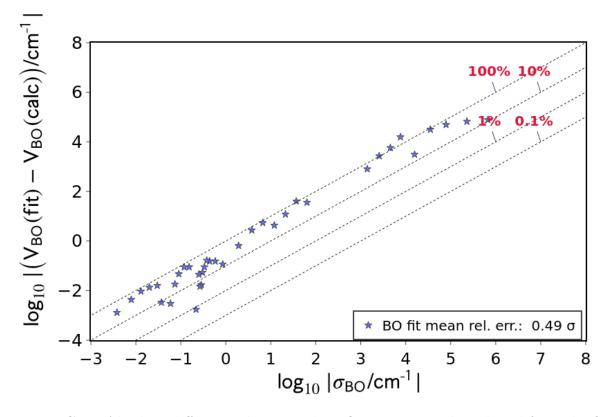


FIG. 4: Absolute differences between the BO pair potential predicted from the fit, $V_{\rm BO}({\rm fit})$, and obtained from *ab initio* calculations, $V_{\rm BO}({\rm calc})$, versus estimated theoretical uncertainties $\sigma_{\rm BO}$. The dotted lines and percentage in the legend correspond to relative errors with respect to the estimated uncertainty ($1\sigma_{\rm BO} = 100\%$).

The fitting procedure was performed using the non-linear weighted least squares dogbox algorithm [76] with weights equal to the squared inverse of the estimated uncertainties σ_{BO} . In Fig. 4 we show the comparison of absolute errors of the fit with σ_{BO} . The mean absolute error of the fit is $0.49 \sigma_{BO}$, i.e., it is about two times smaller than the inherent uncertainty of the *ab initio* data points. The values of the adjusted and fixed parameters of the $V_{BO}(R)$ potential are collected in Table II. Our final value of the C_6^{BO} coefficient, $C_6^{BO} = 64.2295$ a.u., is similar to the result of Patkowski and Szalewicz, $C_6^{BO} = 64.2890$ a.u. [19], and the estimate of Kumar and Meath, $C_6^{BO} = 64.30$ a.u. [77]. Only a slightly worse agreement is obtained for the C_8^{BO} coefficient, $C_8^{BO} = 1503.453$ a.u., in comparison with $C_8^{BO} = 1514.86$ a.u. from Ref. [19] and $C_8^{BO} = 1621.5$ a.u. from Ref. [71].

	Y = BO	Y = rel	Y = QED
α_1	6.92639712	1.66833595	1.64936036
α_2	2.34781022	3.07137482	2.29848003
η	3.65946625	1.05249333	3.91638946
a_{-11}	2.19578828(4)	-	-
a_{01}	6.77672149(4)	-3.55673715	-1.2621862(-1)
a_{11}	8.52129476(4)	7.59367220(-1)	1.176436(-2)
a_{21}	9.53252754(4)	-4.19874548(-2)	-
a_{-12}	-2.16338828(4)	-	-
a_{02}	3.18311293(4)	-2.83560129(1)	-
a_{12}	-8.18603449(3)	1.64892143(1)	-
a_{22}	8.37564742(2)	7.19542232	6.921721(-2)
C_4^Y	-	-9.43594504(-4)	-
C_6^Y	6.42295222(1)	1.76276088(-1)	-1.949525(-2)
C_8^Y	1.50345262(3)	3.99787449(-1)	-4.8877359(-1)
C_{10}^Y	4.9033(4)	-	-
C_{12}^Y	1.828012(6)	-	-
C_{14}^Y	8.1913453(7)	-	-
C_{16}^Y	4.294913366(9)	-	-

TABLE II: Parameters of analytic fits to the $V_{\rm Y}(R)$ potentials, ${\rm Y} \in \{{\rm BO}, {\rm rel}, {\rm QED}\}$, defined in Eqs. (17), (20), and (22). The symbol A(p) means $A \times 10^p$.

B. Relativistic potential

The relativistic correction to the interaction energy was fitted using the analytic formula

$$V_{\rm rel}(R) = \sum_{j=1}^{2} \sum_{i=0}^{2} a_{ij} R^{i} e^{-\alpha_{j}R} - \sum_{k=2}^{4} \frac{C_{2k}^{\rm rel} f_{2k}(\eta R)}{R^{2k}},\tag{20}$$

where a_{ij} , α_i , and η are adjustable parameters. As no values of the relativistic asymptotic constants for the argon dimer have been published to date, the C_n^{rel} coefficients were also treated as fitting parameters. We restricted the asymptotic expansion to only three leading terms, with coefficients C_4^{rel} , C_6^{rel} , and C_8^{rel} , to reduce the possibility of over-fitting.

In the fitting of $V_{\rm rel}(R)$, we imposed only one constraint on the values of adjustable parameters,

$$V_{\rm rel}(0) = (E_{\rm rel}^{\rm Kr} - 2E_{\rm rel}^{\rm Ar}),$$
 (21)

which arises from the united-atom limit. The value of $(E_{\rm rel}^{\rm Kr} - 2E_{\rm rel}^{\rm Ar}) = -31.91275$ a.u. was calculated at the CCSDT level of theory with the fully uncontracted aug-cc-pV5Z basis set using the CFOUR program. This value does not include the orbit-orbit correction which is not available in the CFOUR code. The fitting procedure was performed as described is Sec. III A. The mean absolute error of our final fit is $0.05 \sigma_{\rm rel}$, see Fig. 5. The determined parameters of the $V_{\rm rel}(R)$ potential are reported in Table II.

To allow for a direct comparison of our results with the previous work of Patkowski and Szalewicz [19], we additionally constructed an analytic fit of the Cowan–Griffin correction alone, $V_{\rm CG}(R)$. The functional form of $V_{\rm CG}(R)$ is similar to that in Eq. (20) but the R^{-4} term is absent as it arises from the orbit-orbit interaction that is missing in the Cowan–Griffin theory.

C. QED potential

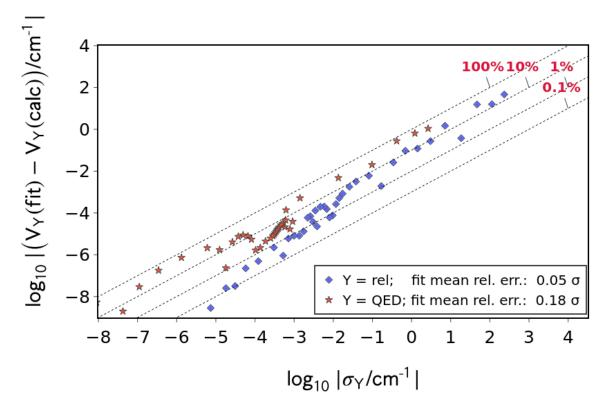
The QED correction to the interaction energy was fitted using a model function

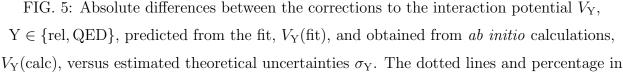
$$V_{\text{QED}}(R) = (a_{01} + a_{11}R)e^{-\alpha_1 R} + a_{22}R^2 e^{-\alpha_2 R} - \sum_{k=3}^4 \frac{C_{2k}^{\text{QED}} f_{2k}(\eta R)}{R^{2k}},$$
(22)

where a_{01} , a_{11} , a_{22} , α_1 , α_2 , η , C_6^{QED} , and C_8^{QED} are all adjustable parameters. No constraints on their values were imposed during the fitting procedure. The mean absolute error of the final fit is $0.18 \sigma_{\text{QED}}$, see Fig. 5. The determined parameters of the $V_{\text{QED}}(R)$ potential are shown in Table II.

D. Long-range retardation of the potential

In the region where the internuclear distances become very large, the retardation of the electromagnetic radiation has to be taken into account. According to the theory of Casimir





the legend correspond to relative errors with respect to the estimated uncertainty

$$(1\sigma_{\rm Y} = 100\%).$$

and Polder [78], the retarded pair potential for the argom dimer for large R is given by

$$V_{\rm CP}(R) = -\frac{1}{\pi R^6} \int_0^\infty [\alpha_1(i\omega)]^2 e^{-2\alpha\omega R} P(\alpha\omega R) \, d\omega, \qquad (23)$$

where $\alpha_1(i\omega)$ is the dynamic dipole polarizability of the argon atom at an imaginary frequency $i\omega$ and $P(x) = x^4 + 2x^3 + 5x^2 + 6x + 3$. Performing the expansion of $V_{\rm CP}(R)$ for a fixed R in powers of α through the α^3 terms one obtains [68, 69]

$$V_{\rm CP}(R) = -\frac{C_6}{R^6} - \frac{C_4}{R^4} - \frac{C_3}{R^3} + \mathcal{O}(\alpha^4), \qquad (24)$$

where the consecutive terms on the right-hand-side of Eq. (24) represent the leading terms in the asymptotic expansion (in R^{-1}) of the BO potential, the orbit-orbit contribution to the α^2 relativistic correction, and the Araki–Sucher contribution to the α^3 QED correction, respectively. The appropriate powers of α are included in the definitions of the asymptotic constants C_6 , C_4 , and C_3 , which can be found in Refs. [68, 69]. In particular, the formula for the C_3 constant for the argon dimer reads

$$C_3 = \frac{7\alpha^3}{6\pi} 18^2,$$
 (25)

where the factor 18^2 comes from the nuclear charge. At large R, the Casimir–Polder potential $V_{\rm CP}(R)$ behaves as [68, 78]

$$V_{\rm CP}(R) = -\frac{K_7}{R^7} + \mathcal{O}(R^{-9}), \qquad (26)$$

where

$$K_7 = \frac{23}{4\pi\alpha} [\alpha_1(0)]^2.$$
(27)

As a result, the dominant effect of the retardation is to switch the usual London's R^{-6} long-range decay of the interaction energy to the R^{-7} form.

Following the approach developed in the study of the helium dimer and presented in Refs. [79–81], we introduce the effects of retardation to the potential through an additive correction $\delta V_{\text{ret}}(R)$. Our total interaction potential of the argon dimer, V(R), is thus defined as a sum

$$V(R) = V_{\rm BO}(R) + V_{\rm rel}(R) + V_{\rm QED}(R) + \delta V_{\rm ret}(R), \qquad (28)$$

where

$$\delta V_{\rm ret}(R) = V_{\rm CP}(R) + \frac{C_6}{R^6} + \frac{C_4}{R^4}.$$
(29)

This particular form of the retardation correction is a consequence of the fact that we explicitly include both the BO interaction energy and the orbit-orbit correction in our *ab initio* data, and the leading terms in the asymptotic expansion of these interactions are present in $V_{\rm BO}(R)$ and $V_{\rm rel}(R)$, respectively. Therefore, $-C_6/R^6 - C_4/R^4$ must be subtracted from $V_{\rm CP}(R)$ to prevent double counting, see Eq. (24). Moreover, although our $V_{\rm QED}(R)$ potential does not include the Araki–Sucher correction, its leading asymptotic term, $-C_3/R^3$, is taken into account for small and intermediate internuclear distances when the retardation correction is applied. It must be pointed out that the addition of $\delta V_{\rm ret}(R)$ does not entirely eliminate all unphysical long-range terms from our potential. The very small R^{-6} terms in $V_{\rm rel}(R)$ and $V_{\rm QED}(R)$ can be eliminated at large R using the relativistic extension of the Casimir–Polder theory proposed by Pachucki [69]. However, this is not expected to impact the potential V(R) in the physically relevant range of distances, and was not attempted.

TABLE III: Parameters of the rational fit to the retardation factor g(R) defined in Eq. (31). The symbol A(p) means $A \times 10^p$.

i	A_i	B_i
1	3.064827731712776(-1)	3.064827731712776(-1)
2	4.843969950480238(-3)	4.858660928580025(-3)
3	7.793815409352866(-6)	1.156839432134599(-5)
4	1.031221966985517(-14)	1.670845939899731(-8)
5	4.204140311858030(-12)	2.151070686307512(-17)
6	-	8.769598859882065(-15)

The Casimir–Polder potential can be conveniently represented through the retardation factor g(R) defined as [79, 80]

$$V_{\rm CP}(R) = -g(R)\frac{C_6}{R^6}.$$
(30)

We calculated the values of g(R) according to Eq. (23) for 100 internuclear distances within the interval $0 \le R \le 250$ a.u. using dipole polarizabilities $\alpha_1(i\omega)$ from Ref. [71] and $C_6 =$ 64.30 a.u. derived from the same data. The retardation factor was then fitted using a rational function of the form

$$g(R) = \frac{1 + \sum_{i=1}^{5} A_i R^i}{1 + \sum_{i=1}^{6} B_i R^i},$$
(31)

where B_i are the only adjustable parameters. The parameters A_i are constrained in order to assure the correct behavior of $V_{\rm CP}(R)$ at both $R \to 0$ and $R \to \infty$ limits, defined by Eqs. (24) and (26), respectively. The resulting constraints have the following form:

$$A_1 = B_1, \tag{32}$$

$$A_2 = B_2 + \frac{C_4}{C_6},\tag{33}$$

$$A_3 = B_3 + B_1 \frac{C_4}{C_6} + \frac{C_3}{C_6},\tag{34}$$

$$A_4 = B_5 \frac{K_7}{C_6},\tag{35}$$

$$A_5 = B_6 \frac{K_7}{C_6}.$$
 (36)

In the calculations, summarized in Table III, we used the exact value of C_3 defined in Eq. (25) and the value of K_7 , Eq. (27), computed using the static polarizability of the argon

atom, $\alpha_1(0) = 11.08$ a.u., from Ref. [71]. The constants C_6 and C_4 were approximated by the coefficients C_6^{BO} and C_4^{rel} obtained from fitting of the potentials $V_{\text{BO}}(R)$ and $V_{\text{rel}}(R)$, respectively, described in the previous sections. Exactly the same values of C_6 and C_4 must then be used in Eqs. (29) and (30) to construct the retardation correction, $\delta V_{\text{ret}}(R)$, which is added to the sum of unretarded potentials according to Eq. (28).

In practical implementation, it is advantageous to incorporate the effect of adding $\delta V_{\rm ret}(R)$ directly into the functional form of the remaining components of V(R), rather than calculating $\delta V_{\rm ret}(R)$ separately. In this way, a possible loss of numerical accuracy for large internuclear distances is prevented when two contributions of a similar magnitude but of opposite signs cancel out to a large extent. This cancellation occurs between the unretarded potential and the retardation correction which both vanish as R^{-4} , but their sum forming the retarded potential V(R) vanishes at a significantly faster rate with R. To this end, we first introduce a complementary damping function $\tilde{f}_n(x)$ defined as

$$\tilde{f}_n(x) = f_n(x) - 1 = -e^{-x} \sum_{i=0}^n \frac{x^i}{i!},$$
(37)

which vanishes when x goes to infinity. The potentials are then modified as follows:

- the term $-f_7(\eta R) C_6^{\text{BO}}/R^6$ in $V_{\text{BO}}(R)$ from Eq. (17) is replaced by $-(g(R) + \tilde{f}_7(\eta R)) C_6^{\text{BO}}/R^6$,
- the term $-f_4(\eta R) C_4^{\text{rel}}/R^4$ in $V_{\text{rel}}(R)$ from Eq. (20) is replaced by $-\tilde{f}_4(\eta R) C_4^{\text{rel}}/R^4$.

Note that these modifications necessitate no changes to the fitting parameters in the potentials $V_{\rm BO}(R)$ and $V_{\rm rel}(R)$.

E. Fit of the local uncertainties

In order to estimate the uncertainties of physical properties of the argon gas calculated using our potential, we generated fits for functions $\sigma_Y(R)$, $Y \in \{BO, rel\}$, representing the uncertainties of the potentials $V_Y(R)$ due to the uncertainties of the *ab initio* calculations. The estimated uncertainties of the QED correction can be safely neglected as they are much smaller than the uncertainties of both the BO interaction energy and the relativistic correction. The exact value of the potential $V_Y(R)$ is expected to be contained within the range $V_Y(R) \pm \sigma_Y(R)$ with probability corresponding to k = 2 coverage. Note that the functions $\sigma_Y(R)$ are not intended to precisely fit the estimated *ab initio* uncertainties but rather to follow general trends in their behavior as functions of the internuclear distance, additionally providing upper bounds for the calculated data. The uncertainty function $\sigma(R)$ of the total interaction potential V(R) is obtained by summing squares of the uncertainties $\sigma_{\rm BO}(R)$ and $\sigma_{\rm rel}(R)$ and taking the square root.

The analytic form of the functions $\sigma_{\rm Y}(R)$ used in the fitting reads

$$\sigma_{\rm Y}(R) = s_0 \, e^{-\alpha_0 R} + \sum_{i=1}^3 s_i \, e^{-\alpha_i R^2},\tag{38}$$

where s_0 , s_i , and α_i are adjustable parameters, and α_0 is fixed $[\alpha_0 = 1.9 \text{ for } \sigma_{BO}(R)]$ and $\alpha_0 = 1.05 \text{ for } \sigma_{rel}(R)$ to provide a baseline for the long-range decay of the uncertainty. The fitting procedure was performed using the standard least-squares method applied to a reduced set of data points obtained by discarding points where the value of the calculated uncertainty was significantly smaller than for two closest neighboring points. The average ratio of the uncertainty predicted from $\sigma_Y(R)$ to the actual uncertainty of the *ab initio* data is 1.08 for $\sigma_{BO}(R)$ and 1.17 for $\sigma_{rel}(R)$. The median of this ratio is 1.16 for both fits. The determined parameters of the $\sigma_Y(R)$ functions are shown in Table IV.

A numerical implementation of all functions discussed in this section, namely $V_Y(R)$, Y \in {BO, rel, QED}, and $\sigma_Y(R)$, Y \in {BO, rel}, can be found in Supplemental Material [53] as a Fortran 2008 program.

IV. COMPUTATIONAL METHODS

A. Nuclear dynamics calculations

To calculate the spectroscopic and thermophysical properties of the argon dimer, one has to solve the radial nuclear Schrödinger equation

$$\left[\frac{d^2}{dR^2} - \frac{l(l+1)}{R^2} + \frac{2\mu_a}{\hbar^2} (E - U(R))\right] \chi_l(R) = 0,$$
(39)

where l is the rotational quantum number, U(R) is the electronic interaction potential, and μ_a is the reduced mass of the system calculated using atomic masses. In the case of the ⁴⁰Ar₂ molecule, the latter quantity is equal to $\mu_a = 36\,423.5\,m_e$ [82, 83]. For E < 0, the solutions $\chi_l(R)$ that fulfill appropriate boundary conditions are the radial wave functions of bound rovibrational states of the molecule and the corresponding values of E are the binding

	Y = BO	Y = rel
$lpha_0$	1.9	1.05
α_1	6.81313900(-1)	1.16451516(-2)
α_2	5.76343421(-3)	2.58221232(-1)
$lpha_3$	2.56907367(-2)	2.00658289(-3)
<i>s</i> ₀	6.29130076(-1)	6.76919448(-5)
s_1	9.85423065(-1)	1.95220703(-8)
s_2	2.56799977(-8)	1.89517999(-3)
<i>S</i> 3	2.93856722(-6)	6.75730842(-10)

TABLE IV: Parameters of the uncertainty functions $\sigma_{\rm Y}(R)$, ${\rm Y} \in \{{\rm BO, rel}\}$, defined in Eq. (38). The symbol A(p) means $A \times 10^p$.

energies denoted $E_{v,l}$, where v is the vibrational quantum number. The binding energies may be found, for example, through the bisection of the energy variable. For arbitrary E > 0, the function $\chi_l(R)$ represents the scattering state and E is the relative collision energy of the system. The wave function of any scattering state asymptotically approaches the free-particle solution [84]

$$\chi_l(R) \approx R \big(j_l \big(\kappa R \big) - y_l(\kappa R) \tan \delta_l(E) \big), \tag{40}$$

where $\kappa = \sqrt{2\mu_a E}/\hbar$, $j_l(x)$ and $y_l(x)$ are the spherical Bessel functions of the first and second kind, respectively, and $\delta_l(E)$ is the phase shift.

Several numerical approaches are available to solve second-order differential equations such as Eq. (39). One of the most common techniques is the Numerov integration method [85–87], in particular its renormalized form [88] which is employed in this work. The wave function obtained by the traditional Numerov method can grow exponentially in the classically-forbidden regions which is numerically problematic. However, in the renormalized Numerov method one propagates the ratio of the values of the wave function at two consecutive grid points. This ratio is, in practice, bounded and hence the problem of the exponential growth is eliminated. However, this comes at a price of losing the correct normalization of the wave function which must be restored afterwards. Another advantage of the renormalized Numerov method is the direct access to the quantity $\chi'_l(R)/\chi_l(R)$ required in the calculation of phase shifts discussed in Sec. IV D.

B. Second pressure and acoustic virial coefficients

The second virial coefficient B(T) can be expressed as a sum of three distinct parts [8, 89]

$$B(T) = B_{\text{ideal}}(T) + B_{\text{bound}}(T) + B_{\text{thermal}}(T), \qquad (41)$$

where $B_{\text{ideal}}(T)$ is the ideal gas contribution, $B_{\text{bound}}(T)$ is the contribution from the bound rovibrational states of the dimer, and $B_{\text{thermal}}(T)$ is the atom-atom scattering contribution. For the gas of bosonic ⁴⁰Ar atoms with zero nuclear spin, these contributions are defined as

$$B_{\text{ideal}}(T) = -\frac{\Lambda(T)^3}{16},\tag{42}$$

$$B_{\text{bound}}(T) = -\Lambda(T)^3 \sum_{v,l}^{l \text{ even}} (2l+1) \left(e^{-E_{v,l}/k_{\text{B}}T} - 1 \right), \tag{43}$$

$$B_{\text{thermal}}(T) = -\frac{\Lambda(T)^3}{\pi k_{\text{B}}T} \int_0^\infty e^{-E/k_{\text{B}}T} S(E) \ dE, \tag{44}$$

where

$$\Lambda(T) = \frac{h}{\sqrt{2\pi\mu_a k_{\rm B}T}},\tag{45}$$

and

$$S(E) = \sum_{l}^{l \text{ even}} (2l+1) \,\delta_l(E).$$
(46)

The second acoustic virial coefficient $\beta(T)$ is defined using B(T) and its first and second derivatives with respect to the temperature [8]

$$\beta(T) = 2B(T) + 2(\gamma_0 - 1)TB'(T) + \frac{(\gamma_0 - 1)^2}{\gamma_0}T^2B''(T),$$
(47)

where γ_0 is the heat capacity ratio ($\gamma_0 = 5/3$ for a monatomic gas).

C. Transport properties

The transport coefficients can be obtained using the Chapman–Enskog method applied to the Boltzmann equation [90, 91] with the help of the Sonine polynomial expansions as described in detail in Refs. [92–94]. In this work, we consider two transport coefficients, namely the thermal conductivity, $\lambda(T)$, and the viscosity, $\eta(T)$. In the framework of Chapman and Enskog, the formula for the thermal conductivity is given by

$$\lambda(T) = \frac{75}{64} \frac{k_{\rm B}h}{2\mu_a \Lambda(T)} \frac{f_{\lambda}^{(m)}}{\Omega^{(2,2)}(T)},\tag{48}$$

and for the viscosity by

$$\eta(T) = \frac{5}{16} \frac{h}{\Lambda(T)} \frac{f_{\eta}^{(m)}}{\Omega^{(2,2)}(T)},\tag{49}$$

where $\Lambda(T)$ is defined in Eq. (45) and $\Omega^{(2,2)}(T)$ is the collision integral of the order (2,2). In general, the integrals $\Omega^{(n,s)}(T)$ are defined as

$$\Omega^{(n,s)}(T) = \frac{(n+1)}{n(s+1)!(k_{\rm B}T)^{s+2}} \times \int_0^\infty Q^{(n)}(E) e^{-E/k_{\rm B}T} E^{s+1} dE,$$
(50)

and depend on the quantum collision cross-sections

$$Q^{(n)}(E) = \frac{8\pi}{\kappa^2} \sum_{l}^{l \text{ even } \lfloor (n-1)/2 \rfloor} \sum_{j=0}^{\lfloor (n-1)/2 \rfloor} \sum_{k=0}^{l} \sum_{l=0}^{l} \sum_{j=0}^{l} \sum_{k=0}^{l} \sum_{l=0}^{l} \sum_{j=0}^{l} \sum_{k=0}^{l} \sum_{l=0}^{l} \sum_{j=0}^{l} \sum_{k=0}^{l} \sum_{j=0}^{l} \sum_{k=0}^{l} \sum_{l=0}^{l} \sum_{j=0}^{l} \sum_{k=0}^{l} \sum_{j=0}^{l} \sum_{k=0}^{l} \sum_{j=0}^{l} \sum_{j=0}^{l} \sum_{k=0}^{l} \sum_{j=0}^{l} \sum_{j=0}^{l} \sum_{k=0}^{l} \sum_{j=0}^{l} \sum_{j=0}^{l$$

where $\lfloor x \rfloor$ denotes the floor function and the coefficients $C_{lj}^{(n)}$ can be found in Refs. [95, 96]. $f_{\lambda}^{(m)}$ and $f_{\eta}^{(m)}$ appearing in Eqs. (48) and (49) are correction factors representing *m*-th order approximations of the kinetic theory [8]. In the first-order approximation we have $f_{\lambda}^{(1)} = f_{\eta}^{(1)} = 1$, and higher-order approximations are close to this value. In general, $f_{\lambda}^{(m)}$ and $f_{\eta}^{(m)}$ depend on the collision integrals $\Omega^{(n,s)}(T)$; explicit expressions can be found in Ref. [97]. We employ the fifth-order approximation in this work.

D. Phase shifts calculations

Calculations of the thermophysical properties require the knowledge of two quantities: S(E) defined in Eq. (46) and $Q^{(n)}(E)$ defined in Eq. (51). Both are expressed in terms of phase shifts $\delta_l(E)$ which are calculated according to the procedure described in this section.

Using the asymptotic form of the scattering wave function, Eq. (40), phase shifts can be obtained as a limit [84]

$$\delta_l(E) = \lim_{R \to \infty} \delta_l(E, R), \tag{52}$$

where

$$\tan \delta_l(E,R) = \frac{\kappa j_l'(\kappa R) - \gamma_l(R) j_l(\kappa R)}{\kappa y_l'(\kappa R) - \gamma_l(R) y_l(\kappa R)},\tag{53}$$

and $\gamma_l(R)$ is calculated from the solution to Eq. (39) as

$$\gamma_l(R) = \frac{\chi_l'(R)}{\chi_l(R)} - \frac{1}{R}.$$
(54)

Due to the periodic nature of the tangent function, from Eq. (53) we have direct access only to principal values of the phase shifts that are always within the interval $[-\pi/2, \pi/2]$. This is sufficient for the calculation of $Q^{(n)}(E)$, but absolute phase shifts are needed to construct S(E). The absolute values may, however, differ from the principal values by an integer multiple of the period length $k\pi$, where k is unknown. In order to find the appropriate value of k, we assume that $\delta_l(E, R)$ is a continuous function of R with the initial value $\delta_l(E, 0) = 0$, i.e., we assume that k = 0 for R = 0. Starting from this condition, $\tan \delta_l(E, R)$ is calculated increasing the internuclear distance in small steps, ΔR . When $\tan \delta_l(E, R)$ experiences a jump from positive to negative values at two consecutive R, indicating that the period boundary has been crossed, the current value of k is increased by one. The opposite procedure is applied, i.e., k is decreased by one, when $\tan \delta_l(E, R)$ jumps from negative to positive values. Alternative approaches to calculating the absolute phase shifts have been given in Refs. [98–100].

Initially, we performed calculations using the integration step equal to $\Delta R = 0.5 E^{-1/3} \times 10^{-6}$ a.u. This step size is sufficient in the case of s-wave phase shifts for small energies $E < 10^{-8}$ a.u. However, it becomes too large to identify in a reliable way all sign changes of $\delta_l(E, R)$ for states with l > 0. In this case the integration step should be at least two orders of magnitude smaller than for l = 0. This makes the approach described above impractical for routine calculations. For this reason, the actual calculations were carried through the method described in Ref. [98] with the step size given above. For energies $E > 10^{-3}$ a.u. the step size was increased by an order of magnitude to speed up the calculations, as in this energy regime the results are much less sensitive to the value of this parameter.

The calculations of S(E) were carried out for 250 values of energy distributed logarithmically within the range from 10^{-11} to 1 a.u. For each energy, the absolute phase shifts were calculated until the relative contribution of a particular l in Eq. (46) was smaller than 10^{-8} . If contributions from $l > 16\,000$ were still significant, the Born approximation

$$\tan \delta_l(E) \approx \frac{24\pi \mu_a^3 C_6 E^2}{(2l-3)(2l-1)(2l+1)(2l+3)(2l+5)},\tag{55}$$

was used to calculate the remaining terms necessary to reach the threshold. The quantity C_6 in Eq. (55) denotes the total asymptotic coefficient of the interaction potential, i.e., including the BO, relativistic, and QED contributions. The Born approximation was required for energies $E > 10^{-3}$ a.u., where S(E) is negative. For lower energies, angular momenta up to about $l = 8\,000$ were sufficient.

The original grid of 250 energies was not fine enough to properly describe the collision cross-sections $Q^{(n)}(E)$ as their behavior is less regular than that of S(E). Therefore, we created an additional set of 12 000 energies distributed non-uniformly according to

$$E_m/K = 2(1.0005^m - 1), \quad m \in \{1, \cdots, 12\,000\}.$$
 (56)

For each energy, the summation in Eq. (51) was truncated when the relative contribution from a given l was smaller than 10^{-12} . The contributions to $Q^{(n)}(E)$ decay much faster with increasing l than in the case of S(E), so $l \approx 700$, on average, was sufficient to reach this threshold with the exception of higher energies for which $l \approx 1700$ was necessary.

Calculated values of S(E) and $Q^{(n)}(E)$, n = 2, 4, 6, can be found in Supplemental Material [53].

E. Uncertainty estimation

The final values of the pressure and acoustic virial coefficients were calculated using binding energies and the S(E) function obtained by solving Eq. (39) with U(R) = V(R), where V(R) is the total potential defined in Eq. (28). The uncertainties of B(T) and $\beta(T)$ were estimated as half of the absolute difference between the results calculated with $U(R) = V(R) \pm \sigma(R)$, where $\sigma(R)$ is the potential uncertainty function discussed in Sec. III E. This method of estimating the uncertainties will be further referred to as the " $\pm \sigma$ " approach.

Calculation of the transport properties consists of two major steps. In the first step, the collision cross-sections $Q^{(n)}(E)$ are obtained from the solutions to Eq. (39). Next, the $\Omega^{(n,s)}(T)$ integrals are generated from $Q^{(n)}(E)$ and transport properties are calculated using these integrals. The final values of transport properties were calculated using $\Omega^{(n,s)}(T)$ generated from the collision cross-sections $Q_0^{(n)}(E)$ obtained using U(R) = V(R) in Eq. (39). In the spirit of the " $\pm \sigma$ " approach, the uncertainties of the transport properties may be estimated from the results of two separate calculations. In the first calculations, $\Omega^{(n,s)}(T)$ are generated from the collision cross-sections $Q_{+}^{(n)}(E)$ obtained with $U(R) = V(R) + \sigma(R)$. In the second, the procedure starts with the collision cross-sections $Q_{-}^{(n)}(E)$ obtained with $U(R) = V(R) - \sigma(R)$. It is known, however, that this approach leads to artificial underestimation of the uncertainties [101]. In this work, we propose an alternative approach to avoid the underestimation of uncertainties in calculation of transport properties.

We found that the problem originates from the interplay between the behavior of the collision cross-sections as functions of the energy on the one side, and their dependence on the form of the potential U(R) used in Eq. (39) on the other side. In some energy regions the collision cross-sections $Q_0^{(n)}(E)$ are slightly smaller than $Q_+^{(n)}(E)$ but lie above $Q_-^{(n)}(E)$. This ordering is switched in other regions, see Fig. 6 for a representative example. The $\Omega^{(n,s)}(T)$ integrals defined in Eq. (50) are essentially weighted integrals of $Q^{(n)}(E)$ with the weight function $e^{-x}x^{s+1}dx$, where $x = E/k_{\rm B}T$. For any given temperature, this weight function is non-negligible on a large energy interval that includes several regions where $Q_+^{(n)}(E) < Q_0^{(n)}(E) < Q_-^{(n)}(E)$ or the other way around. When $Q_+^{(n)}(E)$, $Q_0^{(n)}(E)$, and $Q_-^{(n)}(E)$ are integrated to give the corresponding estimates of $\Omega^{(n,s)}(T)$, these oscillations between $Q_+^{(n)}(E)$ and $Q_-^{(n)}(E)$ artificially cancel out. This leads to unreasonably small differences between the values of $\Omega^{(n,s)}(T)$ obtained with $Q_+^{(n)}(E)$, $Q_0^{(n)}(E)$, and $Q_-^{(n)}(E)$, making the " $\pm \sigma$ " approach unsuitable to estimate the uncertainty of $\Omega^{(n,s)}(T)$ and, finally, the transport properties.

To ameliorate this problem, one has to change the definition of the uncertainties of $Q^{(n)}(E)$ in the evaluation of $\Omega^{(n,s)}(T)$. We propose the following strategy comprising three steps:

- use $Q_{\max}^{(n)}(E) = \max(Q_0^{(n)}(E), Q_+^{(n)}(E), Q_-^{(n)}(E))$ in evaluation of Eq. (50) to obtain the upper bound of $\Omega^{(n,s)}(T)$;
- use $Q_{\min}^{(n)}(E) = \min(Q_0^{(n)}(E), Q_+^{(n)}(E), Q_-^{(n)}(E))$ in evaluation of Eq. (50) to obtain the lower bound of $\Omega^{(n,s)}(T)$;
- the uncertainties of the transport properties are estimated as half of the difference between the results obtained with the upper and lower bounds of $\Omega^{(n,s)}(T)$.

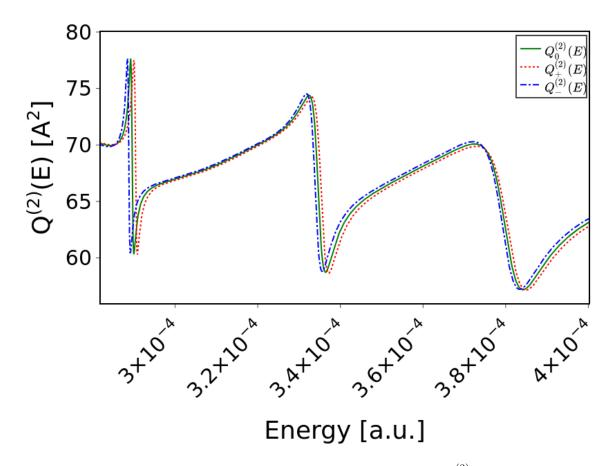


FIG. 6: Comparison of the quantum collision cross-section $Q_0^{(2)}(E)$ of the argon dimer calculated using the V(R) potential and the collision cross-sections $Q_{\pm}^{(2)}(E)$ calculated using the perturbed potentials $V(R) \pm \sigma(R)$.

This strategy, further referred to as the "max/min Q" approach, leads to much more conservative estimates of the uncertainty and removes the problem of artificially small uncertainties for some temperatures. In Sec. V C we compare the uncertainties of the transport properties obtained with " $\pm \sigma$ " and "max/min Q" approaches.

V. RESULTS AND DISCUSSION

A. Spectroscopic parameters

In Table V we collect spectroscopic parameters of the argon dimer calculated using our potential. The results were obtained at three levels of theory, differing in the treatment of

TABLE V: Comparison of spectroscopic parameters and binding energies of l = 0vibrational states of the argon dimer supported by various theoretical potentials and determined from experiment. The position of the minimum R_e is in angstrom and the depth of the potential well D_e , the rotational constant B_0 , the centrifugal-distortion constant D_0 , and the energy levels are in cm⁻¹. The values in parentheses are uncertainties of the rightmost digits.

	Patkowski 2010	kowski 2010 Song 2019 This work, form of the potential $U(R)$ in Eq. (39)				
	Ref. [19]	Ref. [21]	$V_{\rm BO} + V_{\rm CG}$	$V_{\rm BO} + V_{\rm rel} + \delta V_{\rm ret}$	V in Eq. (28)	_
R_e	3.762^{a}	3.761	3.7634(14)	3.7639(14)	3.7640(14)	$3.761(3)^{b}$
D_e	-99.351^{a}	-99.60	-99.28(37)	-99.24(37)	-99.20(37)	$-99.2(10)^{b}$
$B_0^{\mathbf{c}}$	$0.057589^{\rm d}$	0.057580	0.057560(45)	0.057546(45)	0.057543(46)	0.057611(4)
$10^6 \times D_0^{\rm c}$	1.03^{d}	0.99	1.04(1)	1.04(1)	1.04(1)	$1.03(2)^{d}$
v = 0	-84.53458^{e}	-84.40	-84.50(34)	-84.46(34)	-84.43(34)	$-84.47(1)^{b}$
v = 1	$-58.85674^{\rm e}$	-58.25	-58.86(29)	-58.83(29)	-58.80(29)	$-58.78(1)^{b}$
v = 2	-38.36106^{e}	-37.61	-38.38(24)	-38.35(24)	-38.33(24)	$-38.20(2)^{b}$
v = 3	-22.85141^{e}	-22.18	-22.86(19)	-22.84(19)	-22.82(19)	$-22.62(2)^{b}$
v = 4	-11.97942^{e}	-11.51	-11.98(13)	-11.96(13)	-11.95(13)	$-11.71(3)^{b}$
v = 5	-5.17193^{e}	-4.91	-5.17(8)	-5.15(8)	-5.15(8)	$-4.87(7)^{b}$
v = 6	$-1.59539^{\rm e}$	-1.48	-1.60(4)	-1.59(4)	-1.58(4)	-
v = 7	$-0.22722^{\rm e}$	-0.20	-0.23(1)	-0.22(1)	-0.22(1)	-
v = 8	-0.20186×10^{-6} e,f	-	$[-2\times 10^{-6}]^{\rm g}$	$[-6\times 10^{-6}]^{\rm g}$	$[-6\times 10^{-6}]^{\rm g}$	-

^a Taken from Ref. [19]

^b Taken from Ref. [24]

^c Rotational and centrifugal-distortion constants were obtained from fitting of the lowest v = 0 rotational

states up to l = 14.

^d Taken from Ref. [25]

^e Taken from Ref. [26]

 $^{\rm f}$ From our calculations the energy is $-3.9\times 10^{-6}~{\rm cm}^{-1}.$

^g The potential U(R) does not support the ninth vibrational state. The value in square brackets was

obtained using $U(R) - \sigma(R)$, where $\sigma(R)$ is the uncertainty function.

the post-BO effects:

- using only the Cowan–Griffin one-electron relativistic correction;
- using the complete Breit–Pauli Hamiltonian including the two-electron terms;
- same as the above with addition of the QED correction.

The retardation effects were included at the last two levels and the uncertainties of the calculated quantities were obtained in all three cases using the uncertainty function $\sigma(R)$ discussed in Sec. III E. For comparison, we also provide corresponding results for two potentials taken from the literature – the *ab initio* potential of Patkowski and Szalewicz [19] and the empirical potential of Song and Yang [21]. The experimental results [24, 25] are also given. The energies of all rovibrational states supported by our total potential can be found in Supplemental Material [53].

The theoretical potentials considered in Table V agree on the location of the minimum of the potential well at around R = 3.76 Å and on its depth in the range between -99.6and -99.2 cm⁻¹. All results are within error bounds of the experimental determination from Ref. [24]. By contrast, theoretical rotational constants are outside very narrow error bounds of the experimental value from Ref. [25] but the relative differences do not exceed 0.12%. Experimental error bars of the centrifugal-distortion constant are much wider and only empirical potential of Song and Yang [21] fails to reproduce the experimental value. The energies of rotationless vibrational levels supported by each potential are close to available experimental data. Comparing the results obtained at different levels of accounting for the post-BO effects, it is seen that inclusion of the two-electron relativistic terms and retardation effects improves the agreement with the experiment. When the QED correction is added, the energies predicted using our potential are the closest to the experimental values for v = 1-3.

We obtained at least eight bound vibrational states with each potential, while the ninth bound state was observed only with the potential of Patkowski and Szalewicz [19]. Nevertheless, based on the estimated uncertainty of our data, we cannot rule out the possibility that the ninth bound state exists. It appears when our potential is modified by subtracting the uncertainty function $\sigma(R)$, i.e., when the estimated lower-bound of our potential is used. Moreover, for the ninth state to appear, it is sufficient to subtract $0.3-0.4\sigma(R)$ when the description of the post-BO effects is restricted to the Cowan–Griffin correction alone, or TABLE VI: The results (in cm³ mol⁻¹) obtained in this work from quantum-mechanical calculations of the second pressure virial coefficient $B_{qm}(T)$ and the second acoustic virial

coefficient $\beta_{qm}(T)$. The values in parentheses represent uncertainties of the rightmost digits. Also shown are relative deviations of the semiclassical results taken from Refs. [102] and [3], and of the semiclassical results obtained using the potential from Ref. [22] and the

potential developed in this work, from the quantum-mechanical values $[\Delta B_{\rm scl} = (B_{\rm scl} - B_{\rm qm})/B_{\rm qm} \times 100\% \text{ and } \Delta\beta_{\rm scl} = (\beta_{\rm scl} - \beta_{\rm qm})/\beta_{\rm qm} \times 100\%].$

	$B_{\rm qm}(T)$	$\Delta B_{ m scl}(T)$			$\beta_{ m qm}(T)$		$_{\rm cl}(T)$		
T [K]		Ref. [102]	Ref. [3]	Ref. [22]	this work		Ref. [102]	Ref. [3]	Ref. $[22]$ this work
90	-220.9(16)	0.35%	0.18%	0.53%	0.01%	-228.3(20)	0.45%	0.18%	0.67%<0.01%
110	-152.6(11)	0.36%	0.18%	0.55%	< 0.01%	-144.3(13)	0.46%	0.20%	0.72%<0.01%
200	-47.68(43)	0.46%	0.23%	0.76%	< 0.01%	-23.69(53)	1.07%	0.49%	1.78% - 0.01%
280	-19.39(29)	0.73%	0.35%	1.24%	-0.01%	7.41(36)	-2.16%	-0.91%	-3.60%<0.01%
340	-8.15(24)	1.36%	0.64%	2.34%	-0.01%	19.49(30)	-0.63%	-0.24%	-1.04%<0.01%
500	7.08(16)	-0.98%	-0.40%	-1.66%	0.01%	35.31(21)	-0.21%	-0.05%	-0.31% < 0.01%

 $0.7-0.8\sigma(R)$ when the total potential is used. These observations suggest that in order to conclusively answer the question of how many rotationless vibrational levels are supported by the electronic ground state of the argon dimer, it is necessary to reduce the uncertainty of the *ab initio* data by a factor of at least two. However, the knowledge of the existence and precise position of the ninth vibrational state becomes important in the calculations of thermophysical properties of the argon gas only for temperatures well below 1 K, and is therefore irrelevant to the results discussed in the following sections.

B. Second pressure and acoustic virial coefficients

To the best of our knowledge, in this work we report the first fully quantum-mechanical calculations of the second virial coefficients of argon gas with rigorous error estimates. The results for a selected set of temperatures are presented in Table VI. The relative uncertainties of the calculated second virial coefficients are below 1.3% for all considered temperatures, except for the regions where the sign change occurs – at about 408 K for the second pressure

virial coefficient and 255 K for the second acoustic virial coefficient. The full set of calculated second pressure and acoustic virial coefficients can be found in Supplemental Material [53].

In Table VI and Fig. 7 we compare the results of our quantum-mechanical calculations with the values obtained using semiclassical approaches, including the results of Vogel *et al.* [102] calculated using the potential of Jäger *et al.* [17], the results of Moldover *et al.* [3] based on the potential of Patkowski and Szalewicz [19], and semiclassical results calculated using the quadratic Feynman–Hibbs method [103] with the potential of Deiters and Sadus [22] and the potential developed in this work. In Fig. 7 we also compare our data with selected experimental values. Recently, Myatt *et al.* [20] have consolidated and reevaluated available experimental results for several thermophysical properties of argon gas [104–152]. As older experimental determinations with more narrow error bars [134–137, 141, 145, 151, 153–160].

The experimental results are within estimated uncertainties of our quantum-mechanical calculations. It is worth to note that the experimental error bars are generally narrower than our uncertainty estimates – by a factor of 2-3 for the second pressure virial coefficient and by almost an order of magnitude in the case of the second acoustic virial coefficient. The main source of uncertainty in our calculations is the BO contribution to the pair potential taken from Refs. [18, 19], as other sources of error, resulting from the treatment of relativistic and QED effects used in this work, are negligible compared to the estimated theoretical uncertainties of BO energies.

Interestingly, the second acoustic virial coefficients obtained by Vogel *et al.* [102] from the potential of Jäger *et al.* [17] are almost identical to the experimental values. This is somewhat surprising as Jäger *et al.* [17] performed their *ab initio* calculations at the same level of theory as Patkowski and Szalewicz [19] but employed smaller basis sets. Not surprisingly, the results of Moldover *et al.* are closer to ours as we share the same BO interaction energies from Ref. [19]. While Patkowski *et al.* [18, 19] provided uncertainty estimates for their *ab initio* energies at a discrete set of internuclear distances, no systematic uncertainty estimation of the analytic potential developed in Ref. [19] was given. Therefore, it is unknown how Moldover *et al.* [3] obtained their estimations of uncertainty, but their uncertainties generally agree with ours obtained using the " $\pm \sigma$ " approach. The results calculated from the simplified potential of Deiters and Sadus [22] that does not include any quantum contributions differ the most from our full quantum-mechanical values. Overall,

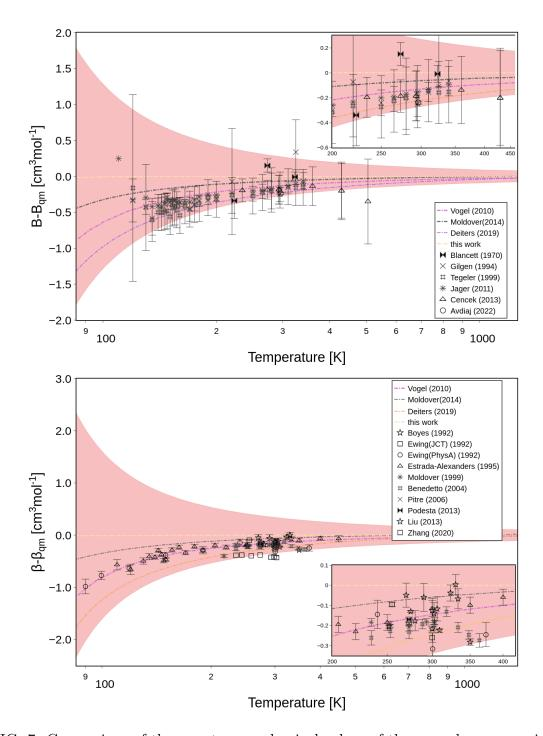


FIG. 7: Comparison of the quantum-mechanical values of the second pressure virial coefficient B_{qm}(T) (upper panel) and the second acoustic virial coefficient β_{qm}(T) (lower panel) obtained in this work with selected theoretical and experimental results.
Dash-dotted lines correspond to the semiclassical results taken from Refs. [102] and [3] and the semiclassical values obtained using the potential from Ref. [22] and the potential developed in this work. Points with error bars correspond to the experimental results taken from Refs. [134–137, 141, 145, 151, 153–160]. Red area represents the estimated uncertaint and uncertaint data.

all analyzed theoretical potentials lead to results that are within 2-3% of the experimental data within the temperature range where the second virial or acoustic coefficient change sign. For the remaining temperatures, the differences are well within 1%. Therefore, all theoretical potentials can be seen as quantitatively comparable. Nevertheless, only the potential developed in this work properly includes all relevant physical effects, some of which have been neglected in previous studies. We also provide an analytical fit of the uncertainty of the interaction potential which has not been reported in other theoretical works.

The semiclassical results obtained using our potential are almost equal to the quantummechanical ones. This suggests that the semiclassical calculations are sufficient for the accurate determination of the second pressure and acoustic virial coefficients of argon. Indeed, the relative deviations between the semiclassical and quantum-mechanical calculations are $\leq 0.02\%$ within the studied temperature range (30-4000 K). The deviations increase slightly for smaller temperatures but even at 30 K, i.e., way below the freezing point of argon (83.95 K), the deviation is $\approx 0.02\%$. We expect the same behavior for heavier noble gases such as krypton and xenon as their freezing points are much higher.

Using the semiclassical approach we also calculated the second virial coefficients of argon using other recent theoretical potentials from the literature [20, 21, 23] not shown in Table VI and Fig. 7. The values calculated using the potential of Myatt *et al.* [20] exhibits small deviations from our results and are well within estimated uncertainties of this work for most of the studied temperatures. By contrast, the values obtained using the potentials of Song and Yang [21] and Sheng *et al.* [23] deviate from our results by as much as 6-10% and 4-10%, respectively, i.e., they are well outside both our estimated uncertainties and the error bars of the newest experimental determinations. Therefore, although the latter potentials are able to accurately predict vibrational excitation energies of the argon dimer [23], they are not adequate for the calculations of the second pressure and acoustic virial coefficients.

C. Transport properties

As discussed in Sec. IV E, a rigorous and reliable estimation of the uncertainty of theoretical transport properties is a challenging task. In Fig. 8, we present the uncertainties of the viscosity calculated with our potential using three different methods: the simple " $\pm \sigma$ " approach, the modulated " $\pm \sigma$ " approach proposed by Hellmann and co-workers [13, 161, 162],

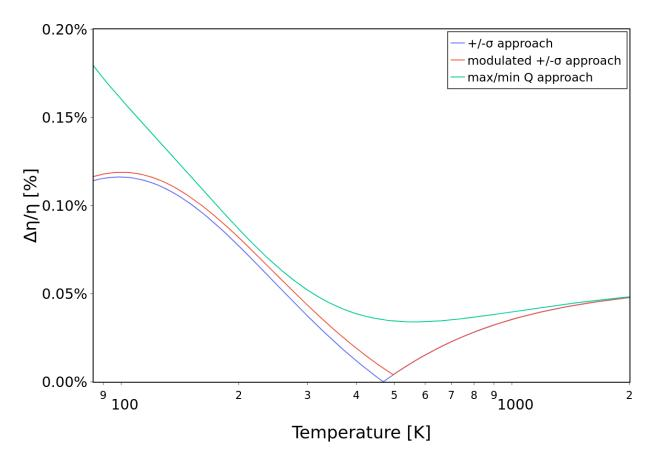


FIG. 8: Relative uncertainties of the viscosity estimated using various approaches.

and the "max/min Q" approach suggested in this work. The uncertainties calculated using the " $\pm \sigma$ " approach become close to zero for temperatures around 450 K which is an artifact. Analogous behavior is also observed in the theoretical results of Moldover *et al.* [3] at a similar temperature. The modulated " $\pm \sigma$ " approach partially fixes this problem, but the uncertainties are still underestimated in the vicinity of the artificial minimum of the curve. By contrast, in the "max/min Q" approach only a very shallow minimum is present. Moreover, while for high temperatures the "max/min Q" method provides almost identical results as both the simple and modulated " $\pm \sigma$ " methods, the uncertainties for low temperatures are about 1.6 times larger. This suggests that the latter methods may also underestimate the uncertainties for low temperatures.

The full set of calculated thermal conductivities and viscosities, together with their estimated uncertainties, can be found in Supplemental Material [53]. In Fig. 9 we compare the results of our quantum-mechanical calculations with the existing theoretical and experimental determinations. The theoretical values include the results from classical calculations of Vogel *et al.* [102] and Moldover *et al.* [3], and quantum-mechanical calculations of Sharipov and Benites [163] based on the potential of Patkowski and Szalewicz [19]. Sharipov and Benites [163] also provided estimations of the uncertainty, but only as a difference between the values obtained with the potentials from Refs. [17] and [19]. Somewhat surprisingly, their estimated uncertainties for temperatures below 300 K are smaller than the differences between the values of Vogel *et al.* [102] and Moldover *et al.* [3] that were calculated using the same potentials from Refs. [17] and [19], respectively. The results from the classical calculations deviate significantly from ours, and for temperatures > 150 K they are outside our uncertainty estimates. By contrast, the results of Sharipov and Benites [163] for the thermal conductivity are similar to our results for temperatures below 400 K, but differ by about 0.07% for higher temperatures. In the case of the viscosity, the deviations are slightly larger but mostly within the estimated uncertainties of our calculations.

A large number of experimental work on the viscosity and thermal conductivity has been conducted on argon gas [104, 106–130, 133, 142–144, 146–150, 152, 164, 165]. In general, the experimental values of argon transport properties come from relative measurements, where argon is measured relative to helium for which highly accurate *ab initio* values are known. The argon/helium viscosity ratio is typically measured directly. Thermal conductivity, on the other hand, is usually obtained from viscosity using *ab initio* calculations of the Prandtl number since measurements of vapor thermal conductivity have larger uncertainties. Similarly as in the case of virial coefficients, in Fig. 9 we show only the experimental data that have been reported recently and have small uncertainties [146–150, 152, 164, 165]. In contrast to the second virial coefficients, the experimental uncertainties for the transport properties exceed the theoretical uncertainties reported in this work. Nevertheless, the results are consistent within combined error bounds.

VI. CONCLUSIONS

In this work, we have developed an *ab initio* interaction potential for the electronic ground state of the argon dimer. The Born–Oppenheimer component of the potential has been taken from Refs. [18, 19]. However, we have refined the potential by including all sizeable post-Born–Oppenheimer effects. First, the relativistic corrections have been calculated using the full Breit–Pauli Hamiltonian, taking into account both the one- and two-electron effects.

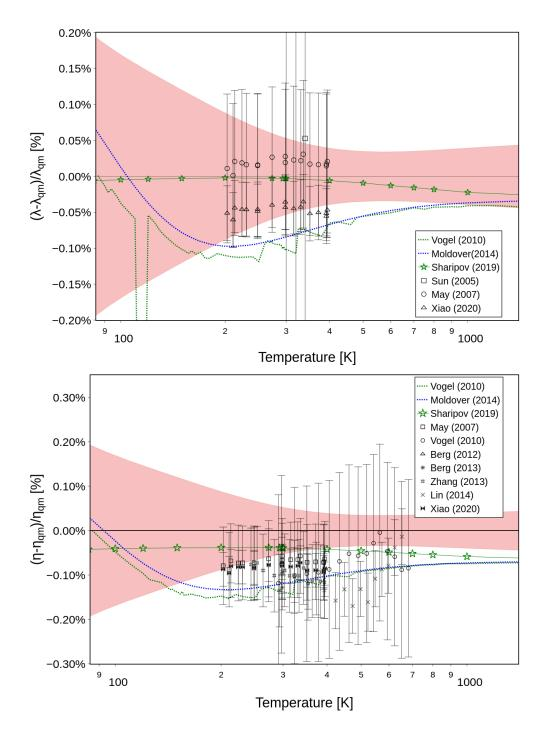


FIG. 9: Comparison of the quantum-mechanical values of the thermal conductivity $\lambda_{qm}(T)$ (upper panel) and the viscosity $\eta_{qm}(T)$ (lower panel) obtained in this work with selected theoretical and experimental results. Dotted lines correspond to the classical results taken

from Refs. [102] and [3] and solid line with stars represents quantum-mechanical calculations from Ref. [163]. Points with error bars correspond to the experimental results taken from Refs. [146–150, 152, 164, 165]. Red area represents the estimated uncertainty of

our data.

Second, the leading-order quantum electrodynamics correction has been calculated and the retardation of the electromagnetic interactions has been included in the long-range part of the potential. Finally, we provide an analytical fit of the uncertainties of the calculated contributions to the interaction potential which is not available in other theoretical studies.

Spectroscopic properties of the argon dimer such as rovibrational energy levels, bonddissociation energy, and rotational and centrifugal-distortion constants have been reported. We have shown that at the current accuracy level it is not possible to determine whether the weakly bound ninth rotationless vibrational level exists or not. Thermophysical properties of the argon gas – pressure and acoustic virial coefficients, as well as transport properties – viscosity and thermal conductivity – have been determined using the developed potential. In the case of the thermophysical properties, the theoretical values reported here are somewhat less accurate than the most recent experimental data. However, the opposite is true for the transport properties – theoretical results calculated in this work have considerably smaller uncertainties than the data derived from measurements.

ACKNOWLEDGMENTS

We thank Allan H. Harvey and Bogumił Jeziorski for useful comments on the manuscript, and Paweł Czachorowski for making the dataset of phase shifts used in Ref. [10] available to us. We acknowledge support from the Real-K project 18SIB02, which has received funding from the EMPIR programme cofinanced by the Participating States and from the European Union's Horizon 2020 research and innovation programme. The support from the National Science Center, Poland, within Project No. 2017/27/B/ST4/02739 is also acknowledged. We gratefully acknowledge Poland's high-performance Infrastructure PLGrid (HPC Centers: ACK Cyfronet AGH, PCSS, CI TASK, WCSS) for providing computer facilities and support within computational grants no. PLG/2023/016440 and PLG/2023/016599.

B. Fellmuth, C. Gaiser, and J. Fischer, Determination of the Boltzmann constant-status and prospects, Meas. Sci. Technol. 17, R145 (2006).

^[2] J. W. Schmidt, R. M. Gavioso, E. F. May, and M. R. Moldover, Polarizability of helium and gas metrology, Phys. Rev. Lett. 98, 254504 (2007).

- [3] M. R. Moldover, R. M. Gavioso, J. B. Mehl, L. Pitre, M. de Podesta, and J. T. Zhang, Acoustic gas thermometry, Metrologia 51, R1 (2014).
- [4] C. Gaiser and B. Fellmuth, Highly-accurate density-virial-coefficient values for helium, neon, and argon at 0.01°C determined by dielectric-constant gas thermometry, J. Chem. Phys. 150, 134303 (2019).
- [5] P. M. C. Rourke, C. Gaiser, B. Gao, D. M. Ripa, M. R. Moldover, L. Pitre, and R. J. Underwood, Refractive-index gas thermometry, Metrologia 56, 032001 (2019).
- [6] C. Gaiser, B. Fellmuth, and W. Sabuga, Primary gas-pressure standard from electrical measurements and thermophysical ab initio calculations, Nat. Phys. 16, 177 (2020).
- [7] C. Gaiser, B. Fellmuth, and W. Sabuga, Primary gas pressure standard passes next stress test, Ann. Phys. 534, 2200336 (2022).
- [8] J. O. Hirschfelder, C. F. Curtiss, and R. B. Bird, Molecular theory of gases and liquids (Wiley, New York, 1964).
- [9] D. A. McQuarrie, *Statistical mechanics* (Harper & Row, New York, 1976).
- [10] P. Czachorowski, M. Przybytek, M. Lesiuk, M. Puchalski, and B. Jeziorski, Second virial coefficients for ⁴He and ³He from an accurate relativistic interaction potential, Phys. Rev. A 102, 042810 (2020).
- [11] J. Lang, G. Garberoglio, M. Przybytek, M. Jeziorska, and B. Jeziorski, Three-body potential and third virial coefficients for helium including relativistic and nuclear-motion effects, Phys. Chem. Chem. Phys. 25, 23395 (2023).
- [12] J. Lang, M. Przybytek, M. Lesiuk, and B. Jeziorski, Collision-induced three-body polarizability of helium, J. Chem. Phys. 158, 114303 (2023).
- [13] R. Hellmann, C. Gaiser, B. Fellmuth, T. Vasyltsova, and E. Bich, Thermophysical properties of low-density neon gas from highly accurate first-principles calculations and dielectricconstant gas thermometry measurements, J. Chem. Phys. 154, 164304 (2021).
- [14] H. L. Williams, T. Korona, R. Bukowski, B. Jeziorski, and K. Szalewicz, Helium dimer potential from symmetry-adapted perturbation theory, Chem. Phys. Lett. 262, 431 (1996).
- [15] T. Korona, H. L. Williams, R. Bukowski, B. Jeziorski, and K. Szalewicz, Helium dimer potential from symmetry-adapted perturbation theory calculations using large Gaussian geminal and orbital basis sets, J. Chem. Phys. **106**, 5109 (1997).
- [16] R. A. Aziz, A highly accurate interatomic potential for argon, J. Chem. Phys. 99, 4518

(1993).

- [17] B. Jäger, R. Hellmann, E. Bich, and E. Vogel, Ab initio pair potential energy curve for the argon atom pair and thermophysical properties of the dilute argon gas. I. Argon–argon interatomic potential and rovibrational spectra, Mol. Phys. 107, 2181 (2009).
- [18] K. Patkowski, G. Murdachaew, C.-M. Fou, and K. Szalewicz, Accurate ab initio potential for argon dimer including highly repulsive region, Mol. Phys. 103, 2031 (2005).
- [19] K. Patkowski and K. Szalewicz, Argon pair potential at basis set and excitation limits, J. Chem. Phys. 133, 094304 (2010).
- [20] P. T. Myatt, A. K. Dham, P. Chandrasekhar, F. R. W. McCourt, and R. J. Le Roy, A new empirical potential energy function for Ar₂, Mol. Phys. **116**, 1598 (2018).
- [21] B. Song and M. Yang, An empirical potential energy function for the interactions between rare gas atoms, Results Phys. 12, 1569 (2019).
- [22] U. K. Deiters and R. J. Sadus, Two-body interatomic potentials for He, Ne, Ar, Kr, and Xe from ab initio data, J. Chem. Phys. 150, 134504 (2019).
- [23] X. Sheng, J. P. Toennies, and K. T. Tang, Conformal analytical potential for all the rare gas dimers over the full range of internuclear distances, Phys. Rev. Lett. **125**, 253402 (2020).
- [24] P. R. Herman, P. E. LaRocque, and B. P. Stoicheff, Vacuum ultraviolet laser spectroscopy.
 V. Rovibronic spectra of Ar₂ and constants of the ground and excited states, J. Chem. Phys.
 89, 4535 (1988).
- [25] K. Mizuse, U. Sato, Y. Tobata, and Y. Ohshima, Rotational spectroscopy of the argon dimer by time-resolved Coulomb explosion imaging of rotational wave packets, Phys. Chem. Chem. Phys. 24, 11014 (2022).
- [26] T. Sahraeian and M. R. Hadizadeh, Momentum space calculations of the binding energies of argon dimer, Int. J. Quantum Chem. 119, e25807 (2019).
- [27] T. Rivlin, L. K. McKemmish, K. E. Spinlove, and J. Tennyson, Low temperature scattering with the R-matrix method: argon-argon scattering, Mol. Phys. 117, 3158 (2019).
- [28] J. Tennyson, L. K. McKemmish, and T. Rivlin, Low-temperature chemistry using the Rmatrix method, Faraday Discuss. 195, 31 (2016).
- [29] R. J. Le Roy, LEVEL: A computer program for solving the radial Schrödinger equation for bound and quasibound levels, J. Quant. Spectrosc. Radiat. Transf. 186, 167 (2017).
- [30] T. Rivlin, L. K. McKemmish, and J. Tennyson, Low-temperature scattering with the R-

matrix method: The Morse potential, in *Quantum collisions and confinement of atomic and molecular species, and photons* (Springer, 2019) pp. 257–273.

- [31] S. Faas, J. H. Van Lenthe, and J. G. Snijders, Regular approximated scalar relativistic correlated ab initio schemes: applications to rare gas dimers, Mol. Phys. 98, 1467 (2000).
- [32] C. Chang, M. Pélissier, and P. Durand, Regular Two-Component Pauli-Like Effective Hamiltonians in Dirac Theory, Phys. Scr. 34, 394 (1986).
- [33] E. van Lenthe, E. J. Baerends, and J. G. Snijders, Relativistic regular two-component Hamiltonians, J. Chem. Phys. 99, 4597 (1993).
- [34] E. van Lenthe, E. J. Baerends, and J. G. Snijders, Relativistic total energy using regular approximations, J. Chem. Phys. 101, 9783 (1994).
- [35] R. D. Cowan and D. C. Griffin, Approximate relativistic corrections to atomic radial wave functions, J. Opt. Soc. Am. 66, 1010 (1976).
- [36] M. Douglas and N. M. Kroll, Quantum electrodynamical corrections to the fine structure of helium, Ann. Phys. 82, 89 (1974).
- [37] B. A. Hess, Relativistic electronic-structure calculations employing a two-component no-pair formalism with external-field projection operators, Phys. Rev. A 33, 3742 (1986).
- [38] W. J. Meath and J. O. Hirschfelder, Relativistic intermolecular forces, moderately long range, J. Chem. Phys. 44, 3197 (1966).
- [39] E. Tiesinga, P. J. Mohr, D. B. Newell, and B. N. Taylor, CODATA recommended values of the fundamental physical constants: 2018, Rev. Mod. Phys. 93, 025010 (2021).
- [40] H. A. Bethe and E. E. Salpeter, Quantum Mechanics of One- and Two-Electron Atoms (Springer, Berlin, 1957).
- [41] K. Pachucki, Long-wavelength quantum electrodynamics, Phys. Rev. A 69, 052502 (2004).
- [42] K. Piszczatowski, G. Lach, and B. Jeziorski, Direct calculation of interaction-induced molecular properties: An application to the relativistic mass-velocity and Darwin terms in the interaction energy of hydrogen atoms, Phys. Rev. A 77, 062514 (2008).
- [43] S. Coriani, T. Helgaker, P. Jørgensen, and W. Klopper, A closed-shell coupled-cluster treatment of the Breit–Pauli first-order relativistic energy correction, J. Chem. Phys. 121, 6591 (2004).
- [44] D. E. Woon and T. H. Dunning, Gaussian basis sets for use in correlated molecular calculations. III. The atoms aluminum through argon, J. Chem. Phys. 98, 1358 (1993).

- [45] D. E. Woon and T. H. Dunning, Gaussian basis sets for use in correlated molecular calculations. IV. Calculation of static electrical response properties, J. Chem. Phys. 100, 2975 (1994).
- [46] P. Slavíček, R. Kalus, P. Paška, I. Odvárková, P. Hobza, and A. Malijevský, State-of-the-art correlated ab initio potential energy curves for heavy rare gas dimers: Ar₂, Kr₂, and Xe₂, J. Chem. Phys. **119**, 2102 (2003).
- [47] S. F. Boys and F. Bernardi, The calculation of small molecular interactions by the differences of separate total energies. Some procedures with reduced errors, Mol. Phys. 19, 553 (1970).
- [48] H. L. Williams, E. M. Mas, K. Szalewicz, and B. Jeziorski, On the effectiveness of monomer-, dimer-, and bond-centered basis functions in calculations of intermolecular interaction energies, J. Chem. Phys. 103, 7374 (1995).
- [49] K. Aidas, C. Angeli, K. L. Bak, V. Bakken, R. Bast, L. Boman, O. Christiansen, R. Cimiraglia, S. Coriani, P. Dahle, *et al.*, The Dalton quantum chemistry program system, WIREs Comput. Mol. Sci. 4, 269 (2014).
- [50] Dalton, a molecular electronic structure program, release 2018 (2018), see http://daltonprogram.org.
- [51] M. Lesiuk and B. Jeziorski, Complete basis set extrapolation of electronic correlation energies using the Riemann zeta function, J. Chem. Theory Comput. 15, 5398 (2019).
- [52] W. Kutzelnigg, Relativistic corrections to the partial wave expansion of two-electron atoms, Int. J. Quantum Chem. 108, 2280 (2008).
- [53] (2023), see Supplemental Material for the calculated values of the interaction potential contributions, Fortran implementation of the potential, values of the S(E) and $Q^{(n)}(E)$, $n \in \{2, 4, 6\}$, functions, energies of the rovibrational levels of the argon dimer, and values of the virial and acoustic virial coefficients, thermal conductivity and viscosity for temperatures in the range 50-2000 K.
- [54] W. E. Caswell and G. P. Lepage, Effective lagrangians for bound state problems in QED, QCD, and other field theories, Phys. Lett. B 167, 437 (1986).
- [55] K. Pachucki, Higher-order binding corrections to the Lamb shift, Ann. Phys. 226, 1 (1993).
- [56] K. Pachucki, Simple derivation of helium Lamb shift, J. Phys. B: At. Mol. Opt. Phys. 31, 5123 (1998).
- [57] H. Araki, Quantum-electrodynamical corrections to energy-levels of helium, Prog. Theor.

Phys. 17, 619 (1957).

- [58] J. Sucher, Energy levels of the two-electron atom to order α^3 Ry; ionization energy of helium, Phys. Rev. **109**, 1010 (1958).
- [59] C. Schwartz, Lamb shift in the helium atom, Phys. Rev. 123, 1700 (1961).
- [60] K. Piszczatowski, G. Łach, M. Przybytek, J. Komasa, K. Pachucki, and B. Jeziorski, Theoretical determination of the dissociation energy of molecular hydrogen, J. Chem. Theory Comput. 5, 3039 (2009).
- [61] M. Lesiuk and J. Lang, Atomic Bethe logarithm in the mean-field approximation, Phys. Rev. A 108, 042817 (2023).
- [62] K. Pachucki, Helium energy levels including $m\alpha^6$ corrections, Phys. Rev. A 74, 062510 (2006).
- [63] K. Pachucki, Erratum: Helium energy levels including $m\alpha^6$ corrections [Phys. Rev. A 74, 062510 (2006)], Phys. Rev. A 76, 059906 (2007).
- [64] M. I. Eides, H. Grotch, and V. A. Shelyuto, Theory of light hydrogenlike atoms, Phys. Rep. 342, 63 (2001).
- [65] J. G. Balcerzak, M. Lesiuk, and R. Moszynski, Calculation of Araki-Sucher correction for many-electron systems, Phys. Rev. A 96, 052510 (2017).
- [66] M. Lesiuk, M. Przybytek, J. G. Balcerzak, M. Musiał, and R. Moszynski, Ab initio potential energy curve for the ground state of beryllium dimer, J. Chem. Theory Comput. 15, 2470 (2019).
- [67] R. Jaquet and M. Lesiuk, Analysis of QED and non-adiabaticity effects on the rovibrational spectrum of H₃⁺ using geometry-dependent effective nuclear masses, J. Chem. Phys. 152, 104109 (2020).
- [68] W. J. Meath and J. O. Hirschfelder, Long-Range (Retarded) Intermolecular Forces, J. Chem. Phys. 44, 3210 (1966).
- [69] K. Pachucki, Relativistic corrections to the long-range interaction between closed-shell atoms, Phys. Rev. A 72, 062706 (2005).
- [70] K. T. Tang and J. P. Toennies, An improved simple model for the van der Waals potential based on universal damping functions for the dispersion coefficients, J. Chem. Phys. 80, 3726 (1984).
- [71] J. Jiang, J. Mitroy, Y. Cheng, and M. W. J. Bromley, Effective oscillator strength distributions of spherically symmetric atoms for calculating polarizabilities and long-range

atom-atom interactions, At. Data Nucl. Data Tables 101, 158 (2015).

- [72] A. J. Thakkar, Higher dispersion coefficients: Accurate values for hydrogen atoms and simple estimates for other systems, J. Chem. Phys. 89, 2092 (1988).
- [73] J. Noga and R. J. Bartlett, The full ccsdt model for molecular electronic structure, The Journal of chemical physics 86, 7041 (1987).
- [74] D. A. Matthews, L. Cheng, M. E. Harding, F. Lipparini, S. Stopkowicz, T.-C. Jagau, P. G. Szalay, J. Gauss, and J. F. Stanton, Coupled-cluster techniques for computational chemistry: The CFOUR program package, J. Chem. Phys. 152, 214108 (2020).
- [75] J. F. Stanton, J. Gauss, L. Cheng, M. E. Harding, D. A. Matthews, and P. G. Szalay, CFOUR, Coupled-Cluster techniques for Computational Chemistry, a quantum-chemical program package (2019), For the current version, see http://www.cfour.de.
- [76] C. Voglis and I. E. Lagaris, A rectangular trust region dogleg approach for unconstrained and bound constrained nonlinear optimization, in WSEAS International Conference on Applied Mathematics (2004).
- [77] A. Kumar and W. J. Meath, Pseudo-spectral dipole oscillator strengths and dipole-dipole and triple-dipole dispersion energy coefficients for HF, HCl, HBr, He, Ne, Ar, Kr and Xe, Mol. Phys. 54, 823 (1985).
- [78] H. B. G. Casimir and D. Polder, The influence of retardation on the London-van der Waals forces, Phys. Rev. 73, 360 (1948).
- [79] M. Przybytek, W. Cencek, J. Komasa, G. Łach, B. Jeziorski, and K. Szalewicz, Relativistic and Quantum Electrodynamics Effects in the Helium Pair Potential, Phys. Rev. Lett. 104, 183003 (2010).
- [80] W. Cencek, M. Przybytek, J. Komasa, J. B. Mehl, B. Jeziorski, and K. Szalewicz, Effects of adiabatic, relativistic, and quantum electrodynamics interactions on the pair potential and thermophysical properties of helium, J. Chem. Phys. 136, 224303 (2012).
- [81] M. Przybytek, B. Jeziorski, W. Cencek, J. Komasa, J. B. Mehl, and K. Szalewicz, Onset of Casimir-Polder retardation in a long-range molecular quantum state, Phys. Rev. Lett. 108, 183201 (2012).
- [82] W. J. Huang, M. Wang, F. G. Kondev, G. Audi, and S. Naimi, The AME 2020 atomic mass evaluation (I). Evaluation of input data, and adjustment procedures, Chin. Phys. C 45, 030002 (2021).

- [83] M. Wang, W. J. Huang, F. G. Kondev, G. Audi, and S. Naimi, The AME 2020 atomic mass evaluation (II). Tables, graphs and references, Chin. Phys. C 45, 030003 (2021).
- [84] C. J. Joachain, Quantum collision theory (North-Holland Publishing Company, 1975).
- [85] B. V. Noumerov, A Method of Extrapolation of Perturbations, Mon. Not. R. Astron. Soc.
 84, 592 (1924).
- [86] B. Numerov, Note on the numerical integration of $d^2x/dt^2 = f(x,t)$, Astron. Nachr. 230, 359 (1927).
- [87] J. M. Blatt, Practical points concerning the solution of the Schrödinger equation, J. Comput. Phys. 1, 382 (1967).
- [88] B. R. Johnson, New numerical methods applied to solving the one-dimensional eigenvalue problem, J. Chem. Phys. 67, 4086 (1977).
- [89] E. Beth and G. E. Uhlenbeck, The quantum theory of the non-ideal gas. II. Behaviour at low temperatures, Physica 4, 915 (1937).
- [90] S. Chapman and T. G. Cowling, The Mathematical Theory of Non-Uniform Gases, 3rd ed. (University Press, Cambridge, 1970).
- [91] J. H. Ferziger and H. G. Kaper, Mathematical theory of transport processes in gases, Am. J. Phys. 41, 601 (1973).
- [92] S. K. Loyalka, E. L. Tipton, and R. V. Tompson, Chapman–Enskog solutions to arbitrary order in Sonine polynomials I: Simple, rigid-sphere gas, Physica A 379, 417 (2007).
- [93] E. L. Tipton, R. V. Tompson, and S. K. Loyalka, Chapman–Enskog solutions to arbitrary order in Sonine polynomials II: Viscosity in a binary, rigid-sphere, gas mixture, Eur. J. Mech. B Fluids 28, 335 (2009).
- [94] E. L. Tipton, R. V. Tompson, and S. K. Loyalka, Chapman–Enskog solutions to arbitrary order in Sonine polynomials III: Diffusion, thermal diffusion, and thermal conductivity in a binary, rigid-sphere, gas mixture, Eur. J. Mech. B Fluids 28, 353 (2009).
- [95] F. R. Meeks, T. J. Cleland, K. E. Hutchinson, and W. L. Taylor, On the quantum cross sections in dilute gases, J. Chem. Phys. 100, 3813 (1994).
- [96] F. Sharipov and V. J. Benites, Transport coefficients of helium-neon mixtures at low density computed from ab initio potentials, J. Chem. Phys. 147, 224302 (2017).
- [97] L. A. Viehland, A. R. Janzen, and R. A. Aziz, High approximations to the transport properties of pure atomic gases, J. Chem. Phys. 102, 5444 (1995).

- [98] H. Wei and R. J. Le Roy, Calculation of absolute scattering phase shifts, Mol. Phys. 104, 147 (2006).
- [99] H. Piel and M. Chrysos, A shortcut to quantum-mechanical absolute scattering phase-shift computations in van der Waals systems, Mol. Phys. 116, 2364 (2018).
- [100] A. P. Palov and G. G. Balint-Kurti, Vpa: Computer program for the computation of the phase shift in atom-atom potential scattering using the variable phase approach, Comput. Phys. Commun. 263, 107895 (2021).
- [101] G. Garberoglio, C. Gaiser, R. M. Gavioso, A. H. Harvey, R. Hellmann, B. Jeziorski, K. Meier, M. R. Moldover, L. Pitre, K. Szalewicz, and R. Underwood, Ab Initio Calculation of Fluid Properties for Precision Metrology, J. Phys. Chem. Ref. Data 52, 031502 (2023).
- [102] E. Vogel, B. Jäger, R. Hellmann, and E. Bich, Ab initio pair potential energy curve for the argon atom pair and thermophysical properties for the dilute argon gas. II. Thermophysical properties for low-density argon, Mol. Phys. 108, 3335 (2010).
- [103] R. P. Feynman and A. R. Hibbs, Quantum Mechanics and Path Integrals (McGraw-Hill, New York, 1965).
- [104] H. L. Johnston and E. R. Grilly, Viscosities of carbon monoxide, helium, neon, and argon between 80° and 300°K. Coefficients of viscosity, J. Phys. Chem. 46, 948 (1942).
- [105] A. Michels, H. Wijker, and H. Wijker, Isotherms of argon between 0°C and 150°C and pressures up to 2900 atmospheres, Physica 15, 627 (1949).
- [106] G. P. Flynn, R. V. Hanks, N. A. Lemaire, and J. Ross, Viscosity of nitrogen, helium, neon, and argon from -78.5° to 100°C below 200 atmospheres, J. Chem. Phys. 38, 154 (1963).
- [107] J. Kestin and A. Nagashima, Viscosity of neon-helium and neon-argon mixtures at 20° and 30°C, J. Chem. Phys. 40, 3648 (1964).
- [108] A. G. Clarke and E. B. Smith, Low-temperature viscosities of argon, krypton, and xenon, J. Chem. Phys. 48, 3988 (1968).
- [109] J. A. Gracki, G. P. Flynn, and J. Ross, Viscosity of nitrogen, helium, hydrogen, and argon from -100 to 25°C up to 150–250 atm, J. Chem. Phys. 51, 3856 (1969).
- [110] F. A. Guevara, B. B. McInteer, and W. E. Wageman, High-temperature viscosity ratios for hydrogen, helium, argon, and nitrogen, Phys. Fluids 12, 2493 (1969).
- [111] R. A. Dawe and E. B. Smith, Viscosities of the inert gases at high temperatures, J. Chem. Phys. 52, 693 (1970).

- [112] J. Kestin, S. T. Ro, and W. A. Wakeham, Viscosity of the noble gases in the temperature range 25–700°C, J. Chem. Phys. 56, 4119 (1972).
- [113] F. M. Faubert and G. S. Springer, Measurement of the thermal conductivity of argon, krypton, and nitrogen in the range 800-2000 K, J. Chem. Phys. 57, 2333 (1972).
- [114] J. W. Haarman, Thermal conductivity measurements of He, Ne, Ar, Kr, N₂ and CO₂ with a transient hot wire method, AIP Conf. Proc. 11, 193 (1973).
- [115] G. S. Springer and E. W. Wingeier, Thermal conductivity of neon, argon, and xenon at high temperatures, J. Chem. Phys. 59, 2747 (1973).
- [116] J. M. Hellemans, J. Kestin, and S. T. Ro, On the properties of multicomponent mixtures of monatomic gases, Physica 71, 1 (1974).
- [117] S. H. P. Chen and S. C. Saxena, Thermal conductivity of argon in the temperature range 350 to 2500 K, Mol. Phys. 29, 455 (1975).
- [118] A. A. Clifford, P. Gray, and A. C. Scott, Viscosities of gaseous argon, oxygen and carbon monoxide between 273 and 1300 K, J. Chem. Soc., Faraday Trans. 1 71, 875 (1975).
- [119] A. A. Clifford, P. Gray, A. I. Johns, A. C. Scott, and J. T. R. Watson, Thermal conductivities of argon, nitrogen and hydrogen between 300 and 400 K and up to 25 MPa, J. Chem. Soc., Faraday Trans. 1 77, 2679 (1981).
- [120] R. D. Fleeter, J. Kestin, R. Paul, and W. A. Wakeham, The thermal conductivity of mixtures of nitrogen with four noble gases at room temperature, Physica A 108, 371 (1981).
- [121] H. Ziebland, Recommended reference materials for realization of physicochemical properties.
 Section: Thermal conductivity of fluid substances, Pure Appl. Chem. 53, 1863 (1981).
- [122] J. Kestin, S. T. Ro, and W. A. Wakeham, The viscosity of carbon-monoxide and its mixtures with other gases in the temperature range 25 - 200°C, Ber. Bunsenges. Phys. Chem. 86, 753 (1982).
- [123] K. N. Haran, G. C. Maitland, M. Mustafa, and W. A. Wakeham, The thermal conductivity of argon, nitrogen and carbon monoxide in the temperature range 300 - 430 K at pressures up to 10 MPa, Ber. Bunsenges. Phys. Chem. 87, 657 (1983).
- [124] J. Kestin, K. Knierim, E. A. Mason, B. Najafi, S. T. Ro, and M. Waldman, Equilibrium and transport properties of the noble gases and their mixtures at low density, J. Phys. Chem. Ref. Data 13, 229 (1984).
- [125] N. B. Vargaftik and Y. D. Vasilevskaya, Viscosity of monatomic gases at temperatures up to

5000–6000 K, J. Eng. Phys. 46, 30–34 (1984).

- [126] A. I. Johns, S. Rashid, J. T. R. Watson, and A. A. Clifford, Thermal conductivity of argon, nitrogen and carbon dioxide at elevated temperatures and pressures, J. Chem. Soc., Faraday Trans. 1 82, 2235 (1986).
- [127] U. V. Mardolcar, C. A. Nieto de Castro, and W. A. Wakeham, Thermal conductivity of argon in the temperature range 107 to 423 K, Int. J. Thermophys. 7, 259–272 (1986).
- [128] B. A. Younglove and H. J. M. Hanley, The viscosity and thermal conductivity coefficients of gaseous and liquid argon, J. Phys. Chem. Ref. Data 15, 1323 (1986).
- [129] J. Millat, M. Mustafa, M. Ross, W. A. Wakeham, and M. Zalaf, The thermal conductivity of argon, carbon dioxide and nitrous oxide, Physica A 145, 461 (1987).
- [130] W. Hemminger, The thermal conductivity of gases: Incorrect results due to desorbed air, Int. J. Thermophys. 8, 317–333 (1987).
- [131] M. R. Moldover and J. P. M. Trusler, Accurate acoustic thermometry I: The triple point of gallium, Metrologia 25, 165 (1988).
- [132] M. B. Ewing, A. A. Owusu, and J. P. M. Trusler, Second acoustic virial coefficients of argon between 100 and 304 K, Physica A 156, 899 (1989).
- [133] R. A. Perkins, D. G. Friend, H. M. Roder, and C. A. Nieto de Castro, Thermal conductivity surface of argon: A fresh analysis, Int. J. Thermophys. 12, 965–984 (1991).
- [134] M. B. Ewing and J. P. M. Trusler, Second acoustic virial coefficients of nitrogen between 80 and 373 K, Physica A 184, 415 (1992).
- [135] M. B. Ewing and A. R. H. Goodwin, An apparatus based on a spherical resonator for measuring the speed of sound in gases at high pressures. Results for argon at temperatures between 255 K and 300 K and at pressures up to 7MPa, J. Chem. Thermodyn. 24, 531 (1992).
- [136] R. Gilgen, R. Kleinrahm, and W. Wagner, Measurement and correlation of the (pressure, density, temperature) relation of argon I. The homogeneous gas and liquid regions in the temperature range from 90 K to 340 K at pressures up to 12 MPa, J. Chem. Thermodyn. 26, 383 (1994).
- [137] A. F. Estrada-Alexanders and J. P. M. Trusler, The speed of sound in gaseous argon at temperatures between 110 K and 450 K and at pressures up to 19 MPa, J. Chem. Thermodyn. 27, 1075 (1995).
- [138] A. F. Estrada-Alexanders and J. P. M. Trusler, Thermodynamic properties of gaseous argon

at temperatures between 110 and 450 K and densities up to 6.8 mol \cdot dm⁻³ determined from the speed of sound, Int. J. Thermophys. **17**, 1325 (1996).

- [139] R. M. Sevast'yanov and R. A. Chernyavskaya, Virial coefficients of neon, argon, and crypton at temperatures to 3000 K, J. Eng. Phys. 52, 703 (1987).
- [140] J. Klimeck, R. Kleinrahm, and W. Wagner, An accurate single-sinker densimeter and measurements of the (p, ρ, T) relation of argon and nitrogen in the temperature range from (235 to 520) K at pressures up to 30 MPa, J. Chem. Thermodyn. **30**, 1571 (1998).
- [141] M. R. Moldover, S. J. Boyes, C. W. Meyer, and A. R. H. Goodwin, Thermodynamic temperatures of the triple points of mercury and gallium and in the interval 217 K to 303 K., J. Res. Natl. Inst. Stand. Technol. 104, 11–46 (1999).
- [142] H. M. Roder, R. A. Perkins, A. Laesecke, and C. A. Nieto de Castro, Absolute steady-state thermal conductivity measurements by use of a transient hot-wire system, J. Res. Natl. Inst. Stand. Technol. 105, 221 (2000).
- [143] J. Wilhelm and E. Vogel, Viscosity measurements on gaseous argon, krypton, and propane, Int. J. Thermophys. 21, 301–318 (2000).
- [144] C. Evers, H. W. Lösch, and W. Wagner, An absolute viscometer-densimeter and measurements of the viscosity of nitrogen, methane, helium, neon, argon, and krypton over a wide range of density and temperature, Int. J. Thermophys. 23, 1411–1439 (2002).
- [145] G. Benedetto, R. M. Gavioso, R. Spagnolo, P. Marcarino, and A. Merlone, Acoustic measurements of the thermodynamic temperature between the triple point of mercury and 380 K, Metrologia 41, 74 (2004).
- [146] L. Sun and J. E. S. Venart, Thermal conductivity, thermal diffusivity, and heat capacity of gaseous argon and nitrogen, Int. J. Thermophys. 26, 325–372 (2005).
- [147] E. F. May, R. F. Berg, and M. R. Moldover, Reference viscosities of H₂, CH₄, Ar, and Xe at low densities, Int. J. Thermophys. 28, 1085–1110 (2007).
- [148] E. Vogel, Reference viscosity of argon at low density in the temperature range from 290 K to 680 K, Int. J. Thermophys. **31**, 447–461 (2010).
- [149] R. F. Berg and M. R. Moldover, Recommended viscosities of 11 dilute gases at 25 °C, J.
 Phys. Chem. Ref. Data 41, 043104 (2012).
- [150] R. F. Berg and W. C. Burton, Noble gas viscosities at 25 °C, Mol. Phys. 111, 195 (2013).
- [151] W. Cencek, G. Garberoglio, A. H. Harvey, M. O. McLinden, and K. Szalewicz, Three-body

nonadditive potential for argon with estimated uncertainties and third virial coefficient, J. Phys. Chem. A **117**, 7542 (2013).

- [152] H. Lin, X. J. Feng, J. T. Zhang, and C. Liu, Using a two-capillary viscometer with preheating to measure the viscosity of dilute argon from 298.15 K to 653.15 K, J. Chem. Phys. 141, 234311 (2014).
- [153] A. L. Blancett, K. R. Hall, and F. B. Canfield, Isotherms for the He-Ar system at 50°C, 0°C and -50°C up to 700 atm, Physica 47, 75 (1970).
- [154] S. J. Boyes, The speed of sound in gases with application to equations of state and sonic nozzles, Ph.D. thesis, University of London (1992).
- [155] C. Tegeler, R. Span, and W. Wagner, A new equation of state for argon covering the fluid region for temperatures from the melting line to 700 K at pressures up to 1000 MPa, J. Phys. Chem. Ref. Data 28, 779 (1999).
- [156] L. Pitre, M. R. Moldover, and W. L. Tew, Acoustic thermometry: new results from 273 K to 77 K and progress towards 4 K, Metrologia 43, 142 (2006).
- [157] M. de Podesta, R. Underwood, G. Sutton, P. Morantz, P. Harris, D. F. Mark, F. M. Stuart, G. Vargha, and G. Machin, A low-uncertainty measurement of the Boltzmann constant, Metrologia 50, 354 (2013).
- [158] Q. Liu, X. Feng, and Y.-Y. Duan, Determination of the second virial coefficient for working fluid using a cylindrical resonator, Huagong Xuebao/CIESC J. 64, 2711 (2013).
- [159] K. Zhang, X. J. Feng, J. T. Zhang, Y. Y. Duan, H. Lin, and Y. N. Duan, Determination of T-T₉₀ from 234 K to 303 K by acoustic thermometry with a cylindrical resonator, Metrologia 57, 024004 (2020).
- [160] S. Avdiaj and Y. Delija, Measurements of virial coefficients of helium, argon and nitrogen for the needs of static expansion method, Acta IMEKO 11, 1 (2022).
- [161] B. Jäger, R. Hellmann, E. Bich, and E. Vogel, State-of-the-art ab initio potential energy curve for the krypton atom pair and thermophysical properties of dilute krypton gas, J. Chem. Phys. 144, 114304 (2016).
- [162] R. Hellmann, B. Jäger, and E. Bich, State-of-the-art ab initio potential energy curve for the xenon atom pair and related spectroscopic and thermophysical properties, J. Chem. Phys. 147, 034304 (2017).
- [163] F. Sharipov and V. J. Benites, Transport coefficients of argon and its mixtures with helium

and neon at low density based ab initio potentials, Fluid Phase Equilibr. 498, 23 (2019).

- [164] J. T. Zhang, H. Lin, and J. Che, Effects of connecting tubing on a two-capillary viscometer, Metrologia 50, 377 (2013).
- [165] X. Xiao, D. Rowland, S. Z. S. Al Ghafri, and E. F. May, Wide-ranging reference correlations for dilute gas transport properties based on ab initio calculations and viscosity ratio measurements, J. Phys. Chem. Ref. Data 49, 013101 (2020).