Comparing the effects of Boltzmann machines as associative memory in Generative Adversarial Networks between classical and quantum sampling

Mitsuru Urushibata^{1,2}, Masayuki Ohzeki^{1,3,4}, and Kazuyuki Tanaka¹

¹Graduate School of Information Sciences, Tohoku University, Sendai 980-8579, Japan
²Crosstab Inc., Kawasaki 211-0068, Japan
³Sigma-i Co., Ltd., Tokyo 108-0075, Japan

⁴Institute of Innovative Research, Tokyo Institute of Technology, Yokohama 226-8503, Japan

We investigate the quantum effect on machine learning (ML) models exemplified by the Generative Adversarial Network (GAN), which is a promising deep learning framework. In the general GAN framework the generator maps uniform noise to a fake image. In this study, we utilize the Associative Adversarial Network (AAN), which consists of a standard GAN and an associative memory. Further, we set a Boltzmann Machine (BM), which is an undirected graphical model that learns low-dimensional features extracted from a discriminator, as the memory. Owing to difficulty calculating the BM's log-likelihood gradient, it is necessary to approximate it by using the sample mean obtained from the BM, which has tentative parameters. To calculate the sample mean, a Markov Chain Monte Carlo (MCMC) is often used. In a previous study, this was performed using a quantum annealer device, and the performance of the "Quantum" AAN was compared to that of the standard GAN. However, its better performance than the standard GAN is not well understood. In this study, we introduce two methods to draw samples: classical sampling via MCMC and quantum sampling via quantum Monte Carlo (QMC) simulation, which is quantum simulation on the classical computer. Then, we compare these methods to investigate whether quantum sampling is advantageous. Specifically, calculating the discriminator loss, the generator loss, inception score and Fréchet inception distance, we discuss the possibility of AAN. We show that the AANs trained by both MCMC and QMC are more stable during training and produce more varied images than the standard GANs. However, the results indicate no difference in sampling by QMC simulation compared to that by MCMC.

1 /1 /

1. Introduction

In recent years, researchers have proposed various types of deep learning methods and have applied them in diverse areas. For example, the deep convolutional neural network (CNN)¹⁾ is used for image recognition, and the recurrent neural network (RNN)²⁾ is for speech recognition.

The Generative Adversarial Network $(GAN)^{3,4}$ is a promising deep learning framework that comprises a generative model consisting of two multi-layer deep neural networks—a discriminative model D and a generative model G. The discriminative model G learns input images to distinguish between real and fake images which are provided by G. On the other hand, the generative model G providing fake images is trained to deceive D into judging fake images real. GAN generates images that seem very real and does not need training labels. Consequently, it is widely used in real real-world applications.

However, several studies⁵⁾⁶⁾ have reported problems with training GANs owing to the two networks learning simultaneously. For example, it is hard for both the generator's loss function and the discriminator's one to converge to an equilibrium point, the learning process results in mode collapse, where *G* produces a small variety of outputs. To avoid the mode collapse issue, GANs such as Wasserstein GAN⁷⁾ and unrolled GAN⁶⁾ have consequently been introduced. In addition, feature matching and minibatch discrimination⁵⁾ have been proposed.

Arici et al.⁸⁾ proposed a completely different approach that employs a third network to connect D and G called associative memory. The overall framework is called the Associative Adversarial Network (AAN). To prevent D from learning earlier than G, the associative memory learns low-dimensional representations of an image extracted by D and generates samples from the memory. Then, the samples are input into G to produce fake images.

A Boltzmann Machine (BM) is a stochastic neural network that has a probability distribution given by an energy function. A Restricted BM (RBM) consists of hidden nodes and visible nodes, with nodes of the same type being independent of each other. In general, it is difficult to calculate the gradient descent of the negative log likelihood of the BM because the gradient has two terms, one of which is intractable. Thus, the term is approximated by the sample mean. Especially for RBMs, Contrastive Divergence (CD)⁹⁾ is a useful and easy sampling method owing to the structure of RBM. Arici et al. showed that AAN using RBM as the associative memory produces samples that alleviate the learning task.

Several studies^{10,11)} have used quantum sampling methods when training the BM acting as the AAN's memory. One such approach^{?)} applied a quantum annealer (D-Wave2000Q)

to draw samples from a Boltzmann-like distribution instead of the CD method for RBM. The approach is applicable to not only a restricted network topology but also various other networks, such as complete and sparse networks. Quantum annealing was originally proposed for solving optimization problems via the quantum tunneling effect. ^{12–16)} However, its implementation in practical devices is affected by the thermal heat bath and results in an approximate Gibbs–Boltzmann sampler for generating the equilibrium state. ¹⁷⁾ It has been shown that the quantum AAN slightly outperforms the classical AAN when using the Gibbs sampler to draw samples from the BM for an MNIST¹⁸⁾ dataset—a large database of handwritten digits. Another approach using classical quantum sampling ¹⁰⁾ has also shown that a quantum AAN works better than a classical AAN on the MNIST and cifar10 datasets (the cifar10 dataset consists of colored images). These results indicate that quantum sampling has a slightly positive effect on the GAN.

The application of the quantum annealer to combinatorial optimization problems has been widely studied. ^{19–31)} The quantum effect on the degenerate ground state has also been investigated. ^{32,33)} Several studies have reported sampling applications of quantum annealing to machine learning. ^{22,34–36)} Related comparative studies have also been performed with benchmark tests for solving optimization problems. ³⁷⁾ To investigate the further possibilities of its application, it is important to clarify if there are any quantum effects on AANs. In the present study, we assessed whether the quantum effect contributes to AANs learning images through a series of experiments. In this paper, we first introduce basic concepts regarding the GAN framework, including AANs, BM, and quantum BM (Section 2). In Section 3, we describe the experiments conducted and give an overview of the results obtained. Finally, we analyze the results and present further issues in Section 4.

2. Preliminaries

2.1 Generative Adversarial Network

A GAN³⁾ consists of two neural networks (a generative model and a discriminative model) and learns the distribution p_g over the given data \mathbf{x} . The generative model G provides fake images similar to \mathbf{x} , and the discriminative model D distinguishes between fake and real images \mathbf{x} . To learn p_g , the weight parameters of G are updated to deceive D and those of D are updated to correctly identify real images and fake images. Let $G(\mathbf{z}, \theta^{(G)})$ be a function that produces a fake image from input \mathbf{z} drawn from uniform distribution $p_{\mathbf{z}}$, and $D(\mathbf{x}, \theta^{(D)})$ be a function that returns one if it is a real image and zero otherwise. Letting p_{data} be an empirical data distribution, the objective functions of the GAN is defined as follows:

$$V(D, G) = \mathbb{E}_{\mathbf{x} \sim p_{data}(\mathbf{x})}[\log D(\mathbf{x})] + \mathbb{E}_{\mathbf{z} \sim p_{\mathbf{z}}(\mathbf{z})}[\log(1 - D(G(\mathbf{z})))]. \tag{1}$$

GAN's learning algorithm can be formulated as the min-max game for $\min_G \max_D V(D, G)$.

2.2 Boltzmann machine

A BM is an undirected graph model that has its unit state probability given by an energy function. Let $G = (\Omega, E)$ be the graph, the energy function is defined as follows:

$$E(z;\theta) = -\sum_{i \in \Omega} b_i z_i - \sum_{(i,j) \in E} w_{ij} z_i z_j, \tag{2}$$

where $\theta = (w, b)$, w_{ij} is the connection strength between z_i and z_j , b_i is the bias of z_i , and z_i are states of the *i*-th unit, taking values $\{-1,1\}$. The probability distribution of z is defined by

$$P(z) = \frac{\exp(-\beta E(z;\theta))}{Z(\theta)},$$
(3)

where β is an inverse temperature, $Z(\theta) = \Sigma_z \exp(-\beta E(z; \theta))$. Given the data $(z_1, z_2, ..., z_N)$ where N denotes the amount of data, the BM is trained using the maximum likelihood method, with the log likelihood given as follows:

$$\log L(\theta) = \sum_{k=1}^{N} \left(\beta \left(\sum_{i \in O} b_i z_i^{(k)} + \sum_{(i,j) \in F} w_{ij} z_i^{(k)} z_j^{(k)} \right) \right) - N \log Z(\theta), \tag{4}$$

where $z_i^{(k)}$ is the *i*-th node of z_k . The maximization of the log likelihood can be performed using gradient ascent. The partial derivatives of the log likelihood are written as

$$\frac{\partial \log L(\boldsymbol{\theta})}{\partial b_i} = \beta \left(\sum_{k=1}^N z_i^{(k)} - N \mathbb{E}_{i(z)}[Z_i] \right), \tag{5}$$

$$\frac{\partial \log L(\boldsymbol{\theta})}{\partial w_{ij}} = \beta \left(\sum_{k=1}^{N} z_i^{(k)} z_j^{(k)} - N \mathbb{E}_{I(z)} [Z_i Z_j] \right). \tag{6}$$

For n spins, we need to calculate the sum of 2^n terms obtain the expected value of the second terms, but it is intractable. Instead, we use the approximation $\mathbb{E}_{l(z)}[Z_i] \approx \sum_{k=1}^{S} x_i^{(k)}/S$ using samples $(x_1, x_2, ..., x_S)$, where S denotes the sample size drawn from the BM parameters before updating. To do this, we use Gibbs sampling—a Markov chain Monte Carlo (MCMC) algorithm. The proposal density of the BM is calculated as follows:

$$p(x_i'|\Omega \setminus \{x_i\}) = \frac{\exp(\beta x_i' \lambda)}{\exp(-\beta \lambda) + \exp(\beta \lambda)},\tag{7}$$

where x_i' is the candidate of the *i*-th node and λ is $\beta_i + \sum_{\{j|(i,j)\in E\}} w_{ij}x_j$. Let r be a uniform random number on (0,1], if $p(x_i' = -x_i) \ge r$, then the *i*-th node is flipped, and this is repeated

4/1 ~

for the other nodes until convergence.

2.3 Quantum Monte Carlo Simulation

The quantum Monte Carlo (QMC) simulation is a partial simulation of QA device sampling on a classical computer. Only some aspects of the QA device are sampled; in particular, low-energy states in the equilibrium state, can be demonstrated by the QMC method.³⁸⁾ The equilibrium state of the quantum annealer is described as the transverse field quantum Ising model. The Hamiltonian of this model is defined as follows:

$$\hat{H} = \hat{H}_{\lambda} + \hat{H}_{\perp},\tag{8}$$

where \hat{H}_{λ} is derived to map the Hamiltonian of the classical BM (Eq.2) to the Ising model for the quantum system as follows:

$$\hat{H}_{\lambda}(\boldsymbol{\sigma}) = -\sum_{i \in \omega} h_i \hat{\sigma}_i^z - \sum_{(i,j) \in E} J_{ij} \hat{\sigma}_i^z \hat{\sigma}_j^z, \tag{9}$$

where λ is (h, J) and $\hat{\sigma}_i^z$ are the z components of the Pauli matrices operating on the *i*-th qubit. The transverse field term \hat{H}_{\perp} is defined as follows:

$$\hat{H}_{\perp} = -\Gamma(t) \sum_{i \in \omega} \hat{\sigma}_i^x, \tag{10}$$

where $\Gamma(t)$ is the magnitude of the transverse field. The probability distribution of the spin states can be written as follows:

$$\hat{\rho} = \frac{e^{-\beta(\hat{H}_{\lambda} + \hat{H}_{\perp})}}{Z},\tag{11}$$

where $Z = \text{tr}(e^{-\beta(\hat{H}_{\lambda} + \hat{H}_{\perp})})$. Using the Suzuki–Trotter expansion, the numerator of Eq. (11) is written as $e^{-\beta(\hat{H}_{\lambda} + \hat{H}_{\perp})} \approx (e^{-\frac{\beta}{M}\hat{H}_{\lambda}}e^{-\frac{\beta}{M}\hat{H}_{\perp}})^{M}$. For a large volume of M, the transverse field quantum L-dimensional Ising model is mapped to the classical L+1-dimensional Ising model with the Hamiltonian as follows:

$$H(\boldsymbol{\sigma}) = -\frac{1}{M} \sum_{m=1}^{M} \sum_{i \in \omega} h_i \sigma_{i,m} - \frac{1}{M} \sum_{m=1}^{M} \sum_{(i,j) \in E} J_{ij} \sigma_{i,m} \sigma_{j,m} - \frac{1}{2\beta} \log \operatorname{coth}\left(\frac{\beta \Gamma}{M}\right) \sum_{m=1}^{M} \sum_{i \in \omega} \sigma_{i,m} \sigma_{i,m+1}.$$
(12)

When $M \gg 1$, $\sigma_{i,m}$ denotes the *i*-th node of the *m*-th Trotter layer. The QMC draws samples from the state distribution defined as $\exp(-\beta H(\sigma))/Z$, where $Z = \sum_{\sigma_1\sigma_2...\sigma_M} \exp(-\beta H(\sigma))$. For a candidate state, σ' , setting the acceptance probability as $r = \min\left(1, H(\sigma')/H(\sigma)\right)$, we can sample from the Ising model easily without calculating Z in the same manner as the Metropolis–Hastings algorithm. By using the QMC simulation, we investigate the equilibrium state even with the transverse field. When we set a large value as β , the equilibrium state converges to the ground state (the lowest energy state). In the BM learning, β is absorbed into

c /1 c

the biases and interactions. In addition, the output from the D-Wave quantum annealer approximately obeys the Gibbs-Boltzmann distribution. Note that QMC is in essence a method to investigate the equilibrium state of the quantum many-body system. QMC does not necessarily reproduce the non-equilibrium behavior in the D-Wave quantum annealer.³⁸⁾ The BM utilizes the equilibrium distribution to sample the spin configuration. In this sense, the performance of the AAN and quantum AAN is purely compared by the equilibrium state of both of the classical and quantum equilibrium state. In a strict sense, the last stage of the quantum annealing is similar to that of classical annealing without any quantum and thermal effects. Thus, we do not positively expect any differences to appear in both of the methods. Therefore, we theorize that the performance shown in the previous study is purely the Boltzmann sampling in the random input generator. Unfortunately, the previous study did not compare their method with the standard GAN and the AAN with classical Monte-Carlo sampling. Our aim is to investigate the QMC sampling as well as the classical sampling on the standard GAN to clarify the advantage of quantum AAN as proposed in the previous study. Below, we outline several experiments conducted to investigate any differences among various combinations used to generate the data through the standard GAN, the classical AAN, and the quantum AAN by QMC. The difference between classical Monte-Carlo and QMC simulation implies that non-trivial quantum effects exist in sampling even in the equilibrium state. No difference suggests that the quantum effect comes from the difference between the equilibrium state and the resulting state from the quantum annealer if it exists.

2.4 Associative Adversarial Network

As stated above, Arici et al.⁸⁾ introduced a new GAN framework called Associative Adversarial Network (AAN) using memory that learns the low-dimensional image features extracted by D. The AAN framework uses the samples drawn from the associative memory as input to G, instead of using the uniform noise on [0,1] as in the standard GAN. BM has been used as an associative memory by Arici et al. and several other studies since then^{8)?).10)} Similar to Eq. (1), D, G, and the associative memory are trained by optimizing the objective functions defined as follows:

$$V(G, D, \hat{\rho}) = \mathbb{E}_{x \sim p_{data}(x)}[\log D(x)] + \mathbb{E}_{f \sim \hat{\rho}(f)}[\log(1 - D(G(f)))] + \mathbb{E}_{f \sim \rho(f)}[\log \hat{\rho}(f)], \tag{13}$$

where ρ is the true distribution of low-dimensional image features (f) extracted by D, and $\hat{\rho}$ is the model distribution used as an associative memory. We find the solutions to the min-max-max game for $\min_G \max_{\hat{\rho}} \max_D V(G, D, \hat{\rho})$. Figure 1 shows an image of the implemented

C /1 F

structure.

In the experiments reported below, we trained AANs on a classical computer using both QMC and MCMC methods and compared their performance.

3. Experiments

We perform experiments to investigate if the effect of quantum sampling has more impact on GAN training than the work of associative memory has. We trained three models on the MNIST dataset: standard GAN, AAN using the classical sampling via MCMC, and AAN using quantum sampling via QMC. The standard GAN is almost identical to the original GAN^{3} and uses uniform noise z as input to G, but has a few structural differences (to facilitate normal training under the same conditions as the other AANs). We subsequently compared the stability of convergence of learning and the quality of the generated images.

3.1 Settings

3.1.1 Networks

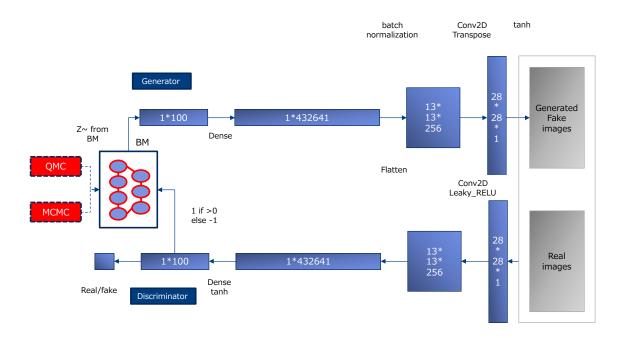


Fig. 1. Network structure in our experiment. The top half of the figure is the generator, and below it is the discriminator. Each network has a dense layer and a Conv2D layer. These networks are tied together through a BM.

The generator consists of a dense layer and a transposed convolutional layer, which is an output layer. As the value of a pixel in the image data is in the range -1 to 1, the output activation function is tanh. The D has almost the same layers and the output activation func-

tion is sigmoid. Figure 1 provides additional details. Associative memory is located between the G and D. In this experiment, we used three network topologies: complete, sparse, and bipart. The sparse network topology is called a chimera graph.³⁹⁾ The structure has a set of unit cells consisting of two sets of four qubits, as shown in Figure 2. Each qubit in one set of four qubits is connected to all the qubits in another set. The qubits in the same set are not connected to each other. One set of four qubits in a unit cell is connected to a set of qubits in another horizontally adjacent unit cell, and the other is connected to a vertically adjacent unit cell.

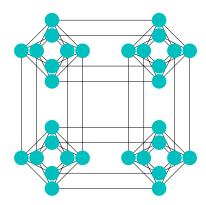


Fig. 2. Structure of sparse network topology with four unit cells.

3.1.2 Learning

We used the optimizer Adam while training both D and G, with the former having learning rate = 0.0002 and the latter having learning rate = 0.0004. The batch size was 128 and the number of iterations was 5000. In addition, label smoothing was applied to avoid overfitting as follows: True label = (1 - smoothing parameter) + 0.5(smoothing parameter), False label = 1 - True label, the parameter was set to 0.2. Furthermore, in this experiment, we trained three types of BMs, each with a different network topology, using a Gibbs sampling, which is an MCMC algorithm and QMC, respectively. These hyperparameters are summarized in Table 1. Because the nodes of BM take a value of either -1 or 1, these were transformed to continuous values in the same way as in previous research. The manner was as follows. Let z_i be the ith node of the BM and r be a random number drawn uniformly on [-1,1], we set $\alpha = -4$.

$$f(z_i) = \begin{cases} \frac{\exp(-\alpha(1-r)) - \exp(-2\alpha)}{1 - \exp(-2\alpha)} & (z_i = 1) \\ -1 & (z_i = -1) \end{cases}$$
(14)

0/1/

See Tables I, and II for the other hyper parameters.

	Complete	Sparse	Bipart
Learning rate for D	0.0002		
Learning rate for G	0.0004		
Batch size	128		
The number of iterations	5000		
Learning rate for BM	0.0004	0.002	0.0004
Inverse temperature	0.15	0.25	0.20

Table I. Hyperparameters used while learning classic AANs.

	Complete	Sparse	Bipart
Learning rate for D	0.0002		
Learning rate for G	0.0004		
Batch size	128		
The number of iterations	5000		
Learning rate for BM	0.0000015	0.000004	0.000002.5
Inverse temperature	50		
Trotter number	32		
Initial value of the transverse field: $\Gamma(0)$	10		

Table II. Hyperparameters used while learning quantum AANs. There are two additional parameters (Trotter number, $\Gamma(0)$) compared to the classics.

3.2 Result

Figure 3 shows the images generated by each model. They look almost identical. The D loss and G loss are described in Figure 4. The losses are defined as $-\mathbb{E}_{x\sim p_{data}}[\log(D(x))]/2 - \mathbb{E}_{z\sim\hat{\rho}}[\log(1-D(G^*(z)))]/2$, $-\mathbb{E}_{z\sim\hat{\rho}}[\log(D^*(G(z)))]$, respectively.^{3,40)} Let $\hat{\rho}$ be the distribution of the BM. The difference between the discrimination loss and generation loss is smaller than that of the normal GAN for all three network topologies at each iteration, both using the MCMC and the QMC method.

The Inception Score (IS) and the Fréchet Inception Distance (FID) are depicted in Figure 5. The IS, a measure of the quality and diversity of the generated images, is calculated using a pretrained model called the inception v3 network;⁴¹⁾ the FID,⁴²⁾ a measure of the distance




Fig. 3. (Top row) MNIST image generated using the MCMC. (Bottom row) Images generated using the QMC . Columns (a), (b), and (c) are generated from different BM networks, corresponding to complete, sparse, and bipart, from left to right.

between the generated images and the training data, is calculated using the same model. However, because the pretrained models used to calculate IS and FID in general have not learned the MNIST dataset, it is impossible to evaluate the images generated from the AANs. Thus, in this experiment, we built a neural network trained to discriminate MNIST handwritten digits, and used it to calculate the IS and FID, respectively.

In Figure 5, as both the classical AAN and the quantum AAN have higher IS than the normal GAN, it appears that the associative memory is helping to generate a clear and diverse image in the GAN framework.

As shown above, we find that the AAN has an advantage compared to the standard GAN because we set the BM to generate the random input to the generator G. However, we do not observe any relevant difference between the classical and QMC simulation. At the level to generate the equilibrium state by different fluctuations, no quantum merit exists. It appears that the quantum merit in the previous study on the quantum AAN originated from the nontrivial quantum effect in the quantum annealer. This is a highly nontrivial problem.

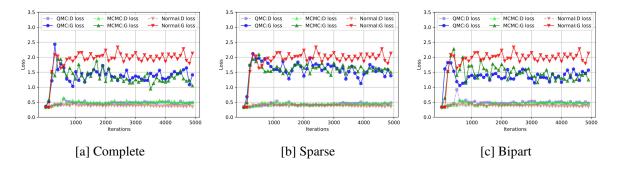


Fig. 4. Losses of discriminator and generator. The horizontal axis shows the number of iterations, and the vertical axis shows the loss of each generator and discriminator (G loss, D loss).

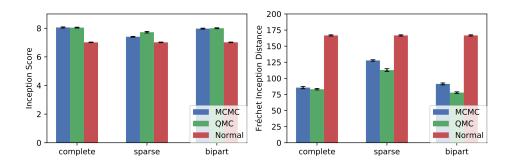


Fig. 5. The left graph shows Inception Score (IS) and the right shows Fréchet Inception Distance (FID). We generated images from the models trained by QMC, MCMC, and Normal GAN, and calculated IS and FID. This was repeated 10 times and the average of the IS and FID is shown in the graph.

A recent comparative study exhibited subtle differences between the classical simulation of the quantum many-body system and the non-equilibrium behavior of the quantum annealer. The remaining possibility why quantum AAN has any advantage compared to its classical counterpart stems from difference in the nonequilibrium behavior. However, the BM itself is based on the property of the equilibrium state: expectation in equilibrium. Thus, it is difficult to expect that any advantage of quantum AAN exists with the sampling by quantum annealer. In this sense, the quantum AAN is essentially the same as the AAN with classical/quantum Monte-Carlo sampling. Experiments using the sampling of the quantum annealer are more computation-intensive, and will thus be carried out in future studies.

4. Conclusion and Future work

This work was inspired by the work of Wilson et al., 11) who trained a classical BM using the D-Wave quantum annealer to generate samples that follow a noisy Gibbs-Boltzmann

distribution. In this work, we specifically examined whether quantum effects due to transverse magnetic fields contribute to the learning of GANs by simulating quantum annealing with QMC, except where it depends on properties specific to the D-wave device.

To compare with classical learning methods, we investigated whether there is a difference between classical and quantum sampling for learning AAN. It was reported to be more effective than regular GAN in previous studies. However, the results of our experiment suggest that there is no advantage in the quantum sampling learning method. Therefore, we conclude that there would be no quantum effect on the performance of AAN at the level to generate the equilibrium state by different fluctuations. Meanwhile, from the perspective of algorithm acceleration, there is still a possibility that a quantum annealer can be used to generate samples faster than a classical computer. Further studies are required to show how much faster it would operate. If any merit of the quantum AAN exists, the difference stems from the non-trivial quantum device as in the previous study investigating the nonequilibrium behavior. We will investigate the performance of the quantum AAN via quantum sampling from the D-Wave quantum annealer in comparison with the result obtained via QMC.

There are two directions for further research. The first is to examine applications to other machine learning algorithms, such as reinforcement learning⁴³⁾ and Bayesian statistics. The second is to try to apply other quantum sampling methods, such as Ising Born machine,⁴⁴⁾ to machine learning. These studies will contribute to the development of machine learning with quantum computation.

Acknowledgements

The authors would like to thank Manaka Okuyama for useful discussions. M. O. thanks financial support from the Next Generation High-Performance Computing Infrastructures and Applications R & D Program by MEXT, and MEXT-Quantum Leap Flagship Program Grant Number JPMXS0120352009.

10/1/

References

- 1) A. Krizhevsky, I. Sutskever, and G. E. Hinton: Advances in neural information processing systems **25** (2012) 1097.
- 2) H. Soltau, H. Liao, and H. Sak: arXiv preprint arXiv:1610.09975 (2016).
- 3) I. J. Goodfellow, J. Pouget-Abadie, M. Mirza, B. Xu, D. Warde-Farley, S. Ozair, A. Courville, and Y. Bengio: arXiv preprint arXiv:1406.2661 (2014).
- 4) Z. Wang, Q. She, and T. E. Ward: arXiv preprint arXiv:1906.01529 (2019).
- 5) T. Salimans, I. Goodfellow, W. Zaremba, V. Cheung, A. Radford, and X. Chen: arXiv preprint arXiv:1606.03498 (2016).
- 6) L. Metz, B. Poole, D. Pfau, and J. Sohl-Dickstein: CoRR abs/1611.02163 (2016).
- 7) M. Arjovsky, S. Chintala, and L. Bottou: arXiv:1701.07875 (2017).
- 8) T. Arici and A. Celikyilmaz: arXiv:1611.06953 (2016).
- 9) G. E. Hinton: Neural computation **14** (2002) 1771.
- 10) E. R. Anschuetz and C. Zanoci: Physical Review A **100** (2019) 052327.
- 11) M. Wilson, T. Vandal, T. Hogg, and E. G. Rieffel: Quantum Machine Intelligence **3** (2021) 19.
- 12) T. Kadowaki and H. Nishimori: Phys. Rev. E **58** (1998) 5355.
- 13) P. Ray, B. K. Chakrabarti, and A. Chakrabarti: Phys. Rev. B **39** (1989) 11828.
- 14) A. Das, B. K. Chakrabarti, and R. B. Stinchcombe: Phys. Rev. E **72** (2005) 026701.
- 15) A. Das and B. K. Chakrabarti: Rev. Mod. Phys. **80** (2008) 1061.
- O. Masayuki and N. Hidetoshi: Journal of Computational and Theoretical Nanoscience 8 (2011).
- 17) M. H. Amin: Physical Review A **92** (2015) 052323.
- 18) the mnist database of handwritten digits. http://yann.lecun.com/exdb/mnist/.
- 19) G. Rosenberg, P. Haghnegahdar, P. Goddard, P. Carr, K. Wu, and M. L. De Prado: IEEE Journal of Selected Topics in Signal Processing **10** (2016) 1053.
- 20) D. Venturelli, D. J. Marchand, and G. Rojo: arXiv preprint arXiv:1506.08479 (2015).
- 21) F. Neukart, G. Compostella, C. Seidel, D. Von Dollen, S. Yarkoni, and B. Parney: Frontiers in ICT 4 (2017) 29.

- 22) V. Kumar, G. Bass, C. Tomlin, and J. Dulny: Quantum Information Processing 17 (2018) 39.
- 23) C. Takahashi, M. Ohzeki, S. Okada, M. Terabe, S. Taguchi, and K. Tanaka: Journal of the Physical Society of Japan **87** (2018) 074001.
- 24) M. Ohzeki, C. Takahashi, S. Okada, M. Terabe, S. Taguchi, and K. Tanaka: Nonlinear Theory and Its Applications, IEICE **9** (2018) 392.
- 25) M. Ohzeki, A. Miki, M. J. Miyama, and M. Terabe: Frontiers in Computer Science 1 (2019) 9.
- 26) N. Nishimura, K. Tanahashi, K. Suganuma, M. J. Miyama, and M. Ohzeki: arXiv e-prints (2019) arXiv:1903.12478.
- 27) K. Yonaga, M. J. Miyama, and M. Ohzeki: arXiv: Quantum Physics (2020).
- 28) N. Ide, T. Asayama, H. Ueno, and M. Ohzeki. Maximum-Likelihood Channel Decoding with Quantum Annealing Machine, 2020.
- 29) S. Arai, M. Ohzeki, and K. Tanaka: Journal of the Physical Society of Japan **90** (2021) 074002.
- 30) T. Sato, M. Ohzeki, and K. Tanaka: Scientific Reports 11 (2021) 13523.
- 31) A. S. Koshikawa, M. Ohzeki, T. Kadowaki, and K. Tanaka: Journal of the Physical Society of Japan **90** (2021) 064001.
- 32) M. Yamamoto, M. Ohzeki, and K. Tanaka: Journal of the Physical Society of Japan 89 (2020) 025002.
- 33) N. Maruyama, M. Ohzeki, and K. Tanaka: (2021).
- 34) M. H. Amin, E. Andriyash, J. Rolfe, B. Kulchytskyy, and R. Melko: Physical Review X 8 (2018).
- 35) S. H. Adachi and M. P. Henderson: (2015).
- 36) M. Benedetti, J. Realpe-Gómez, R. Biswas, and A. Perdomo-Ortiz: Physical Review A **94** (2016) 022308.
- 37) H. Oshiyama and M. Ohzeki: Scientific Reports 12 (2022) 2146.
- 38) Y. Bando and H. Nishimori: Phys. Rev. A **104** (2021) 022607.
- 39) D-Wave System Documentation. https://docs.dwavesys.com/docs/latest/index.html.
- 40) N. Kodali, J. Abernethy, J. Hays, and Z. Kira: arXiv preprint arXiv:1705.07215 (2017).

1 4 /1 5

- 41) S. Barratt and R. Sharma: arXiv preprint arXiv:1801.01973 (2018).
- 42) M. Heusel, H. Ramsauer, T. Unterthiner, B. Nessler, and S. Hochreiter: Advances in neural information processing systems **30** (2017).
- 43) R. Ayanzadeh, M. Halem, and T. Finin: arXiv preprint arXiv:2001.00234 (2020).
- 44) B. Coyle, D. Mills, V. Danos, and E. Kashefi: npj Quantum Information 6 (2020) 1.

1 ~ /1 ^