Generating constrained run-and-tumble trajectories

Benjamin De Bruyne

LPTMS, CNRS, Univ. Paris-Sud, Université Paris-Saclay, 91405 Orsay, France

Satya N. Majumdar

LPTMS, CNRS, Univ. Paris-Sud, Université Paris-Saclay, 91405 Orsay, France

Grégory Schehr

Sorbonne Université, Laboratoire de Physique Théorique et Hautes Energies, CNRS UMR 7589, 4 Place Jussieu, 75252 Paris Cedex 05, France

E-mail: benjamin.debruyne@centraliens.net, satya.majumdar@universite-paris-saclay.fr, gregory.schehr@u-psud.fr

Abstract. We propose a method to exactly generate bridge run-and-tumble trajectories that are constrained to start at the origin with a given velocity and to return to the origin after a fixed time with another given velocity. The method extends the concept of effective Langevin equations, valid for Markovian stochastic processes such as Brownian motion, to a non-Markovian stochastic process driven by a telegraphic noise, with exponentially decaying correlations. We obtain effective space-time dependent tumbling rates that implicitly accounts for the bridge constraint. We extend the method to other types of constrained run-and-tumble particles such as excursions and meanders. The method is implemented numerically and is shown to be very efficient.

Contents

1	Introduction	3
2	Generating run-and-tumble bridges	6
3	Generalisation to other constrained run-and-tumble trajectories3.1Generating run-and-tumble excursions	
4	Summary and outlook	17
\mathbf{A}	Appendix A Useful results on the free run-and-tumble particle	

1. Introduction

Brownian motion is the most popular stochastic process and has a tremendous number of applications in science. In one dimension, a *free* Brownian motion x(t) evolves according to the Langevin equation

$$\dot{x}(t) = \sqrt{2} D \eta(t) , \qquad (1)$$

where D is the diffusion coefficient and $\eta(t)$ is an *uncorrelated* Gaussian white noise with zero mean and correlations $\langle \eta(t)\eta(t')\rangle = \delta(t-t')$. In many practical situations, it is necessary to simulate Brownian motion numerically. This can be easily done by discretising the Langevin equation (1) over small time increments Δt :

$$x(t + \Delta t) = x(t) + \sqrt{2D} \eta(t) \Delta t, \qquad (2)$$

and drawing at each time step a Gaussian random variable $\sqrt{2D} \eta(t) \Delta t$ with zero mean and variance $2D\Delta t$. In many applications, such as in the study of foraging animals [1-5], financial stock markets [6,7], or in statistical testing [8,9], one is only interested in particular trajectories that satisfy some condition. For instance, one can decide to study only *bridge* trajectories which, as their name suggests, are trajectories that start at the origin and return to the origin after a fixed time t_f . How to generate efficiently such bridge configurations for a Brownian motion? A naive algorithm would be to generate all possible trajectories of Brownian motion up to time t_f , starting at the origin, and retain only those that come back to the origin at time t_f . Such a naive method is obviously computationally wasteful. This is part of a more general question: how to efficiently sample atypical rare trajectories with a given statistical weight, which is typically very small [10-16]? In the context of Brownian motion, one can also ask how to generate other constrained Brownian motions, going beyond the bridge. Examples of such constrained Brownian motions include Brownian excursions, Brownian meanders, reflected Brownian motions, etc. [17–21]. Fortunately, constrained Brownian motions have been extensively studied and there exist several methods to sample them [22-25]. One of them, which is quite powerful and perhaps the easiest relies on writing an effective Langevin equation with an effective force term that implicitly accounts for the constraint [24, 25]. For the Brownian bridge $x_B(t)$, the effective Langevin equation reads [24, 25]

$$\dot{x}_B(t) = \sqrt{2D} \,\eta(t) - \frac{x_B(t)}{t_f - t} \,, \tag{3}$$

where the subscript B refers to the bridge condition, and the additional term is an effective force term that implicitly accounts for the bridge constraint. The effective Langevin equation (3) can be discretised over time to numerically generate Brownian bridge trajectories with the appropriate statistical weight. The concept of effective Langevin equation is quite robust and can be easily extended to other types of constrained Brownian motions such as excursions, meanders and non-intersecting

Brownian motions [24–28]. In addition, the concept was recently extended to the case of discrete-time random walks with arbitrary jump distributions, including fat-tailed distributions, and was also shown to be quite a versatile method [29].

While for Markov processes, such as the Brownian motion, the effects of constraints (e.g., bridges, excursions, meanders, etc) can be included in an effective Langevin equation (alternatively in effective transition probabilities for discrete-time processes), a similar effective Langevin approach is still lacking for non-Markovian processes which are however abundant in nature [30]. For such processes, there are thus two levels of complexity: (i) the non-Markovian nature of the dynamics indicating temporal correlations in the history of the process and (ii) the effects of the additional geometrical constraints such as the bridge constraint. This two-fold complexity renders the derivation of an effective Langevin equation rather challenging for non-Markovian processes for which we show that the effective Langevin equation, ensuring the geometric constraints, can be derived exactly.

Our example of a non-Markovian stochastic process is the celebrated run-andtumble dynamics of a particle in one dimension, also known as the persistent random walk [31–33], which is of much current interest in the context of active matter [34–36]. The run-and-tumble particle (RTP) is a simple model that describes self-propelled particles such as the *E. coli* bacteria [34], that are able to move autonomously rendering them inherently different from the standard passive Brownian motion. Active noninteracting particles, including the run-and-tumble model, have been studied extensively in the recent past, both experimentally and theoretically [34–38]. Even for such noninteracting systems, a plethora of interesting phenomena have been observed, arising purely from the "active nature" of the driving noise. Such phenomena include, e.g., non-trivial density profiles [39–46], dynamical phase transitions [47–49], anomalous transport properties [48, 50–52], or interesting first-passage and extremal statistics [53–71].

In its simplest form, a free one-dimensional RTP moves (runs) with a fixed velocity v_0 in the positive direction during a random time Δt drawn from an exponential distribution $p(\Delta t) = \gamma e^{-\gamma \Delta t}$ after which it changes direction (tumbles) and goes in the negative direction during another random time. The process continues and the particle performs this run-and-tumble motion indefinitely. The position of the particle x(t) evolves according to the Langevin equation

$$\dot{x}(t) = v_0 \,\sigma(t) \,, \tag{4}$$

where $\sigma(t)$ is a telegraphic noise that switches between the values 1 and -1 with a *constant* rate γ (see figure 1). During an infinitesimal time interval dt, the particle changes direction with probability γdt or remains in the same direction with the

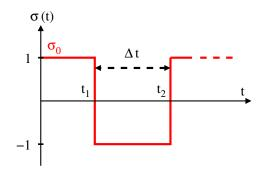


Figure 1: Telegraphic noise $\sigma(t)$ driving the sign of the velocity of the RTP. The signal switches with a constant rate γ . The time between two consecutive switches Δt is drawn independently from an exponential distribution $p(\Delta t) = \gamma e^{-\gamma \Delta t}$. The sequence of tumbling times t_1, \ldots, t_n follow a Poisson process of constant rate γ .

complementary probability $1 - \gamma dt$:

$$\sigma(t+dt) = \begin{cases} \sigma(t) & \text{with prob.} = 1 - \gamma \, dt \,, \\ -\sigma(t) & \text{with prob.} = \gamma \, dt \,. \end{cases}$$
(5)

Consequently, the time between two consecutive tumbles Δt is drawn independently from an exponential distribution $p(\Delta t) = \gamma e^{-\gamma \Delta t}$ and the sequence of tumbling times follow a Poisson process with constant rate γ (see figure 1). To generate a trajectory x(t) of a free RTP starting from the origin with a given initial velocity

$$x(0) = 0, \quad \dot{x}(0) = \sigma_0 v_0,$$
 (6)

where $\sigma_0 = \pm 1$, one simply generates a sequence of tumbling times t_1, \ldots, t_n that follow a homogeneous Poisson process of constant rate γ :

$$t_{m+1} = t_m + \Delta t_m \,, \tag{7}$$

where Δt_m are independently drawn from an exponential distribution $p(\Delta t) = \gamma e^{-\gamma \Delta t}$. Then, the trajectory x(t) of the particle is simply obtained by integrating the equation of motion (4) which yields the piecewise linear function:

$$x(t) = \sigma_0 v_0 (-1)^n (t - t_n) + \sum_{m=0}^{n-1} \sigma_0 v_0 (-1)^m (t_{m+1} - t_m), \qquad (8)$$

where n is such that t_n is the latest tumbling time before t, i.e. such that $t_n < t < t_{n+1}$. The sum in (8) accounts for all complete runs that happened before t and the first term corresponds to the last run that is not yet completed at time t. This sampling method works well to generate *free* run-and-tumble trajectories. However, as in the case of Brownian motion, some applications require to only sample specific trajectories, such as bridge trajectories where, in addition to satisfy the initial condition (6), the particle must also return to the origin after a fixed time t_f with a given velocity $\sigma_f v_0$:

$$x(t_f) = 0, \quad \dot{x}(t_f) = \sigma_f v_0,$$
 (9)

where $\sigma_f = \pm 1$. Note that the final position need not necessarily be the origin but any fixed point in space – here for simplicity we only consider the case where the final position coincides with the origin. One possible application of run-and-tumble bridge trajectories is in the context of animal foraging, where animals typically return to their nest after a fixed time, and one could study the persistence and memory effects in their trajectories [1–5]. Unfortunately, as in the case of Brownian motion, obtaining realisations of bridge trajectories using the free sampling method would be computationally wasteful. As argued in the introduction, one needs an efficient algorithm to generate run-and-tumble bridge trajectories, in a similar spirit as the effective Langevin equation (3) for Brownian motion. In this paper, we derive an exact effective Langevin equation for RTPs to generate bridge trajectories efficiently. We show that the effective process, that automatically takes care of the bridge constraints (6) and (9) can be written as

$$\dot{x}(t) = v_0 \,\sigma^*(x, \dot{x}, t \,|\, \sigma_0, t_f, \sigma_f)\,, \tag{10}$$

where $\sigma^*(x, \dot{x}, t \mid \sigma_0, t_f, \sigma_f)$ is now an effective telegraphic noise that switches between the values 1 and -1 with a space-time dependent rate $\gamma^*(x, \dot{x}, t \mid \sigma_0, t_f, \sigma_f)$, which we compute exactly (18). Finally, we show how to extend the method to other types of constrained RTP trajectories, such as the excursion (a bridge RTP that is additionally constrained to remain above the origin) and the meander (where the RTP is constrained not to cross the origin and with a free end point). We illustrate our method by numerical simulations (the code is available as a Python notebook in [72]).

The rest of the paper is organised as follows. In section 2, we present the derivation of the effective Langevin equation for the bridge RTP and derive the effective tumbling rate that accounts for the bridge constraint. In section 3, we generalise the effective Langevin equation to the case of other constrained run-and-tumble trajectories such as the excursion and the meander and derive their effective tumbling rates. Finally, in section 4, we conclude and provide perspectives for further research. Some useful results on the run-and-tumble process are recalled in Appendix A.

2. Generating run-and-tumble bridges

The derivation of the effective Langevin equation for the bridge RTP follows similar ideas to the ones developed for continuous and discrete time Markov processes [25, 29]. The key point is that the free run-and-tumble process, though non-Markovian in the *x*coordinate, becomes Markovian in the phase space (x, \dot{x}) . Therefore, a bridge trajectory satisfying the initial and final conditions (6)-(9) can be decomposed into two independent paths over the time intervals [0, t] and $[t, t_f]$ (see figure 2). As a result, the bridge probability distribution $P_B(x, t, \sigma | \sigma_0, t_f, \sigma_f)$ to find the particle at *x* with a velocity $\dot{x} = \sigma v_0$ at time *t* given that it satisfies the bridge conditions (6)-(9) can be decomposed

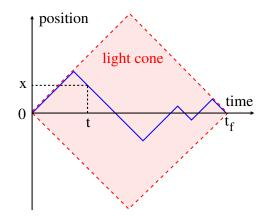


Figure 2: A sketch of a run-and-tumble bridge trajectory that starts at the origin with a positive velocity $\dot{x} = +v_0$ and returns to the origin at a fixed time t_f with a negative velocity $\dot{x} = -v_0$. Due to the Markov property in the extended phase space (x, \dot{x}) , the bridge trajectory can be decomposed into two independent parts: a left part over the time interval [0, t], where the particle freely moves from the point $(0, +v_0)$ to the point $(x, -v_0)$ at time t and a right part over the time interval $[t, t_f]$, where it moves from the point $(x, -v_0)$ at time t to the point $(0, -v_0)$ at time t_f . The combination of the finite velocity of the particle and the bridge condition induces a double sided light cone in which the particle must remain (shaded red region).

as a simple product

$$P_B(x, t, \sigma \,|\, \sigma_0, t_f, \sigma_f) = \frac{P(x, t, \sigma \,|\, \sigma_0) \,Q(x, t_f - t, \sigma \,|\, \sigma_f)}{P(x = 0, t_f, \sigma_f \,|\, \sigma_0)},$$
(11)

where the subscript *B* refers to "bridge". The first term $P(x, t, \sigma | \sigma_0)$ in (11) accounts for the first path over [0, t] and is the probability density of the free particle to be located at position *x* at time *t* with velocity $\dot{x} = \sigma v_0$ given that it started at the origin with velocity $\dot{x} = \sigma_0 v_0$. This is usually referred to as the forward propagator. The second term $Q(x, t, \sigma | \sigma_f)$ is the probability density of the free particle to reach the origin at time *t* with velocity $\dot{x} = \sigma_f v_0$ given that it started at *x* with velocity $\dot{x} = \sigma v_0$. We will refer to it as the backward propagator. The denominator in (11) is a normalisation factor that accounts for all the bridge trajectories such that $\int_{-\infty}^{\infty} dx \sum_{\sigma=\pm} P_B(x, t, \sigma | \sigma_0, t_f, \sigma_f) = 1$.

Using Markov properties, one can see that the free forward propagator $P(x, t, \sigma | \sigma_0)$ and backward propagator $Q(x, t, \sigma | \sigma_f)$ evolve according to Fokker-Plank equations. For conciseness, we will drop the conditional dependence in the differential equations below and use the shorthand notation $P(x, t, \sigma) \equiv P(x, t, \sigma | \sigma_0)$, $Q(x, t, \sigma) \equiv Q(x, t, \sigma | \sigma_f)$. To obtain the Fokker-Plank equations for the forward propagator, let us consider an infinitesimal time interval [t - dt, t] and suppose that the particle is located at x at time t with velocity $\dot{x} = \sigma v_0$. In the time interval [t - dt, t], we see from the telegraphic equation (5) that the particle either traveled with velocity $\dot{x} = \sigma v_0$ from $x - \sigma v_0 dt$ to x or tumbled with velocity $\dot{x} = -\sigma v_0$ and remained at x. The first event happens with probability $1 - \gamma dt$ and the second event happens with the complementary probability γdt . We can now write the following equation for the forward propagator

$$P(x,t,\sigma) = (1 - \gamma dt) P(x - \sigma v_0 dt, t - dt, \sigma) + \gamma dt P(x,t - dt, -\sigma).$$
(12)

Expanding (12) to first order in dt and writing separate equations for $\sigma = +1$ and $\sigma = -1$, we find that $P(x, t, \sigma)$ satisfies a set of two coupled equations, called the *forward* Fokker-Plank equations:

$$\partial_t P(x,t,+) = -v_0 \,\partial_x P(x,t,+) - \gamma \,P(x,t,+) + \gamma \,P(x,t,-)\,, \tag{13a}$$

$$\partial_t P(x,t,-) = +v_0 \,\partial_x P(x,t,-) - \gamma \,P(x,t,-) + \gamma \,P(x,t,+) \,. \tag{13b}$$

The forward propagator $P(x, t, \sigma | \sigma_0)$ of the free particle can be obtained analytically by solving the differential equations (13) on the real line along with the initial condition $P(x, t = 0, \sigma | \sigma_0) = \delta_{\sigma,\sigma_0} \delta(x)$. To obtain the Fokker-Plank equations for the backward propagator, we instead consider an infinitesimal time interval [0, dt] and suppose that the particle is initially located at x at time t = 0 with velocity $\dot{x} = \sigma v_0$. In the time interval [0, dt], the particle either traveled with velocity $\dot{x} = \sigma v_0$ to $x + \sigma v_0 dt$ or tumbled to a velocity $\dot{x} = -\sigma v_0$ and remained at x. After either of these two events, the particle must reach the origin in a time t - dt. Therefore, we can write the following equation for the backward propagator

$$Q(x,t,\sigma) = (1 - \gamma dt) Q(x + \sigma v_0 dt, t - dt, \sigma) + \gamma dt Q(x,t - dt, -\sigma), \qquad (14)$$

which, after expanding to first order in dt, gives the backward Fokker-Plank equations:

$$-\partial_t Q(x,t,+) = +v_0 \,\partial_x Q(x,t,+) - \gamma \,Q(x,t,+) + \gamma \,Q(x,t,-) \,, \tag{15a}$$

$$-\partial_t Q(x,t,-) = -v_0 \,\partial_x Q(x,t,-) - \gamma \,Q(x,t,-) + \gamma \,Q(x,t,+) \,. \tag{15b}$$

The backward propagator $Q(x, t, \sigma | \sigma_f)$ of the free particle can be obtained analytically by solving the differential equations (15) on the real line along with the initial condition $Q(x, t = 0, \sigma | \sigma_f) = \delta_{\sigma,\sigma_f} \delta(x)$. The derivation can be found in e.g. [70] and the results are recalled in Appendix A. It is now easy to show that the bridge propagator $P_B(x, t, \sigma | \sigma_0, t_f, \sigma_f)$ defined in (11) in terms of P and Q satisfies a similar set of Fokker-Plank equations. Omitting the conditional dependence for conciseness, we find that the bridge propagator satisfies the effective Fokker-Plank equations

$$\partial_t P_B(x,t,+) = -v_0 \partial_x P_B(x,t,+) - \gamma_B^*(x,+,t) P_B(x,t,+) + \gamma_B^*(x,-,t) P_B(x,t,-),$$
(16a)

$$\partial_t P_B(x,t,-) = +v_0 \partial_x P_B(x,t,-) - \gamma_B^*(x,-,t) P_B(x,t,-) + \gamma_B^*(x,+,t) P_B(x,t,+),$$
(16b)

where the transition rates are now space-time dependent:

$$\gamma_B^*(x, \dot{x} = +v_0, t \,|\, \sigma_0, t_f, \sigma_f) = \gamma \, \frac{Q(x, \tau, - \,|\, \sigma_f)}{Q(x, \tau, + \,|\, \sigma_f)},$$
(17a)

$$\gamma_B^*(x, \dot{x} = -v_0, t \,|\, \sigma_0, t_f, \sigma_f) = \gamma \frac{Q(x, \tau, + \,|\, \sigma_f)}{Q(x, \tau, - \,|\, \sigma_f)},$$
(17b)

where $\tau = t_f - t$ and Q is the free backward propagator satisfying the backward Fokker-Plank equations (15). One can easily check that the effective equations (16) conserve the probability current such that the bridge propagator is indeed normalised to unity $\int_{-\infty}^{\infty} dx \sum_{\sigma=\pm} P_B(x, t, \sigma | \sigma_0, t_f, \sigma_f) = 1$. Physically, the effective tumbling rate is the free tumbling rate that is modified in such a way that tumbling events that bring the particle closer to the origin are more likely to happen. Using the expression of the free backward propagator (recalled in Appendix A), we find the exact expressions of the transition rates. For example, when $\sigma_0 = +1$ and $\sigma_f = -1$, we get

$$\gamma_B^*(x, \dot{x} = +v_0, t \mid +, t_f, -) = 2\gamma \,\delta[f(\tau, x)] + \gamma \,\sqrt{\frac{g(\tau, x)}{f(\tau, x)}} \frac{I_1[h(\tau, x)]}{I_0[h(\tau, x)]}, \tag{18a}$$

$$\gamma_B^*(x, \dot{x} = -v_0, t \mid +, t_f, -) = \gamma \frac{1}{2 \,\delta[f(\tau, x)] + \sqrt{\frac{g(\tau, x)}{f(\tau, x)}} \frac{I_1[h(\tau, x)]}{I_0[h(\tau, x)]}},$$
(18b)

where $\tau = t_f - t$. In the expressions (18), $I_0(z)$ and $I_1(z)$ denote the modified Bessel functions while the functions f, g, and h are defined as

$$f(t,x) = \gamma t - \frac{\gamma x}{v_0}, \quad g(t,x) = \gamma t + \frac{\gamma x}{v_0}, \quad h(t,x) = \sqrt{f(t,x)g(t,x)}.$$
 (19)

The Dirac delta terms in the effective rates (18) enforce the particle to remain in the double sided light cone defined as (see figure 2)

$$\begin{cases} |x| \le v_0 t, & \text{when } 0 \le t \le \frac{t_f}{2}, \\ |x| \le v_0 (t_f - t), & \text{when } \frac{t_f}{2} \le t \le t_f, \end{cases}$$
(20)

which is a natural boundary induced by the combination of the finite velocity of the particle along with the bridge constraint. In practice, when performing numerical simulations, these Dirac delta terms can be safely removed from the effective tumbling rates and can be replaced by hard constraints such that the particle must remain in the double sided light cone (20).

By comparing the effective Fokker-Plank equations for the bridge propagator (16) with the ones for the free propagator (13), one can see that the bridge constraint is encoded in the space-time dependency of the tumbling rates and lead to the effective Langevin equation (10) with a space-time dependent telegraphic noise presented in the introduction. RTPs with space and time dependent tumbling rates are relatively easy to simulate and there have been quite a few recent studies on them [45, 48, 50, 63]. Unlike these models where the space and time dependency of the tumbling rates are "put in by hand", here we see from first principle how geometric constraints, such as the bridge condition, naturally generates space-time dependent tumbling rates. To generate trajectories of RTPs with space-time dependent tumbling rates, one proceeds as follows. Instead of generating a sequence of tumbling times that follow a *homogeneous* Poisson process with constant rate γ , as presented in the introduction, one needs to generate a

sequence of times that follow a non homogeneous Poisson process with a variable rate. There exist several methods to generate non homogeneous Poisson processes (see [73] for a review). A quick and simple method is to discretise the effective equation (10) over small time increments Δt which, omitting the conditional dependence, writes

$$x_B(t + \Delta t) = x_B(t) + v_0 \,\Delta t \,\sigma_B^*(x_B, \dot{x}_B, v_0, t) \,, \tag{21}$$

and to evolve the telegraphic signal according to

$$\sigma_B^*(x_B, \dot{x}_B, v_0, t + \Delta t) = \begin{cases} \sigma_B^*(x_B, \dot{x}_B, v_0, t) & \text{with prob.} = 1 - \gamma_B^*(x_B, \dot{x}_B, t) \Delta t, \\ -\sigma_B^*(x_B, \dot{x}_B, v_0, t) & \text{with prob.} = \gamma_B^*(x_B, \dot{x}_B, t) \Delta t. \end{cases}$$
(22)

This method is very simple to implement but nevertheless requires to choose the time increments Δt sufficiently small such that the switching probabilities in (22) do not exceed unity, which can be an issue if one is interested in regimes close to the light cone structure where the effective rates become large and might require more advanced sampling techniques [73]. Nevertheless, this method effectively generates run-andtumble bridge trajectories and works well in practice (see left panel in figure 3). In the right panel in figure 3, we computed numerically the probability distribution of the position at some intermediate time $t = t_f/2$, by generating bridge trajectories from the effective tumbling rates (18) and compared it to the theoretical position distribution for the bridge propagator which can be easily computed by substituting the free forward and backward propagators (recalled in the Appendix A) in the expression of the bridge propagator in (11):

$$P_B(x,t,-|+,t_f,-) = \frac{\gamma}{2v_0} \frac{I_0[h(t,x)]}{I_0[\gamma t_f]} \left(2\,\delta[f(\tau,x)] + \sqrt{\frac{g(\tau,x)}{f(\tau,x)}} I_1[h(\tau,x)] \right) \,, \quad (23a)$$

$$P_B(x,t,+|+,t_f,-) = P_B(x,\tau,-|+,t_f,-), \qquad (23b)$$

where $\tau = t_f - t$. In the expressions (23), $I_0(z)$ and $I_1(z)$ denote the modified Bessel functions. As can be seen in figure 3, the agreement is excellent. Note that in the diffusive limit when

$$v_0 \to \infty, \quad \gamma \to \infty, \quad \text{with } D \equiv \frac{v_0^2}{2\gamma} \text{ fixed},$$
 (24)

where D is the effective diffusion coefficient, the effective tumbling rates (18) both become the same constant γ which is independent of x and t. The signature of the bridge constraint can be found in the second order term of this limit which gives

$$\gamma_B^*(x, \dot{x} = +v_0, t \mid +, t_f, -) \sim \gamma + \frac{x}{\tau \sqrt{2D}} \gamma^{\frac{1}{2}} + O(\gamma^{-1}), \qquad (25a)$$

$$\gamma_B^*(x, \dot{x} = -v_0, t \mid +, t_f, -) \sim \gamma - \frac{x}{\tau \sqrt{2D}} \gamma^{\frac{1}{2}} + O(\gamma^{-1}).$$
(25b)

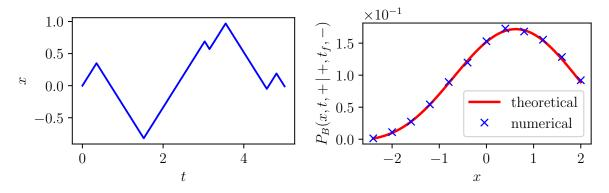


Figure 3: Left panel: A typical bridge trajectory of a RTP starting at the origin with a positive velocity $\dot{x} = +v_0$ and returning to the origin after a time $t_f = 5$ with a negative velocity $\dot{x} = -v_0$. The trajectory was generated using the effective tumbling rates (18). Right panel: Position distribution at $t = t_f/2$ for a RTP starting at the origin with a positive velocity $\dot{x} = +v_0$ and returning to the origin after a time $t_f = 5$ with a negative velocity $\dot{x} = -v_0$. The position distribution $P_B(x, t, + | +, t_f, -)$ obtained numerically by sampling from the effective tumbling rates (18) is compared with the theoretical prediction (23). The agreement is excellent. Note that the Dirac delta function in (23) is not shown to fit the data within the limited window size.

Note that one needs to retain the subleading terms up to order $O(\sqrt{\gamma})$ in order to capture the nontrivial *x*-dependence, which indeed ensures the bridge condition. Upon inserting these rates in the effective Fokker-Plank equations (16) and solving for $P_B(x,t) \equiv P_B(x,t,+) + P_B(x,t,-)$ by adding and subtracting the two equations, we find that the first order terms in the tumbling rates cancel out and we recover the well-known effective Fokker-Plank equation for Brownian motion

$$\partial_t P_B(x,t) = D \partial_x [\partial_x P_B(x,t) - 2P_B(x,t) \partial_x \ln(Q(x,\tau))], \qquad (26)$$

where $\tau = t_f - t$ and $Q(x, \tau) = \frac{1}{\sqrt{4\pi D\tau}} e^{-x^2/4D\tau}$ is the free Brownian backward propagator. This Fokker-Plank equation leads to the effective Langevin equation (3) that generates Brownian bridges presented in the introduction.

3. Generalisation to other constrained run-and-tumble trajectories

In the previous section, we obtained effective tumbling rates to generate bridge runand-tumble trajectories. In this section, we generalise the method to other types of constrained run-and-tumble trajectories, namely excursions and meanders.

3.1. Generating run-and-tumble excursions

An excursion is a bridge trajectory that is further constrained to remain above the origin. The particle must start from the origin $x_0 = 0$, necessarily in the state $\sigma_0 = +1$, and return to the origin at the time t_f , necessarily in the state $\sigma_f = -1$, while never

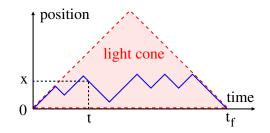


Figure 4: A sketch of a run-and-tumble excursion trajectory that starts at the origin and returns to the origin at a fixed time t_f while remaining positive. Due to the Markov property in the extended phase space (x, \dot{x}) , the excursion trajectory can be decomposed into two independent parts: a left part over the interval [0, t], where the particle moves from the point $(0, +v_0)$ to the point $(x, -v_0)$ at time t while staying positive and a right part over the interval $[t, t_f]$, where it moves from the point $(x, -v_0)$ at time t to the point $(0, -v_0)$ at time t_f while staying positive. The combination of the finite velocity of the particle and the excursion condition induces a positive double sided light cone in which the particle must remain (shaded red region).

crossing the origin:

$$x(0) = x(t_f) = 0, \quad \dot{x}(0) = +v_0, \quad x(t') \ge 0 \quad \forall t' \in [0, t_f], \quad \dot{x}(t_f) = -v_0.$$
(27)

Similarly to the bridge propagator (11), the propagator for an excursion can be written as (see figure 4)

$$P_E(x, t, \sigma \mid t_f) = \frac{P_{\text{absorbing}}(x, t, \sigma) Q_{\text{absorbing}}(x, t_f - t, \sigma)}{P_{\text{absorbing}}(x = 0, t_f)},$$
(28)

where the subscript E refers to "excursion", and $P_{\text{absorbing}}$ and $Q_{\text{absorbing}}$ are now the forward and backward propagator of the free RTP in the presence of an absorbing boundary located at the origin. They satisfy the set of Fokker-Plank equations (13) and (15) that must now be solved on the half line with the initial condition $P_{\text{absorbing}}(x, t = 0, \sigma) = \delta_{\sigma,+}\delta(x)$ and $Q_{\text{absorbing}}(x, t = 0, \sigma) = \delta_{\sigma,-}\delta(x)$. The boundary conditions at x = 0 can be obtained by looking at the differential forms (12)-(14) and are found to be $P_{\text{absorbing}}(x = 0, t, +) = 0$ and $Q_{\text{absorbing}}(x = 0, t, -) = 0$. Following the steps in the previous section, we find that the analog of the effective tumbling rates (17) are given by

$$\gamma_E^*(x, \dot{x} = +v_0, t \mid t_f) = \gamma \frac{Q_{\text{absorbing}}(x, \tau, -)}{Q_{\text{absorbing}}(x, \tau, +)}, \qquad (29a)$$

$$\gamma_E^*(x, \dot{x} = -v_0, t \mid t_f) = \gamma \frac{Q_{\text{absorbing}}(x, \tau, +)}{Q_{\text{absorbing}}(x, \tau, -)}, \qquad (29b)$$

where $\tau = t_f - t$ and $Q_{\text{absorbing}}$ is the backward propagator of the free particle in the presence of an absorbing boundary. Using its expression (recalled in Appendix A), we

find the exact expressions of the transition rates:

$$\gamma_E^*(x, \dot{x} = +v_0, t \mid t_f) = 2 \, \frac{\gamma v_0 \tau}{x} \, \delta[f(\tau, x)] + \frac{\gamma^2 x}{v_0} \, \sqrt{\frac{g(\tau, x)}{f(\tau, x)}} \frac{I_1[h(\tau, x)]}{\frac{\gamma x}{v_0} I_0[h(\tau, x)] + \sqrt{\frac{f(\tau, x)}{g(\tau, x)}} I_1[h(\tau, x)]}$$
(30a)

$$\gamma_E^*(x, \dot{x} = -v_0, t \mid t_f) = \gamma \frac{1}{2 \frac{v_0 \tau}{x} \delta[f(\tau, x)] + \frac{\gamma x}{v_0} \sqrt{\frac{g(\tau, x)}{f(\tau, x)}} \frac{I_1[h(\tau, x)]}{\frac{\gamma x}{v_0} I_0[h(\tau, x)] + \sqrt{\frac{f(\tau, x)}{g(\tau, x)}} I_1[h(\tau, x)]}},$$
(30b)

where $\tau = t_f - t$. In the expressions (30), $I_0(z)$ and $I_1(z)$ denote the modified Bessel functions while the functions f, g, and h are defined in (19). As in the bridge case, the Dirac delta terms in the effective rates (30) enforce the particle to remain in the positive double sided light cone defined as (see figure 4)

$$\begin{cases} 0 \le x \le v_0 t, & \text{when } 0 \le t \le \frac{t_f}{2}, \\ 0 \le x \le v_0 (t_f - t), & \text{when } \frac{t_f}{2} \le t \le t_f, \end{cases}$$
(31)

which is a natural boundary induced by the combination of the finite velocity of the particle along with the excursion constraint. In practice, when performing numerical simulations, these Dirac delta terms can be safely removed from the effective tumbling rates and be replaced by hard constraints such that the particle must remain in the positive double sided light cone (31).

The effective rates (30) generate run-and-tumble excursion trajectories (see left panel in figure 5). In the right panel in figure 5, we computed numerically the probability distribution of the position at some intermediate time $t = t_f/2$, by generating excursion trajectories from the effective tumbling rates (30) and compared it to the theoretical position distribution for the excursion propagator which can be easily computed by substituting the forward and backward propagators of a free particle in the presence of an absorbing boundary (recalled in the Appendix A) in the expression of the excursion propagator in (28):

$$P_{E}(x,t,+) = \frac{\gamma t_{f}}{I_{1}[\gamma t_{f}](v_{0}\tau+x)} \left(\frac{\gamma x}{v_{0}}I_{0}[h(\tau,x)] + \sqrt{\frac{f(\tau,x)}{g(\tau,x)}}I_{1}[h(\tau,x)]\right) \\ \times \left(\delta[f(t,x)] + \frac{\gamma x}{v_{0}}\frac{1}{\sqrt{f(t,x)}g(t,x)}I_{1}[h(t,x)]\right),$$
(32a)

$$P_E(x,t,-) = P_E(x,\tau,+),$$
 (32b)

where $\tau = t_f - t$. In the expressions (32), $I_0(z)$ and $I_1(z)$ denote the modified Bessel functions while the functions f, g, and h are defined in (19). As can be seen in figure 5, the agreement is excellent. As in the bridge case, we can compute the diffusive limit

,

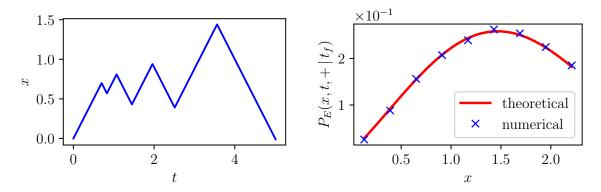


Figure 5: Left panel: A typical excursion trajectory of a RTP starting at the origin and returning to the origin after a time $t_f = 5$ while remaining positive. The trajectory was generated using the effective tumbling rates (30). Right panel: Position distribution at $t = t_f/2$ for a RTP starting at the origin and returning to the origin after a time $t_f = 5$ while remaining positive. The position distribution $P_E(x, t, + | t_f)$ obtained numerically by sampling from the effective tumbling rates (30) is compared with the theoretical prediction (32). The agreement is excellent. Note that the Dirac delta function in (32) is not shown to fit the data within the limited window size.

(24) of the effective rates (30) to find that they take a rather simple form

$$\gamma_E^*(x, \dot{x} = +v_0, t \mid t_f) \sim \gamma + \left(\frac{x}{\tau \sqrt{2D}} - \frac{\sqrt{2D}}{x}\right) \gamma^{\frac{1}{2}} + O(\gamma^{-1}),$$
 (33a)

$$\gamma_E^*(x, \dot{x} = -v_0, t \,|\, t_f) \sim \gamma - \left(\frac{x}{\tau \sqrt{2D}} - \frac{\sqrt{2D}}{x}\right) \,\gamma^{\frac{1}{2}} + O(\gamma^{-1})\,,$$
 (33b)

which, upon inserting in the effective Fokker-Plank equations (16) gives back the effective Langevin equation for Brownian excursions [25].

3.2. Generating run-and-tumble meanders

A meander is a trajectory that starts at the origin and stays above it, regardless of its final position. The particle must start from the origin $x_0 = 0$, necessarily in the state $\sigma_0 = +1$, and remain above the origin up to time t_f :

$$x(0) = 0, \quad \dot{x}(0) = +v_0, \quad x(t') \ge 0 \quad \forall t' \in [0, t_f].$$
 (34)

Similarly to the bridge propagator (11), the propagator for a meander can be written as (see figure 6)

$$P_M(x,t,\sigma \mid t_f) = \frac{P_{\text{absorbing}}(x,t,\sigma) S(x,t_f-t,\sigma)}{S(x=0,t_f,+)},$$
(35)

where the subscript M refers to "meander", $P_{\text{absorbing}}$ is the forward propagator in the presence of an absorbing boundary located at the origin defined in the previous section. In expression (35), $S(x, t, \sigma)$ denotes the survival probability, i.e. the probability

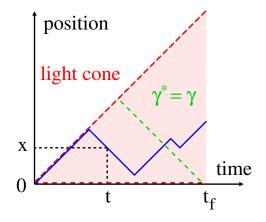


Figure 6: A sketch of a run-and-tumble meander trajectory that starts at the origin and remains positive up to a time t_f . Due to the Markov property in the extended phase space (x, \dot{x}) , the meander trajectory can be decomposed into two independent parts: a left part over the interval [0, t], where the particle moves from the point $(0, +v_0)$ to the point $(x, -v_0)$ at time t while staying positive, and a right part over the interval $[t, t_f]$, where it moves from the point $(x, -v_0)$ at time t to an arbitrary point at time t_f while staying positive. The combination of the finite velocity of the particle and the meander condition induces a positive single sided light cone in which the particle must remain (shaded red region). Note that once the particle is beyond the line $x = -v_0 (t - t_f)$ in the (x, t) plane (green dashed line), the particle survives for sure and the tumbling rates return to their free constant value $\gamma_M^*(x, \dot{x}, t | t_f) = \gamma$.

that a free particle starting at x in the state σ does not cross the origin up to time t. The survival probability satisfies the same Fokker-Plank equations as the backward propagator (15) but must be solved on the half line with the initial condition $S(x, t = 0, \sigma) = \Theta(x)$, where Θ is the Heaviside step function, i.e. $\Theta(x) = 1$ if x > 0and $\Theta(x) = 0$ if x < 0. One can show, again using the differential form (14), that the boundary condition must be S(x = 0, t, -) = 0. Following the steps in the previous section, we find that the analog of the effective tumbling rates (17) are given by

$$\gamma_M^*(x, \dot{x} = +v_0, t \mid t_f) = \gamma \, \frac{S(x, \tau, -)}{S(x, \tau, +)} \,, \tag{36a}$$

$$\gamma_M^*(x, \dot{x} = -v_0, t \,|\, t_f) = \gamma \, \frac{S(x, \tau, +)}{S(x, \tau, -)}, \qquad (36b)$$

where $\tau = t_f - t$ and S is the survival probability of the free particle in the presence of an absorbing boundary. Using its expression (recalled in Appendix A), we find the exact expressions of the transition rates:

$$\gamma_M^*(x, \dot{x} = +v_0, t \mid t_f) = \gamma \, \frac{1 - \int_0^\tau dt' F(t', x, -)}{1 - \int_0^\tau dt' F(t', x, +)}, \tag{37a}$$

$$\gamma_M^*(x, \dot{x} = -v_0, t \mid t_f) = \gamma \frac{1 - \int_0^{\tau} dt' F(t', x, +)}{1 - \int_0^{\tau} dt' F(t', x, -)},$$
(37b)

where $\tau = t_f - t$. In expression (37), the function $F(t, x, \sigma)$ is the first-passage distribution (see Appendix A) given by

$$F(t,x,+) = \gamma \frac{e^{-\gamma t}}{g(t,x)} \left(\frac{\gamma x}{v_0} I_0[\gamma h(t,x)] + \sqrt{\frac{f(t,x)}{g(t,x)}} I_1[\gamma h(t,x)] \right), \qquad (38a)$$

$$F(t,x,-) = \gamma e^{-\gamma t} \left(\delta[f(t,x)] + \frac{\gamma x}{v_0 \sqrt{h(t,x)}} I_1[\gamma h(t,x)] \right), \qquad (38b)$$

where $I_0(z)$ and $I_1(z)$ denote the modified Bessel functions while the functions f, g, and h are defined in (19). As in the bridge case, the Dirac delta terms in the effective rates (37) enforce the particle to remain in the positive single sided light cone defined as

$$0 \le x \le v_0 t, \quad \text{when} \quad 0 \le t \le t_f, \tag{39}$$

which is a natural boundary induced by the combination of the finite velocity of the particle along with the meander constraint. In practice, when performing numerical simulations, these Dirac delta terms can be safely removed from the effective tumbling rates and be replaced by hard constraints such that the particle must remain positive. Note that once the particle is beyond the line $x = -v_0 (t - t_f)$ in the (x, t) plane, the particle survives for sure and the tumbling rates return to their free constant value γ (see figure 6).

The effective rates (37) generate run-and-tumble meander trajectories (see left panel in figure 7). In the right panel in figure 7, we computed numerically the probability distribution of the position at some intermediate time $t = t_f/2$, by generating meander trajectories from the effective tumbling rates (37) and compared it to the theoretical position distribution for the meander propagator which can be easily computed by substituting the free forward propagator and the survival probability in the presence of an absorbing boundary (recalled in the Appendix A) in the expression of the meander propagator in (35):

$$P_M(x,t,+) = \frac{e^{\gamma t_f}}{v_0} \frac{F(t,x,-\sigma) \left[1 - \int_0^\tau dt' F(t',x,\sigma)\right]}{I_0(\gamma t_f) + I_1(\gamma t_f)},$$
(40a)

$$P_M(x,t,-) = P_M(x,\tau,+),$$
 (40b)

where $\tau = t_f - t$ and F is defined in (38). In the expressions (40), $I_0(z)$ and $I_1(z)$ denote the modified Bessel functions while the functions f, g, and h are defined in (19). As can be seen in figure 7, the agreement is excellent. As in the bridge case, we can compute the diffusive limit (24) of the effective rates (37) to find that they take a rather

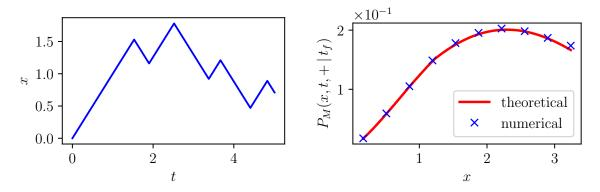


Figure 7: Left panel: A typical meander trajectory of a RTP starting at the origin and remaining positive up to time $t_f = 5$. The trajectory was generated using the effective tumbling rates (37). Right panel: Position distribution at $t = 3t_f/4$ for a meander RTP starting at the origin and remaining positive up to time $t_f = 5$. The position distribution $P_M(x, t, + |t_f)$ obtained numerically by sampling from the effective tumbling rates (37) is compared with the theoretical prediction (40). The agreement is excellent. The distribution exhibits two regimes, one below $x = -v_0(t - t_f) = 5/4$ and one beyond x = 5/4, due to the region in the (x, t) plane where the tumbling rates return to their free constant value γ (see figure 6). Note that the Dirac delta function of the never tumbling trajectory is not shown to fit the data within the limited window size.

simple form

$$\gamma_M^*(x, \dot{x} = +v_0, t \mid t_f) \sim \gamma - \sqrt{\frac{2\gamma}{\pi\tau}} \frac{e^{-\frac{x^2}{4D\tau}}}{\operatorname{erf}\left(\frac{x}{\sqrt{4D\tau}}\right)} + O(\gamma^{-1}), \qquad (41a)$$

$$\gamma_M^*(x, \dot{x} = -v_0, t \mid t_f) \sim \gamma + \sqrt{\frac{2\gamma}{\pi\tau}} \frac{e^{-\frac{x^2}{4D\tau}}}{\operatorname{erf}\left(\frac{x}{\sqrt{4D\tau}}\right)} + O(\gamma^{-1}), \qquad (41b)$$

which, upon inserting in the effective Fokker-Plank equations (16) gives back the effective Langevin equation for Brownian meanders [25].

4. Summary and outlook

In this paper, we studied run-and-tumble bridge trajectories, which is a prominent example of a non-Markovian constrained process. We provided an efficient way to generate them numerically by deriving an effective Langevin equation for the constrained dynamics. We showed that the tumbling rate of the RTP acquires a space-time dependency that naturally encodes the bridge constraint. We derived the exact expression of the effective tumbling rate and showed how it yields to an efficient sampling of run-and-tumble bridge trajectories. The method is quite versatile and we extended it to other types of constrained run-and-tumble trajectories such as excursions and meanders.

It would be interesting to generalise our results to higher dimensions and study geometrical properties of bridge trajectories such as their convex hull. Indeed, the convex hull is a natural observable that appears in the study of the motion of foraging animals and measures the spatial extent of their territory [2]. In this context, the bridge constraint would enforce the condition that the animal must return to its home after a fixed amount time. Another possible extension of this work would be to derive effective equations of motion to generate other types of constrained trajectories. For instance, it would be interesting to study various constraints on linear statistics, such as trajectories with a fixed area below the curve.

Acknowledgments

This work was partially supported by the Luxembourg National Research Fund (FNR) (App. ID 14548297).

Appendix A. Useful results on the free run-and-tumble particle

In this appendix, we recall useful results on the free run-and-tumble particle. A derivation of these results can be found in e.g. [70].

Appendix A.1. Free propagator

The free forward propagator $P(x, t, \sigma | \sigma_0)$ satisfying the Fokker-Plank equation (13) on the real line along with the initial condition $P(x, t = 0, \sigma | \sigma_0) = \delta_{\sigma, \sigma_0} \delta(x)$ is given by

$$P(x,t,+|+) = \begin{cases} 0, & v_0 t < |x|, \\ \frac{\gamma}{v_0} e^{-\gamma t} \left(\delta(v_0 t - x) + \frac{\sqrt{v_0 t + x}}{\sqrt{v_0 t - x}} I_1(\gamma \sqrt{t^2 - (x/v_0)^2})/2 \right), & v_0 t \ge |x|, \end{cases}$$
(A.1a)

$$P(x,t,-|+) = \begin{cases} 0, & v_0 t < |x|, \\ \frac{\gamma}{v_0} e^{-\gamma t} I_0(\gamma \sqrt{t^2 - (x/v_0)^2})/2, & v_0 t \ge |x|, \end{cases}$$
(A.1b)

$$P(x,t,-|-) = P(-x,t,+|+), \qquad (A.1c)$$

$$P(x,t,+|-) = P(-x,t,-|+),$$
(A.1d)

where $I_0(z)$ and $I_1(z)$ denote the modified Bessel functions. The free backward propagator $Q(x, t, \sigma | \sigma_f)$ satisfying the Fokker-Plank equation (15) on the real line along with the initial condition $Q(x, t = 0, \sigma | \sigma_f) = \delta_{\sigma, \sigma_f} \delta(x)$ is simply given by

$$Q(x,t,\sigma|\sigma_f) = P(x,t,-\sigma_f|-\sigma), \qquad (A.2)$$

where we used the time reversibility of the trajectories in the extended (x, \dot{x}) space.

Appendix A.2. Survival probability

The survival probability $S(x, t, \sigma)$, i.e., the probability of a free particle starting at x in the state σ does not cross the origin up to time t, is given in terms of the first-passage

Generating constrained run-and-tumble trajectories

distribution $F(t, x, \sigma)$ as

$$S(x,t,\sigma) = 1 - \int_0^t dt' F(t',x,\sigma),$$
 (A.3)

where $F(t, x, \sigma)$ is the probability density that the particle reaches the origin at t given that it started at x in the state σ :

$$F(t,x,+) = \begin{cases} 0, & t < \frac{x}{v_0}, \\ \gamma \frac{e^{-\gamma t}}{g(t,x)} \left(\frac{\gamma x}{v_0} I_0[\gamma h(t,x)] + \sqrt{\frac{f(t,x)}{g(t,x)}} I_1[\gamma h(t,x)] \right), & t \ge \frac{x}{v_0}, \end{cases}$$
(A.4a)

$$F(t, x, -) = \begin{cases} 0, & t < \frac{x}{v_0}, \\ \gamma e^{-\gamma t} \left(\delta[f(t, x)] + \frac{\gamma x}{v_0 \sqrt{h(t, x)}} I_1[\gamma h(t, x)] \right), & t \ge \frac{x}{v_0}, \end{cases}$$
(A.4b)

where $I_0(z)$ and $I_1(z)$ denote the modified Bessel functions while the functions f, g, and h are defined in (19). The integral in the survival probability (A.3) can be evaluated exactly when x = 0, necessarily when $\sigma = +$, and yields

$$S(x = 0, t, +) = e^{-\gamma t} \left[I_0(\gamma t) + I_1(\gamma t) \right].$$
(A.5)

Appendix A.3. Propagator in the presence of an absorbing boundary

The forward and backward propagators, $P_{\text{absorbing}}(x, t, \sigma)$ and $Q_{\text{absorbing}}(x, t, \sigma)$, for a particle starting at the origin in the presence of an absorbing boundary satisfy the set of Fokker-Plank equations (13) and (15) that must be solved on the half line with the initial condition $P_{\text{absorbing}}(x, t=0, \sigma) = \delta_{\sigma,+}\delta(x)$ and $Q_{\text{absorbing}}(x, t=0, \sigma) = \delta_{\sigma,-}\delta(x)$ along with the boundary condition $P_{\text{absorbing}}(x=0,t,+) = 0$ and $Q_{\text{absorbing}}(x=0,t,-) = 0$. The derivation for an arbitrary initial (final) position can be found in [53]. However, in the simpler case where the particle starts (finishes) at the origin, one can relate the propagators to the first-passage distribution presented in the previous section. Indeed, one can write

$$Q_{\text{absorbing}}(x, t, \sigma) = \frac{1}{v_0} F(x, t, \sigma), \qquad (A.6)$$

where F is given in (A.4) and the prefactor is the Jacobian of the change of variables $dt/dx = 1/v_0$. In addition, we have that

$$P_{\text{absorbing}}(x, t, \sigma) = Q_{\text{absorbing}}(x, t, -\sigma), \qquad (A.7)$$

by using the time reversibility of the trajectories in the extended (x, \dot{x}) space.

References

 Giuggioli L, Abramson G, Kenkre V M, Suzan G, Marce E and Yates T L 2005 Bull. Math. Biol. 67 1135.

- [2] Randon-Furling J, Majumdar S N and Comtet A 2009 Phys. Rev. Lett. 103 140602.
- [3] Majumdar S N, Comtet A and Randon-Furling J 2010 J. Stat. Phys. 138 955.
- [4] Murphy D D and Noon B R 1992 Ecol. Appl. 2 3.
- [5] Boyle S A, Lourenco W C, Da Silva L R and Smith A T 2009 Folia Primatol. 80 33.
- [6] Shepp L A 1979 J. Appl. Proba. 16 423.
- [7] Majumdar S N and Bouchaud J-P 2008 Quant. Finance 8 753.
- [8] Chicheportiche R and Bouchaud J-P 2012 Phys. Rev. E 86 041115.
- [9] Kolmogorov A N 1933 Giornale dell'Istituto Italiano degli Attuari 4 83.
- [10] Bolhuis P G, Chandler D, Dellago C and Geissler P L 2002 Annu. Rev. Phys. Chem. 53 291.
- [11] Giardinà C, Kurchan J and Peliti L 2006 Phys. Rev. Lett. 96 120603.
- [12] Giardina C, Kurchan J, Lecomte V and Tailleur J 2011 J. Stat. Phys. 145 787.
- [13] Klymko K, Geissler P L, Garrahan J P and Whitelam S 2018 Phys. Rev. E 97 032123.
- [14] Garrahan J P 2018 Physica A 504 130.
- [15] Rose D C, Mair J F and Garrahan J P 2021 N. J. Phys. 23 013013.
- [16] Das A, Rose D C, Garrahan J P and Limmer D T arXiv:2105.04321.
- [17] Yor M 2000 Exponential Functionals of Brownian Motion and Related Topics (Springer, Berlin).
- [18] Majumdar S N 2005 Curr. Sci. 89 2076.
- [19] Mörters P and Peres Y 2010 Brownian motion (Cambridge University Press, New York).
- [20] Devroye L 2010 Recent Developments in Applied Probability and Statistics (Springer-Verlag, Berlin).
- [21] Pitman J and Yor M arXiv:1802.09679.
- [22] Doob J L 1957 B. Soc. Math. Fr. 85 431.
- [23] Fitzsimmons P, Pitman J and Yor M 1993 Seminar on Stochastic Processes (Springer, Berlin).
- [24] Chetrite R and Touchette H 2015 Ann. Henri Poincaré 16 2005.
- [25] Majumdar S N and Orland H 2015 J. Stat. Mech. 6 06039.
- [26] Orland H 2011 J. Chem. Phys. 134 174114.
- [27] Baldassarri A arXiv:2104.04504.
- [28] Grela J, Majumdar S N and Schehr G arXiv:2103.02545, to appear in J. Stat. Phys.
- [29] De Bruyne B, Majumdar S N and Schehr G arXiv:2104.06145.
- [30] Hanggi P and Jung P 1995 Adv. Chem. Phys. 89 239.
- [31] Kac M 1974 Rocky Mt J Math. 4 497.
- [32] Weiss G H 2002 *Physica A* **311** 381.
- [33] Masoliver J and Lindenberg K 2017 Eur. Phys. J. B 90 1.
- [34] Berg H C 2008 E. coli in Motion (New York, Springer).
- [35] Marchetti M C, Joanny J F, Ramaswamy S, Liverpool T B, Prost J, Rao M and Simha R A 2013 Rev. Mod. Phys. 85 1143.
- [36] Cates M E and Tailleur J 2015 Annu. Rev. Condens. Matter Phys. 6 219.
- [37] Bechinger C, Di Leonardo R, Lowen H, Reichhardt C, Volpe G and Volpe G 2016 Rev. Mod. Phys. 88 045006.
- [38] Tailleur J and Cates M 2008 Phys. Rev. Lett. 100 218103.
- [39] Bijnens B and Maes C 2021 J. Stat. Mech. 2021 033206.
- [40] Dean D S, Majumdar S N and Schawe H 2021 Phys. Rev. E 103 012130.
- [41] Martens K, Angelani L, Di Leonardo R and Bocquet L 2012 Eur. Phys. J.E 35 84.
- [42] Basu U, Majumdar S N, Rosso A and Schehr G 2019 Phys. Rev. E 100 062116.
- [43] Basu U, Majumdar S N, Rosso A, Sabhapandit S and Schehr G 2020 J. Phys. A: Math. Theor. 53 09LT01.
- [44] Dhar A, Kundu A, Majumdar S N, Sabhapandit S and Schehr G 2019 Phys. Rev. E 99 032132.
- [45] Singh P, Sabhapandit S and Kundu A 2020 J. Stat. Mech. 2020 083207.
- [46] Santra I, Basu U and Sabhapandit S 2020 Phys. Rev. E 101 062120.
- [47] Mori F, Le Doussal P, Majumdar S N and Schehr G arXiv:2103.04637, to appear in Phys. Rev. E.
- [48] Le Doussal P, Majumdar S N and Schehr G 2020 EPL 130 40002.

- [49] Gradenigo G and Majumdar S N 2019 J. Stat. Mech. 2019 053206.
- [50] Dor Y B, Woillez E, Kafri Y, Kardar M and Solon A P 2019 Phys. Rev. E 100 052610.
- [51] Demaerel T and Maes C 2019 J. Phys. A: Math. Theor. 52 245001.
- [52] Banerjee T, Majumdar S N, Rosso A and Schehr G 2020 Phys. Rev. E 101 052101.
- [53] Singh P, Kundu A 2019 J. Stat. Mech. 2019 083205.
- [54] Mori F, Le Doussal P, Majumdar S N and Schehr G 2020 Phys. Rev. Lett. 124 090603.
- [55] Mori F, Le Doussal P, Majumdar S N and Schehr G 2020 Phys. Rev. E 102 042133.
- [56] Orsingher E 1990 Stoch. Process. Their Appl. 34 49.
- [57] Orsingher E 1995 Random Oper. Stoch. Equ. 3 9.
- [58] Lopez O and Ratanov N 2014 J. Appl. Probab. 51 569.
- [59] Cinque F and Orsingher E arXiv:2010.02689.
- [60] Cinque F arXiv:2011.00342.
- [61] Foong S K 1992 Phys. Rev. A 46 R707.
- [62] Masoliver J, Porra J M and Weiss G H 1992 Phys. Rev. A 45 2222.
- [63] Angelani L, Di Leonardo R and Paoluzzi M 2014 Eur. Phys. J. E 37 59.
- [64] Artuso R, Cristadoro G, Degli Esposti M and Knight G 2014 Phys. Rev. E 89 052111.
- [65] Angelani L 2015 J. Phys. A: Math. Theor. 48 495003.
- [66] Evans M R, Majumdar S N 2018 J. Phys. A: Math. Theor. 51 475003.
- [67] Weiss G H, Masoliver J, Lindenberg K and West B 1987 J Phys. Rev. A 36 1435.
- [68] Malakar K, Jemseena V, Kundu A, Kumar K V, Sabhapandit S, Majumdar S N, Redner S and Dhar A 2018 J. Stat. Mech. 2018 043215.
- [69] Le Doussal P, Majumdar S N and Schehr G 2019 Phys. Rev. E 100 012113.
- [70] De Bruyne B, Majumdar S N and Schehr G 2021 J. Stat. Mech. 2021 043211.
- [71] Hartmann A K, Majumdar S N, Schawe H and Schehr G 2020 J. Stat. Mech. 5 053401.
- [72] De Bruyne B https://github.com/Bbruyne/constrained-run-and-tumble.
- [73] Lewis P W and Shedler G S 1979 Nav. Res. Logist. Q. 26 403.