Concurrent Adversarial Learning for Large-Batch Training

Yong Liu

National University of Singapore liuyong@comp.nus.edu.sg

Minhao Cheng

University of California, Los Angeles mhcheng@g.ucla.edu

Xiangning Chen

University of California, Los Angeles xiangning@cs.ucla.edu

Cho-Jui Hsieh

University of California, Los Angeles chohsieh@cs.ucla.edu

Yang You

National University of Singapore youy@comp.nus.edu.sg

Abstract

Large-batch training has become a commonly used technique when training neural networks with a large number of GPU/TPU processors. As batch size increases, stochastic optimizers tend to converge to sharp local minima, leading to degraded test performance. Current methods usually use extensive data augmentation to increase the batch size, but we found the performance gain with data augmentation decreases as batch size increases, and data augmentation will become insufficient after certain point. In this paper, we propose to use adversarial learning to increase the batch size in large-batch training. Despite being a natural choice for smoothing the decision surface and biasing towards a flat region, adversarial learning has not been successfully applied in large-batch training since it requires at least two sequential gradient computations at each step, which will at least double the running time compared with vanilla training even with a large number of processors. To overcome this issue, we propose a novel Concurrent Adversarial Learning (ConAdv) method that decouple the sequential gradient computations in adversarial learning by utilizing staled parameters. Experimental results demonstrate that ConAdv can successfully increase the batch size on both ResNet-50 and Efficient-Net training on ImageNet while maintaining high accuracy. In particular, we show ConAdv along can achieve 75.3% top-1 accuracy on ImageNet ResNet-50 training with 96K batch size, and the accuracy can be further improved to 76.2% when combining ConAdv with data augmentation. This is the first work successfully scales ResNet-50 training batch size to 96K.

1 Introduction

With larger datasets and bigger models proposed, training neural networks has become quite time-consuming. For instance, training BERT [9] takes 3 days on 16 v3 TPUs. GPT-2 [27] contains 1,542M parameters and requires 168 hours of training on 16 v3 TPU chips. This also leads to the developments of high performance computing clusters. For example, Google and NVIDIA build high performance clusters with thousands of TPU or GPU chips. How to fully utilize those computing resources for machine learning training thus becomes an important problem.

Data parallelism is a commonly used technique for distributed neural network training, where each processor computes the gradient of a local batch and the gradients across processors are aggregated at each iteration for a parameter update. Training with hundreds or thousands of processors with data parallelism is thus equivalent to running a stochastic gradient optimizer (e.g., SGD or Adam) with a very large batch size, also known as **large batch training**. For example, Google and NVIDIA showed that by increasing the batch size to 64k on ImageNet, they can finish 90-epoch ResNet training within one minute [18, 23].

But why can't we infinitely increase the batch size as long as more computing resources are available? Large batch training often faces two challenges. First, under a fixed number of training epochs, increasing the batch size implies reducing number of training iterations. Even worse, it has been observed that large-batch training often converges to solutions with bad generalization performance (also known as sharp local minima), possibly due to the lack of inherent noise in each stochastic gradient update. Although this problem can be partially mitigated by using different optimizers such as LARS [39] and LAMB [40], the limit of batch size still exists. For instance, Google utilizes several techniques, such as distributed batch normalization and Mixed-precision training, to further scale the traing of ResNet-50 on 4096 v3 TPU chips. However, it can just expand the batch size to 64k [18, 38, 38].

Data augmentation has become an indispensable component of large-batch training pipeline. For instance, researchers at Facebook use augmentation to scale the training of ResNet-50 to 256 NVIDIA P100 GPUs with a batch size of 8k on ImageNet [11]. You et al. also use data augmentation to expand the batch size to 32k on 2048 KNL nodes [41]. However, in this paper we find that when batch size is large enough (i.e., larger than 32k), the increased diversity in augmented data will also increase the difficulty of training and even have a negative impact on test accuracy.

This motivates us to study the application of adversarial training in large-batch training. Adversarial training methods find a perturbation within a bounded set around each sample to train the model. Previous work finds the adversarial training would lead to a significant decrease in the curvature of the loss surface and make the network more "linear" in the small batch size case, which could be used as a way to improve generalization [24,34]. However, adversarial training has not been used in large-batch training since it requires a series of sequential gradient computations within each update to find an adversarial example. Even when conducting only 1 gradient ascent for finding adversarial examples, adversarial training requires 2 sequential gradient computations (one for adversarial example and one for weight update) that cannot be parallelized. Therefore, even with infinite computing resources, adversarial training is at least 2 times slower than standard training and increasing the batch size cannot compensate for that.

To resolve this issue and make adversarial training applicable for large-batch training, we propose a novel Concurrent Adversarial Learning (ConAdv) algorithm for large-batch training. We show that by allowing the computation of adversarial examples using staled weights, the two sequential gradient computations in adversarial training can be decoupled, leading to fully parallelized computations at each step. As a result, extra processors can be fully utilized to achieve the same iteration throughput as original SGD or Adam optimizers. Comprehensive experimental results on large-batch training demonstrate that ConAdv is a better choice than existing augmentations.

Our main contributions are listed below:

- This is the first work showing adversarial learning can significantly increase the batch size limit of large-batch training without using data augmentation.
- The proposed algorithm, ConvAdv, can successfully decouple the two sequential gradient computations in adversarial training and make them parallelizable. This makes adversarial training achieve similar efficiency with standard stochastic optimizers when using sufficient computing resources. Furthermore, we empirically show that ConAdv achieves almost identical performance as the original adversarial training. We also provide a theoretical analysis on ConAdv.
- Comprehensive experimental studies demonstrate that the proposed method can push the limit of large batch training on various tasks. For ResNet-50 training on ImageNet, ConAdv alone achieves 75.3% accuracy when using 96K batch size. Further, the accuracy will rise to 76.2% when combined with data augmentation. This is the first method scaling ResNet-50 batch size to 96K with accuracy matching the MLPerf standard (75.9%), while previous methods fail to scale beyond 64K batch size.

2 Background

2.1 Large-Batch Training

Using data parallelism with SGD naturally leads to large-batch training on distributed systems. However, it was shown that extremely large batch is difficult to converge and has a generalization gap [13, 17]. Therefore, related work start to carefully fine-tune the hyper-parameters to bridge the gap, such as learning rate, momentum [11,20,30,41]. Goyal et al. try to narrow the generalization gap with the heuristics of learning rate scaling [11]. However, there is still big room to increase the batch size. Several recent works try to use adaptive learning rate to reduce the fine-tuning of hyper-parameters and further scaling the batch size to larger value [1,5,8,14,15,22,25,32,35,40,41]. You et al. propose Layer-wise Adaptive Rate Scaling (LARS) [39] for better optimization and scaling to the batch size of 32k without performance penalty on ImageNet. Ying et al. use LARS optimizer to train ResNet-50 on TPU Pods in 2.2 minutes. In addition, related work also try to bridge the gap from aspect of augmentation. Goyal et al. use data augmentation to further scale the training of ResNet-50 on ImageNet [11]. Yao et al. propose an adaptive batch size method based on Hessian information to gradually increase batch size during training and use vanilla adversarial training to regularize against the sharp minima [36]. However, the process of adversarial training is time consuming and they just use the batch size of 16k in the second half of training process (the initial batch size is 256). How to further accelerate the training process based on adversarial training and reduce its computational burden is still an open problem.

2.2 Adversarial Learning

Adversarial training has shown great success on improving the model robustness through collecting adversarial examples and injecting them into training data [10, 26]. [21] formulates it into a min-max optimization framework as follows:

$$\min_{\theta} \mathbb{E}_{(x_i, y_i) \sim \mathbb{D}} \left[\max_{||\delta||_p \in \epsilon} \mathcal{L}(\theta_t, x + \delta, y) \right], \tag{1}$$

where $\mathbb{D} = \{(x_i, y_i)\}_{i=1}^n$ denotes training samples and $x_i \in \mathbb{R}^d$, $y_i \in \{1, ..., Z\}$, δ is the adversarial perturbation, $||\cdot||_p$ denotes some \mathcal{L}_p -norm distance metric, θ_t is the parameters of time t and Z is the number of classes. Goodfellow et al. proposes FGSM to collect adversarial data [10], which performs a one-step update along the gradient direction (the sign) of the loss function.

Project Gradient Descent (PGD) algorithm [21] firstly carries out random initial search in the allowable range (spherical noise region) near the original input, and then iterates FGSM several times to generate adversarial examples. Recently, several papers [2, 28, 33] aim to improve the computation overhead brought by adversarial training. Specifically, FreeAdv [28] tries to update both weight parameter θ and adversarial example x at the same time by exploiting the correlation between the gradient to the input and to the model weights. Similar to Free-adv, Zhang et al. [42] further restrict most of the forward and back propagation within the first layer to speedup computation. FastAdv [33] finds the overhead could be further reduced by using single-step FGSM with random initialization. While these work aim to improve the efficiency of adversarial training, they still require at least two sequential gradient computations for every step. Our concurrent framework could decouple the two sequential gradient computation to further boost the efficiently, which is more suitable for large-batch training. Recently, several works [3,4,34] show that the adversarial example can serve as an augmentation to benefit the clean accuracy in the small batch size setting. However, whether adversarial training can improve the performance of large-batch training is still an open problem.

2.3 MLPerf

MLPerf [23] is an industry-standard performance benchmark for machine learning, which aims to fairly evaluate system performance. Currently, it includes several representative tasks from major ML areas, such as vision, language, recommendation. In this paper, we use ResNet-50 [12] as our baseline model and the convergence baseline is 75.9% accuracy on ImageNet.

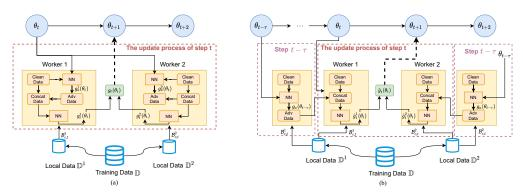


Figure 1: (a) Distributed Adversarial Learning (DisAdv), (b) Concurrent Adversarial Learning (ConAdv). To ease the understanding of our proposed algorithm, we just show the system including two workers.

3 Proposed Algorithm

In this section, we introduce our enlightening findings and the proposed algorithm. We first study the limitation of data augmentation in large-batch training. Then we discuss the bottleneck of adversarial training in distributed system and propose a novel Concurrent Adversarial Learning (ConAdv) method for large-batch training.

3.1 Does Data Augmentation Improve the Performance of Large-Batch Training?

Data augmentation can usually improve generalization of models and is a commonly used technique to improve the batch size limit in large-batch training. To formally study the effect of data augmentation in large-batch training, we train ResNet-50 [12] using ImageNet [7] by AutoAug (AA) [6]. The results shown in Figure 2 reveal that although AA helps improve generalization under batch size \leq 64K, the performance gain decreases as batch size increases. Further, it could lead to negative effect when the batch size is large enough (e.g., 128K or 256K). For instance, the top-1 accuracy increase from 76.9% to 77.5% when using AA on 1k batch size. However, it decreases from 73.2% to 72.9% under data augmentation when the batch size is 128k and drops from 64.7% to 62.5% when the batch size is 256k. The main reason is that the augmented data increases the diversity of training data, which leads to slower convergence when using fewer training iterations. The above experimental results motivate us to explore a new method for large batch training.

3.2 Adversarial Learning in the Distributed Setting

Adversarial learning can be viewed as a way to automatically conduct data augmentation. Instead of defining fixed rules to augment data, adversarial learning conducts gradient-based adversarial attacks to find adversarial examples. As a result, adversarial learning leads to smoother decision boundary [16,21], which often comes with flatter local minima [29,37]. Instead of solving the original empirical risk minimization problem, adversarial learning aims to solve a min-max objective that minimizes the loss under the worst case perturbation of samples within a small radius. In this paper, since our main goal is to improve clean accuracy instead of robustness, we consider the following training objective that includes loss on both natural samples and adversarial samples:

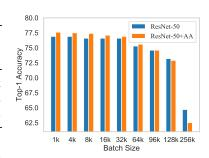


Figure 2: Augmentation Analysis

$$\min_{\theta} \mathbb{E}_{(x_i, y_i) \sim \mathbb{D}} [\mathcal{L}(\theta_t; x_i, y_i) + \max_{\|\delta\|_p \in \epsilon} \mathcal{L}(\theta_t; x_i + \delta, y_i)], \tag{2}$$

where \mathcal{L} is the loss function and ϵ represents the value of perturbation. Although many previous work in adversarial training focus on improving the trade-off between accuracy and robustness [28, 33], recently Xie et al. show that using split BatchNorm for adversarial and clean data can improve the test performance on clean data [34]. Therefore, we also adopt this split BatchNorm approach.

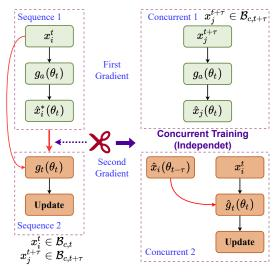


Figure 3: Vanilla Training and Concurrent Training

For Distributed Adversarial Learning (DisAdv), training data $\mathbb D$ is partitioned into N local dataset $\mathbb D^k$, and $\mathbb D = \cup_{k=1}^{k=K} \mathbb D^k$. For worker k, we firstly sample a mini-batch data (clean data) $\mathcal B^k_{t,c}$ from the local dataset $\mathbb D^k$ at each step t. After that, each worker downloads the weights θ_t from parameter sever and then uses θ_t to obtain the adversarial gradients $g_a^k(\theta_t) = \nabla_x \mathcal L(\theta_t; x_i, y_i)$ on input example $x_i \in \mathcal B^k_{t,c}$. Noted that we just use the local loss $\mathbb E_{(x_i,y_i)\sim\mathbb D^k}\mathcal L(\theta_t;x_i,y_i)$ to calculate the adversarial gradient $g_a^k(\theta_t)$ rather than the global loss $\mathbb E_{(x_i,y_i)\sim\mathbb D^k}\mathcal L(\theta_t;x_i,y_i)$, since we aim to reduce the communication cost between workers. In addition, we use 1-step Project Gradient Descent (PGD) to calculate $\hat x_i^*(\theta_t) = x_i + \alpha \cdot \nabla_x \mathcal L(\theta_t;x_i,y_i)$ to approximate the optimal adversarial example x_i^* . Therefore, we can collect the adversarial mini-batch $\mathcal B^k_{a,t} = \{(\hat x_i^*(\theta_t),y_i)\}$ and use both the clean example $(x_i,y_i) \in \mathcal B^k_{c,t}$ and adversarial example $(\hat x_i^*(\theta_t),y_i) \in \mathcal B^k_{a,t}$ to update the weights θ_t . More specially, we use main BatchNorm to calculate the statics of clean data and auxiliary BatchNorm to obtain the statics of adversarial data.

We show the workflow of adversarial learning on distributed systems (DisAdv) as Figure 1, and more importantly, we notice that it requires two sequential gradient computations at each step which is time-consuming and, thus, not suitable for large-batch training. Specifically, we firstly need to compute the gradient $g_a^k(\theta_t)$ to collect adversarial example \hat{x}^* . After that, we use these examples to update the weights θ_t , which computes the second gradient. In addition, the process of collecting adversarial example \hat{x}_i^* and use \hat{x}_i^* to update the model are tightly coupled, which means that each worker cannot calculate local loss $\mathbb{E}_{(x_i,y_i)\sim \mathbb{D}^k}\mathcal{L}(\theta_t;x_i,y_i)$ and $\mathbb{E}_{(x_i,y_i)\sim \mathbb{D}^k}\mathcal{L}(\theta_t;\hat{x}_i^*,y_i)$ to update the weights θ_t , until the total adversarial examples \hat{x}_i^* are obtained.

3.3 Concurrent Adversarial Learning for Large-Batch Training

As mentioned in the previous section, the vanilla DisAdv requires two sequential gradient computations at each step, where the first gradient computation is to obtain \hat{x}_i^* based on $\mathcal{L}(\theta_t, x_i, y_i)$ and then compute the gradient of $\mathcal{L}(\theta_t, \hat{x}_i^*, y_i)$ to update θ_t . Due to the sequential update nature, this overhead cannot be reduced even when increasing number of processors — with infinite number of processors the speed of two sequential computations will be twice of one parallel update. This makes adversarial learning unsuitable for large-batch training. In the following, we propose a simple but novel method to resolve this issue, and provide theoretical analysis on the proposed method.

Concurrent Adversarial Learning (ConAdv) As shown in Figure 3, our main finding is that if we use staled weights $(\theta_{t-\tau})$ for generating adversarial examples, then two sequential computations can be de-coupled and the parameter update step run **concurrently** with the future adversarial example generation step.

Now we formally define the ConAdv procedure. Assume x_i is sampled at iteration t, instead of the current weights θ_t , we use staled weights $\theta_{t-\tau}$ (where τ is the delay) to calculate the gradient and further obtain an approximate adversarial example $\hat{x}_i(\theta_{t-\tau})$:

$$g_a(\theta_{t-\tau}) = \nabla_x \mathcal{L}(\theta_{t-\tau}; x_i, y_i), \quad \hat{x}_i(\theta_{t-\tau}) = x_i + \alpha \cdot g_a(\theta_{t-\tau}). \tag{3}$$

In this way, we can obtain the adversarial sample $\hat{x}_i(\theta_{t-\tau})$ through stale weights before updating the model at each step t. Therefore, the training efficiency can be improved. The structure of ConAdv as shown in Figure 1: At each step t, each worker k can directly concatenate the clean mini-batch data and adversarial mini-batch data to calculate the gradient $\hat{g}_t^k(\theta_t)$ and update the model. That is because we have obtain the approximate adversarial example \hat{x}_i based on the stale weights $\theta_{t-\tau}$ before iteration t.

In practice, we set $\tau = 1$ so the adversarial examples \hat{x}_i is computed at iteration t - 1. Therefore, each iteration will compute the current weight update and the adversarial examples for the next batch:

$$\theta_{t+1} = \theta_t + \frac{\eta}{2} \nabla_{\theta} (\mathbb{E}_{(x_i, y_i) \sim \mathcal{B}_{t,c}} \mathcal{L}(\theta_t; x_i, y_i) + \mathbb{E}_{\hat{x}_i, y_i \sim \mathcal{B}_{t,a}} \mathcal{L}(\theta_t, \hat{x}_i(\theta_{t-1}), y_i)), \tag{4}$$

$$\hat{x}_i(\theta_t) = x_i + \alpha \cdot \nabla_x \mathcal{L}(\theta_t; x_i, y_i), \quad \text{where} \quad (x_i, y_i) \in \mathcal{B}_{c, t+1},$$
 (5)

where $\mathcal{B}_{c,t} = \cup_{k=1}^{k=K} \mathcal{B}_{c,t}^k$ denotes clean mini-batch of all workers and $\mathcal{B}_{a,t} = \cup_{k=1}^{k=K} \mathcal{B}_{a,t}^k$ represents adversarial mini-batch of all workers. These two computations can be parallelized so there is no longer 2 sequential computations at each step. In the large-batch setting when the number of workers reach the limit that each batch size can use, ConAdv is similarly fast as standard optimizers such as SGD or Adam. The pseudo code of proposed ConAdv is shown in Algorithm 1.

3.4 Convergence Analysis

In this section, we will show that despite using staled gradient, ConAdv still enjoys nice convergence properties. For simplicity, we will use $\mathcal{L}(\theta,x_i)$ as a shorthand for $\mathcal{L}(\theta;x_i,y_i)$ and $\|\cdot\|$ indicates the ℓ_2 norm. Let optimal adversarial example $x_i^* = \arg\max_{x_i^* \in \mathcal{X}_i} \mathcal{L}(\theta_t,x_i^*)$. In order to present our main theorem, we will need the following assumptions.

Assumption 1 The function $\mathcal{L}(\theta, x)$ satisfies the Lipschitzian conditions:

$$\|\nabla_{x}\mathcal{L}(\theta_{1};x) - \nabla_{x}\mathcal{L}(\theta_{2};x)\| \leq L_{x\theta}\|\theta_{1} - \theta_{2}\|, \|\nabla_{\theta}\mathcal{L}(\theta_{1};x) - \nabla_{\theta}\mathcal{L}(\theta_{2};x)\| \leq L_{\theta\theta}\|\theta_{1} - \theta_{2}\|, \|\nabla_{\theta}\mathcal{L}(\theta;x_{1}) - \nabla_{\theta}\mathcal{L}(\theta;x_{2})\| \leq L_{xx}\|x_{1} - x_{2}\|, \|\nabla_{x}\mathcal{L}(\theta;x_{1}) - \nabla_{x}\mathcal{L}(\theta;x_{2})\| \leq L_{xx}\|x_{1} - x_{2}\|.$$
(6)

Assumption 2 $\mathcal{L}(\theta, x)$ is locally μ -strongly concave in $\mathcal{X}_i = \{x^* : ||x^* - x_i||_{\infty} \le \epsilon\}$ for all $i \in [n]$, i.e., for any $x_1, x_2 \in \mathcal{X}_i$,

$$\mathcal{L}(\theta, x_1) \le \mathcal{L}(\theta, x_2) + \langle \nabla_x \mathcal{L}(\theta, x_2), x_1 - x_2 \rangle - \frac{\mu}{2} \|x_1 - x_2\|, \tag{7}$$

Assumption 2 can be verified based on the relation between robust optimization and distributional robust optimization in [19,31].

Assumption 3 The concurrent stochastic gradient $\hat{g}(\theta_t) = \frac{1}{2|\mathcal{B}|} \sum_{i=1}^{|\mathcal{B}|} (\nabla_{\theta} \mathcal{L}(\theta_t; x_i) + \nabla_{\theta} \mathcal{L}(\theta_t, \hat{x}_i))$ is bounded by the constant M:

$$\|\hat{g}(\theta_t)\| \le M. \tag{8}$$

Assumption 4 Suppose $\mathcal{L}_D(\theta_t) = \frac{1}{2n} \sum_{i=1}^n (\mathcal{L}(\theta_t, x_i^*) + \mathcal{L}(\theta_t, x_i)), g(\theta_t) = \frac{1}{2|\mathcal{B}|} \sum_{i=1}^{|\mathcal{B}|} (\nabla_{\theta} \mathcal{L}(x_i) + \nabla_{\theta} \mathcal{L}(\theta_t, x_i^*))$ and $\mathbb{E}[g(\theta_t)] = \nabla \mathcal{L}_D(\theta_t)$, where $|\mathcal{B}|$ represents batch size. The variance of $g(\theta_t)$ is bounded by σ^2 :

$$\mathbb{E}[\|g(\theta_t) - \nabla \mathcal{L}_D(\theta_t)\|^2] \le \sigma^2. \tag{9}$$

Based on the above assumptions, we can obtain the upper bound between original adversarial example $x_i^*(\theta_t)$ and concurrent adversarial example $x_i^*(\theta_{t-\tau})$, where τ is the delay time.

Lemma 1 Under Assumptions 1 and 2, we have

$$||x_i^*(\theta_t) - x_i^*(\theta_{t-\tau})|| \le \frac{L}{\mu} ||\theta_t - \theta_{t-\tau}|| \le \frac{L_{x\theta}}{\mu} \eta \tau M.$$
 (10)

Lemma 1 illustrates the relation between $x_i^*(\theta_t)$ and $x_i^*(\theta_{t-\tau})$, which is bounded by the delay τ . When the delay is small enough, $x_i^*(\theta_{t-\tau})$ can be regarded as an approximator of $x_i^*(\theta_t)$. We now establish the convergence rate as the following theorem.

Theorem 1 Suppose Assumptions 1, 2, 3 and 4 hold. Let loss function $\mathcal{L}_D(\theta_t) = \frac{1}{2n} \sum_{i=1}^n (\mathcal{L}(\theta_t; x_i^*, y_i) + \mathcal{L}(\theta_t; x_i, y_i))$ and $\hat{x}_i(\theta_{t-\tau})$ be the λ -solution of $x_i^*(\theta_{t-\tau})$: $\langle x_i^*(\theta_{t-\tau}) - \hat{x}_i(\theta_{t-\tau}), \nabla_x \mathcal{L}(\theta_{t-\tau}; \hat{x}_i(\theta_{t-\tau}), y_i) \rangle \leq \lambda$. Under Assumptions 1 and 2, for the concurrent stochastic gradient $\hat{g}(\theta)$. If the step size of outer minimization is set to $\eta_t = \eta = \min(1/L, \sqrt{\Delta/L\sigma^2T})$. Then the output of Algorithm 1 satisfies:

$$\frac{1}{T} \sum_{t=0}^{T-1} \mathbb{E}[||\nabla \mathcal{L}_D(\theta_t)||_2^2] \le 2\sigma \sqrt{\frac{L\Delta}{T}} + \frac{L_{\theta x}^2}{2} \left(\frac{\tau M L_{x\theta}}{L\mu} + \sqrt{\frac{\lambda}{\mu}}\right)^2 \tag{11}$$

where $L = L_{\theta\theta} + \frac{L_{x\theta}}{2\mu}L_{\theta x}$

Our result provides a formal convergence rate of ConAdv and it can converge to a first-order stationary point at a sublinear rate up to a precision of $\frac{L_{\theta x}^2}{2}(\frac{\tau ML_{x\theta}}{L\mu}+\sqrt{\frac{\lambda}{\mu}})^2$, which is related to τ . In practice we use the smallest delay $\tau=1$ as discussed in the previous subsection.

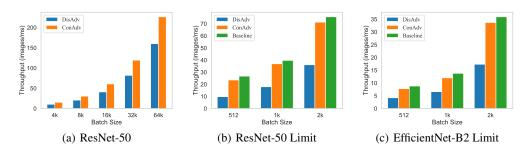


Figure 4: (a): throughput on scaling up batch size for ResNet-50, (b) and (c): throughput when the number of processors reach the limit that each batch size can use for ResNet-50 and EfficientNet-B2.

4 Experimental Results

In this section, we conduct large-batch training experiments for ResNet and EfficientNet on ImageNet and provide several further analysis on ConvAdv and data augmentation.

4.1 Experimental Setup

Architectures and Datasets. We select ResNet and EfficientNet as our default architectures. More specially, we use the mid-weight version (ResNet-50 and EfficientNet-b2) to evaluate the performance of our proposed algorithm. The dataset we used in this paper is ImageNet-1k, which consists of 1.28 million images for training and 50k images for testing. The convergence baseline of ResNet-50 in MLPerf is 75.9% top-1 accuracy in 90 epochs (i.e. ResNet-50 version 1.5 [11]).

Implementation Details. We use TPU-v3 for all our experiments and the same setting as the baseline. We consider 90-epoch training for ResNet-50 and 350-epoch training for EfficientNet. For data augmentation, we mainly consider AutoAug (AA). In addition, we use LARS [39] to train all the models. Finally, for adversarial training, we always use 1-step PGD attack with random initialization.

4.2 ImageNet Training with ResNet

We train ResNet-50 with ConAdv and compare it with vanilla training and DisAdv. The experimental results of scaling up batch size in Table 1 illustrates that ConAdv can obtain the similar accuracy compared with DisAdv and meanwhile speeding up the training process. More specially, we can find that the top-1 accuracy of all methods are stable when the batch size is increased from 4k to 32k. After that, the performance starts to drop, which illustrates the bottleneck of large-batch training. However, ConAdv can improve the top-1 accuracy and the improved performance is stable as DisAdv does when the batch size reaches the bottleneck (such as 32k, 64k, 96k), but AutoAug gradually reaches its limitations. For instance, the top-1 accuracy increases from 74.3 to 75.3 when using ConAdv with a batch size of 96k and improved accuracy is 0.7%, 0.9% and 1.0% for 32k, 64k and 96k. However, AutoAug cannot further improve the top-1 accuracy when batch size is 96k. The above results illustrate that adversarial learning can successfully maintain a good test performance in the large-batch training setting and can outperform data augmentation.

In addition, Figure 4(a) presents the throughput (images/ms) on scaling up batch size. We can observe that ConAdv can further increase throughput and accelerate the training process. To obtain accurate statistics of BatchNorm, we need to make sure each worker has at least 64 examples to calculate them (Normal Setting). Thus, the number of cores is [Batch Size / 64]. For example, we use TPU v3-256 to train DisAdv when batch size is 32k, which has 512 cores (32k/64=512). As shown in Figure 4(a), the throughput of DisAdv increases from 10.3 on 4k to 81.7 on 32k and CondAdv achieve about 1.5x speedup compared with DisAdv, which verifies our proposed ConAdv can maintain the accuracy of large-batch training and meanwhile accelerate the training process.

Table 1: Top-1 accuracy for ResNet-50 on ImageNet

Метнор	1 K	4ĸ	8к	16к	32K	64K	96к
RESNET-50 RESNET-50+AA RESNET-50+DISADV RESNET-50+CONADV	76.9 77.5 77.4 77.4	76.9 77.5 77.4 77.4	, 0.0	76.6 77.1 77.4 77.4	76.9 77.3	75.3 75.6 76.2 76.2	74.3 74.3 75.3 75.3

To simulate the speedup when the number of workers reach the limit that each Batch Size can use, we use a large enough distributed system to train the model with the batch size of 512, 1k and 2k on TPU v3-128, TPU v3-256 and TPU v3-512, respectively. The result is shown in Figure 4(b), we can obtain that ConAdv can achieve about 2x speedup compared with DisAdv. Furthermore, in this scenario we can observe ConAdv can achieve the similar throughput as Baseline (vanilla ResNet-50 training). For example, compared with DisAdv, the throughput increases from 36.1 to 71.3 when using ConAdv with a batch size of 2k. In addition, the throughput is 75.7, which illustrates that ConAdv can achieve a similar speed as baseline. However, ConAdv can expand to larger batch size than baseline. Therefore, ConAdv can further accelerate the training of deep neural network.

4.3 ImageNet Training with EfficinetNet

To further evaluate the generality of ConAdv, we analyze the top-1 accuracy of proposed algorithm on EfficientNet. The experimental results illustrate that ConAdv can achieve about 2x speedup compared with DisAdv without accuracy loss. More specially, Table 2 presents the top-1 accuracy of EfficientNet-B2 for large-batch training on ImageNet. The results are consistent with ResNet-50, which illustrates that ConAdv can also improve the performance of EfficientNet and expand the batch size for large-batch training. For example, when the batch size is 64k, ConAdv improves the top-1 accuracy from 78.9 to 79.3 and meanwhile keep the same performance as DisAdv. However, the top-1 accuracy of AutoAug is 79.1, which is lower than ConAdv and DisAdv.

Table 2: Top-1 accuracy for EfficientNet-B2 on ImageNet

Метнор	1 K	4K	8K	16ĸ	32K	64к
EFFICIENTNET-B2	79.5	79.4	79.5	, ,	79.3	78.9
EFFICIENTNET-B2+AA	80.0	80.0	79.8	79.5	79.4	79.1
EfficientNet-B2 + DisAdv	79.9	79.9	79.9	79.9	79. 7	79.3
EfficientNet-B2 + ConAdv	79.9	79.9	79.9	79.9	79. 7	79.3

In addition, we compare the throughput with baseline and DisAdv, which is shown in Figure 4(c). It presents that ConAdv also can achieve about 2x speedup compared with DisAdv. For example, the throughput is increased from 4.1 to 7.8 and it can achieve about 2x speedup when batch size is 512. In addition, ConAdv can still achieve the similar throughput as baseline, and can obtain better acceleration result since it can expand to larger batch size than the baseline.

4.4 ImageNet Training with Data Augmentation

To explore the limit of our method and evaluate whether adversarial learning can be combined with data augmentation for large-batch training, we further apply data augmentation into proposed adversarial learning algorithm and the results are shown in Table 3. We can find that ConAdv can further improve the performance of large-batch training on ImageNet when combined with Autoaug (AA). Under this setting, we can expand the batch size to more than 96k, which can improve the algorithm efficiency and meanwhile benefit for the machine utilization. For instance, for ResNet, the top-1 accuracy increases from 74.3 to 76.2 under 96k when using ConAdv and AutoAug. As for EfficientNet-B2, the top-1 accuracy also has a significant increase with ConAdv and AutoAug, from 78.9 to 80.0 when batch size is 64k.

Table 3: Top-1 accuracy with AutoAug on ImageNet

Метнор	1 K	4K	8K	16K	32K	64K	96ĸ
RESNET-50	76.9	76.9	76.6	76.6	76.6	75.3	74.3
RESNET-50+AA	77.5	77.5	77.4	77.1	76.9	75.6	74.3
RESNET-50+CONADV+AA	78.5	78.5	78.5	78.5	78.3	77.3	76.2
EFFICIENTNET-B2 EFFICIENTNET-B2+AA EFFICIENTNET-B2+CONADV+AA	79.5	79.4	79.5	79.4	79.3	78.9	/
	80.0	80.0	79.8	79.5	79.4	79.1	/
	80.4	80.4	80.4	80.4	80.2	80.0	/

4.5 Analysis of Adversarial perturbation

Adversarial learning calculate an adversarial perturbation on input data to smooth the decision boundary and help the model converge to the flat minima. In this section, we analyze the effects of different perturbation values for the performance of large-batch training on ImageNet. The analysis results are illustrated in Table 4. It presents that we should increase the attack intensity as the batch size increasing. For example, the best attack perturbation value increases from 3 (32k) to 7 (96k) for ResNet-50 and from 8 (16k) to 12 (64k). In addition, we should increase the perturbation value when using data augmentation. For example, the perturbation value should be 3 for original ResNet-50 but be 5 when data augmentation is applied. As for EfficientNet-B2, the best perturbation value increase from 8 to 9 when batch size is 16k and from 10 to 12 when batch size is 32k.

Table 4: Experiment Results (Top-1 Accuracy) when useing Different Adversarial Perturbation.

Метнор	BATCH SIZE	P=0	P=1	P=2	P=3	P=4	P=5	P=6	P=7	P=8	P=9	P=10	P=12
RESNET-50 + CONADV	32K	76.8	77.2	77.3	77.4	77.3	77.3	77.3	77.3	77.3	77.3	77.2	77.2
RESNET-50 + CONADV + AA	32K	77.8	78.0	78.1	78.1	78.0	78.3	78.2	78.2	78.2	78.2	78.2	78.1
RESNET-50 + CONADV	64K	75.7	76.2	76.3	76.3	76.4	76.7	76.4	76.4	76.4	76.4	76.4	76.3
RESNET-50 + CONADV + AA	64K	76.8	77.0	76.8	77.0	77.1	77.1	77.2	77.4	77.2	77.1	77.1	77.1
RESNET-50 + CONADV	96ĸ	74.6	75.1	75.1	75.1	75.3	75.1	75.1	75.1	75.3	75.2	75.1	75.1
RESNET-50 + CONADV + AA	96к	75.8	75.9	75.8	76.0	76.0	76.0	76.0	76.1	76.2	76.2	76.0	76.0
Метнор	BATCH SIZE	P=1	P=2	P=3	P=4	P=5	P=6	P=7	P=8	P=9	P=10	P=12	P=14
METHOD EFFICIENTNET-B2 + CONADV	BATCH SIZE 16K	P=1 79.6	P=2 79.6	P=3 79.7	P=4 79.7	P=5 79.7	P=6 79.8	P=7 79.8	P=8 79.9	P=9 79.6	P=10 79.6	P=12 79.6	P=14 79.6
					• •								
EFFICIENTNET-B2 + CONADV	16к	79.6	79.6	79.7	79.7	79.7	79.8	79.8	79.9	79.6	79.6	79.6	79.6
EFFICIENTNET-B2 + CONADV EFFICIENTNET-B2 + CONADV + AA	16к 16к	79.6 80.1	79.6 80.1	79.7 80.2	79.7 80.2	79.7 80.2	79.8 80.3	79.8 80.3	79.9 80.3	79.6 80.4	79.6 80.3	79.6 80.3	79.6 80.3
EFFICIENTNET-B2 + CONADV EFFICIENTNET-B2 + CONADV + AA EFFICIENTNET-B2 + CONADV	16K 16K 32K	79.6 80.1 79.3	79.6 80.1 79.3	79.7 80.2 79.3	79.7 80.2 79.3	79.7 80.2 79.4	79.8 80.3 79.4	79.8 80.3 79.5	79.9 80.3 79.5	79.6 80.4 79.5	79.6 80.3 79.7	79.6 80.3 79.7	79.6 80.3 79.5

5 Conclusions

We firstly analyze the effect of data augmentation for large-batch training and propose a novel distributed adversarial learning algorithm to scale to larger batch size. To reduce the overhead of adversarial learning, we further propose a novel concurrent adversarial learning to decouple the two sequential gradient computations in adversarial learning. We evaluate our proposed method on ResNet and EfficientNet. The experimental results show that our proposed method is beneficial for large-batch training.

Acknowledgements

We thank the TPU computing resources from Google TFRC (TensorFlow Research Cloud).

References

- [1] Takuya Akiba, Shuji Suzuki, and Keisuke Fukuda. Extremely large minibatch sgd: Training resnet-50 on imagenet in 15 minutes. *arXiv preprint arXiv:1711.04325*, 2017.
- [2] Maksym Andriushchenko and Nicolas Flammarion. Understanding and improving fast adversarial training. In *Advances in Neural Information Processing Systems*, 2020.
- [3] Xiangning Chen, Cihang Xie, Mingxing Tan, Li Zhang, Cho-Jui Hsieh, and Boqing Gong. Robust and accurate object detection via adversarial learning, 2021.
- [4] Minhao Cheng, Zhe Gan, Yu Cheng, Shuohang Wang, Cho-Jui Hsieh, and Jingjing Liu. Adversarial masking: Towards understanding robustness trade-off for generalization, 2021.
- [5] Valeriu Codreanu, Damian Podareanu, and Vikram Saletore. Scale out for large minibatch sgd: Residual network training on imagenet-1k with improved accuracy and reduced time to train. *arXiv preprint arXiv:1711.04291*, 2017.
- [6] Ekin D. Cubuk, Barret Zoph, Dandelion Mane, Vijay Vasudevan, and Quoc V. Le. Autoaugment: Learning augmentation strategies from data. In *IEEE Conference on Computer Vision and Pattern Recognition*, 2019.
- [7] J. Deng, W. Dong, R. Socher, L.-J. Li, K. Li, and L. Fei-Fei. ImageNet: A Large-Scale Hierarchical Image Database. In *IEEE Conference on Computer Vision and Pattern Recognition*, 2009.
- [8] Aditya Devarakonda, Maxim Naumov, and Michael Garland. Adabatch: Adaptive batch sizes for training deep neural networks. *arXiv preprint arXiv:1712.02029*, 2017.
- [9] Jacob Devlin, Ming-Wei Chang, Kenton Lee, and Kristina Toutanova. BERT: pre-training of deep bidirectional transformers for language understanding. In Jill Burstein, Christy Doran, and Thamar Solorio, editors, *Conference of the North American Chapter of the Association for Computational Linguistics: Human Language Technologies, NAACL-HLT*, 2019.
- [10] Ian Goodfellow, Jonathon Shlens, and Christian Szegedy. Explaining and harnessing adversarial examples. In *International Conference on Learning Representations*, 2015.

- [11] Priya Goyal, Piotr Dollár, Ross Girshick, Pieter Noordhuis, Lukasz Wesolowski, Aapo Kyrola, Andrew Tulloch, Yangqing Jia, and Kaiming He. Accurate, large minibatch sgd: Training imagenet in 1 hour. arXiv preprint arXiv:1706.02677, 2017.
- [12] Kaiming He, Xiangyu Zhang, Shaoqing Ren, and Jian Sun. Deep residual learning for image recognition. In *IEEE Conference on Computer Vision and Pattern Recognition*, 2016.
- [13] Elad Hoffer, Itay Hubara, and Daniel Soudry. Train longer, generalize better: closing the generalization gap in large batch training of neural networks. *arXiv preprint arXiv:1705.08741*, 2017.
- [14] Forrest N Iandola, Matthew W Moskewicz, Khalid Ashraf, and Kurt Keutzer. Firecaffe: near-linear acceleration of deep neural network training on compute clusters. In *IEEE Conference on Computer Vision and Pattern Recognition*, 2016.
- [15] Xianyan Jia, Shutao Song, Wei He, Yangzihao Wang, Haidong Rong, Feihu Zhou, Liqiang Xie, Zhenyu Guo, Yuanzhou Yang, Liwei Yu, et al. Highly scalable deep learning training system with mixed-precision: Training imagenet in four minutes. *arXiv preprint arXiv:1807.11205*, 2018.
- [16] Hamid Karimi, Tyler Derr, and Jiliang Tang. Characterizing the decision boundary of deep neural networks. *arXiv preprint arXiv:1912.11460*, 2019.
- [17] Nitish Shirish Keskar, Dheevatsa Mudigere, Jorge Nocedal, Mikhail Smelyanskiy, and Ping Tak Peter Tang. On large-batch training for deep learning: Generalization gap and sharp minima. In *International Conference on Learning Representations*, 2017.
- [18] Sameer Kumar, Yu Wang, Cliff Young, James Bradbury, Naveen Kumar, Dehao Chen, and Andy Swing. Exploring the limits of concurrency in ml training on google tpus. *Machine Learning and Systems*, 2021.
- [19] Jaeho Lee and Maxim Raginsky. Minimax statistical learning with wasserstein distances. *arXiv* preprint arXiv:1705.07815, 2017.
- [20] Mu Li. Scaling distributed machine learning with system and algorithm co-design. PhD thesis, PhD thesis, Intel, 2017.
- [21] Aleksander Madry, Aleksandar Makelov, Ludwig Schmidt, Dimitris Tsipras, and Adrian Vladu. Towards deep learning models resistant to adversarial attacks. *arXiv preprint arXiv:1706.06083*, 2017.
- [22] James Martens and Roger Grosse. Optimizing neural networks with kronecker-factored approximate curvature. In *International conference on machine learning*. PMLR, 2015.
- [23] Peter Mattson, Christine Cheng, Cody Coleman, Greg Diamos, Paulius Micikevicius, David Patterson, Hanlin Tang, Gu-Yeon Wei, Peter Bailis, Victor Bittorf, et al. Mlperf training benchmark. *arXiv preprint arXiv:1910.01500*, 2019.
- [24] Seyed-Mohsen Moosavi-Dezfooli, Alhussein Fawzi, Jonathan Uesato, and Pascal Frossard. Robustness via curvature regularization, and vice versa. In *IEEE Conference on Computer Vision and Pattern Recognition*, 2019.
- [25] Kazuki Osawa, Yohei Tsuji, Yuichiro Ueno, Akira Naruse, Rio Yokota, and Satoshi Matsuoka. Second-order optimization method for large mini-batch: Training resnet-50 on imagenet in 35 epochs. *arXiv preprint arXiv:1811.12019*, 2018.
- [26] Nicolas Papernot, Patrick McDaniel, and Ian Goodfellow. Transferability in machine learning: from phenomena to black-box attacks using adversarial samples. *arXiv preprint arXiv:1605.07277*, 2016.
- [27] Alec Radford, Jeffrey Wu, Rewon Child, David Luan, Dario Amodei, and Ilya Sutskever. Language models are unsupervised multitask learners. *OpenAI blog*, 2019.
- [28] Ali Shafahi, Mahyar Najibi, Amin Ghiasi, Zheng Xu, John Dickerson, Christoph Studer, Larry S Davis, Gavin Taylor, and Tom Goldstein. Adversarial training for free! *arXiv preprint arXiv:1904.12843*, 2019.
- [29] Uri Shaham, Yutaro Yamada, and Sahand Negahban. Understanding adversarial training: Increasing local stability of supervised models through robust optimization. *Neurocomputing*, 307, 2018.

- [30] Christopher J Shallue, Jaehoon Lee, Joseph Antognini, Jascha Sohl-Dickstein, Roy Frostig, and George E Dahl. Measuring the effects of data parallelism on neural network training. *arXiv* preprint arXiv:1811.03600, 2018.
- [31] Aman Sinha, Hongseok Namkoong, and John Duchi. Certifiable distributional robustness with principled adversarial training. *arXiv preprint arXiv:1710.10571*, 2017.
- [32] Samuel L Smith, Pieter-Jan Kindermans, Chris Ying, and Quoc V Le. Don't decay the learning rate, increase the batch size. *arXiv preprint arXiv:1711.00489*, 2017.
- [33] Eric Wong, Leslie Rice, and J Zico Kolter. Fast is better than free: Revisiting adversarial training. *arXiv preprint arXiv:2001.03994*, 2020.
- [34] Cihang Xie, Mingxing Tan, Boqing Gong, Jiang Wang, Alan L Yuille, and Quoc V Le. Adversarial examples improve image recognition. In *IEEE Conference on Computer Vision and Pattern Recognition*, 2020.
- [35] Masafumi Yamazaki, Akihiko Kasagi, Akihiro Tabuchi, Takumi Honda, Masahiro Miwa, Naoto Fukumoto, Tsuguchika Tabaru, Atsushi Ike, and Kohta Nakashima. Yet another accelerated sgd: Resnet-50 training on imagenet in 74.7 seconds. *arXiv preprint arXiv:1903.12650*, 2019.
- [36] Zhewei Yao, Amir Gholami, Daiyaan Arfeen, Richard Liaw, Joseph Gonzalez, Kurt Keutzer, and Michael Mahoney. Large batch size training of neural networks with adversarial training and second-order information. arXiv preprint arXiv:1810.01021, 2018.
- [37] Zhewei Yao, Amir Gholami, Qi Lei, Kurt Keutzer, and Michael W Mahoney. Hessian-based analysis of large batch training and robustness to adversaries. arXiv preprint arXiv:1802.08241, 2018.
- [38] Chris Ying, Sameer Kumar, Dehao Chen, Tao Wang, and Youlong Cheng. Image classification at supercomputer scale. *arXiv preprint arXiv:1811.06992*, 2018.
- [39] Yang You, Igor Gitman, and Boris Ginsburg. Scaling sgd batch size to 32k for imagenet training. *arXiv preprint arXiv:1708.03888*, 2017.
- [40] Yang You, Jonathan Hseu, Chris Ying, James Demmel, Kurt Keutzer, and Cho-Jui Hsieh. Large-batch training for 1stm and beyond. In *Proceedings of the International Conference for High Performance Computing, Networking, Storage and Analysis*, 2019.
- [41] Yang You, Zhao Zhang, Cho-Jui Hsieh, James Demmel, and Kurt Keutzer. Imagenet training in minutes. In *International Conference on Parallel Processing*, 2018.
- [42] Dinghuai Zhang, Tianyuan Zhang, Yiping Lu, Zhanxing Zhu, and Bin Dong. You only propagate once: Accelerating adversarial training via maximal principle. arXiv preprint arXiv:1905.00877, 2019.

Appendex:

A.1

The proof of Lemma 1:

Under Assumptions 1 and 2, we have

$$||x_i^*(\theta_t) - x_i^*(\theta_{t-\tau})||_2 \le \frac{L_{x\theta}}{\mu} ||\theta_t - \theta_{t-\tau}||_2 \le \frac{L_{x\theta}}{\mu} \eta \tau M$$
(12)

where $x_i \in X$, $x_i^*(\theta_t)$ and $x_i^*(\theta_{t-\tau})$ denote the adversarial example of x_i calculated by θ_t and delayed weight $\theta_{t-\tau}$, respectively.

Proof:

According to Assumption 2, we have

$$\mathcal{L}(\theta_{t}, x_{i}^{*}(\theta_{t-\tau})) \leq \mathcal{L}(\theta_{t}, x_{i}^{*}(\theta_{t})) + \langle \nabla_{x} \mathcal{L}(\theta_{t}, x_{i}^{*}(\theta_{t})), x_{i}^{*}(\theta_{t-\tau}) - x_{i}^{*}(\theta_{t}) \rangle - \frac{\mu}{2} \|x_{i}^{*}(\theta_{t-\tau}) - x_{i}^{*}(\theta_{t})\|^{2}, \\
\leq \mathcal{L}(\theta_{t}, x_{i}^{*}(\theta_{t})) - \frac{\mu}{2} \|x_{i}^{*}(\theta_{t-\tau}) - x_{i}^{*}(\theta_{t})\|^{2}$$
(13)

In addition, we have

$$\mathcal{L}(\theta_{t}, x_{i}^{*}(\theta_{t})) \leq \mathcal{L}(\theta_{t}, x_{i}^{*}(\theta_{t-\tau})) + \langle \theta_{x} \mathcal{L}(\theta_{t}, x_{i}^{*}(\theta_{t-\tau})), x_{i}^{*}(\theta_{t} - x_{i}^{*}(\theta_{t-\tau})) \rangle - \frac{\mu}{2} \|x_{i}^{*}(\theta_{t-\tau}) - x_{i}^{*}(\theta_{t})\|_{2}^{2}$$
(14)

Combining (13) and (14), we can obtain:

$$\mu \|x_{i}^{*}(\theta_{t-\tau}) - x_{i}^{*}(\theta_{t})\|^{2} \leq \langle \nabla_{x} \mathcal{L}(\theta_{t}, x_{i}^{*}(\theta_{t})), x_{i}^{*}(\theta_{t}) - x_{i}^{*}(\theta_{t-\tau}) \rangle$$

$$\leq \langle \nabla_{x} \mathcal{L}(\theta_{t}, x_{i}^{*}(\theta_{t-\tau})) - \nabla_{x} \mathcal{L}(\theta_{t-\tau}, x_{i}^{*}(\theta_{t-\tau})), x_{i}^{*}(\theta_{t}) - x_{i}^{*}(\theta_{t-\tau}) \rangle$$

$$\leq \|\nabla_{x} \mathcal{L}(\theta_{t}, x_{i}^{*}(\theta_{t-\tau})) - \nabla_{x} \mathcal{L}(\theta_{t-\tau}, x_{i}^{*}(\theta_{t-\tau})) \| \|x_{i}^{*}(\theta_{t}) - x_{i}^{*}(\theta_{t-\tau}) \|$$

$$\leq L_{x\theta} \|\theta_{t} - \theta_{t-\tau}\| \|x_{i}^{*}(\theta_{2}) - x_{i}^{*}(\theta_{1})\|$$
(15)

where the second inequality is due to $\langle \nabla_x \mathcal{L}(\theta_{t-\tau}, x_i^*(\theta_{t-\tau})), x_i^*(\theta_t) - x_i^*(\theta_{t-\tau}) \rangle \leq 0$, the third inequality holds because CauchySchwarz inequality and the last inequality follows from Assumption 1. Therefore,

$$||x_{i}^{*}(\theta_{t}) - x_{i}^{*}(\theta_{t-\tau})|| \leq \frac{L_{x\theta}}{\mu} ||\theta_{t} - \theta_{t-\tau}||$$

$$\leq \frac{L_{x\theta}}{\mu} ||\sum_{j \in [1,\tau]} (\theta_{t-j+1} - \theta_{t-j})||$$

$$\leq \frac{L_{x\theta}}{\mu} ||\sum_{j \in [1,\tau]} \eta \hat{g}_{t-j}(x_{i})||$$

$$\leq \frac{L_{x\theta}}{\mu} \eta \tau M$$
(16)

where the second inequality follows the calculation of delayed weight, the third inequality holds because the difference of weights is calculated with gradient $g_{t-j} (j \in [1, \tau])$ and the last inequality holds follows Assumption 3.

Thus,

$$||x_i^*(\theta_t) - x_i^*(\theta_{t-\tau})||_2 \le \frac{L_{x\theta}}{\mu} \eta \tau M \tag{17}$$

This completes the proof.

A.2

Lemma 2 Under Assumptions 1 and 2, we have $\mathcal{L}_D(\theta)$ is L-smooth where $L = L_{\theta\theta} + \frac{L_{x\theta}}{2\mu}L_{\theta x}$, i.e., for any θ_1 and θ_2 , we can say

$$\|\nabla_{\theta} \mathcal{L}_D(\theta_t) - \nabla_{\theta} \mathcal{L}_D(\theta_{t-\tau})\| \le L\|\theta_t - \theta_{t-\tau}\|$$
(18)

$$\mathcal{L}_D(\theta_t) = \mathcal{L}_D(\theta_{t-\tau}) + \langle \mathcal{L}_D(\theta_{t-\tau}), \theta_t - \theta_{t-\tau} \rangle + \frac{L}{t-\tau} \|\theta_t - \theta_{t-\tau}\|$$
(19)

Proof:

Based on Lemma 1, we can obtain:

$$||x_i^*(\theta_t) - x_i^*(\theta_{t-\tau})|| \le \frac{L_{x\theta}}{\mu} ||\theta_t - \theta_{t-\tau}||$$
(20)

We can obtain for $i \in [n]$:

$$\|\nabla_{\theta} \mathcal{L}(\theta_{t}, x_{i}^{*}(\theta_{t})) - \nabla_{\theta} \mathcal{L}(\theta_{t-\tau}, x_{i}^{*}(\theta_{t-\tau}))\|$$

$$\leq \|\nabla_{\theta} \mathcal{L}(\theta_{t}, x_{i}^{*}(\theta_{t})) - \nabla_{\theta} \mathcal{L}(\theta_{t}, x_{i}^{*}(\theta_{t-\tau}))\|$$

$$+ \|\nabla_{\theta} \mathcal{L}(\theta_{t}, x_{i}^{*}(\theta_{t-\tau})) - \nabla_{\theta} \mathcal{L}(\theta_{t-\tau}, x_{i}^{*}(\theta_{t-\tau}))\|$$

$$\leq L_{\theta\theta} \|\theta_{t} - \theta_{t-\tau}\| + L_{\theta x} \|x_{i}^{*}(\theta_{t}) - x_{i}^{*}(\theta_{t-\tau})\|$$

$$\leq L_{\theta\theta} \|\theta_{t} - \theta_{t-\tau}\| + L_{\theta x} \frac{L_{x\theta}}{\mu} \|\theta_{t} - \theta_{t-\tau}\|$$

$$= (L_{\theta\theta} + L_{\theta x} \frac{L_{x\theta}}{\mu}) \|\theta_{t} - \theta_{t-\tau}\|$$

$$(21)$$

where the second inequality holds because Assumption 1, the third inequality holds follows Lemma 1.

Therefore,

$$\|\nabla \mathcal{L}_{D}(\theta_{t}) - \nabla \mathcal{L}_{D}(\theta_{t-\tau})\|_{2} \leq \|\frac{1}{2n} \sum_{i=1}^{n} (\nabla_{\theta} \mathcal{L}(\theta_{t}, x_{i}) + \nabla_{\theta} \mathcal{L}(\theta_{t}, x_{i}^{*}(\theta_{t}))) - \frac{1}{2n} \sum_{i=1}^{n} (\nabla_{\theta} \mathcal{L}(\theta_{t-\tau}, x_{i}) + \nabla_{\theta} \mathcal{L}(\theta_{t-\tau}, x_{i}^{*}(\theta_{t-\tau}))) \|$$

$$\leq \frac{1}{2n} \sum_{i=1}^{n} \|\nabla_{\theta} \mathcal{L}(\theta_{t}, x_{i}) - \nabla_{\theta} \mathcal{L}(\theta_{t-\tau}, x_{i}) \|$$

$$+ \frac{1}{2n} \sum_{i=1}^{n} \|\nabla_{\theta} \mathcal{L}(\theta_{t}, x_{i}^{*}(\theta_{t})) - \nabla_{\theta} \mathcal{L}(\theta_{t-\tau}, x_{i}^{*}(\theta_{t-\tau})) \|$$

$$\leq \frac{1}{2} L_{\theta\theta} \|\theta_{t} - \theta_{t-\tau}\| + \frac{1}{2} (L_{\theta\theta} + L_{\theta x} \frac{L_{x\theta}}{\mu}) \|\theta_{t} - \theta_{t-\tau}\|_{2}$$

$$= (L_{\theta\theta} + \frac{L_{x\theta}}{2\mu} L_{\theta x}) \|\theta_{t} - \theta_{t-\tau}\|$$
(22)

This completes the proof.

Lemma 3 Let $\hat{x}_i(\theta_{t-\tau})$ be the λ -solution of $x_i^*(\theta_{t-\tau})$: $\max_{x \in \mathcal{X}} \langle x - \hat{x}_i(\theta_t), \nabla_x \mathcal{L}(\theta_t, \hat{x}_i(\theta_t)) \rangle \leq \lambda$. Under Assumptions 1 and 2, for the concurrent stochastic gradient $\hat{g}(\theta)$, we have

$$||g(\theta_t) - \hat{g}(\theta_{t-\tau})|| \le \frac{L_{\theta x}}{2} \sqrt{\frac{\lambda}{\mu}}.$$
 (23)

Proof:

$$||g(\theta_{t}) - \hat{g}(\theta_{t-\tau})|| = ||\frac{1}{2|\mathcal{B}|} \sum_{i \in |\mathcal{B}|} (\nabla_{\theta} \mathcal{L}(\theta_{t}, x_{i}) + \nabla_{\theta} \mathcal{L}(\theta_{t}, x_{i}^{*}(\theta_{t}))) - (\nabla_{\theta} \mathcal{L}(\theta_{t}, x_{i}) + \nabla_{\theta} \mathcal{L}(\theta_{t}, \hat{x}_{i}(\theta_{t-\tau})))||$$

$$= ||\frac{1}{2|\mathcal{B}|} \sum_{i \in |\mathcal{B}|} (\nabla_{\theta} \mathcal{L}(\theta_{t}, x_{i}^{*}(\theta_{t})) - \nabla_{\theta} \mathcal{L}(\theta_{t}, \hat{x}_{i}(\theta_{t-\tau})))||$$

$$\leq \frac{1}{2|\mathcal{B}|} \sum_{i \in |\mathcal{B}|} ||\nabla_{\theta} \mathcal{L}(\theta_{t}, x_{i}^{*}(\theta_{t})) - \nabla_{\theta} \mathcal{L}(\theta_{t}, \hat{x}_{i}(\theta_{t-\tau}))||$$

$$\leq \frac{1}{2|\mathcal{B}|} \sum_{i \in |\mathcal{B}|} L_{\theta x} ||x_{i}^{*}(\theta_{t}) - \hat{x}_{i}(\theta_{t-\tau})||$$

$$= \frac{1}{2|\mathcal{B}|} \sum_{i \in |\mathcal{B}|} L_{\theta x} ||x_{i}^{*}(\theta_{t}) - x_{i}^{*}(\theta_{t-\tau}) + x_{i}^{*}(\theta_{t-\tau}) - \hat{x}_{i}(\theta_{t-\tau})||$$

$$\leq \frac{1}{2|\mathcal{B}|} \sum_{i \in |\mathcal{B}|} (L_{\theta x} ||x_{i}^{*}(\theta_{t}) - x_{i}^{*}(\theta_{t-\tau})|| + L_{\theta x} ||x_{i}^{*}(\theta_{t-\tau}) - \hat{x}_{i}(\theta_{t-\tau})||)$$

$$= \frac{1}{2|\mathcal{B}|} \sum_{i \in |\mathcal{B}|} (L_{\theta x} ||x_{i}^{*}(\theta_{t}) - x_{i}^{*}(\theta_{t-\tau})|| + L_{\theta x} ||x_{i}^{*}(\theta_{t-\tau}) - \hat{x}_{i}(\theta_{t-\tau})||)$$

$$\leq \frac{1}{2|\mathcal{B}|} \sum_{i \in |\mathcal{B}|} (L_{\theta x} \eta \tau M \frac{L_{x\theta}}{\mu} + L_{\theta x} ||x_{i}^{*}(\theta_{t-\tau}) - \hat{x}_{i}(\theta_{t-\tau})||)$$

Let $\hat{x}_i(\theta_{t-\tau})$ be the λ -approximate of $x_i^*(\theta_{t-\tau})$, we can obtain:

$$\langle x_i^*(\theta_{t-\tau}) - \hat{x}_i(\theta_{t-\tau}), \nabla_{\theta} \mathcal{L}(\theta_{t-\tau}; \hat{x}_i(\theta_{t-\tau})) \rangle \le \delta$$
 (25)

In addition, we can obtain:

$$\langle \hat{x}_i(\theta_{t-\tau}) - x_i^*(\theta_{t-\tau}), \nabla_x \mathcal{L}(\theta_{t-\tau}, x_i^*(\theta_{t-\tau})) \le 0$$
(26)

Combining 25 and 26, we have:

$$\langle x_i^*(\theta_{t-\tau}) - \hat{x}_i(\theta_{t-\tau}), \nabla_{\theta} \mathcal{L}(\theta_{t-\tau}; \hat{x}_i(\theta_{t-\tau})) - \nabla_x \mathcal{L}(\theta_{t-\tau}, x_i^*(\theta_{t-\tau})) \rangle \le \lambda \tag{27}$$

Based on Assumption 2, we have

$$\mu \|x_i^*(\theta_{t-\tau}) - \hat{x}_i(\theta_{t-\tau})\|^2 \le \langle \nabla_x \mathcal{L}(\theta_{t-\tau}, x_i^*(\theta_{t-\tau})) - \nabla_x \mathcal{L}(\theta_{t-\tau}, \hat{x}_i(\theta_{t-\tau}), \hat{x}_i - x_i^*(\theta_{t-\tau})) \rangle$$
(28)

Combining 28 with 27, we can obtain:

$$\mu \|x_i^*(\theta_{t-\tau}) - \hat{x}(\theta_{t-\tau})\|^2 \le \lambda$$
 (29)

Therefore, we have

$$||x_i^*(\theta_{t-\tau}) - \hat{x}(\theta_{t-\tau})|| \le \sqrt{\frac{\lambda}{\mu}}.$$
(30)

Thus, we can obtain

$$\|g(\theta_t) - \hat{g}(\theta_{t-\tau})\| \le \frac{L_{\theta x}}{2} (\eta \tau M \frac{L_{x\theta}}{\mu} + \sqrt{\frac{\lambda}{\mu}})$$
(31)

This completes the proof.

A.4

The proof of Theorem 1:

Suppose Assumptions 1, 2, 3 and 4 hold. Let $\Delta = \mathcal{L}_S(\theta_0) - \min_{\theta} \mathcal{L}_S(\theta)$, $\nabla \mathcal{L}_S(\theta_t) = \frac{1}{2N} \sum_{i=1}^{N} (\nabla \mathcal{L}(\theta_t, x_i, y_i) + \nabla \mathcal{L}(\theta_t, x_i^*, y_i))$. If the step size of outer minimization is set to $\eta_t = \eta = \min(1/L, \sqrt{\Delta/L\sigma^2T})$, where $L = L_{\theta\theta} + \frac{L_{x\theta}}{2\mu} L_{\theta x}$. Then the output of Algorithm 1 satisfies:

$$\frac{1}{T} \sum_{t=0}^{T-1} \mathbb{E}[\|\nabla \mathcal{L}_D(\theta_t)\|^2] \le 2\sigma \sqrt{\frac{L\Delta}{T}} + \frac{L_{\theta x}^2}{2} (\frac{\tau M L_{x\theta}}{L\mu} + \sqrt{\frac{\lambda}{\mu}})^2$$
 (32)

where $L = (ML_{\theta x}L_{x\theta}/\epsilon\mu + L_{\theta\theta}).$

Proof:

$$\mathcal{L}_{D}(\theta_{t+1}) \leq \mathcal{L}_{D}(\theta_{t}) + \langle \nabla \mathcal{L}_{D}(\theta_{t}), \theta_{t+1} - \theta_{t} \rangle + \frac{L}{2} \|\theta_{t+1} - \theta_{t}\|^{2}$$

$$= \mathcal{L}_{D}(\theta_{t}) - \eta \|\nabla \mathcal{L}_{D}(\theta_{t})\|^{2} + \frac{L\eta^{2}}{2} \|\hat{g}(\theta_{t})\|_{2}^{2} + \eta \langle \nabla \mathcal{L}_{D}(\theta_{t}), \nabla \mathcal{L}_{D}(\theta_{t}) - \hat{g}(\theta_{t}) \rangle$$

$$= \mathcal{L}_{D}(\theta_{t}) - \eta (1 - \frac{L\eta}{2}) \|\nabla \mathcal{L}_{D}(\theta_{t})\|^{2} + \eta (1 - L\eta) \langle \nabla \mathcal{L}_{D}(\theta_{t}), \nabla \mathcal{L}_{D}(\theta_{t}) - \hat{g}(\theta_{t}) \rangle$$

$$+ \frac{L\eta^{2}}{2} \|\hat{g}(\theta_{t}) - \nabla \mathcal{L}_{D}(\theta_{t})\|^{2}$$

$$= \mathcal{L}_{D}(\theta_{t}) - \eta (1 - \frac{L\eta}{2}) \|\nabla \mathcal{L}_{D}(\theta_{t})\|^{2} + \eta (1 - L\eta) \langle \nabla \mathcal{L}_{D}(\theta_{t}), g(\theta_{t}) - \hat{g}(\theta_{t}) \rangle$$

$$+ \eta (1 - L\eta) \langle \nabla \mathcal{L}_{D}(\theta_{t}), \nabla \mathcal{L}_{D}(\theta_{t}) - g(\theta_{t}) \rangle + \frac{L\eta^{2}}{2} \|\hat{g}(\theta_{t}) - g(\theta_{t}) + g(\theta_{t}) - \nabla \mathcal{L}_{D}(\theta_{t}) \|^{2}$$

$$\leq \mathcal{L}_{D}(\theta_{t}) - \frac{\eta}{2} \|\nabla \mathcal{L}_{D}(\theta_{t})\|_{2}^{2} + \frac{\eta}{2} (1 - L\eta) \|\hat{g}(\theta_{t}) - g(\theta_{t})\|^{2}$$

$$+ \eta (1 - L\eta) \langle \nabla \mathcal{L}_{D}(\theta_{t}), \nabla \mathcal{L}_{D}(\theta_{t}) - g(\theta_{t}) \rangle + L\eta^{2} (\|\hat{g}(\theta_{t}) - g(\theta_{t})\|_{2}^{2} + \|g(\theta_{t}) - \nabla \mathcal{L}_{D}(\theta_{t})\|^{2})$$

$$= \mathcal{L}_{D}(\theta_{t}) - \frac{\eta}{2} \|\nabla \mathcal{L}_{D}(\theta_{t})\|_{2}^{2} + \frac{\eta}{2} (1 + L\eta) \|\hat{g}(\theta_{t}) - g(\theta_{t})\|^{2}$$

$$+ \eta (1 - L\eta) \langle \nabla \mathcal{L}_{D}(\theta_{t}), \nabla \mathcal{L}_{D}(\theta_{t}) - g(\theta_{t}) \rangle + L\eta^{2} \|g(\theta_{t}) - \nabla \mathcal{L}_{D}(\theta_{t})\|_{2}^{2})$$

$$(33)$$

Taking expectation on both sides of the above inequality conditioned on θ_t , we can obtain:

$$\mathbb{E}[\mathcal{L}_{D}(\theta_{t+1}) - \mathcal{L}_{D}(\theta_{t})|\theta_{t}] \leq -\frac{\eta}{2} ||\nabla \mathcal{L}_{D}(\theta_{t})||^{2} + \frac{\eta}{2} (1 + L\eta) (\frac{L_{\theta x}}{2} (\eta \tau M \frac{L_{x\theta}}{\mu} + \sqrt{\frac{\lambda}{\mu}}))^{2} + L\eta^{2} \sigma^{2}$$

$$= -\frac{\eta}{2} ||\nabla \mathcal{L}_{D}(\theta_{t})||^{2} + \frac{\eta}{8} (1 + L\eta) (L_{\theta x} (\eta \tau M \frac{L_{x\theta}}{\mu} + \sqrt{\frac{\lambda}{\mu}}))^{2} + L\eta^{2} \sigma^{2}$$

$$= -\frac{\eta}{2} ||\nabla \mathcal{L}_{D}(\theta_{t})||^{2} + \frac{\eta L_{\theta x}^{2}}{8} (1 + L\eta) (\eta \tau M \frac{L_{x\theta}}{\mu} + \sqrt{\frac{\lambda}{\mu}})^{2} + L\eta^{2} \sigma^{2}$$
(34)

where we used the fact that $\mathbb{E}[g(\theta_t)] = \nabla \mathcal{L}_S(\theta_t)$, Assumption 3, and Theorem 2. Taking telescope sum of (34) over t = 0, ..., T - 1, we obtain that:

$$\sum_{t=0}^{T-1} \frac{\eta}{2} \mathbb{E}[\|\nabla \mathcal{L}_{D}(\theta_{t})\|^{2}] \leq \mathbb{E}[\mathcal{L}_{D}(\theta_{0}) - \mathcal{L}_{D}(\theta_{T})] + \sum_{t=0}^{T-1} \frac{\eta L_{\theta x}^{2}}{8} (1 + L\eta) (\eta \tau M \frac{L_{x\theta}}{\mu} + \sqrt{\frac{\lambda}{\mu}})^{2} + L \sum_{t=0}^{T-1} \eta^{2} \sigma^{2}$$
(35)

Choose $\eta = \min(1/L, \sqrt{\frac{\Delta}{TL\sigma^2}})$ where $L = L_{\theta\theta} + \frac{L_{x\theta}}{2\mu}L_{\theta x}$, we can show that:

$$\frac{1}{T} \sum_{t=0}^{T-1} \mathbb{E}[\|\nabla \mathcal{L}_D(\theta_t)\|^2] \le 2\sigma \sqrt{\frac{L\Delta}{T}} + \frac{L_{\theta x}^2}{2} \left(\frac{\tau M L_{x\theta}}{L\mu} + \sqrt{\frac{\lambda}{\mu}}\right)^2 \tag{36}$$

This completes the proof.