Effects of deep superconducting gap minima and disorder on residual thermal transport in Sr₂RuO₄

John F. Dodaro, ¹ Zhiqiang Wang, ² and Catherine Kallin^{2, 3}

¹Department of Physics, Stanford University, Stanford, CA 94305-4060, USA
²Department of Physics and Astronomy, McMaster University, Hamilton, Ontario, L8S 4M1, Canada
³Canadian Institute for Advanced Research, Toronto, Ontario M5G 1Z8, Canada
(Dated: December 31, 2018)

Recent thermal conductivity measurements on Sr_2RuO_4 [E. Hassinger *et al.*, Phys. Rev. X **7**, 011032 (2017)] were interpreted as favoring a pairing gap function with vertical line nodes while conflicting with chiral p-wave pairing. Motivated by this work we study the effects of deep superconducting gap minima on impurity induced quasiparticle thermal transport in chiral p-wave models of Sr_2RuO_4 . Combining a self-consistent T-matrix analysis and self-consistent Bogoliubov-de-Gennes calculations, we show that the dependence of the residual thermal conductivity on the normal state impurity scattering rate can be quite similar to the d-wave pairing state that was shown to fit the thermal conductivity measurements, provided the normal state impurity scattering rate is large compared with the deep gap minima. Consequently, thermal conductivity measurements on Sr_2RuO_4 can be reconciled with a chiral p-wave pairing state with deep gap minima. However, the data impose serious constraints on such models and these constraints are examined in the context of several different chiral p-wave models.

I. INTRODUCTION

Understanding unconventional superconductors, including both their pairing symmetries and mechanisms, has been a great challenge. Among the many unconventional superconductors discovered, Sr₂RuO₄ is thought to realize a spin triplet chiral p-wave superconductor $^{1-5}$. However, despite more than twenty years of study the exact nature of its superconducting order parameter remains a puzzle, which is partially due to conflicting interpretations of different experiments⁶. The proposal of spin triplet chiral p-wave pairing has been supported by many experiments⁵. Spin susceptibility measurements on Sr₂RuO₄, including nuclear magnetic resonance^{7,8} and polarized neutron scattering⁹, do not see any drop of the electronic spin susceptibility below the superconducting transition temperature T_c , consistent with spin triplet pairing. Further support for chiral p-wave pairing comes from the spontaneous time reversal symmetry breaking revealed by muon spin relaxation^{10,11} and polar Kerr effect measurements 12 . In its simplest form, chiral p-wave pairing gives rise to a full gap on the entire Fermi surface (FS) sheets of Sr₂RuO₄, which, however, is incompatible with experiments probing the low energy excitations. These include specific heat^{13–16}, ultrasound¹⁷ and penetration depth measurements¹⁸, all of which imply that low energy excitations exist deep inside the superconducting state. In order to account for these experiments, chiral p-wave pairing gap functions with deep minima (or accidental nodes) have been proposed¹⁹ and supported by microscopic calculations $^{20-23}$.

Since deep gap minima are not protected by any symmetry, unlike symmetry-enforced nodes, their occurrence in Sr_2RuO_4 requires some explanation^{21,24}. In the calculations of Refs. 21 and 23 deep gap minima appear on the α and β FS sheets, which are generated by

small hybridizations of the Ru $4d_{xz}$ and $4d_{yz}$ quasi-onedimensional (1d) bands. These gap minima are vertical as they exist at all values of k_z . If we ignore the hybridization as well as small couplings to the γ -band, the near nesting of the quasi-1d bands and the corresponding peak in the anti-ferromagnetic spin fluctuation spectrum at the nesting wavevectors 25 favor p-wave superconducting order parameters with accidental nodes on each quasi-1d band 21,24,26 . When the small hybridization is included, those accidental nodes are transformed into small gaps with magnitude of order $\Delta_{1d}(t''/t)^2 \sim 0.01\Delta_{1d}^{21,24}$. Here Δ_{1d} is the gap magnitude on the quasi-1d bands in the absence of hybridization, t'' is the next-nearest neighbor inter-orbital hopping that mixes the two quasi-1d bands, 27 and t is the nearest neighbor hopping that gives rise to the quasi-1d bands. Therefore the accidental nodes become deep gap minima or "near-nodes" with hybridization. In other words, an isotropic chiral p-wave is not expected in a lattice calculation. We emphasize that the occurrence of deep gap minima on the α and β bands results from the quasi-1d nature of their band structures rather than a fine tuning of the underlying microscopic $interactions^{21,24}$.

However, while the substantial low energy density of states arising in models of chiral p-wave with near-nodes can explain specific heat data on ${\rm Sr_2RuO_4}^{24}$, such models have been challenged by thermal conductivity measurements²⁸. In Ref. 28, the dependence of the residual thermal conductivity on the normal state impurity scattering rate has been shown to follow the d-wave pairing prediction^{29–31} (with vertical line nodes) within experimental error bars. In particular, the available in-plane residual thermal conductivity data obtained from different samples with different amount of disorder (see Fig.1 of Ref. 28 and Fig.2 of Ref. 32) suggests that the residual thermal conductivity extrapolates to a large nonzero constant as the impurity scattering rate decreases to zero.

This is consistent with the well-known universal thermal transport $^{29-31}$ of a superconducting state with line nodes; while it is completely different from what is expected for the isotropic chiral p-wave case. For isotropic chiral p-wave, the residual thermal conductivity becomes vanishingly small 33,34 in the zero impurity scattering limit, since the number of low energy excitations available for heat transport decreases rapidly below the isotropic superconducting gap and impurity induced sub-gap states are localized 35 .

Despite their consistency with the thermal conductivity ${\rm data^{28}}$, vertical line nodes are, generically, not compatible with a time reversal symmetry breaking superconducting state in ${\rm Sr_2RuO_4}$ due to Blount's theorem³⁶. Therefore, it is useful to consider vertical near-nodes in order to reconcile the time reversal symmetry breaking with the thermal transport measurements.

Although it is well known that near-nodes or accidental nodes in an s-wave superconductor can be easily washed out by impurity scattering³⁷, the effect of disorder on accidental nodes or near-nodes in a non-s-wave superconductor has not received much attention, largely because non-s-wave superconductors typically have symmetry protected nodes that dominate the low-temperature behavior, while accidental nodes or near-nodes are much less common and typically require fine-tuning of microscopic parameters. However, this issue becomes important in a multi-component non-s-wave superconductor like chiral p-wave in Sr_2RuO_4 that does not have any symmetry protected nodes.

A key point is that s-wave and non-s-wave behave very differently in this respect. Unlike in an s-wave superconductor, accidental nodes or deep minima in a non-s-wave superconductor can be robust to impurity scattering and lead to a dependence of the residual thermal conductivity on the normal state impurity scattering rate Γ_N , similar to that of the d-wave pairing case, provided $\Gamma_N \gtrsim \Delta_{\min}$ (we set $\hbar = 1$). Here Δ_{\min} is the minimum zero temperature gap magnitude. The explanation for the difference is essentially the same as the explanation for why s-wave is robust to non-magnetic potential scattering disorder, while non-s-wave is easily destroyed by such disorder. At low temperature, impurities scatter Bogoliubov quasiparticles around the Fermi surface, effectively averaging the gap function (not the gap magnitude) around the Fermi surface, which leads to a robust, more isotropic gap for swave and to a reduced gap at all \mathbf{k} for non-s-wave pairing. In the self-consistent T-matrix formalism, used in this paper, this impurity-averaging effect adds a self-energy off-diagonal in the Nambu particle-hole space, $\Sigma_{o.d.}(\omega)$, to the original anisotropic clean system gap function $\Delta(\mathbf{k},\omega)$: $\Delta_{\text{eff}}(\mathbf{k}) = \Delta(\mathbf{k}) + \Sigma_{\text{o.d.}}(\omega)$. To first order in the impurity concentration, $\Sigma_{\text{o.d.}}(\omega) \propto \langle \mathcal{F}(\omega, \mathbf{k}) \rangle_{\text{FS}}$, where \mathcal{F} is the clean system anomalous Green's function and $\langle \cdots \rangle_{FS}$ denotes an average over the Fermi surfaces. For s-wave, $\Sigma_{\text{o.d.}} \neq 0$ and effectively gaps out the accidental nodes. For non-s-wave, the FS average is zero, so $\Sigma_{o.d.} = 0$ and the disorder averaged gap function (while

reduced overall) has the same anisotropy and deep gap minima as the clean $\Delta(\mathbf{k})$. Furthermore, if $\Gamma_N \gtrsim \Delta_{\min}$, the impurity induced states below Δ_{\min} are delocalized. Consequently, the effect of disorder on near-nodes or accidental nodes in a non-s-wave superconductor is similar to the effect on symmetry protected nodes provided $\Gamma_N \gtrsim \Delta_{\min}$, which only requires a tiny amount of disorder if Δ_{\min} is very small.

In this paper, we support the above arguments with explicit residual thermal conductivity calculations for different chiral p-wave pairing models, proposed for Sr₂RuO₄, that have deep minima and study in some detail the constraints that experiments place on such models. Our calculations use the self-consistent T-matrix approximation (SCTA) and the self-consistent Bogoliubov de Gennes (BdG) equations. An analysis of the residual thermal conductivity within the SCTA in Appendix B shows that the substantial residual thermal conductivity at $\Gamma_N \gtrsim \Delta_{\min}$ also implies delocalized zero-energy Bogoliubov quasiparticle states; while for $\Gamma_N \lesssim \Delta_{\min}$ the zero energy states tend to localize. Since SCTA is only approximate, we also analyze the effects of disorder using self-consistent BdG which includes scattering effects beyond the SCTA and allows local order parameter variations. These calculations confirm which states are localized or delocalized and show that our conclusions remain valid beyond the SCTA.

The effects of impurity scattering on chiral p-wave pairing with deep minima have been studied for $\mathrm{Sr_2RuO_4}$ previously in Refs. 19 and 20. However, Ref. 19 focuses on the impurity induced residual density of states and its thermodynamic signatures rather than transport; Ref. 20 has calculated thermal conductivity in the presence of disorder within the SCTA, but only for a particular impurity concentration. Neither studies the effect of different amount of disorder on the residual thermal conductivity which is the focus of this paper. Furthermore, the impurity concentration considered in Ref. 20 is too small for a direct comparison to experiments^{28,32} (for more detailed discussions, see Sec. III A).

Although, deep gap minima in chiral p-wave can lead to a residual thermal conductivity similar to d-wave, the fact that the experimental data is well fit by assuming d-wave on all three bands does place considerable constraints on models of chiral p-wave with near-nodes. These constraints are explored here by considering several different chiral p-wave models, including the possibility of horizontal line nodes which have been invoked to explain some experiments on $\mathrm{Sr}_2\mathrm{RuO}_4^{38-44}$.

The paper is organized as follows. In Sec. II we describe the residual thermal conductivity calculation for various pairing models^{21,23,26,41} and compare the results with experiments^{28,32} in Sec. III. In Sec. IV we present a self-consistent BdG analysis which confirms the SCTA and shows that the impurity induced states below Δ_{\min} are delocalized for $\Gamma_N \gtrsim \Delta_{\min}$. Sec. V contains conclusions and further discussions. Appendix A and D provide some technical computational details and further discussions

sions of the various models used in our calculations. Appendix B contains a discussion of localization effects on the residual thermal conductivity within the SCTA. Although the main body of the paper is focused on thermal conductivity, in Appendix C, we also contrast the effect of disorder on the low energy density of states of a non-s-wave superconductor with near-nodes to that of an s-wave superconductor, employing self-consistent BdG calculations.

II. RESIDUAL THERMAL CONDUCTIVITY IN THE SCTA

We first outline the general procedure of the residual thermal conductivity calculation within the SCTA for a general BdG Hamiltonian, \hat{H}_{BdG} , which may consist of two or three orbitals/bands.

Consider an N-band BdG Hamiltonian, $\hat{H}_{BdG}(\mathbf{k})$, which is a $2N \times 2N$ matrix. We denote all matrix quantities with a hat. The clean system Green's function, $\hat{G}_0(i\omega_n, \mathbf{k})$, is defined from its inverse:

$$\hat{G}_0^{-1}(i\omega_n, \mathbf{k}) \equiv i\omega_n - \hat{H}_{BdG}(\mathbf{k}), \tag{1}$$

where $\omega_n = (2n+1)\pi T$ is the fermionic Matsubara frequency and T the temperature which will be set to zero at the end. The effect of impurity scattering on the Bogoliubov quasiparticles is included via an impurity self energy, $\hat{\Sigma}(i\omega_n, \mathbf{k})$. The momentum \mathbf{k} is still a good quantum number because the translational symmetry is restored after the impurity potential configuration average. We take the impurity scattering potential to be isotropic and completely **k** independent, so, in **k** space, $V_{\text{imp}} = V_0 \mathbb{1}_{N \times N}$, where V_0 is a constant and $\mathbb{1}_{N \times N}$ is the identity matrix in the orbital sub-space. As argued in Refs. 19, 45, and 46, the impurity scattering in Sr₂RuO₄ is in the unitary scattering limit: $V_0 \to \infty$, which will be taken in our calculation. Since V_{imp} does not depend on $\mathbf{k}, \, \hat{\Sigma}(i\omega_n, \mathbf{k}) \equiv \hat{\Sigma}(i\omega_n)$ is independent of \mathbf{k} as well, and within the SCTA, is given by 37,47

$$\hat{\Sigma}(i\omega_n) = \frac{n_i \, \hat{V}_{\text{imp}} \, \tau_3}{1 - \overline{\hat{G}}(i\omega_n) \hat{V}_{\text{imp}} \, \tau_3},\tag{2}$$

where n_i is the impurity concentration and τ_3 is the z-component Pauli matrix of the particle-hole Nambu subspace. For a general superconductor, all $2N \times 2N$ matrix elements of $\hat{\Sigma}$ can be nonzero. However, for a non-swave superconductor, the anomalous part of $\hat{\Sigma}$ is always identically zero^{37,47}, and $\hat{\Sigma}$ has at most $2N^2$ nonzero elements. For $V_0 \to \infty$, the impurity scattering strength is solely characterized by n_i , which is directly proportional to the normal state impurity scattering rate, Γ_N . In the denominator of Eq. (2), $\hat{G}(i\omega_n)$ is the k-space averaged Green's function

$$\overline{\hat{G}}(i\omega_n) = \frac{1}{N_{\mathbf{k}}} \sum_{\mathbf{k}} \hat{G}(i\omega_n, \mathbf{k}), \tag{3}$$

where $\frac{1}{N_{\mathbf{k}}} \sum_{\mathbf{k}}$ means averaging over the first Brillouin zone and $\hat{G}(i\omega_n, \mathbf{k})$ is the full disorder averaged Green's function, defined by

$$\hat{G}^{-1}(i\omega_n, \mathbf{k}) = \hat{G}_0^{-1}(i\omega_n, \mathbf{k}) - \hat{\Sigma}(i\omega_n). \tag{4}$$

For a given BdG Hamiltonian and n_i , Eqs. (1)-(4) form a set of closed self-consistent equations for the impurity self energy matrix $\hat{\Sigma}(i\omega_n)$ and can be solved numerically by iteration.

However, the non-magnetic impurity scattering is also pair breaking for non-s wave superconductors, and degrades the superconducting order parameter $\hat{\Delta}(\mathbf{k})$ that enters into the BdG Hamiltonian of the above equa-This is taken into account by supplementing Eqs. (1)-(4) with the superconducting gap equation for $\hat{\Delta}(\mathbf{k})$. We start with the gap function in the orbital basis, $\hat{\Delta}(\mathbf{k})$, which is a diagonal matrix in all the models that we study: $\hat{\Delta}(\mathbf{k})_{\alpha,\beta} = \Delta_{\alpha}(\mathbf{k})\delta_{\alpha,\beta}$ with orbital labels $\alpha = 1, ..., N$. Then we perform a unitary transformation on $\Delta(\mathbf{k})$ to obtain the gap functions in the band basis, $\hat{\Delta}^b(\mathbf{k}) = \hat{U}_{\mathbf{k}}^{\dagger} \hat{\Delta}(\mathbf{k}) \hat{U}_{-\mathbf{k}}^*$, where $\hat{U}_{\mathbf{k}}$ is the unitary matrix that diagonalizes the normal state Hamiltonian at the wavevector **k**. In general, $\hat{\Delta}^b(\mathbf{k})$ is not diagonal in the band basis, meaning some inter-band pairing has been included. However, these inter-band pairing terms are small over most of the FS and, also, the lowest lying Bogoliubov quasiparticle energies do not depend on them to leading order in the overall gap magnitude.⁴⁸ As a consequence, the inter-band pairing terms do not have any noticeable effect on the residual thermal conductivity. Therefore, we will neglect them in the SCTA calculation so that there is only one pairing gap equation for each diagonal component of $\hat{\Delta}^b(\mathbf{k})$. (However, we note that the BdG analysis in Sec. IV does include interband pairing.) If we write these diagonal components as $\hat{\Delta}_{\alpha,\alpha}^b(\mathbf{k}) = \Delta_{\alpha} f_{\alpha}(\mathbf{k})$, where Δ_{α} is the overall pairing magnitude of the α -th band and $f_{\alpha}(\mathbf{k})$ is the corresponding dimensionless gap function, then the gap equations to be solved are given by

$$\Delta_{\alpha}^{b} = V_{\alpha} \ \pi T \sum_{n} \frac{1}{N_{\mathbf{k}}} \sum_{\mathbf{k}} f_{\alpha}^{*}(\mathbf{k}) \ \mathcal{F}_{\alpha}(i\omega_{n}, \mathbf{k}), \qquad (5)$$

where $\mathcal{F}_{\alpha}(i\omega_n, \mathbf{k}) \equiv \hat{G}^b_{\alpha,\alpha+N}(i\omega_n, \mathbf{k})$ is the α -th band anomalous Green's function. The superscript b in $\hat{G}^b_{\alpha,\alpha+N}$ means \hat{G}^b is the band basis Green's function (disorder averaged), obtained from the orbital one by $\hat{G}^b(i\omega_n, \mathbf{k}) = \tilde{U}^{\dagger}_{\mathbf{k}} \hat{G}(i\omega_n, \mathbf{k}) \tilde{U}_{\mathbf{k}}$ with $\tilde{U}_{\mathbf{k}} \equiv \mathrm{diag}\{\hat{U}_{\mathbf{k}}, \hat{U}^*_{-\mathbf{k}}\}$. $V_{\alpha} < 0$ is the attractive pairing interaction strength for the α -th band. In writing down the above gap equation we have assumed that the effective pairing interaction for the α -th band takes the factorizable form, $V^{\alpha}_{\mathrm{BCS}}(\mathbf{q}, \mathbf{k}) = V_{\alpha}f_{\alpha}(\mathbf{q})f^*_{\alpha}(\mathbf{k})$, such that it reproduces the desired pairing channel for the α -th band. The magnitude of V_{α} is determined by the clean system pairing gap magnitude. Furthermore, we have assumed that the pairing interaction is not affected by the impurity scattering.

Since the pairing magnitude, Δ_{α}^{b} , is non-degenerate for different bands, in general, we need to solve all N pairing gap equations simultaneously. Also the critical impurity concentration, $n_{i,c}$, is defined as the one at which all Δ_{α}^{b} vanish. Solving the coupled Eqs. (1)-(5) numerically by iteration (for T=0) we obtain both the disorder averaged Green's functions and the disorder averaged pairing gap magnitude.

With the above information we can compute the residual thermal conductivity $\kappa_0(n_i)$, defined by $\frac{\kappa_0(n_i)}{T} \equiv \lim_{T\to 0,\Omega\to 0} \frac{\kappa(\Omega,T)}{T}$, where $\kappa(\Omega,T)$ is the frequency Ω and

temperature T dependent thermal conductivity. Note that κ_0 depends on n_i . Following Ref. 29, we start with the thermal current operator matrix, $\hat{\mathbf{j}}^Q(\Omega, \mathbf{q} \approx 0) = \sum_{\mathbf{k},\omega} (\omega + \frac{\Omega}{2}) \Psi^{\dagger}(\omega + \Omega, \mathbf{k}) \nabla_{\mathbf{k}} \hat{H}_{\mathrm{BdG}}^{\mathrm{diag}} \Psi(\omega, \mathbf{k})$, which depends on frequency, Ω , and momentum, \mathbf{q} , but here the long wavelength limit is taken: $\mathbf{q} \to 0$. The superscript "diag" in $\hat{H}_{\mathrm{BdG}}^{\mathrm{diag}}$ means that the superconducting order parameter contribution²⁹ to the thermal current velocity operator has been dropped, which is a very good approximation for $\mathrm{Sr}_2\mathrm{RuO}_4$ since its superconducting gap is much smaller than the normal state band parameters. Then κ_0/T can be computed from a thermal Kubo formula²⁹. The final result is

$$\frac{\kappa_0(n_i)/T}{\pi^2 k_B^2/3} = \frac{\pi}{2} \sum_{\mathbf{k}} \operatorname{Tr} \left\{ \partial_{k_x} \hat{H}_{\mathrm{BdG}}^{\mathrm{diag}}(\mathbf{k}) \, \hat{\mathcal{A}}(0, \mathbf{k}) \, \partial_{k_x} \hat{H}_{\mathrm{BdG}}^{\mathrm{diag}}(\mathbf{k}) \, \hat{\mathcal{A}}(0, \mathbf{k}) \right\},\tag{6}$$

where $\hat{\mathcal{A}}(\omega, \mathbf{k}) \equiv \{\hat{G}_{\text{ret}}(\omega, \mathbf{k}) - \hat{G}_{\text{adv}}(\omega, \mathbf{k})\}/(-i2\pi)$ with the retarded/advanced Green's function given by $\hat{G}_{\text{ret/adv}}(\omega, \mathbf{k}) = \hat{G}(i\omega_n \to \omega \pm i\delta, \mathbf{k})$. We normalize $\kappa_0(n_i)/T$ by its value at the critical impurity concentration, $n_{i,c}$ (the corresponding normal impurity scattering rate is denoted as Γ_c). Since $n_i \propto \Gamma_N$, then $\Gamma_N/\Gamma_c = n_i/n_{i,c}$ and also $\kappa_0(n_i)/\kappa_0(n_{i,c}) = \kappa_0(\Gamma_N)/\kappa_0(\Gamma_c)$.

III. SCTA RESULTS FOR DIFFERENT PAIRING MODELS WITH DEEP MINIMA

A. 2-band model

We consider several different chiral p-wave pairing models with deep gap minima that are relevant to Sr_2RuO_4 , providing details on each model as well as the corresponding numerical results for the residual thermal conductivity. The first one is a simplified model, the 2d2-band chiral p-wave pairing model proposed in Ref. 21. In this model only the two quasi-1d d_{xz} and d_{yz} orbitals are considered. The BdG Hamiltonian is

$$\hat{H}_{BdG} = \begin{pmatrix} \epsilon_a(\mathbf{k}) & g(\mathbf{k}) & \Delta_a(\mathbf{k}) & 0\\ g(\mathbf{k}) & \epsilon_b(\mathbf{k}) & 0 & \Delta_b(\mathbf{k})\\ \Delta_a^*(\mathbf{k}) & 0 & -\epsilon_a(\mathbf{k}) & -g(\mathbf{k})\\ 0 & \Delta_b^*(\mathbf{k}) & -g(\mathbf{k}) & -\epsilon_b(\mathbf{k}) \end{pmatrix}, \quad (7)$$

where a, b stand for d_{xz} and d_{yz} orbitals, respectively. $\epsilon_a(\mathbf{k}) = -2t \cos k_x - 2t^{\perp} \cos k_y - \mu$, $\epsilon_b(\mathbf{k}) = -2t \cos k_y - 2t^{\perp} \cos k_x - \mu$, $g(\mathbf{k}) = -4t'' \sin k_x \sin k_y$, $\Delta_a(\mathbf{k}) = \Delta \sin k_x \cos k_y$ and $\Delta_b(\mathbf{k}) = i\Delta \sin k_y \cos k_x$. The band parameters are chosen to be $(t, t^{\perp}, t'', \mu) = (1, 0.1, 0.1, 1.0)^{21,51}$. Δ is the overall superconducting gap magnitude, whose clean system value is left unspecified here since the normalized thermal conductivity $\kappa_0(\Gamma_N)/\kappa_0(\Gamma_c)$ to be calculated does not depend on

it. Because of the four-fold rotational crystal symmetry (preserved by our impurity scattering potential), there are only four nonzero independent impurity self energy matrix elements: $\hat{\Sigma}_{11} = \hat{\Sigma}_{22}, \ \hat{\Sigma}_{12} = \hat{\Sigma}_{21}, \ \hat{\Sigma}_{33} = \hat{\Sigma}_{44},$ and $\hat{\Sigma}_{34} = \hat{\Sigma}_{43}$. All other matrix elements are zero. Solving the coupled equations for these nonzero matrix elements as outlined previously and calculating the thermal conductivity, we obtain the numerical result in Fig. 1, the red \Diamond points. Comparing it to the singleband d-wave and isotropic chiral p-wave pairing results we see that, interestingly, the results of $\kappa_0(\Gamma_N)/\kappa_0(\Gamma_c)$ for $\Gamma_N/\Gamma_c \gtrsim R \equiv |\Delta(\mathbf{k})|_{\rm min}/|\Delta(\mathbf{k})|_{\rm max} \approx 7\%$ (see Appendix A Fig. 4) are almost identical to the d-wave pairing result and can equally explain the experimental data points except the one at $\Gamma_N/\Gamma_c \approx 5\%^{32}$, which is below the gap anisotropy ratio R.

If a smaller hybridization parameter $t''=0.05\,t$, defined in $g(\mathbf{k})$ of Eq. (7), is taken as in Ref. 50, then the gap minima in Appendix A Fig. 4 become even deeper with a correspondingly smaller gap anisotropy ratio on the β band, $R\approx 3\%$. In this case all the experimental data points in Fig. 1 can be accounted for by the two-band model, as shown in the inset of Fig. 1.

The fact that the agreement between the simple d-wave model used in Ref. 28 and the 2-band chiral p-wave model for $\mathrm{Sr_2RuO_4}$ of Ref. 21 with $\Gamma_N \gtrsim \Delta_{\min}$ is surprisingly good with no adjustment of parameters merits some explanation. It can be understood from the asymptotic expression of the residual thermal conductivity

$$\lim_{\Gamma_N \to 0} \frac{\kappa_0(\Gamma_N)}{\kappa_0(\Gamma_c)} = \frac{2}{L_{\rm FS}} \sum_i \frac{\Gamma_c}{v_\Delta^i},\tag{8}$$

where we have used $\lim_{\Gamma_N\to 0} \kappa_0(\Gamma_N)/(\pi^2 k_B^2 T/3) = (1/4\pi^2) \sum_i v_F/v_\Delta^i$ and $\kappa_0(\Gamma_c)/(\pi^2 k_B^2 T/3) = (L_{\rm FS} v_F/8\pi^2) 1/\Gamma_c$ for a 2d single-band superconductor with a circular FS and isotropic Fermi velocity

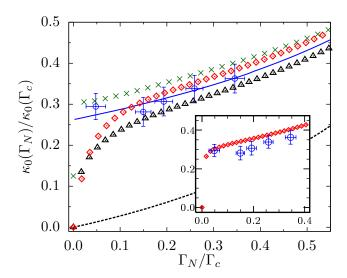


FIG. 1. Comparison of the residual thermal conductivity $\kappa_0(\Gamma_N)/\kappa_0(\Gamma_c)$ calculated for different theoretical models with the experimental data 28,32 . Blue \bigcirc with error bars are the experimental data reproduced from Ref. 28 and 32; black dashed line is for the single-band isotropic p_x+ip_y pairing obtained for an isotropic $FS^{33,34}$; blue solid line is for the single-band $d_{x^2-y^2}$ pairing with an isotropic $FS^{30,49}$; red \diamondsuit are results for the 2-band chiral p-wave pairing model with near-nodes from Ref. 21; dark green \times are results for the 3-band model with deep minima on both the β and γ bands (see Sec. III D). The inset compares the data of Refs. 28 and 32 with the 2-band chiral p-wave model with a smaller orbital hybridization parameter $t''=0.05\,t$ (see text) from Ref. 50.

 $v_F^{29,31}$. Here $v_{\Delta}^i \equiv |\partial_s \Delta(s)|_{s=s_i}$ is the gap function slope along the FS contours, s_i is the *i*-th node or near-node position on the FS, and $L_{\rm FS}$ is the 2d-FS contour length. For near-nodes, Eq. (8) is applicable only for $\Gamma_N \gtrsim \Delta_{\min}$. Using $\Delta \cos(2\phi_{\mathbf{k}})$ on a circular FS and $\Gamma_c/\Delta = \sqrt{e}/4$ for the single-band $d_{x^2-y^2}$ pairing³⁰ gives a value = $(2/\pi)\Gamma_c/\Delta \approx 0.26$ for the right hand side of Eq. $(8)^{30}$, in agreement with the blue line in Fig. 1. Although Eq. (8) is derived for a single-band superconductor, it can be applied to a 2-band superconductor as well, provided that (1) the v_F near the deep minima is roughly the same as the averaged one over the entire FS and the averaged v_F of different bands is also roughly the same, which are the case for the α and β bands of $Sr_2RuO_4^1$, and (2) the total FS contour length from all bands is used for $L_{\rm FS}$. In the 2-band chiral p-wave model²¹, only the β band has very deep minima (see Appendix A Fig. 4) and contributes to the sum of the right hand side of Eq. (8); while both bands contribute to $L_{\rm FS}$, which would reduce the ratio, $\lim_{\Gamma_N\to 0} \kappa_0(\Gamma_N)/\kappa_0(\Gamma_c)$, by about one half compared with that of the single-band $d_{x^2-y^2}$ pairing. However, this reduction is compensated by the fact that the number of near-nodes on the β band is 8, double the

number of nodes in the single-band d-wave case. These cancelling factors of 2, and the fact that Γ_c/v_{Δ}^i , after divided by k_F to make it dimensionless, is comparable for the two models, account for the agreement. A direct numerical evaluation of the right hand side of Eq. (8) for the 2-band model gives a value ≈ 0.28 , consistent with the red \diamondsuit data in Fig. 1.

We note that, in Ref. 28, the experimental data was also compared to an SCTA result from Ref. 20, which is obtained for a pairing model with also extremely deep gap minima on the β band. However, the residual thermal conductivity computed there is almost zero, in sharp contrast to our results in Fig. 1 at $\Gamma_N/\Gamma_c \gtrsim \Delta_{\min}/\Delta_{\max}$. The difference comes from the extremely small impurity concentration used in Ref. 20, $n_i = 10^{-6}$ per unit square of the lattice, for which a rough estimate of Γ_N for the γ band, which has the largest gap in Ref. 20, gives $\Gamma_N = n_i/(\pi N_F) \approx 0.74 \,\mathrm{mK}^{37}$. We have used the density of states of the γ band, $N_F \approx m_\gamma^* a^2/(2\pi\hbar^2) \approx 5 \,\mathrm{eV}^{-1}$ per unit lattice square, with $m_{\gamma}^* \approx 16m_e$ and $a \approx 3.87 \text{Å}$ the γ -band effective mass and the in-plane lattice constant of Sr_2RuO_4 , respectively¹. This impurity scattering rate corresponds to $\Gamma_N/\Gamma_c \sim \Gamma_N/T_c \approx 5 \times 10^{-4}$, if we use $T_c \approx 1.5 \text{K}$. This ratio is too small compared with the $\Gamma_N/\Gamma_c \approx 0.26$, estimated for the experimental sample in Ref. 28, which shows that the calculation of Ref. 20 was performed in an extremely clean limit, and the results obtained can not be directly compared to the experiment of Ref. 28 at very low temperature (roughly speaking, not applicable when $T/T_c \lesssim \Gamma_N/\Gamma_c$).

B. 2d 3-band model

The second chiral p-wave pairing model we consider is the 2d 3-band pairing model from Ref. 26 that was used to model the results of a weak-coupling RG calculation²³. The gap structure on the α and β bands is similar to the 2-band model of Sec. III A, with 8 near-nodes on the β band. This model fits critical specific heat jump data²³ and has been used to explain the absence of observable edge currents²⁶.

We choose the normal state part of H_{BdG} to be identical to that from Refs. 23 and 26. Following Ref. 26 we choose the superconducting order parameter matrix in the three orbital basis of d_{xz}, d_{yz} and d_{xy} to be $\hat{\Delta}_{\alpha,\beta} = \Delta_{\alpha}\delta_{\alpha,\beta}$, where Δ_{α} for each orbital is a linear combination of different harmonics consistent with chiral p-wave pairing on a square lattice:

$$\begin{pmatrix} \Delta_{xz} \\ \Delta_{yz} \\ \Delta_{xy} \end{pmatrix} = \begin{pmatrix} a_1 & a_2 & a_3 \\ 0 & 0 & 0 \\ b_1 & b_2 & b_3 \end{pmatrix} \begin{pmatrix} g_1^x \\ g_2^x \\ g_3^x \end{pmatrix} + i \begin{pmatrix} 0 & 0 & 0 \\ a_1 & a_2 & a_3 \\ b_1 & b_2 & b_3 \end{pmatrix} \begin{pmatrix} g_1^y \\ g_2^y \\ g_3^y \end{pmatrix}$$
(9)

where

$$(g_1^x, g_2^x, g_3^x) = (\sin k_x, \sin k_x \cos k_y, \sin 3k_x)$$
 (10a)

$$(g_1^y, g_2^y, g_3^y) = (\sin k_y, \sin k_y \cos k_x, \sin 3k_y).$$
 (10b)

Based on Ref. 26, we choose the six coefficients $(a_1, a_2, a_3, b_1, b_2, b_3) = (0, 0.067, 0.33, 0.18, 0.15, -0.3)$ such that the gap functions on each band, obtained from Δ_{xz}, Δ_{yz} and Δ_{xy} by unitary transformation, fit the weak coupling RG-calculation results well²³. This coefficient combination produces a ratio of the gap magnitude on α, β bands to that on γ band about 1/2, which predicts a critical specific heat jump comparable to the experimental value^{14,23}. However, the pairing gap function obtained gives a result of $\kappa_0(\Gamma_N)/\kappa_0(\Gamma_c)$ quite different from that of the d-wave case (see Appendix A Fig. 7) for two reasons:

1. The $\kappa_0(\Gamma_N)/T$ calculated, given in Fig. 7 of Appendix A, has a multi-gap structure. There is a peak at $\Gamma_N/\Gamma_c \approx 0.25$, which, however, is absent in the single band d-wave result and also not observed in $\mathrm{Sr_2RuO_4}$ measurements²⁸. That peak is a result of the α, β bands becoming normal, while the γ band remains superconducting at $\Gamma_N/\Gamma_c \gtrsim 0.25$ (see Appendix A for further discussions).

A more realistic model would include inter-band Cooper pair scattering that ensures a single T_c for the three bands and, if sufficiently strong, may eliminate the peak at $\Gamma_N/\Gamma_c \approx 0.25$. Here we avoid the multi-gap structure by simply adjusting the gap magnitude on each band so that the superconductivity on all three bands are destroyed at the same Γ_N . In other words, we impose a constraint on the gap magnitude ratio among different bands. However, this constraint would likely be modified in the presence of interband interactions that are neglected in our model.

2. Even if the gap magnitude ratio is adjusted such that the multi-gap structure disappears, the obtained $\lim_{\Gamma_N\to 0} \kappa_0(\Gamma_N)/\kappa_0(\Gamma_c)$ value, when the deep minima are treated as accidental nodes, is still smaller than that of d-wave (see Appendix A Fig. 7), which is about⁴⁹ 0.26. This is not surprising since the α and β bands alone would give approximately the d-wave value and the γ band gap, while anisotropic, does not have near-nodes. From Eq. (8) we see that we need to either decrease the gap function slope near deep minima or increase the number of deep minima. This is a serious constraint that the experimental data places on chiral p-wave models with deep gap minima only on the α , β bands and not on the γ band.

In Appendix A we show that the 3-band model with a reduced v_{Δ} at the 8 near-nodes of the β band agrees with the experimental data. However, since the v_{Δ} is noticeably smaller than expected for $\mathrm{Sr_2RuO_4}$, it is useful to consider other ways one might reconcile 3-band chiral p-wave models with the residual thermal conductivity data. Models with horizontal nodes and with deeper minima on the γ band are considered below.

C. 3d 3-band model with horizontal line nodes

Horizontal line nodes in a 3d pairing model is one possibility for reconciling chiral p-wave with the residual thermal conductivity data. Because of the highly quasi-2d nature of $\mathrm{Sr_2RuO_4}$, which implies weak inter-layer coupling, pairing with a strong k_z dependence and, therefore, horizontal line nodes may seem unlikely, particularly on the γ band which has the weakest interlayer coupling 1,52 . However, chiral p-wave pairing models with either a $\cos k_z/2$ or $a+b\cos k_z$ dependence on k_z (usually just on the α and β bands) have been proposed to explain some experiments $^{38-44}$. Here a and b are two coefficients. Note that higher order harmonics in k_z in the gap function are more unlikely given the weak k_z dependence of all three bands.

We can estimate the horizontal line node contribution to the residual thermal conductivity ratio using an analysis similar to that used to obtain Eq. (8) together with values for the average Fermi velocities and lengths of Fermi surface in the ab-plane¹. Assuming horizontal line nodes on both the α and β bands at one or more values of k_z we obtain

$$\lim_{\Gamma_N \to 0} \frac{\kappa_0(\Gamma_N)}{\kappa_0(\Gamma_c)} \approx 0.23 \sum_i \frac{\Gamma_c c}{v_{\Delta,i}^c}.$$
 (11)

where i is summed over the values of k_z corresponding to horizontal nodes, $v_{\Delta,i}^c$ is the gap function velocity averaged over the horizontal line nodes of both the α and β bands, and we have restored the lattice spacing constant c to make the expression explicitly dimensionless. The superscript "c" in $v_{\Delta,i}^c$ indicates that the gap velocity is along the c-axis direction. The case of accidental horizontal nodes (i. e., not protected by symmetry) can be modelled by a gap function $\Delta(k_z) \approx \Delta(a+b\cos k_z)/(|a|+|b|)$, where Δ should be understood as the gap magnitude averaged over the in-plane FS contours of both the α and β bands and |a| < |b|. In this case, from Eq. (11) and using $\Gamma_c/\Delta = \sqrt{e}/4$ as a rough estimate³⁰, one finds

$$\lim_{\Gamma_N \to 0} \frac{\kappa_0(\Gamma_N)}{\kappa_0(\Gamma_c)} \approx 0.19 \frac{|b|/|a|+1}{\sqrt{(b/a)^2-1}}.$$
 (12)

It follows that one could fit the experimental residual thermal conductivity with horizontal line nodes alone (without vertical nodes) if $b/a \sim 3.3$, and we have confirmed this with a numerical calculation of $\kappa_0(\Gamma_N)/\kappa_0(\Gamma_c)$.

From the above analysis, it is clear that models with both deep vertical minima and horizontal nodes on the α and β bands^{40,41}, may be compatible with the experimental data depending on the details of these models. It follows from Eq. (12) and our previous numerical results (Appendix A Fig. 7) that adding $a+b\cos k_z$ with b>a to the α and β band pairing gap functions in Eq. (9) and using the same coefficients in Eq. (9) as in Ref. 23 and 26 leads to a $\lim_{\Gamma_N \to 0} \kappa_0(\Gamma_N)/\kappa_0(\Gamma_c)$ value larger than that of the single-band d-wave. The minimum of

 $\lim_{\Gamma_N\to 0} \kappa_0(\Gamma_N)/\kappa_0(\Gamma_c)$ is achieved when a=0, which can be modelled by making the following replacement in Eq. (9)

$$\{g_1^x, g_2^x, g_1^y, g_2^y\} \to \{g_1^x, g_2^x, g_1^y, g_2^y\} \times \cos k_z.$$
 (13)

However, even in this case, we will need to reduce v_{Δ} at the vertical deep minima slightly to fit the experimental data. Fig. 1 (dark-green \times) shows the residual thermal conductivity for this model with both horizontal nodes and vertical near-nodes with parameters $(a_1,a_2,a_3,b_1,b_2,b_3)=(-0.1,0.75,2.0,0.18,0.15,-0.3)$. Details of the gap function are given in Appendix A and, as before, the relative gap magnitudes of different bands have been tuned to vanish at the same impurity concentration. Note, to explain the data with this model puts constraints on both the horizontal and vertical nodes or near-nodes. Also, note that using $\cos k_z/2$ in Eq. (13) is as good as $\cos k_z$, as can be seen from the previous estimates.

D. 3-band model with deep minima on the γ band

While weak coupling RG calculations for Sr₂RuO₄²³ predict substantial anisotropy on the γ band, the ratio of minimum to maximum gap on the γ band is predicted to be only 25%. However, functional RG (fRG) studies²² found this ratio to be about 10%. The deeper minima along the k_x and k_y axes may result from the fact that fRG mixes in states away from the FS and closer to the Brillouin zone boundary where the chiral p-wave gap must vanish by symmetry. However, this calculation also found much weaker superconductivity on the α/β bands, an effect that may be modified if spin orbital coupling were to be included. In any case, the 3-band functional RG results would give a poor fit to the experimental thermal conductivity data because the superconductivity on the α/β bands is about an order of magnitude smaller than on the γ band. Here, we combine the fRG results for the γ band with the simple model used in Sec. III A for the α/β bands.

The BdG Hamiltonian of the combined 3-band model is

$$\hat{H}_{BdG} = \begin{pmatrix} \epsilon_a & g & 0 & \Delta_a & 0 & 0\\ g & \epsilon_b & 0 & 0 & \Delta_b & 0\\ 0 & 0 & \epsilon_c & 0 & 0 & \Delta_c\\ \Delta_a^* & 0 & 0 & -\epsilon_a & -g & 0\\ 0 & \Delta_b^* & 0 & -g & -\epsilon_b & 0\\ 0 & 0 & \Delta_c^* & 0 & 0 & -\epsilon_c \end{pmatrix}, \tag{14}$$

where for brevity we have suppressed the **k** dependence of all matrix elements. The definitions of $\epsilon_a(\mathbf{k}), \epsilon_b(\mathbf{k}), g(\mathbf{k}), \Delta_a(\mathbf{k})$ and $\Delta_b(\mathbf{k})$ are identical to those given for Eq. (7), except that the smaller orbital hybridization t'' = 0.05 t has been adopted here. $\epsilon_c(\mathbf{k}) = -2t'(\cos k_x + \cos k_y) - 4t''' \cos k_x \cos k_y - \mu_c$, with $(t', t''', \mu_c) = (0.8, 0.35, 1.3)$, is the γ band normal state

energy dispersion, taken from Ref. 22. The γ band gap of Ref. 22 can be approximated by $\Delta_c(\mathbf{k}) = b_1(g_1^x + ig_1^y) + b_2(g_2^x + ig_2^y) + b_3(g_3^x + ig_3^y)$, where $\{g_1^x, g_2^x, g_3^x, g_1^y, g_2^y, g_3^y\}$ are defined in Eq. (10) and we choose the three coefficients to be $(b_1, b_2, b_3) = (-0.9, 1, 0.25)$. This functional form of $\Delta_c(\mathbf{k})$ gives an angular dependence of the γ band gap function similar to the fRG results. In particular, the gap anisotropy ratio, $R = \Delta_{\min}/\Delta_{\max} \approx 10\%$, and the gap function slope near the deep minima on the γ band FS, which are the two important things for the residual thermal conductivity at small impurity scattering rate, are almost the same as in Ref. 22.⁵³

The numerical results of $\kappa_0(\Gamma_N)/\kappa_0(\Gamma_c)$ are shown in Fig. 1 by the black \triangle . Although the experimental data at $\Gamma_N/\Gamma_c \geq 15\%$ can be accounted for by the combined 3-band within experimental error bars, the gap anisotropy ratio R would need to be decreased such that $R \lesssim 5\%$ to be consistent with the experimental data point at $\Gamma_N/\Gamma_c \approx 5\%$ (assuming v_Δ and v_F near the minima remain the same). Therefore, the experimental data imposes quite severe constraints on the 3-band model in the absence of horizontal nodes.

IV. SELF-CONSISTENT BDG ANALYSIS

A. Model and parameters

To study the nature of the low-energy states beyond the SCTA, including order parameter inhomogeneity, we self-consistently solve the real-space BdG equations in the presence of dilute unitary impurities. We focus on the 2-band chiral p-wave pairing model with deep minima from Ref. 21, described in Sec. III. The BdG Hamiltonian for the case where ${\bf k}$ is a good quantum number is given by Eq. (7). In this section, we work in real space, where the BdG Hamiltonian on a square lattice is

$$H = -\sum_{ij,\alpha\beta,\sigma} \left[t_{i,j}^{\alpha\beta} c_{i\alpha\sigma}^{\dagger} c_{j\beta\sigma} + \text{h.c.} \right] - \sum_{i,\alpha,\sigma} \mu_i c_{i\alpha\sigma}^{\dagger} c_{i\alpha\sigma}$$
$$+ \sum_{ij,\alpha,\sigma} \left[\Delta_{ij,\sigma\overline{\sigma}}^{\alpha} c_{i\alpha\sigma}^{\dagger} c_{j\alpha\overline{\sigma}}^{\dagger} + \text{h.c.} \right]$$
(15)

where $c_{i\alpha\sigma}$ is the electron annihilation operator for site i. As before, the orbital labels are $\alpha=a$ or b (for d_{xz} or d_{yz} orbitals). The model of Ref. 21 includes only nearest-neighbour and next-nearest-neighbour hopping and next-nearest neighbour pairing. The nonzero hopping matrix elements are $t_{i,i+\hat{x}}^{aa}=t_{i,i+\hat{y}}^{bb}=t$, $t_{i,i+\hat{y}}^{aa}=t_{i,i+\hat{y}}^{bb}=t$, and $t_{i,i+\hat{x}+\hat{x}+\hat{y}}^{ab}=t_{i,i+\hat{x}+\hat{y}}^{ab}=t''$, where $(t,t_{\perp},t'')=(1.0,0.1,0.1)$. In the absence of disorder, the chemical potential $\mu_i=1$. In this model, the chiral p-wave pairing order parameter is $\Delta^{aa}_{i,i+\hat{x}+\hat{y};\sigma\bar{\sigma}}=-i\Delta_a$ (with $\Delta^{aa}_{i,i-\hat{x}+\hat{y};\sigma\bar{\sigma}}=+i\Delta_a$) and $\Delta^{bb}_{i,i+\hat{x}+\hat{y};\sigma\bar{\sigma}}=+\Delta_b$ (with $\Delta^{bb}_{i,i+\hat{x}-\hat{y};\sigma\bar{\sigma}}=-\Delta_b$) with all other $\Delta^{\alpha}_{ij,\sigma\bar{\sigma}}=0$ and no inter-orbital pairing. Here $\bar{\sigma}=-\sigma$ and we choose the spin quantization axis such that the spin part of the

superconducting order parameter is in the triplet state $\uparrow\downarrow + \downarrow\uparrow$. Δ_a and Δ_b are functions of i and $\delta = \pm \hat{x} \pm \hat{y}$ in the presence of disorder. In the uniform case this choice of pairing results in the chiral p-wave gap structure

$$\Delta(\mathbf{k}) \approx 4 \left[\Delta_a \sin(k_x) \cos(k_y) + i \Delta_b \sin(k_y) \cos(k_x) \right], (16)$$

whose real and imaginary parts correspond to $\Delta_a(\mathbf{k})$ and $\Delta_b(\mathbf{k})$ of Eq. (7).

The BdG equations are solved together with the selfconsistent gap equation

$$\Delta_{\alpha}(i,\boldsymbol{\delta}) = \frac{V}{2} \sum_{n=1}^{2N_x N_y} \left\{ u_{n\alpha}(i) v_{n\alpha}^*(i+\boldsymbol{\delta}) - u_{n\alpha}(i+\boldsymbol{\delta}) v_{n\alpha}^*(i) \right\} [1-2f_n]$$
(17)

where $\alpha = \{a,b\}$, $f_n \equiv [1+e^{E_n/T}]^{-1}$. V is the attractive interaction strength and we use V=2.5t. $N_x \times N_y$ is the square lattice size. $(u_{na}(i),u_{nb}(i);v_{na}(i),v_{nb}(i))$ is the n-th Bogoliubov quasiparticle wavefunction that diagonalizes the BdG Hamiltonian, with corresponding eigenvalue E_n , i.e.,

$$c_{i\alpha\sigma} = \sum_{n=1}^{2N_x N_y} \left[u_{n\alpha}(i) \gamma_{n\sigma} + v_{n\alpha}^*(i) \gamma_{n\overline{\sigma}}^{\dagger} \right], \qquad (18)$$

where $\gamma_{n\sigma}$ is the Bogoliubov quasiparticle annihilation operator.

We study the effect of dilute unitary scattering disorder through an on-site chemical potential term of strength $V^{\rm imp}$ which is isotropic and diagonal in the orbitals. $V^{\rm imp}=100t$ has been chosen for the unitary scattering limit. In the presence of disorder, the chemical potential is tuned such that the electron density $\langle n \rangle \approx 2.6$ per site remains the same as that of the uniform and clean system with $\mu_i \equiv 1$. For each disorder configuration we solve the BdG and gap equations self-consistently until the variational free energy, order parameter, and electron density are converged to within $\epsilon=10^{-4}$. At least ten disorder configurations are averaged over for the largest system sizes studied, $N_x=N_y=100$, but the results do not qualitatively change for smaller systems, $N_x=N_y\leq 40$, with over 200 disorder configurations.

For clean system and with the above choice of parameters, the self-consistent gap in the band basis at T=0 is $\Delta_a=\Delta_b=0.274$ with $\min\{\Delta_\beta(\mathbf{k})\}=0.06$, $\max\{\Delta_\beta(\mathbf{k})\}=0.88$, $\min\{\Delta_\alpha(\mathbf{k})\}=0.41$ and $\max\{\Delta_\alpha(\mathbf{k})\}=1$ over the α - and β -sheets of Fermi surface (see Appendix A Fig. 4). Note, in order to reduce finite size effects in our numerical BdG calculations, we have chosen a pairing interaction strength that corresponds to rather strong coupling, with a large gap. Consequently, the density of impurities at Γ_c for our model is noticeably larger than that expected for $\mathrm{Sr}_2\mathrm{RuO}_4$. However, other than changing the scale for disorder, this does not impact the low temperature results that we show in this section.

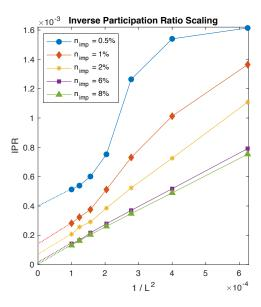


FIG. 2. Scaling of the inverse participation ratio, averaged over states n with energy $E_n \leq \Delta_{\min}$, with $1/L^2$ for different impurity concentrations, where L is the system size. For concentrations higher than $n_i^* \approx 3\%$, the IPR scales linearly and the extrapolated ξ_L from the intercept is larger than the largest system size studied. The dashed lines are added to guide the eye.

To make a comparison with the experiment in Ref. 28, where the impurity scattering rate for the sample studied is estimated to be $\Gamma_N/\Gamma_c \approx 0.26$, we need to estimate what impurity concentration, $n_{\rm exp}$, that scattering rate corresponds to in our BdG calculation. This can be done by using $n_{\rm exp}/n_c = \Gamma_N/\Gamma_c$, where n_c is the impurity density at which the disorder averaged order parameter vanishes. For the parameters we have chosen, $n_c \approx 42\%$, which implies $n_{\rm exp} \approx 11\%$. Also, since our T-matrix calculation shows that the behavior of $\kappa_0(\Gamma_N)/\kappa_0(\Gamma_c)$ is quite different depending on whether $\Gamma_N/\Gamma_c \lesssim R$ or $\Gamma_N/\Gamma_c \gtrsim R$, where $R = \Delta_{\rm min}/\Delta_{\rm max} \approx 7\%$ (see Appendix A Fig. 4), we focus on impurity concentrations around the value $n_i^* \approx 3\%$ at which $n_i^*/n_c = \Gamma_N/\Gamma_c = R$.

B. Inverse participation ratio

The SCTA shows substantial residual thermal conductivity, implying that the low-energy states become delocalized, for scattering rates $\Gamma_N/\Gamma_c \gtrsim \Delta_{\min}/\Delta_{\max}$ (for further discussions, see Appendix B). Here we study the localized or non-localized nature of the low-lying states with varying disorder within self-consistent BdG, by computing the inverse participation ration (IPR) A_n given by^{54,55}

$$A_n = \frac{\langle |u_{n\alpha}|^4 \rangle + \langle |v_{n\alpha}|^4 \rangle}{\left[\langle |u_{n\alpha}|^2 \rangle + \langle |v_{n\alpha}|^2 \rangle \right]^2},\tag{19}$$

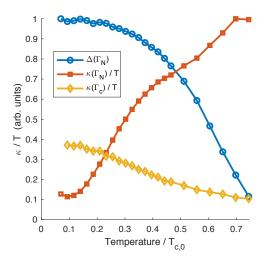


FIG. 3. Thermal conductivity as a function of temperature computed from the self-consistent BdG. Blue circles correspond to the disorder-averaged gap $\langle \Delta \rangle$ scaled to its zero temperature value for impurity concentration $n_{\rm exp}=11\%$. Red squares and yellow diamonds are the κ/T with $n_{\rm exp}=11\%$ and $n_c=42\%$, respectively. The two have the same units. All temperatures are scaled relative to the clean superconducting transition temperature $T_{c,0}\approx 0.43$.

where $\langle \cdots \rangle$ denotes sum over all sites and orbitals $\alpha = \{a, b\}$. The IPR measures the reciprocal number of sites over which the quasiparticle wavefunction is delocalized, and scales as $A_n \sim 1/L^2$ for extended states where L is the system size. For localized states, the IPR approaches $A_n \sim (a/\xi_L)^2$ as $L \to \infty$, where ξ_L is the characteristic localization length.^{54,55}

In Fig. 2, the IPR, A_n , averaged over states n with $E_n \leq \Delta_{\min}$, is plotted versus $1/L^2$. For the concentration $n_i = 0.5\% < n_i^* \approx 3\%$, the IPR extrapolates to a value corresponding to $\xi_L \leq 70$ lattice sites, whereas for concentrations $n_i > n_i^*$, the IPR shows linear scaling with an extracted localization length greater than the largest system size studied. This shows that for $n_i \gtrsim n_i^*$, or equivalently $\Gamma_N/\Gamma_c \gtrsim \Delta_{\min}/\Delta_{\max}$, the states near zero energy are delocalized and can make contributions to the thermal transport, which supports our conclusion extracted from SCTA calculations on the residual thermal transport in Sec. II. The existence of a threshold impurity concentration value, n_i^* , for sub-gap-minima states to be delocalized in the presence of deep gap minima should be contrasted with the d-wave case. In that case the impurity-induced states mix with extended states and thereby contribute to the thermal transport even with an infinitesimal amount of disorder, since the clean system has extended states all the way down to zero energy.

C. Thermal Conductivity in BdG

The longitudinal thermal conductivity can be computed from the Kubo formula

$$\kappa(T) = \frac{1}{T} \lim_{\Omega \to 0} \frac{1}{\Omega} \lim_{\mathbf{q} \to 0} \langle \operatorname{Im} \Lambda_{xx}(\mathbf{q}, \Omega + i\delta) \rangle, \qquad (20)$$

where $\Lambda_{x\,x}$ is the xx-component of the thermal current-current correlation function tensor for a given disorder configuration and $\langle \cdots \rangle$ denotes an average over different configurations. Details of the calculation can be found in Appendix D. We show the numerical results in Fig 3 for two impurity concentrations: $n_{\rm exp}\approx 11\%$, which corresponds to $\Gamma_N/\Gamma_c\approx 0.26$ from the experiment²⁸, and the critical concentration $n_c\approx 42\%$. Quantities are plotted as a function of temperature relative to the clean transition temperature, $T_{c,0}\approx 0.43$. The blue circles correspond to the disorder and spatially averaged gap $\langle \Delta \rangle$ scaled to its zero temperature value $\langle \Delta(T=0) \rangle$ for $n_{\rm exp}=11\%$, which shows that the superconducting-to-normal transition occurs at $T_c/T_{c,0}\approx 0.8$. Note that the transition is significantly broadened by disorder.

The red squares in Fig. 3 are the κ/T for $n_{\rm exp}=11\%$, which shows a sizable residual κ/T at low temperatures. This agrees with both our SCTA result and the experiment from Ref. 28. We also calculate the $\kappa(T)/T$ for the critical concentration $n_c\approx 42\%$, the yellow diamonds in Fig. 3, from which the residual thermal conductivity ratio can be extracted as roughly $\kappa_0(\Gamma_N)/\kappa_0(\Gamma_c)\approx 0.32$. This ratio is also in good agreement with both the SCTA result in Fig. 1 and the experiment²⁸. However, note that this ratio is subject to numerical errors, because large fluctuations of the averaged gap magnitude in BdG at large impurity concentrations makes an accurate determination of n_c difficult.

While we do not perform a systematic study of the residual thermal conductivity dependence on scattering rate within the BdG, due to the computational resources required for sufficient disorder averaging and larger system sizes, the rough estimate for this one particular value of $\Gamma_N/\Gamma_c \approx 0.26$ suggests that the SCTA and BdG are in agreement and that our conclusions are valid beyond the approximations made in treating the disorder scattering within the SCTA.

V. CONCLUSIONS

Both the SCTA and self-consistent BdG calculations show that the residual thermal conductivity from deep gap minima or near-nodes in chiral p-wave behaves similarly to that of d-wave provided $\Gamma_N/\Gamma_c \gtrsim \Delta_{\min}/\Delta_{\max}$ is satisfied. Although we have focused on chiral p-wave, similar conclusions can be applied to other unconventional non-s-wave superconductors with deep minima. However, our calculations illuminate the considerable constraints that the experimental thermal transport data^{28,32} places on chiral p-wave pairing models

for Sr₂RuO₄. First, in order to account for all the experimental residual thermal conductivity data points in Fig. 1, the gap minima need to be sufficiently deep such that the gap anisotropy ratio satisfies $R \lesssim 5\%^{32}$. However, this condition can have some caveats since the experimental data points of Fig. 1 were obtained by assuming samples with $T_{c0} = 1.5$ K are in the true clean limit, while a recent experiment^{6,56} suggests that this might not be the case. If the Γ_N/Γ_c for the cleanest sample in Fig. 1 is higher than 5%, the condition $R \lesssim 5\%$ would be modified to a less-severe constraint. Second, if there are no horizontal nodes, it is particularly difficult to reconcile chiral-p-wave order with residual thermal conductivity data. While there are arguments for the possible existence of near-nodes on the α and β bands, no similar arguments exist for the gap on the γ band. Weak coupling calculations that include spin orbital coupling do predict minima along the (1,1) direction of the ab-plane for the gap on the γ band, but these are not particularly deep²³. On the other hand, minima along the k_x or k_y axes are expected by symmetry, but one would only expect these to be extremely deep if the FS was extremely close to the zone boundary, in which case the contribution to the residual conductivity would become too small to explain the experimental data because of the reduced v_F near the zone boundary. We note that for vertical nearnodes along or near the (1,1) direction, such as those on the α and β bands, such anisotropy of v_F is not a concern because they are far away from the zone boundary.

The experimental data might be more easily accounted for by a 3d 3-band chiral p-wave model with accidental horizontal line nodes or with a coexistence of vertical near-nodes and horizontal line nodes. However, constraints exist even in such a model. In the absence of horizontal nodes on the γ band, if two horizontal nodes exist on each of the α and β bands alone without vertical near-nodes or other horizontal nodes, the gap velocity v_{Λ} at the horizontal nodes needs to be about 1/3 of that of simple d-wave to compensate for the absence of horizontal nodes on the γ band; when accidental horizontal nodes on the α and β bands coexist with vertical near-nodes, the v_{Δ} at the horizontal nodes needs to be about 1/2 of that of d-wave, depending on the v_{Δ} near the vertical near-nodes. We note that a recent 3d weak-coupling RG calculation 57 of the single-band repulsive Hubbard model found chiral p-wave order with horizontal line nodes even when the FS is a fairly weakly corrugated cylinder in the low electron density limit. A similar 3d calculation for Sr_2RuO_4 , including all three bands and the k_z dependence of the spin-orbital coupling⁵⁸, would be very helpful to see how favorable horizontal nodal gap structures

Lastly, we comment on some aspects of the thermal transport experiment²⁸ that we have left out in this study. First, while we do not include magnetic fields in this paper, we expect that the residual thermal conductivity data at finite but small magnetic fields ²⁸ can be understood similarly as it only relies on quasiparti-

cles excited near deep gap minima by the fields. Second, the c-axis thermal transport also places considerable constraints on chiral p-wave models as the analysis in Ref. 28 suggests that nodes or near-nodes need to be present on all 3 bands. This also emphasizes the importance of realistic microscopic 3d calculations for Sr_2RuO_4 .

Note added: Recently, a 3-band fRG calculation⁵⁹, which takes into account the spin-orbital coupling and finds extremely deep gap minima on the γ band, has been reported by Wang et al. They have calculated the thermal conductivity at a finite temperature $T=T_c/30$ and compared the result to the experimental residual thermal conductivity data^{28,32}, which is, however, obtained by extrapolating the finite T data to T=0. Therefore, the quantity to be compared with the experiments should be the one at T=0. Were the T=0 thermal conductivity used to compare with the experiments in Ref. 59, the agreement would be poor at the smaller impurity scattering rates.

VI. ACKNOWLEDGMENTS

We would like to thank Andrew Millis, Louis Taillefer, Mark H. Fischer, and Steven A. Kivelson for discussions. This research is supported by the National Science and Engineering Research Council of Canada (NSERC) (C. K. and Z. W.), the Canadian Institute for Advanced Research (CIFAR) (C. K. and Z. W.), and the Department of Energy, Office of Basic Energy Sciences, under contract No. DE-AC02-76SF00515 (J. F. D.) at Stanford. This work was made possible by the facilities of the Shared Hierarchical Academic Research Computing Network (SHARCNET:www.sharcnet.ca) and Compute/Calcul Canada.

Appendix A: Gap function profiles and residual thermal conductivity

In this Appendix we show the gap function profiles of the chiral p-wave models used in Fig. 1, along the Fermi surface contours in the $k_x - k_y$ plane. Fig. 4 is for the 2-band model, defined in Eq. (7), and Fig. 5 is for the 3d 3-band model (defined in Eq. (13)) in the $k_z = 0$ plane. Fig. 6 shows a modified 2d 3-band gap function profile that is discussed below.

From Fig. 5 we see that the overall gap function profiles of our 3d 3-band pairing model at $k_z=0$ are similar to those from Refs. 23 and 26. This model supports horizontal line nodes at $k_z=\pm\pi/2$, which add a considerable contribution to the residual thermal conductivity and compensate for the fact that there are no deep vertical minima on the γ band.

Fig. 7 shows the $\kappa_0(\Gamma_N)/T$ calculated within the SCTA for the 2d 3-band pairing model defined in Eq. (9). The blue filled circle is obtained by using the gap parameters from Refs. 23 and 26. The Γ_N dependence of

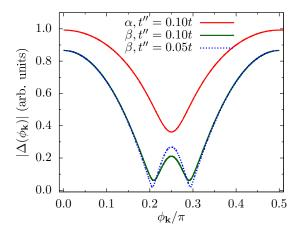


FIG. 4. Gap magnitude, $|\Delta(\mathbf{k})|$, of the 2-band model on the α and β FS sheets in the first quadrant of the 2d Brillouin zone. $\phi_{\mathbf{k}}$ is the azimuthal angle of Fermi wavevectors on each band and its definition can be found in the inset of Fig. 6. The top red and bottom dark-green solid lines are for the α and β bands, respectively, obtained with the orbital hybridization parameter t''=0.1t (see Eq. (7) for the definitions of t and t''). For this parameter choice the gap anisotropy ratio on the β band is $R=\Delta_{\min}/\Delta_{\max}\approx 7\%$. Also shown is the β band gap function profile (bottom blue dotted line) with a smaller $t''=0.05\,t$, for which $R\approx 3\%$.

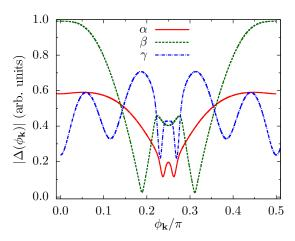


FIG. 5. Gap magnitude, $|\Delta(\phi_{\mathbf{k}})|$, of the 3d 3-band pairing model, defined in Eq. (13), along the three FS sheets at $k_z = 0$. The FS contours at $k_z = 0$ and the definition of the azimuthal angle, $\phi_{\mathbf{k}}$, are the same as in the inset of Fig. 6.

 $\kappa_0(\Gamma_N)/\kappa_0(\Gamma_c)$ in Fig. 7 is quite different from that of the single-band d-wave because of the peak near $\Gamma_N/\Gamma_c \approx 0.25$, which comes from the α and β bands becoming normal while the γ band remains superconducting at $\Gamma_N/\Gamma_c \gtrsim 0.25$.

In our calculation, the α and β bands are coupled and undergo the superconducting-to-normal transition at the same critical impurity concentration, $n_c^{\alpha,\beta}$; on the other hand, the γ band is almost uncoupled to the α and β

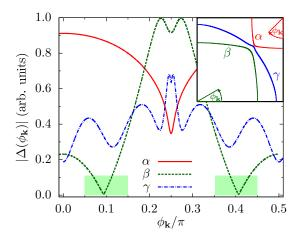


FIG. 6. Gap magnitude, $|\Delta(\phi_{\mathbf{k}})|$, of the 2d 3-band model, used in Fig. 7, along the three FS contours in the first quadrant of the 2d Brillouin zone. $|\Delta(\phi_{\mathbf{k}})|$ is symmetric with respect to $\phi_{\mathbf{k}}/\pi=1/4$ on each band. The inset shows the corresponding FS contours. $\phi_{\mathbf{k}}$ is the azimuthal angle of Fermi wavevectors on each band, defined with respect to the center of each Fermi surface sheet. The key feature for the residual thermal conductivity is the reduced gap slopes at the accidental nodes of the β band, which is highlighted by the shaded areas in dark-green.

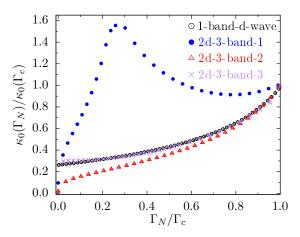


FIG. 7. $\kappa_0(\Gamma_N)/\kappa_0(\Gamma_c)$ calculated for the 2d 3-band chiral p-wave pairing models (blue filled circles, red triangles, and purple crosses) defined in Eq. (9). The data labelled by "2d-3-band-1" is obtained using the fitting gap parameters from Refs. 23 and 26; while the "2d-3-band-2" is obtained by using the same angular dependence of the gap functions as in Refs. 23 and 26 but adjusting the relative gap magnitudes on different bands to eliminate the multi-gap structure. Both are different from that of the single band $d_{x^2-y^2}$ -wave result (black open circles). The '2d-3-band-3" is obtained by using a model with v_{Δ} reduced by about 1/2 (see text) compared with that in Refs. 23 and 26 and is similar to the single-band d-wave result.

bands, and therefore has a different critical impurity concentration, n_c^{γ} . The values of $n_c^{\alpha,\beta}$ and n_c^{γ} are determined by $\Gamma_N = n_i/(\pi N_F) \sim T_c \propto \Delta$ for each band, where N_F is the corresponding normal state density of states at Fermi energy. This leads to $n_c^{\alpha,\beta}/n_c^{\gamma} \approx (N_F^{\beta}/N_F^{\gamma})(\Delta^{\beta}/\Delta^{\gamma}) \approx 0.25$, where we have used, in determining $n_c^{\alpha,\beta}$, that the β band dominates because it has a larger density of states¹, $N_F^{\beta}/N_F^{\gamma} \approx 0.63^1$ and $\Delta^{\beta}/\Delta^{\gamma} \approx 0.4$ in the chiral p-wave model of Ref. 23 (see Fig. 4(a) there). This explains why a peak occurs at $\Gamma_N/\Gamma_c \approx 0.25$ in Fig. 7.

Similar multi-gap structures in specific heat, London penetration depth, and thermal conductivity as a function of temperature have been predicted before, such as in Ref. 60. However, neither those predictions nor the peak at $\Gamma_N/\Gamma_c \approx 0.25$ in Fig. 7 have been observed in experiments^{14,18,28,3261}, which, in our model, constrains the ratio of the superconducting gap magnitude on the α and β bands to that on the γ band to be larger than $\Delta^{\beta}/\Delta^{\gamma} \approx 0.4$. As emphasized in the main text, we neglect possible inter-band Cooper pair scattering in our simplified model, and, therefore, this is not necessarily an actual constraint on the gap ratios in Sr₂RuO₄.

To eliminate the multi-gap structure we simply adjust the relative gap magnitudes among different bands such that they vanish at the same Γ_N but keep the angular dependence of the gap functions on each band the same as in Refs. 23 and 26. The calculated $\kappa_0(\Gamma_N)/T$ is shown in Fig. 7 by the red \triangle . We see that, similar to the results presented in Fig. 1, the $\kappa_0(\Gamma_N)/\kappa_0(\Gamma_c)$ appears to saturate to a nonzero constant as $\Gamma_N/\Gamma_c \to 0$, provided that $\Gamma_N/\Gamma_c \gtrsim \Delta_{\min}/\Delta_{\max}$. However, that constant is only about 1/2 of that of d-wave. From Eq. (8) we see that, in order to increase the value of $\lim_{\Gamma_N\to 0} \kappa_0(\Gamma_N)/\kappa_0(\Gamma_c)$ (treating the near-nodes as accidental nodes), we need to either increase the number of near-nodes or decrease the gap slope v_{Δ} at each near-node by about 1/2. This puts a strong constraint on the possible gap function profiles in pairing models with the near-nodes existing only on the α and β bands and not on the γ band.

We choose to reduce v_{Δ} by about 1/2 by choosing the six coefficients in Eq. (9) to be $(a_1, a_2, a_3, b_1, b_2, b_3) \propto$ (-0.8, 0.4, 1.6, 0.18, 0.15, -0.3). As a consequence of the simple parameterization we are using, the near-nodes on the β band (which are actually accidental gap nodes for the chosen parameter) are inevitably shifted away from the zone diagonal (see Fig. 6). We adjust the magnitudes of the gap functions in the band basis such that the superconductivity on all three bands vanishes at the same Γ_N . Using the gap functions obtained in this way, we calculate the impurity self-energy matrix Σ and residual thermal conductivity, following the procedure that we outlined in Sec. II of the main text. Due to the four-fold rotational symmetry between d_{xz} and d_{yz} orbitals, the impurity self energy matrix elements satisfy: $\hat{\Sigma}_{11} = \hat{\Sigma}_{22}, \hat{\Sigma}_{12} = \hat{\Sigma}_{21},$ $\hat{\Sigma}_{44} = \hat{\Sigma}_{55}, \hat{\Sigma}_{45} = \hat{\Sigma}_{54}$. All other matrix elements are zero except $\hat{\Sigma}_{33}$ and $\hat{\Sigma}_{66}$ because of the orthogonality between $\{d_{xz}, d_{yz}\}$ and d_{xy} orbitals. The numerical result of κ_0/T is given in Fig. 7 by the purple \times points. We see that they are similar to the d-wave results and can account for the experimental data. However, this fit did require a v_{Δ} that is significantly smaller than the weak coupling RG results predict and is unlikely to be realized in $\mathrm{Sr}_2\mathrm{RuO}_4$.

Appendix B: Localization effects on the residual thermal conductivity within SCTA

Although, in the SCTA method, the translational invariance is restored in real-space after impurity-averaging, which seems to imply the underlying states being extended, the signature of localization on transport quantities, such as the residual thermal conductivity, can still appear⁶².

For illustration, we consider a quasi-2d single band superconductor with no k_z dependence, and assume an isotropic Fermi surface as well as a $|\mathbf{k}|$ independent non-s wave order parameter, $\Delta(\phi_{\mathbf{k}})$, where $\phi_{\mathbf{k}}$ is the azimuthal angle of \mathbf{k} . The residual thermal conductivity can be calculated from Eq. (6). After an integration along the direction perpendicular to the circular Fermi surface we get^{20,33,63,64}

$$\frac{\kappa_0(\Gamma_N)}{T} \propto \left\langle \frac{1}{\Gamma_s(\omega = 0, \phi_{\mathbf{k}})} \left\{ 1 + C(\omega = 0, \phi_{\mathbf{k}}) \right\} \right\rangle_{\phi_{\mathbf{k}}}.$$
(B1)

Here $\Gamma_s(\omega, \phi_{\mathbf{k}}) \equiv \sqrt{(\mathrm{Im}\Sigma_0)^2 + |\Delta(\phi_{\mathbf{k}})|^2}$ is the effective (frequency-dependent) impurity scattering rate of the superconducting state⁶⁵. If $\Delta(\phi_{\mathbf{k}}) \equiv 0$ it reduces to the normal state impurity scattering rate, Γ_N . Im Σ_0 is the imaginary part of the diagonal impurity self-energy in the Nambu particle-hole space at $\omega = 0$, and it depends on Γ_N . In Eq. (B1),

$$1 + C(\omega = 0, \phi_{\mathbf{k}}) = \frac{2 \left(\operatorname{Im} \Sigma_0 \right)^2}{\left(\operatorname{Im} \Sigma_0 \right)^2 + |\Delta(\phi_{\mathbf{k}})|^2}.$$
 (B2)

 $C(\omega, \phi_{\mathbf{k}})$ has been called a coherence factor in the literature, such as in Refs. 65 and 66, which, however, should not be confused with the usual coherence factors constructed from eigenfunctions of a BdG Hamiltonian⁶⁷.

In Eq. (B1), it is precisely the 1+C factor that gives the large difference between the d-wave and isotropic chiral p-wave results in Fig. 1 at small Γ_N . In the former case, $\kappa_0(\Gamma_N)/\kappa_0(\Gamma_c)$ saturates to a nonzero constant as $\Gamma_N \to 0$, while in the latter, it becomes vanishingly small. In the d-wave case, the $\phi_{\bf k}$ average in Eq. (B1) mainly comes from the $\phi_{\bf k}$ regime near the nodes where $|\Delta(\phi_{\bf k})| \lesssim {\rm Im}\Sigma_0$. As a consequence, $1 \lesssim 1+C \le 2$ and it does not play a significant role. On the other hand, for the isotropic chiral p-wave, $|\Delta(\phi_{\bf k})| \equiv \Delta = const.$ and $1+C \approx 2({\rm Im}\Sigma_0)^2/|\Delta|^2 \to 0$ as $\Gamma_N/\Gamma_c \to 0$. This additional dependence on ${\rm Im}\Sigma_0$ makes the κ_0/T vanish as $\Gamma_N \to 0$ for the isotropic chiral p-wave, unlike for the d-wave, even though the impurity induced density of states,

 $N(\omega=0)$, rises rapidly with Γ_N in both cases^{29,30,33}, i.e., $N(0) \propto \text{Im}\Sigma_0 \propto \sqrt{\Gamma_N \Delta}$ at small Γ_N , where Δ is the clean system gap magnitude (we have ignored a logarithmic correction to N(0) for the d-wave).

If the pairing is an anisotropic chiral p-wave with deep minima, Δ_{\min} , then the behavior of κ_0/T can be similar to either the d-wave or the isotropic chiral p-wave case, depending on whether $\operatorname{Im}\Sigma_0 \gtrsim \Delta_{\min}$ or not in Eq. (B2). If we use $\operatorname{Im}\Sigma_0 \propto \sqrt{\Gamma_N\Delta}$, then the d-wave and isotropic chiral p-wave like regimes are delineated by $\Gamma_N \sim \Delta_{\min}^2/\Delta$. In other words, when $\Gamma_N \gtrsim \Delta_{\min} > \Delta_{\min}^2/\Delta$ (as a conservative condition), we expect a κ_0/T behavior similar to that of the d-wave. Although the results here are obtained for a single band superconductor, similar conclusions hold for the multi-band pairing models that we considered in Fig. 1.

Since the residual thermal conductivity κ_0/T comes from the non-interacting Bogoliubov quasiparticle states at zero energy, we can write κ_0/T as⁶⁸

$$\kappa_0/T \propto (C_v/T) v^2 \tau,$$
(B3)

where $C_v/T \propto N(0)$ is the specific heat coefficient, v^2 is the mean square velocity of the Bogoliubov quasiparticles, and τ is their effective mean free time. In the isotropic chiral p-wave case, from Eq. (B1), $\kappa_0/T \propto$ $(\text{Im}\Sigma_0)^2 \propto \Gamma_N$ at small Γ_N . Taking $v = v_F^{69}$ and using $N(0) \propto \sqrt{\Gamma_N \Delta}$ we reach the conclusion that $\tau \propto \sqrt{\Gamma_N \Delta} \rightarrow 0$ as $\Gamma_N \rightarrow 0$, which implies localized zero energy Bogoliubov states induced by disorder. This is consistent with the single impurity result that a potential scatterer can induce Andreev bound states well below the isotropic chiral p-wave gap (similar to the conclusion reached for an s-wave superconductor with a paramagnetic impurity³⁵). In Eq. (B1), the Andreev bound state nature of the zero energy states is reflected in the 1+Cfactor, which is why it makes a big difference between the isotropic chiral p-wave and d-wave.

A similar interpretation can be made for the d-wave case and leads to $\tau \propto 1/\sqrt{\Gamma_N \Delta} \to \infty$ as $\Gamma_N \to 0$, indicating delocalized zero energy states, which, again, agrees with the single impurity result³⁵, although the localization issue of this case is quite subtle³⁵.

Appendix C: Disorder effects on the low energy density of states of s- and non-s-wave superconductors with accidental nodes or near-nodes

The different effects of disorder on accidental nodes or near-nodes in non-s-wave and s-wave superconductors are easily seen in the SCTA. Here, we show this difference in self-consistent BdG calculation of the disorder averaged density of states (DOS) at low energy.

In an s-wave superconductor, non-magnetic impurity scattering neither induces states well below the minimum gap nor changes the **k**-space averaged gap magnitude, $\overline{\Delta}(\mathbf{k})$, within the SCTA.³⁵ However, the difference of the gap magnitude from $\overline{\Delta}(\mathbf{k})$ at each **k** is renormalized by

the disorder³⁵ and it decreases as the disorder increases, implying that the gap minima increase with disorder. This is indeed seen in Fig. 8, where we plot the disorder averaged DOS at different impurity concentrations, computed from self-consistent BdG for a single band s-wave superconductor with the following pairing gap function³⁷

$$\Delta(\mathbf{k}) = \Delta_0 \left[1 - \cos(k_x + k_y) \right] \left[1 - \cos(k_x - k_y) \right]. \quad (C1)$$

 $|\Delta(\mathbf{k})|$ has the same nodal structure as d-wave along the diagonal, but $\Delta(\mathbf{k})$ does not change sign near the nodes. The nodes are accidental rather than symmetry enforced. From Fig. 8 we see that the roughly linear DOS at low energy in the clean system gives way to a gap which grows with increasing disorder. Similar results have been observed in the SCTA³⁷. However, our self-consistent BdG result in Fig. 8 shows that the above conclusion about gap anisotropy holds even beyond the SCTA at very high impurity concentrations, where the spatial variations of the local order parameter become important 70,7172 and the SCTA is not applicable.

In sharp contrast, near-nodes in non-s-wave superconductor do not increase, regardless of whether the order parameter is single-component or multi-component. This can be seen in Fig. 9, where the disorder averaged DOS is calculated for the two-component chiral p-wave model with deep gap minima, defined in Sec. IV. We see that the addition of a small amount of unitary scattering results in a filling in of the DOS at zero energy, similar to the single-component d-wave case³⁷. Similar results for a single band chiral p-wave superconductor with nearnodes have been obtained in Ref. 19 within the SCTA. As explained in the introduction, the quite different disorder effects on near-nodes in non-s-wave superconductors come from the fact that the anomalous impurity self energy vanishes.

Appendix D: Thermal Conductivity in BdG

The thermal conductivity tensor can be computed by the Kubo formula^{20,29} as

$$\kappa_{\mu\nu} = \frac{1}{T} \lim_{\Omega \to 0} \frac{1}{\Omega} \lim_{\mathbf{q} \to 0} \operatorname{Im} \Lambda_{\mu\nu}(\mathbf{q}, i\omega_m \to \Omega + i\delta).$$
 (D1)

Here $\Lambda_{\mu\nu}(\mathbf{q}, i\omega_m)$ is the thermal current-current correlation function at Matsubara frequency $\omega_m = 2\pi m/\beta$ with $m \in \mathbb{Z}$ and $\beta = 1/(k_B T)$. It is given by

$$\Lambda_{\mu\nu}(\mathbf{q}, i\omega_m) = \int_0^\beta d\tau \ e^{i\omega_m \tau} \Big\langle T_\tau \big[J_\mu(\mathbf{q}, \tau) J_\nu(-\mathbf{q}, 0) \big] \Big\rangle,$$
(D2)

where $\langle \cdots \rangle$ denotes thermal ensemble average for a given impurity configuration. $J_{\mu}(\mathbf{q},\tau)$ is the imaginary-time thermal current operator along the μ direction and can be approximately split into two parts

$$J_{\mu}(\mathbf{q}, \tau) \approx J_{\mu}^{a}(\mathbf{q}, \tau) + J_{\mu}^{b}(\mathbf{q}, \tau),$$
 (D3)

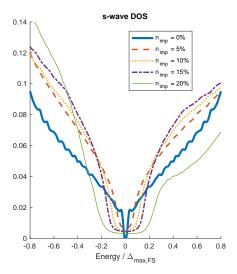


FIG. 8. Disorder-averaged DOS at low energy for the anisotropic s-wave model of Eq. (C1) with impurity concentrations $n_{\rm imp}=0,5,10,15,20\%$ from self-consistent BdG calculations. The energy is normalized to the clean system maximum gap on the FS, while the DOS here and the one in Fig. 9 are normalized to unity over the normal state bandwidth.

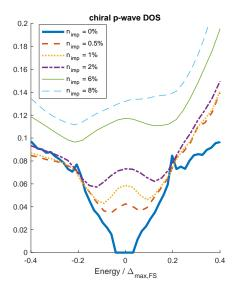


FIG. 9. Disorder-averaged DOS for the two-component chiral p-wave pairing model defined in Sec. IV. Different colors represent different impurity concentrations $n_{\rm imp}=0,0.5,1,2,6,8\%$. Note that the impurity concentrations here are much smaller than those used for the s-wave in Fig. 8 because the non-s-wave superconductor is much more sensitive to disorder.

where the superscripts a and b stand for the d_{xz} and d_{yz} orbital contribution, respectively. In this approximation the current due to the hybridization between d_{xz} and d_{yz} orbitals (from the hopping parameters $t^{ab}_{i,i\pm\hat{x}\pm\hat{y}}$ and $t^{ab}_{i,i\pm\hat{x}\pm\hat{y}}$ in Eq. (15) of the main text) has been neglected. This is a good approximation given that the hybridization is one order of magnitude smaller than the nearest neighbor hopping. For the same reason we can approximate $\Lambda_{\mu\nu}(\mathbf{q}, i\omega_m)$ by

$$\Lambda_{\mu\nu}(\mathbf{q}, i\omega_m) \approx \Lambda_{\mu\nu}^{aa}(\mathbf{q}, i\omega_m) + \Lambda_{\mu\nu}^{bb}(\mathbf{q}, i\omega_m)$$
(D4)

and ignore the cross correlation between current operators of different orbitals.

For the tight-binding model of Eq. (15), the thermal current operator of the orbital a is given by⁷³

$$J_{\mu}^{a}(\mathbf{q}=0,\tau) \approx \frac{1}{N_{x}N_{y}} \sum_{ij,\sigma}^{\prime} (\mathbf{r}_{i} - \mathbf{r}_{j})_{\mu} t_{ij}^{aa}$$
$$\times \frac{1}{2} \left[\frac{\partial c_{ia\sigma}^{\dagger}(\tau)}{\partial \tau} c_{ja\sigma}(\tau) - c_{ia\sigma}^{\dagger}(\tau) \frac{\partial c_{ja\sigma}(\tau)}{\partial \tau} \right], \quad (D5)$$

where $c^{\dagger}_{ia\sigma}(\tau) = e^{\tau H}c^{\dagger}_{ia\sigma}e^{-\tau H}$ and $c_{ia\sigma}(\tau) = e^{\tau H}c_{ia\sigma}e^{-\tau H}$ with H the mean field BdG Hamilton. The prime in the summation means only sites i and j that are connected by nonzero hoppings t^{aa}_{ij} are summed over. In this formula, $(\mathbf{r}_i - \mathbf{r}_j)_{\mu} t^{aa}_{ij}$ is the electron hopping velocity operator along the μ -direction, where \mathbf{r}_i is the coordinate of site i on the square lattice. Also, Eq. (D5) only includes the kinetic energy part contribution to the thermal current, as indicated by the \approx sign, and neglects the potential energy part⁷³, or the superconducting order parameter part²⁹, which is appropriate for $\mathrm{Sr}_2\mathrm{RuO}_4$, since its superconducting transition temperature T_c is much smaller than the band hoppings.

Substituting Eq. (D5) into the definition of $\Lambda^{aa}_{\mu\nu}$ leads to

$$\Lambda_{\mu\nu}^{aa}(\mathbf{q}=0,i\omega_{m}) = \frac{1}{4(N_{x}N_{y})^{2}} \sum_{ij,\sigma}' \sum_{i'j',\sigma'}' \left[(\mathbf{r}_{i}-\mathbf{r}_{j})_{\mu} t_{ij}^{aa} \right] \left[(\mathbf{r}_{i'}-\mathbf{r}_{j'})_{\nu} t_{i'j'}^{aa} \right] \\
\times \int_{0}^{\beta} d\tau \ e^{i\omega_{m}\tau} \left\langle T_{\tau} \left\{ \dot{c}_{ia\sigma}^{\dagger} c_{ja\sigma} \dot{c}_{i'a\sigma'}^{\dagger} c_{j'a\sigma'} - \dot{c}_{ia\sigma}^{\dagger} c_{ja\sigma} c_{i'a\sigma'}^{\dagger} \dot{c}_{j'a\sigma'} - c_{ia\sigma}^{\dagger} \dot{c}_{ja\sigma} \dot{c}_{i'a\sigma'}^{\dagger} c_{j'a\sigma'} + c_{ia\sigma}^{\dagger} \dot{c}_{ja\sigma} c_{i'a\sigma'}^{\dagger} \dot{c}_{j'a\sigma'} \right\} \right\rangle, (D6)$$

where

$$\dot{c}_{ia\sigma} \equiv \frac{\partial c_{ia\sigma}}{\partial \tau} = [H, c_{ia\sigma}]
= \sum_{n} E_{n} \left[v_{na}^{*}(i) \gamma_{n\overline{\sigma}}^{\dagger} - u_{na}(i) \gamma_{n\sigma} \right].$$
(D7)

In Eq. (D6) we have suppressed the τ dependence of each operator product for brevity. Eq. (D7) is obtained by using the Bogoliubov transformation from Eq. (18) and the diagonalized BdG Hamiltonian $H = \sum_{n,\sigma} E_n \gamma_{n\sigma}^{\dagger} \gamma_{n\sigma}$.

Next we plug Eq. (18) and (D7) into Eq. (D6), carry out the expectation value of each term in Eq. (D6) using Wick's theorem, complete the imaginary time integral, and then perform the analytic continuation $i\omega_m \to \Omega + i\delta$. The final result of $\Lambda_{\mu\nu}(\mathbf{q}=0,\Omega+i\delta)$ is fully in terms of the eigenvalues, E_n , and eigen-functions, $(u_{na\sigma},v_{na\sigma})$, of the BdG Hamiltonian H so that it can be evaluated numerically. Although the derivation is quite straightforward, the final expression is quite lengthy so we do not present it here.

- A. P. Mackenzie and Y. Maeno, Rev. Mod. Phys. **75**, 657 (2003).
- ² C. Kallin and A. J. Berlinsky, Journal of Physics: Condensed Matter 21, 164210 (2009).
- ³ C. Kallin, Reports on Progress in Physics **75**, 042501 (2012).
- ⁴ C. Kallin and J. Berlinsky, Reports on Progress in Physics 79, 054502 (2016).
- Y. Maeno, S. Kittaka, T. Nomura, S. Yonezawa, and K. Ishida, Journal of the Physical Society of Japan 81, 011009 (2012).
- ⁶ A. P. Mackenzie, T. Scaffidi, C. W. Hicks, and Y. Maeno, Quantum Materials 2, 40 (2017).
- ⁷ K. Ishida, H. Mukuda, Y. Kitaoka, K. Asayama, Z. Mao, Y. Mori, and Y. Maeno, Nature 396, 658 (1998).
- ⁸ K. Ishida, M. Manago, T. Yamanaka, H. Fukazawa, Z. Q. Mao, Y. Maeno, and K. Miyake, Phys. Rev. B **92**, 100502 (2015).
- ⁹ J. A. Duffy, S. M. Hayden, Y. Maeno, Z. Mao, J. Kulda, and G. J. McIntyre, Phys. Rev. Lett. 85, 5412 (2000).
- G. Luke, Y. Fudamoto, K. Kojima, M. Larkin, J. Merrin, B. Nachumi, Y. Uemura, Y. Maeno, Z. Mao, Y. Mori, et al., Nature 394, 558 (1998).
- ¹¹ G. Luke, Y. Fudamoto, K. Kojima, M. Larkin, B. Nachumi, Y. Uemura, J. Sonier, Y. Maeno, Z. Mao, Y. Mori, and D. Agterberg, Physica B: Condensed Matter 289-290, 373 (2000).
- ¹² J. Xia, Y. Maeno, P. T. Beyersdorf, M. M. Fejer, and A. Kapitulnik, Phys. Rev. Lett. **97**, 167002 (2006).
- ¹³ S. NishiZaki, Y. Maeno, and Z. Mao, Journal of Low Temperature Physics 117, 1581 (1999).
- ¹⁴ S. NishiZaki, Y. Maeno, and Z. Mao, Journal of the Physical Society of Japan 69, 572 (2000).
- ¹⁵ K. Deguchi, Z. Q. Mao, H. Yaguchi, and Y. Maeno, Phys. Rev. Lett. **92**, 047002 (2004).
- ¹⁶ K. Deguchi, Z. Q. Mao, and Y. Maeno, Journal of the Physical Society of Japan 73, 1313 (2004).
- ¹⁷ C. Lupien, W. A. MacFarlane, C. Proust, L. Taillefer, Z. Q. Mao, and Y. Maeno, Phys. Rev. Lett. 86, 5986 (2001).
- ¹⁸ I. Bonalde, B. D. Yanoff, M. B. Salamon, D. J. Van Harlingen, E. M. E. Chia, Z. Q. Mao, and Y. Maeno, Phys. Rev. Lett. 85, 4775 (2000).
- ¹⁹ K. Miyake and O. Narikiyo, Phys. Rev. Lett. **83**, 1423 (1999).
- ²⁰ T. Nomura, Journal of the Physical Society of Japan 74, 1818 (2005).
- ²¹ S. Raghu, A. Kapitulnik, and S. A. Kivelson, Phys. Rev. Lett. **105**, 136401 (2010).

- ²² Q. H. Wang, C. Platt, Y. Yang, C. Honerkamp, F. C. Zhang, W. Hanke, T. M. Rice, and R. Thomale, EPL (Europhysics Letters) 104, 17013 (2013).
- ²³ T. Scaffidi, J. C. Romers, and S. H. Simon, Phys. Rev. B 89, 220510 (2014).
- ²⁴ I. A. Firmo, S. Lederer, C. Lupien, A. P. Mackenzie, J. C. Davis, and S. A. Kivelson, Phys. Rev. B 88, 134521 (2013).
- Y. Sidis, M. Braden, P. Bourges, B. Hennion, S. NishiZaki, Y. Maeno, and Y. Mori, Phys. Rev. Lett. 83, 3320 (1999).
- ²⁶ T. Scaffidi and S. H. Simon, Phys. Rev. Lett. **115**, 087003 (2015).
- The mixing between the two quasi-1d bands actually arises from a combination of inter-orbital hopping t'' and spin-orbit coupling (SOC), $\lambda_{\rm SOC}$. The $\lambda_{\rm SOC}$ extracted from LDA band splitting at the 2d Brillouin zone center is not small compared with the hopping parameter $t^{58,74}$; however, its effect on the FS is perturbatively small near the (1,1) direction⁵⁸, which suggests a smaller $\lambda_{\rm SOC}$ to be used in a tight-binding calculation to model the physics near the FS, as in Ref. 23.
- E. Hassinger, P. Bourgeois-Hope, H. Taniguchi, S. René de Cotret, G. Grissonnanche, M. S. Anwar, Y. Maeno, N. Doiron-Leyraud, and L. Taillefer, Phys. Rev. X 7, 011032 (2017).
- ²⁹ A. C. Durst and P. A. Lee, Phys. Rev. B **62**, 1270 (2000).
- $^{30}\,$ Y. Sun and K. Maki, Phys. Rev. B $\bf 51,\,6059$ (1995).
- ³¹ M. J. Graf, S.-K. Yip, J. A. Sauls, and D. Rainer, Phys. Rev. B **53**, 15147 (1996).
- ³² M. Suzuki, M. A. Tanatar, N. Kikugawa, Z. Q. Mao, Y. Maeno, and T. Ishiguro, Phys. Rev. Lett. 88, 227004 (2002).
- ³³ K. Maki and E. Puchkaryov, EPL (Europhysics Letters) 45, 263 (1999).
- ³⁴ K. Maki and E. Puchkaryov, EPL (Europhysics Letters) 50, 533 (2000).
- ³⁵ A. V. Balatsky, I. Vekhter, and J.-X. Zhu, Rev. Mod. Phys. **78**, 373 (2006).
- 36 E. I. Blount, Phys. Rev. B **32**, 2935 (1985).
- ³⁷ L. S. Borkowski and P. J. Hirschfeld, Phys. Rev. B 49, 15404 (1994).
- ³⁸ Y. Hasegawa, K. Machida, and M.-a. Ozaki, Journal of the Physical Society of Japan 69, 336 (2000).
- ³⁹ M. E. Zhitomirsky and T. M. Rice, Phys. Rev. Lett. 87, 057001 (2001).
- ⁴⁰ J. F. Annett, G. Litak, B. L. Györffy, and K. I Wysokiński, Phys. Rev. B **66**, 134514 (2002).
- ⁴¹ K. I. Wysokinski, G. Litak, J. F. Annett, and B. L. Györffy, physica status solidi (b) 236, 325 (2003).

- ⁴² G. Litak, J. F. Annett, B. L. Gyrffy, and K. I. Wysokiski, physica status solidi (b) 241, 983 (2004).
- ⁴³ S. Koikegami, Y. Yoshida, and T. Yanagisawa, Phys. Rev. B **67**, 134517 (2003).
- ⁴⁴ S. Kittaka, S. Nakamura, T. Sakakibara, N. Kikugawa, T. Terashima, S. Uji, D. A. Sokolov, A. P. Mackenzie, K. Irie, Y. Tsutsumi, K. Suzuki, and K. Machida, Journal of the Physical Society of Japan 87, 093703 (2018).
- ⁴⁵ A. P. Mackenzie, S. R. Julian, A. J. Diver, G. J. McMullan, M. P. Ray, G. G. Lonzarich, Y. Maeno, S. Nishizaki, and T. Fujita, Phys. Rev. Lett. **76**, 3786 (1996).
- ⁴⁶ A. P. Mackenzie, R. K. W. Haselwimmer, A. W. Tyler, G. G. Lonzarich, Y. Mori, S. Nishizaki, and Y. Maeno, Phys. Rev. Lett. **80**, 161 (1998).
- ⁴⁷ P. J. Hirschfeld, P. Wölfle, and D. Einzel, Phys. Rev. B 37, 83 (1988).
- ⁴⁸ For the 2-band model in Sec. III A the Bogoliubov quasiparticle energies were given in Ref. 75 in terms of orbital pairing gap functions, and can be transformed to the band basis. Along the β band FS, where the lowest lying quasiparticle energy is realized, one finds in weak coupling, $E(\mathbf{k})^2 = |\Delta_{\beta,\text{intra}}(\mathbf{k})|^2 + \mathcal{O}(|\Delta|^4/E_{\alpha,N}^2)$, where $\Delta_{\beta,\text{intra}}(\mathbf{k})$ is the β intra-band pairing gap function, and $E_{\alpha,N}(\mathbf{k})$ is the α -band normal state energy dispersion. Note, along the β -band FS, $E_{\alpha,N}(\mathbf{k}) \neq 0$ and is on the order of the hopping parameters t, t^\perp , or t'', which are $\gg |\Delta|$.
- ⁴⁹ Y. Sun and K. Maki, EPL (Europhysics Letters) **32**, 355 (1995).
- ⁵⁰ E. J. Rozbicki, J. F. Annett, J.-R. Souquet, and A. P. Mackenzie, Journal of Physics: Condensed Matter 23, 094201 (2011).
- ⁵¹ S. Raghu, S. B. Chung, and S. Lederer, Journal of Physics: Conference Series 449, 012031 (2013).
- ⁵² C. Bergemann, S. R. Julian, A. P. Mackenzie, S. NishiZaki, and Y. Maeno, Phys. Rev. Lett. 84, 2662 (2000).
- ⁵³ In Ref. 22, the fRG gap has been approximated by the same $\Delta_c(\mathbf{k})$ but with the three coefficients $(b_1, b_2, b_3) = (-0.4375, 1, 0)$, which, however, does not capture the smaller fRG gap function slope near the minima and, consequently, gives a residual thermal conductivity smaller than the one calculated in Fig. 1, black Δ .
- ⁵⁴ M. Franz, C. Kallin, and A. J. Berlinsky, Phys. Rev. B 54, R6897 (1996).
- ⁵⁵ D. Thouless, Physics Reports **13**, 93 (1974).
- ⁵⁶ N. Kikugawa, T. Terashima, S. Uji, K. Sugii, Y. Maeno, D. Graf, R. Baumbach, and J. Brooks, Phys. Rev. B 93, 184513 (2016).
- ⁵⁷ H. S. Røising, F. Flicker, T. Scaffidi, and S. H. Simon, arXiv preprint arXiv:1808.02039 (2018).
- ⁵⁸ M. W. Haverkort, I. S. Elfimov, L. H. Tjeng, G. A. Sawatzky, and A. Damascelli, Phys. Rev. Lett. 101,

- 026406 (2008).
- ⁵⁹ W.-S. Wang, C.-C. Zhang, F.-C. Zhang, and Q.-H. Wang, arXiv preprint arXiv:1808.09210 (2018).
- ⁶⁰ D. F. Agterberg, T. M. Rice, and M. Sigrist, Phys. Rev. Lett. **78**, 3374 (1997).
- In Ref. 14, a shoulder anomaly was observed in the low-temperature and in-plane magnetic field dependent specific heat, $C_e(H)$, at $H \approx 0.1 H_{c2}^{ab}$, where H_{c2}^{ab} is the in-plane upper critical field. This was suggested to support a two-gap scenario with the anomaly attributed to the suppression of the minor gap. However, the more recent specific heat measurement from Ref. 44 suggests that the shoulder anomaly in Ref. 14 is due to an insufficient subtraction of the non-electronic contribution to the total specific heat, and the two-gap structure disappears after a more complete subtraction.
- ⁶² R. Joynt, Journal of Low Temperature Physics **109**, 811 (1997).
- ⁶³ V. Ambegaokar and L. Tewordt, Phys. Rev. **134**, A805 (1964).
- ⁶⁴ V. Ambegaokar and A. Griffin, Phys. Rev. **137**, A1151 (1965)
- ⁶⁵ L. P. Kadanoff and I. I. Falko, Phys. Rev. **136**, A1170 (1964).
- ⁶⁶ S. B. Nam, Phys. Rev. **156**, 470 (1967).
- ⁶⁷ J. R. Schrieffer, Theory of Superconductivity (Perseus Books, 1999).
- ⁶⁸ N. W. Ashcroft and N. D. Mermin, Solid State Physics (Thomson Learning, 1976).
- More precisely, the velocity here should be the group velocity of Bogoliubov quasiparticles²⁹. However, this does not affect our qualitative discussions.
- ⁷⁰ A. Ghosal, M. Randeria, and N. Trivedi, Phys. Rev. Lett. 81, 3940 (1998).
- ⁷¹ A. Ghosal, M. Randeria, and N. Trivedi, Phys. Rev. B **65**, 014501 (2001).
- From the inverse participation ratio we find that the low energy states at the band bottom of Fig. 8 are localized when the impurity density is sufficiently large, suggesting a transition from the superconducting to a gapped insulating phase at large disorder, which is related to the breakup of the system into superconducting islands separated by non-superconducting sea. The results are qualitatively similar to those obtained in previous studies of isotropic s-wave superconductors with random chemical potential disorder^{70,71}.
- ⁷³ I. Paul and G. Kotliar, Phys. Rev. B **67**, 115131 (2003).
- ⁷⁴ G.-Q. Liu, V. N. Antonov, O. Jepsen, and O. K. Andersen., Phys. Rev. Lett. **101**, 026408 (2008).
- ⁷⁵ E. Taylor and C. Kallin, Journal of Physics: Conference Series 449, 012036 (2013).