A Class of Distributions for Linear Demand Markets

Stefanos Leonardos¹ and Costis Melolidakis²

¹Singapore University of Technology and Design, 8 Somapah Rd, 487372 Singapore, stefanos_leonardos@sutd.edu.sg

²National and Kapodistrian University of Athens, Panepistimioupolis, 15784 Athens, Greece, cmelol@math.uoa.gr

October 17, 2022

Abstract

In this paper, we study distributions that describe markets with linear stochastic demand. We express the price elasticity of expected demand in terms of the mean residual demand (MRD) function of the demand distribution and characterize optimal prices or equivalently, points of unitary elasticity, as fixed points of the MRD function. This leads to economic interpretable conditions on the demand distribution under which such fixed points exists and are unique. In particular, markets with increasing price elasticity of expected demand that eventually become elastic correspond to distributions with decreasing generalized mean residual demand (DGMRD) and finite second moment. DGMRD distributions strictly generalize the widely used increasing generalized failure rate (IGFR) distributions. In real life economic applications, they arise naturally as mixtures of (possibly) IGFR distributions over disjoint intervals. We further elaborate on the relationship of the two classes and link their limiting behavior at infinity. We examine moment and closure properties of the DGMRD distributions that are important in economic applications and illustrate our results with examples.

Keywords Price Elasticity of Expected Demand, Decreasing Generalized Mean Residual Demand, Increasing Generalized Failure Rate, Unimodality, Fixed Points MSC[2010]: 91B24, 90B99

1 Introduction

1.1 Problem Formulation and Motivation

Optimal pricing of monopolistic services and goods under uncertain demand is a recurrent theme in the revenue management literature. A non-exhaustive list includes [21], [44], [13], [54, 12] and more recently [11, 10]. The tractability of this problem is closely related to the unimodality of the associated revenue function or equivalently to the existence of a unique optimal price for the seller. Accordingly, a central question in this line of research is the study of conditions on the distribution of the source of uncertainty that yield a unimodal revenue function. The particular case in which the monopolist is selling a single good and uncertainty concerns the valuation of the buyer has been settled in [27, 29] and [50]. Specifically, if the distribution of the valuation satisfies the increasing generalized failure (IGFR) property, then the seller's revenue function is unimodal. The class of distributions with the IGFR property includes most distributions that are commonly used in economic applications [42, 28, 2].

In the present paper, we are concerned with the study of unimodality conditions in a more general formulation of this problem. Specifically, we consider a seller who is selling physical goods to a buyer that may buy several units. The buyer is privately informed about her type α , while the seller only knows the distribution of α . Here, α can be interpreted as the *demand level* or more roughly as the amount of goods that the buyer is willing to buy. Equivalently, α can be thought of as the market demand in the presence of several buyers, each of which is willing to buy one unit of the service or good. In any case, the seller's expected revenue function is given by

$$R(p) = p\mathbb{E}\left(D\left(p \mid \alpha\right)\right) \tag{1}$$

where p denotes the seller's price, $D(p \mid \alpha)$ the demand at price p, given that the buyer's realized type is α and \mathbb{E} the expectation over the distribution of α . We assume that $D(p \mid \alpha)$ is continuous and

non-increasing in p. The seller's objective is to determine the optimal price p^* that maximizes R(p). By differentiating R(p), the seller's first order condition can be written as

$$p = -\frac{\mathbb{E}\left(D\left(p\mid\alpha\right)\right)}{\frac{\mathrm{d}}{\mathrm{d}p}\mathbb{E}\left(D\left(p\mid\alpha\right)\right)} \tag{2}$$

Given that $\varepsilon(p) := -\frac{d\mathbb{E}(D(p|\alpha))/\mathbb{E}(D(p|\alpha))}{dp/p}$ is the price elasticity of expected demand, cf. [51], the solutions of (2) correspond to the points of unitary price elasticity of expected demand.

Depending on the specific expression for $D\left(p\mid\alpha\right)$, (2) may have a single, multiple or even no solutions. However, in this setting, the IGFR condition may not directly apply to yield a unimodality condition since the expression in Equation (2) requires information about the whole range of the distribution (evaluation of the conditional expected demand and its derivative) and not only about its local behavior at the current demand level. In addition, the IGFR condition – although particularly inclusive in terms of common distributions [2] – is restricted to distributions that are defined over connected intervals [28]. This poses a restriction to study scenario analysis of real-life economic applications, at which sellers often weigh different beliefs over disjoint intervals that correspond to low, modal and high (extreme) demand realizations.

1.2 Model and Results

Motivated by the shortcomings of the IGFR property to simplify the seller's pricing problem in this setting, we seek to formulate an alternative condition on the distribution of the random demand – or equivalently on the seller's belief about it – that will yield a unimodal revenue function in equation (1), i.e., a unique solution to equation (2). Our focus is on the particular instantation of the additive demand model introduced by [40], with the common assumption of linear deterministic component, studied (among others) in [43, 22] and [11]. Specifically, let $D(p \mid \alpha) = (\alpha - p)_+$, where α denotes the random demand level. We assume that α is a non-negative random variable with continuous cummulative distribution function (cdf) F, tail $\bar{F} := 1 - F$ and finite expectation¹, $\mathbb{E}\alpha < +\infty$. For the support of α , let $L := \sup\{p \geq 0, F(p) = 0\} \geq 0$ and $H := \inf\{p \geq 0 : F(p) = 1\} \leq +\infty$. Using this notation, (2) can be expressed in terms of the mean residual demand (MRD) function, defined as

$$\mathbf{m}(p) := \begin{cases} \mathbb{E}(\alpha - p \mid \alpha > p) = \frac{1}{\bar{F}(p)} \int_{p}^{+\infty} \bar{F}(u) \, \mathrm{d}u, & \text{if } p < H \\ 0, & \text{otherwise} \end{cases}$$
(3)

In reliability theory, m(p) is known as the mean residual life (MRL) function, see, e.g., [45] or [26]. In particular, solutions of (2) are precisely solutions of the fixed point equation p = m(p). This is shown in Lemma 2.2. Such fixed points may also be of interest in problems of broader economic and mathematical context, see e.g., [20] and [1].

According to the previous discussion, our aim is to study fixed points of the MRD function, i.e., solutions to the equation m(p) = p for p > 0. To study this equation, we introduce the generalized mean residual demand (GMRD) function, $\ell(p) := m(p)/p$, for $0 , cf. (5), which corresponds to the inverse of the price elasticity of expected demand. It follows that prices <math>p^*$ with unitary price elasticity which maximize the seller's expected revenue, satisfy $\ell(p^*) = 1$ or equivalently $p^* = m(p^*)$. In turn, this implies that a sufficient condition for the unimodality of the seller's expected revenue function in a market with linear demand is that the MRD function of the associated demand distribution has a unique fixed point. If the expected demand has increasing price elasticity and eventually becomes elastic then such a fixed point exists and is unique. In terms of the demand distribution this is equivalent to the property that $\ell(p)$ is decreasing and eventually becomes less than 1. The derivation of necessary and sufficient conditions for the unimodality of the expected revenue function is the main result of Section 2 and is formally established in Theorem 2.3.

An immediate implication of this result is that markets with increasing price elasticity of expected demand can be modelled via distributions that satisfy the *decreasing generalized mean residual demand* (DGMRD) property. As mentioned above, if demand uncertainty is exogenous and corresponds to the buyer's valuation for a single product unit, increasingly elastic markets are described by distributions with *increasing generalized failure rate* (IGFR), see [29] and [50]. In Section 2.1, we formulate this as

¹For one of our results, Theorem 2.3, we will also require that $\mathbb{E}\alpha^2$ is also finite. However, unless stated otherwise, we do not make this assumption.

a subcase of the current problem. To further elaborate on their connection to the present setting, we analyze the relationship of IGFR and DGMRD distributions and study their properties. In Theorem 3.1, we provide an alternative proof to the well known fact (see [5, 24] that DGMRD distributions generalize the IGFR distributions and establish that the converse is also true if the MRD function is log-convex. A commonly used distribution that is DGMRD but not IGFR is the Birnbaum-Saunders distribution for specific values of its parameters, cf. Example 3.2.

DGMRD distributions arise naturally in economic applications as mixtures of (possibly IGFR) distributions. In particular, they provide the possibility to study distributions defined over disjoint, continuous intervals and thus, provide a useful generalization over IGFR distributions for practical pricing scenarios². Since IGFR distributions are restricted to continuous intervals, this property can be exploited to deal with demand distributions that are concentrated around several distinct levels, such as low and high or low, high and intermediate demand. This allows the study of multiple scenarios in the same model to account for the probability of demand shocks triggered by unpredictable catastrophic events, technological innovations or abrupt changes in consumers' brand preferences [39, 35, 3]. Specifically, a seller may encounter a demand distribution that is concentrated with high probability over a connected interval - main scenario - and with lower probabilities over extreme, but smaller intervals, that correspond to less likely, but very high or very low demand realizations. In general, dropping the requirement of a connected interval allows for greater flexibility to the theoretical modelling of situations that arise in common business practice [52]. From a technical perspective, the current analysis retains only the minimum requirement that F is continuous. This is satisfied as long as the distribution of the random demand is atomless, i.e., as long as there do not exist single points with positive probability, even if the distribution is supported over disjoint intervals³.

We proceed with the study of moment and closure properties of DGMRD distributions that are useful in economic modelling. In Theorem 3.4, we show that the moments of DGMRD distributions with unbounded support are linked to their limiting behavior at infinity. Specifically, if the GMRD function tends to $c \geq 0$ as $p \to +\infty$, then for any n > 0, its (n+1)-th moment is finite if and only if c < 1/n. This implies, that markets with increasing and eventually elastic demand, i.e., $\ell(p) < 1$ for every p sufficiently large, correspond to DGMRD distributions with finite second moment. Hence, Theorem 3.4 allows the formulation of a technical condition as a moment condition. In [31], we show that in the equilibrium analysis of horizontal competition, the number n of competitors imposes a finiteness condition on the n-th moment of the distribution. In Theorem 3.5, we study the relationship in the limiting behavior of the GMRD and GFR functions and link Theorem 3.4 to Theorem 2 of [28]. In sum, Theorems 3.1 and 3.5 along with Examples 3.2 and 3.3 establish the relationship and highlight the differences between the DGMRD and IGFR classes of distributions.

Finally, we examine closure properties of the DGMRD and of the smaller decreasing MRD (DMRD) class of distributions, and compare our findings with [42] and [2]. Such properties are relevant for the modelling of economic applications in which the potential seller updates her information about the demand distribution, aggregates different demands, recestimates her expectations about the demand or gains access to more concrete information. In mathematical terms, these actions are expressed via increasing or decreasing transformations, convolutions and shifting, cf. Theorem 4.1 and Corollary 4.2 or scale transformations and truncations, cf. Theorem 4.3. We conclude our presentation with a discussion of the limitations of the current results along wih open questions in Section 5.

1.3 Related Literature

The MRD and GMRD functions have been studied in [20] and [18] and more recently in the survey of [1] in the context of reliability and statistical analysis with scarce references to economic applications. In revenue management, the MRD and GMRD functions naturally arise in problems with demand uncertainty. [38, 37, 47, 48, 43], and references cited therein, study the tail of the distribution of the source of uncertainty, see e.g., [47], Lemma 1 and [48], equation (2). In all these cases, the use of the currently defined GMRD function aids for a more succinct representation and the DGMRD condition provides a potential technical condition for refinement of the respective results. Similar (unimodality and elasticity) conditions are studied in [7, 25, 36] and, in a spirit more similar to ours, in [28, 50] and [2]. Questions that deal with demand uncertainty are formulated in [11] and [10]. Their findings shed

²Discrete IGFR distributions offer another possibility to study such cases [2].

³In technical terms, this means that they analysis does not require F to be absolutely continuous, i.e., to possess a density f = F'. In fact, the analysis extends even to singular distributions but since such examples are not relevant for economic applications, we defer their discussion in a different context, see [30].

new light on the exact trade-off between generality of technical assumptions on the demand distribution and limitations on the demand curve. In particular, both papers provide novel perspectives on the microfoundations of the linear demand model – e.g., as a good approximation of various demand curves – and, thus, justify its use in a wider (than previously thought) spectrum of real-life applications.

In [32], we study the problem of monopoly pricing under demand uncertainty in a vertical market. First, we recover the present expression for the price elasticity of expected demand and the same unimodality conditions in a relatively more general setting. Unlike the current technical treatment, we then turn to the effects on optimal pricing of the various market characteristics, as expressed by features of the demand distribution. They key insight is that the present characterization of the seller's optimal price via the MRD function, allows for the application of the theory of stochastic orderings, [45, 26]. This leads to a diverse comparative statics analysis on the various demand features that challenges existing insights about the effects of market size, demand transformations and demand variability on monopoly pricing. Under various perspectives, demand uncertainty in supply chains (verticl markets) is also studied by [15, 34, 51] and [33] for more general distributions (i.e., beyond the linear model), but typically, under the more restrictive IFR assumption on the demand distribution.

2 Unimodality of the seller's revenue function: the DGMRD property

Our goal in this Section is to establish necessary and sufficient conditions for the unimodality of the seller's revenue function. This is the statement of Theorem 2.3, which crucially relies on the expression of the price elasticity of expected demand via the generalized mean residual demand (GMRD) function which is derived next. To that end, we first express (2) in terms of the MRD function m (p). Under mild analytical assumptions on $D(p \mid \alpha)$, we have that $\frac{d}{dp}\mathbb{E}(D(p \mid \alpha)) = \mathbb{E}\left(\frac{\partial}{\partial p}D(p \mid \alpha)\right)$, [17]. However, in the specific case that $D(p \mid \alpha) = (\alpha - p)_+$, this can be derived in a straightforward way as shown in Lemma 2.1.

Lemma 2.1. If α is a non-negative random variable with finite expectation $\mathbb{E}\alpha < +\infty$ and continuous distribution function F, then $\frac{d}{dp}\mathbb{E}(\alpha - p)_+ = \mathbb{E}\left(\frac{\partial(\alpha - p)_+}{\partial p}\right) = -\bar{F}(p)$ for any p > 0.

Proof. Let $K_h(\alpha) := -\frac{1}{h} \left[(\alpha - p - h)_+ - (\alpha - p)_+ \right]$ and take h > 0. Then, $K_h(\alpha) = \mathbf{1}_{\{\alpha > p + h\}} + \frac{\alpha - p}{h} \mathbf{1}_{\{p < \alpha \le p + h\}}$ and therefore $\lim_{h \to 0+} K_h(\alpha) = \mathbf{1}_{\{\alpha > p\}}$. Since $0 \le K_h(\alpha) \le 1$ for all α , the dominated convergence theorem implies that $\lim_{h \to 0+} \mathbb{E}(K_h(\alpha)) = P(\alpha > p)$. In a similar fashion, one may show that $\lim_{h \to 0-} \mathbb{E}(K_h(\alpha)) = P(\alpha \ge p)$. Since the distribution of α is non-atomic, $P(\alpha > p) = P(\alpha \ge p)$ and hence, $\lim_{h \to 0} \mathbb{E}(K_h(\alpha)) = \bar{F}(p)$. By the definition of $K_h(\alpha)$, it follows that $\lim_{h \to 0} \mathbb{E}(K_h(\alpha)) = -\frac{d}{dp} \mathbb{E}(\alpha - p)_+$, which concludes the proof.

Using Lemma 2.1, the following formulation of (2) is now immediate.

Lemma 2.2. In the linear demand case $D(p \mid \alpha) = (\alpha - p)_+$, the seller's first order condition, (2), can be written as

$$p = m(p) \tag{4}$$

where m(p) denotes the MRD function of the demand distribution.

Proof. Since $(\alpha - p)_+$ is non-negative, we may write

$$\mathbb{E}\left(\alpha - p\right)_{+} = \int_{0}^{\infty} P\left(\left(\alpha - p\right)_{+} > u\right) du = \int_{p}^{\infty} \bar{F}\left(u\right) du,$$

for $0 \le p < H$, see [8]. Using (3), we thus, have $\mathbb{E}(\alpha - p)_+ = \mathrm{m}(p) \bar{F}(p)$ and (2) takes the form $p = \mathrm{m}(p)$.

From the buyer's revenue maximization perspective, we are interested in conditions for the existence and uniqueness of solutions of (4). To study this problem, we define the *generalized mean residual demand (GMRD)* function

$$\ell(p) := \frac{\mathrm{m}(p)}{p} = \frac{1}{p\bar{F}(p)} \int_{p}^{+\infty} \bar{F}(u) \,\mathrm{d}u \tag{5}$$

for all 0 . We say that a random variable <math>D has the DGMRD property, if $\ell(p)$ is non-increasing in p for 0 . While the MRD function at a point <math>p expresses the expected additional demand given that current demand has reached (or exceeded) the threshold p, the GMRD function expresses the corresponding expected additional demand as a percentage of the current demand. From an economic perspective, $\ell(p)$ has an appealing interpretation, since it is the inverse of the price elasticity of the expected demand, $\varepsilon(p) := -p \cdot \frac{\mathrm{d}}{\mathrm{d}p} \mathbb{E}\left(D(p \mid \alpha)\right) / \mathbb{E}\left(D(p \mid \alpha)\right)$,

$$\ell(p) = \frac{\mathrm{m}(p)}{p} = \left(\frac{\bar{F}(p)}{\mathrm{m}(p)\bar{F}(p)} \cdot p\right)^{-1} = \varepsilon(p)^{-1} \tag{6}$$

Thus, demand distributions with the DGMRD property precisely capture markets of goods with increasing price elasticity of expected demand. Moreover, together with (4), (6) implies that the seller's revenue is maximized at prices p^* with unitary price elasticity of expected demand. In non-trivial, realistic problems, demand eventually becomes elastic, see also [28]. Accordingly, let $p_1 := \sup\{p \ge 0 : \ell(p) \ge 1\}$ and assume that $p_1 < +\infty$ or equivalently that the price elasticity of expected demand, eventually becomes greater than 1. For a continuous distribution F with finite expectation $\mathbb{E}\alpha$, such that F(0) = 0, we have that $m(0) = \mathbb{E}\alpha > 0$ and hence, $p_1 > 0$. Combining the above, we obtain necessary and sufficient conditions for the unimodality of the seller's revenue function R(p), or equivalently for the existence and uniqueness of a solution of (4).

Theorem 2.3. Suppose that α is a random variable with continuous distribution F, F(0) = 0, and finite expectation, such that $p_1 < +\infty$. The seller's revenue function $R(p) = p\mathbb{E}(\alpha - p)_+$ is maximized at all points p^* with unitary elasticity of expected demand, i.e., at all points p^* that satisfy $\ell(p) = 1$ or equivalently, $p^* = m(p^*)$. If $\ell(p)$ is strictly decreasing, then a fixed point p^* exists and is unique.

Proof. To establish the first part, it remains to check that any point satisfying (4) corresponds to a maximum under the assumption that $\ell(p)$ is strictly decreasing. Clearly, $\ell(p)$ is continuous and since $\mathrm{m}(0) = \mathbb{E}\alpha < +\infty$, we have that $\lim_{p\to 0^+} \ell(p) = +\infty$. Hence, for values of p close to 0, demand is inelastic and the seller's revenue increases as prices increase. However, the limiting behavior of $\ell(p)$ as p approaches H from the left may vary, depending on whether H is finite or not. If H is finite, i.e., if the support of α is bounded, then $\lim_{p\to H^-} \ell(p) = 0$. Hence, in this case, demand eventually becomes elastic and a critical point $p^* \in (0,H)$ that maximizes R(p) exists without any further conditions. The assumption that $\ell(p)$ is strictly decreasing, establishes the uniqueness of p^* . If $H = +\infty$, then an optimal solution p^* may not exist because the limiting behavior of $\mathrm{m}(p)$, as $p\to +\infty$, may vary, see e.g., the Pareto distribution in Example 3.6. However, under the assumption that $\ell(p)$ is strictly decreasing and that $p_1 < +\infty$, such a critical p^* exists and is unique.

Remark 2.4. The assumption $p_1 < +\infty$ is equivalent to the condition that the distribution of α has finite second moment. Indeed, as we show in Theorem 3.4, if the support of α is unbounded, and $\ell(p)$ is decreasing, then, $\lim_{p \to +\infty} \ell(p) < 1$ if and only if $\mathbb{E}\alpha^2$ is finite. The assumption of strict monotonocity eliminates intervals with m(p) = p, in which multiple consecutive solutions occur. However, it may be relaxed to weak monotonicity without significant loss of generality. This relies on the explicit characterization of distributions with MRD functions that contain linear segments which is given in Proposition 10 of [20]. Namely, m(p) = p on some interval $J = [a, b] \subseteq [L, H]$ if and only if $\bar{F}(p) p^2 = \bar{F}(a) a^2$ for all $p \in J$. If J is unbounded, this implies that α has the Pareto distribution on J with shape parameter 2. In this case, $\mathbb{E}\alpha^2 = +\infty$, see Example 3.6, which is precluded by the requirement that $p_1 < +\infty$. Hence, to replace strict by weak monotonicity, it suffices to exclude distributions that contain intervals $J = [a, b] \subseteq [L, H]$ with $b < +\infty$ in their support, for which $\bar{F}(p) p^2 = \bar{F}(a) a^2$ for all $p \in J$.

2.1 Special Case: Uncertain Reservation Price with Single Product Unit

The case in which uncertainty corresponds to the buyer's valuation, see [28] and [54], can be derived as a subcase of (2). In particular, assume that the seller posts a price p and the buyer's reservation price is α which is randomly drawn from a distribution F. If $\alpha \geq p$, then the buyer buys one unit of the product, otherwise she does not buy. This implies that $D(p \mid \alpha) = \mathbf{1}\{p \leq \alpha\}$ and hence, that $\mathbb{E}(D(p \mid \alpha)) = \bar{F}(p)$. In this case and under the assumption that F is absolutely continuous, with F' = f, (2) takes the form ph(p) = 1, for p < H, where $h(p) := f(p)/\bar{F}(p)$ is the hazard rate function of α . [27, 29] and [50] define g(p) := ph(p) as the generalized failure rate (GFR) function of α and show that if α has the increasing generalized failure rate (IGFR) property, i.e., if g(p) is non-decreasing in p for p < H, and if g(p) eventually exceeds 1, then the seller's optimal price exists and is unique. The

GFR function, g(p), corresponds to the price elasticity of demand and hence the assumptions that g(p) is increasing and eventually exceeds 1 capture the economic intuition of increasing and eventually elastic demand. Similarly to Theorem 2.3, the optimal seller's price p^* coincides with the point of unitary price elasticity, i.e., $g(p^*) = 1$.

The GFR function was introduced in economic applications by [46], who used it to model income distributions. It was further studied in the same context by [4] and [5] who provide an alternative definition of the IGFR property without requiring the existence of a density. In the context of revenue management, properties of IGFR distributions have been studied by [53], [42], [28] and [2].

3 Properties of DGMRD Distributions

Section 2 motivates the study of DGMRD distributions as class of distributions that arise naturally in a seller's pricing optimization problem when the seller is facing a linear stochastic demand. It turns out, that the class of DGMRD distributions is general enough to include as a subclass the IFR, DMRD and IGFR distributions that are widely used in revenue management applications. This statement along with several analytical and closure properties of the DGMRD distributions are established next.

For the remaining part, let $X \sim F$ be a non-negative random variable, with support in L, H as in Section 1, continuous distributions function F, tail $\bar{F} := 1 - F$ and finite expectation $\mathbb{E}X < +\infty$. Let $\mathrm{m}(x)$ denote the MRD function of X, as defined in (3), and $\ell(x)$ denote the GMRD function of X, as defined in (5). We say that distribution X has the decreasing MRD (DMRD) property, or simply that X is DMRD, if $\mathrm{m}(p)$ is non-increasing in p for p < H. If additionally, X is an absolutely continuous random variable with F' = f almost everywhere, for some density function f, one can easily verify that the derivative $\mathrm{m}'(p)$ exists and is given by

$$\mathbf{m}'(p) = \mathbf{h}(p)\mathbf{m}(p) - 1 \tag{7}$$

where $h(p) = f(p)/\bar{F}(p)$ denotes the hazard rate function of X, see e.g., [9].

3.1 The DGMRD and IGFR Classes of Distributions

To compare the IGFR and DGMRD classes, we restrict attention to non-negative, absolutely continuous random variables. We, then have

Theorem 3.1. If X is a non-negative, absolutely continuous random variable, with $\mathbb{E}X < +\infty$, then (i) If X is IGFR, then X is DGMRD.

(ii) If X is DGMRD and m(x) is log-convex, then X is IGFR.

Part (i) of Theorem 3.4, has been already been stated by [5] and [24]. To derive an alternative proof of part (i) and to establish part (ii) of Theorem 3.1, we will use the notions of stochastic orderings, see [45] or [6]. Let X_i be random variables with distribution, failure rate and MRD functions denoted by F_i , h_i and m_i respectively, for i = 1, 2. X_1 is said to be smaller than X_2 in the usual stochastic order, denoted by $X_1 \leq_{\text{st}} X_2$, if $F_2(x) \leq F_1(x)$ for all $x \in \mathbb{R}$. Similarly, X_1 is said to be smaller than X_2 in the failure or hazard rate order, denoted by $X_1 \leq_{\text{hr}} X_2$, if $h_2(x) \leq h_1(x)$ for all $x \in \mathbb{R}$. Finally, X_1 is said to be smaller than X_2 in the mean residual life order, denoted by $X_1 \leq_{\text{mrl}} X_2$, if $m_1(x) \leq m_2(x)$ for all $x \in \mathbb{R}$.

Proof of Theorem 3.1. By Theorem 1 of [28], X is IGFR if and only if $X \leq_{\operatorname{hr}} \lambda X$ for all $\lambda \geq 1$. By Theorem 2.A.1 of [45], if $X \leq_{\operatorname{hr}} \lambda X$, then $X \leq_{\operatorname{mrl}} \lambda X$. Now, $\operatorname{m}_{\lambda X}(x) = \lambda \cdot \operatorname{m}(x/\lambda)$. Hence, for $\lambda \geq 1$, $X \leq_{\operatorname{mrl}} \lambda X$ is by definition equivalent to $\operatorname{m}(x) \leq \operatorname{m}_{\lambda X}(x)$ for all x > 0, which in turn is equivalent to $\ell(x) \leq \ell(x/\lambda)$ for all x > 0. As this holds for any $\lambda \geq 1$, the last inequality is equivalent to $\ell(x)$ being decreasing, i.e., to X being DGMRD.

To prove the second part of the Theorem, it suffices to show that $m(x)/m_{\lambda X}(x)$ is increasing in x, for 0 < x < H and all $\lambda \ge 1$. Indeed, if this is the case, Theorem 2.A.2 of [45] implies that $X \le_{\mathrm{mrl}} \lambda X$ for all $\lambda \ge 1$ is equivalent to $X \le_{\mathrm{hr}} \lambda X$ for all $\lambda \ge 1$, which as we have seen, is equivalent to X being IGFR. Since $m_{\lambda X}(x) = \lambda m(x/\lambda)$ and m(x) is differentiable, $m(x)/m_{\lambda X}(x)$ is increasing in $x \in (0, H)$ for all $\lambda \ge 1$ if and only if $\frac{\mathrm{d}}{\mathrm{d}x}\left(\frac{m(x)}{\lambda m(x/\lambda)}\right) \ge 0$, for all $\lambda \ge 1$, i.e., if and only if $\frac{m'(x)}{m(x)} \ge \frac{m'(x/\lambda)}{\lambda m(x/\lambda)}$, for all $\lambda \ge 1$. This is equivalent to $\frac{\mathrm{d}}{\mathrm{d}x}\ln(m(x))$ being increasing in x, i.e., to m(x) being log-convex.

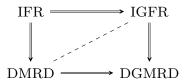


Figure 1: Relationship between the IFR, IGFR, DMRD and DGMRD classes of distribution. The IFR property implies both the IGFR and the DMRD properties, which in turn both imply the DGMRD property. All inclusions are proper. The DMRD property neither implies nor is implied by the IGFR property (in the general case), however the IGFR property seems more inclusive in terms of families of distributions that are useful in pricing applications. Finally, Theorem 3.1-(ii) provides a (rather restrictive) condition under which a DGMRD distribution is also IGFR.

Based on the proof of Theorem 3.1, a DGMRD random variable X is not IGFR if there exists $\lambda \geq 1$ such that X is smaller than λX in the mean residual life order but not in the hazard rate order. Although more involved, the present derivation of part (i) utilizes the characterization of both IGFR and DGMRD in terms of stochastic orderings $- \leq_{\rm hr}$ for IGFR and $\leq_{\rm mrl}$ for DGMRD - and thus, points to the sufficiency condition of part (ii). Specifically, in view of the proof of part (i), the proof of part (ii) reduces to finding conditions, under which, the mean residual life order implies the hazard rate order. Such conditions are provided in Theorem 2.A.2 of [45]. However, as [45] already point out, the condition of log-convexity is restrictive and indeed there are many distributions with log-concave MRD function that are nevertheless IGFR. Hence, it would be of interest to obtain part (ii) of Theorem 3.1 under a more general condition.

Conceptually, the GFR and GMRD functions differ in the same sense that the FR and MRD functions do. Namely, while the GFR function at a point x provides information about the instantaneous behavior of the distribution just after point x, the GMRD function provides information about the entire expected behavior of the distribution after point x. As the IGFR is trivially implied by the IFR property, the same holds for the DGMRD and DMRD properties. The relationships between all four classes are shown in Figure 1. The IGFR property does not imply, nor is implied by the DMRD property. However, the former seems more inclusive than the latter, cf. [1], Table 3 and [2], Table 1. Conversely, DMRD distributions that are not IGFR can be constructed by considering random variables without a connected support. This relies on the observation that if a distribution X is IGFR, then its support must be an interval, see [29]. However, it remains unclear whether or not, the DMRD property implies the IGFR property when attention is restricted to absolutely continuous random variables with connected support. A commonly used distribution that is DGMRD but not IGFR is the Birnbaum-Saunders distribution.

Example 3.2 (Birnbaum-Saunders distribution). The Birnbaum-Saunders (BS) distribution, which is extensively used in reliability applications, see [23], provides an example of a random variable which is DGMRD but not IGFR for certain values of its parameters. The pdf of X is

$$f(x) = \frac{1}{2ax\sqrt{2\pi}} \left(\sqrt{\frac{x}{\beta}} + \sqrt{\frac{\beta}{x}} \right) \exp\left(-\frac{1}{2a^2} \left(\sqrt{\frac{x}{\beta}} - \sqrt{\frac{\beta}{x}} \right)^2 \right), \quad \text{for } x > 0,$$

where a>0 is the shape parameter and $\beta>0$ is the scale parameter. In particular, let $X\sim \mathrm{BS}$ with parameters a=6 and $\beta=5$. Using the formula for f(x), Figure 2 can be obtained numerically. Implementing the BS distribution for different β and γ , shows that, unlike other distribution families, as e.g., the Gamma or Beta, the shapes of the GFR and GMRD functions of the BS distribution depend largely on the exact values of its parameters. For different values of its parameters, the BS distribution has either increasing or bathtub-shaped (first decreasing and then increasing) MRD function, [49].

3.2 Mixtures of DGMRD Distributions over Disjoint Intervals

As mentioned above, IGFR random variables must have a connected support. Under certain circumstances, this property poses restrictive limitations in economic modelling. For instance, when a seller is uncertain about the exact support of the demand, their belief can be naturally expressed as a mixture of two or more distributions over disjoint intervals. In this case, even if each individual distribution is IGFR, their mixture is certainly not. In this respect, the DGMRD property is more promising, since mixtures of IGFR distributions may still be DGMRD. However, in general, different mixtures of IGFR

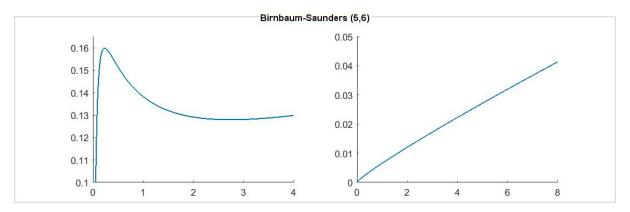


Figure 2: Birnbaum-Saunders distribution for $a=6,\beta=5$. The GFR function (left panel) is not monotone increasing in contrast to the price elasticity of expected demand (right panel) which is the inverse of the GMRD function.

distributions may or may not be DGMRD even if the only difference is in the mixing weights. Such a case is illustrated in Example 3.3.

Example 3.3 (Mixture of Uniform distributions on disjoint intervals). Let U(L, H) denotes the uniform distribution on (L, H) and let $X_1 \sim U(1, 2)$ with cdf F_1 and $X_2 \sim U(3, 4)$ with cdf F_2 . Further, let X_λ with cdf $F_\lambda = \lambda F_1 + (1 - \lambda) F_2$ for $\lambda \in (0, 1)$ describe the seller's belief about the demand. Both X_1, X_2 are IFR, hence IGFR, DMRD and DGMRD. The support of X_λ is not connected, hence X_λ is not IGFR for $0 < \lambda < 1$. Contrarily, the GMRD ℓ_λ of X_λ is given by

$$\ell_{\lambda}(x) = \begin{cases} \lambda \ell_{1}(x) + (1 - \lambda) \ell_{2}(x), & 0 < x \le 1\\ \frac{\lambda (2 - x) \ell_{1}(x) + (1 - \lambda) \ell_{2}(x)}{\lambda (2 - x) + (1 - \lambda)}, & 1 \le x \le 2\\ \ell_{2}(x), & 2 \le x < 4 \end{cases}$$

Hence, $\ell_{\lambda}(x)$ is decreasing for $x \notin [1,2]$. For $x \in [1,2]$, a direct substitution shows that $\ell_{1/4}(x)$ is decreasing over [1,2], hence $X_{1/4}$ is DGMRD, while $\ell_{3/4}(x)$ is first decreasing and then increasing, as shown in Figure 3 and hence $X_{3/4}$ is not DGMRD.

Due to the importance of mixtures of distributions in economic applications, the derivation of conditions under which mixtures of IGFR (or DGMRD) distributions remain DGMRD is an interesting open question. Formally, this question can be formulated as follows. Consider a finite set of probability density functions (pdfs) $f_1(x), \ldots, f_n(x)$ and/or corresponding cumulative distribution functions (cdfs) $F_1(x), \ldots, F_n(x)$ and weights w_1, \ldots, w_n such that $w_i \geq 0$ for $i = 1, \ldots, n$ and $\sum_{i=1}^n w_i = 1$. Then, the pdf f(x) and the cdf F(x) of the mixture distribution can be represented as a convex combination of the individual pdfs or cdfs, respectively, as follows

$$f(x) := \sum_{i=1}^{n} w_i f_i(x), \qquad F(x) := \sum_{i=1}^{n} w_i F_i(x)$$

A particular instantiation of the above that covers a broad range of economic applications is to consider three cdfs with disjoint support that correspond to low, modal and high demand realizations, respectively. Using the notation l, m, h to denote the respective weights, with l + m + h = 1, the resulting demand distribution takes the form $F = lF_1 + mF_2 + hF_3$. Example 3.3 demonstrates that even in the simplest possible case of two different mixtures of two IFR distributions, the resulting distribution may or may not be DGMRD, even if the only difference between the two mixtures is in the weights. Accordingly, the derivation of necessary and/or sufficient conditions under which such mixtures retain the DGMRD property, i.e., the derivation of closure properties under mixtures of the DGMRD class of distributions, remains an interesting open question. In a related study that may prove useful in this direction, [41] confirm that mixtures of standard IFR (and hence DGMRD) distributions, e.g., exponential, may not be DGMRD (it may be bathtub-shaped), and derive sufficient conditions under which asymptotical monotonicity is retained.

3.3 Limiting Behavior & Moments of DGMRD Distributions

The moments of DGMRD distributions with unbounded support are closely linked with the limiting behavior of the GMRD function $\ell(x)$, as $x \to +\infty$.

Theorem 3.4. Let X be a non-negative DGMRD random variable with $\mathbb{E}X < +\infty$ and $\lim_{x \to +\infty} \ell(x) = c$. If $\beta > 0$, then $c < \frac{1}{\beta}$, if and only if $\mathbb{E}X^{\beta+1} < +\infty$. In particular, c = 0 if and only if $\mathbb{E}X^{\beta+1} < +\infty$ for every $\beta > 0$.

For the proof of Theorem 3.4, we utilize the theory of regularly varying distributions, see [16, 20] and [19]. First, observe that if X is a non-negative random variable, then by a simple change of variable, one may rewrite⁴ $\ell(x)$ in (5) as $\ell(x) = \int_1^{+\infty} \frac{\bar{F}(ux)}{\bar{F}(x)} du$. Since we have assumed that $\mathbb{E}X < +\infty$, $\ell(x)$ is well defined. We say that \bar{F} is regularly varying at infinity with exponent $\rho \in \mathbb{R}$, if $\bar{F}(ux)/\bar{F}(x) \to u^{\rho}$ for all $u \geq 0$ as $x \to +\infty$. In this case, we write $\bar{F} \in \mathcal{RV}(\rho)$. If $\bar{F}(ux)/\bar{F}(x) \to \infty$ for 0 < u < 1 and $\bar{F}(ux)/\bar{F}(x) \to 0$ for u > 1 as $x \to +\infty$, then we say that \bar{F} is rapidly varying at infinity with exponent $-\infty$ or simply that \bar{F} is rapidly varying, in symbols $\bar{F} \in \mathcal{RV}(-\infty)$. If $\bar{F} \in \mathcal{RV}(\rho)$ with $\rho \in \mathbb{R}$, then we can write \bar{F} as $\bar{F}(u) = u^{\rho} Z(u)$ where Z is regularly varying at in

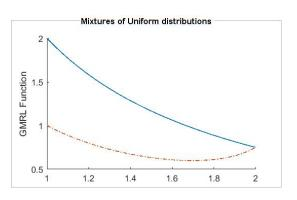


Figure 3: The GMRD function of X_{λ} for $\lambda = 1/4$ (solid) and $\lambda = 3/4$ (dotted).

 $F\left(u\right)=u^{\rho}Z\left(u\right)$, where Z is regularly varying at infinity with exponent $\rho=0$. In this case, we say that Z is slowly varying at infinity and write $Z\in\mathcal{SV}$. [16], see Section VIII.8, shows that if $Z\left(u\right)>0$ and $Z\in\mathcal{SV}$, then the integral $\int_{0}^{+\infty}u^{\rho}Z\left(u\right)\mathrm{d}u$ is convergent for $\rho<-1$ and divergent for $\rho>-1$. We are now ready to prove Theorem 3.4.

Proof of Theorem 3.4. Let c>0. Then, the convergence of $\ell(x)$ to some $c\in(0,+\infty)$ is equivalent to \bar{F} being regularly varying at infinity with exponent $-1-\frac{1}{c}$, in symbols $\bar{F}\in\mathcal{RV}\left(-1-\frac{1}{c}\right)$, see Proposition 11(b) of [20]. Hence, there exists a function $Z\in\mathcal{SV}$, such that $\bar{F}(x)=x^{-1-\frac{1}{c}}Z(x)$. Since X is non-negative, this implies that for any $\beta>0$, we may write $\mathbb{E}X^{\beta+1}=\int_0^{+\infty}(\beta+1)u^\beta\bar{F}(u)\,\mathrm{d}u=(\beta+1)\int_0^{+\infty}u^{\beta-1-\frac{1}{c}}Z(u)\,\mathrm{d}u$. Using [16], the latter integral converges for $\beta<\frac{1}{c}$ and diverges for $\beta>\frac{1}{c}$. For $c=\frac{1}{\beta}$, we employ the approach of [28] and compare X with a random variable $Y\sim\mathrm{Pareto}\,(1,\beta+1)$, where 1 is the location parameter and $\beta+1$ the shape parameter. In this case $m_Y(x)=x/\beta$ and $\mathbb{E}Y^{\beta+1}=+\infty$, which may be used to conclude that $\mathbb{E}X^{\beta+1}=+\infty$ as well. To see this, observe that since $\ell(x)$ is decreasing to $1/\beta$ by assumption, we have that $m_X(x)\geq x/\beta=m_Y(x)$ and hence $Y\preceq_{\mathrm{mrl}} X$. Moreover, $\frac{m_Y(x)}{m_X(x)}=\frac{1}{\beta}\cdot\frac{1}{\ell(x)}$, which by assumption increases in x for all x>0. This implies that Y is smaller than X in the hazard rate order, see Theorem 2.A.2 of [45], and hence also in the usual stochastic order, i.e., $Y\preceq_{\mathrm{st}} X$. Hence, $\mathbb{E}X^{\beta+1}\geq \mathbb{E}Y^{\beta+1}=+\infty$.

If c=0, then $\bar{F}(x)$ is rapidly varying with exponent $-\infty$, i.e., $\bar{F} \in \mathcal{RV}(-\infty)$, see Proposition 11(c) of [20]. It is known, see [14], that all moments of rapidly varying distributions are finite. Conversely, if $\mathbb{E}X^{\beta+1} < +\infty$ for every $\beta > 0$, then it is a straightforward implication that c=0.

Theorem 3.4 can be compared with Theorem 2 of [28], who states an analogous result for IGFR distributions. Theorem 3.5 establishes the link between the two.

Theorem 3.5. Let X be an absolutely continuous, non-negative random variable with unbounded support and $\mathbb{E}X < +\infty$. If $\lim_{x \to +\infty} g(x)$ exists and is equal to κ with $\kappa > 1$ (possibly infinite), then

$$\lim_{x \to +\infty} \ell(x) = 1/(\kappa - 1) \tag{8}$$

Proof. Since $\mathbb{E}X < +\infty$, both $\lim_{x \to +\infty} \int_x^{+\infty} \bar{F}(u) du$ and $\lim_{x \to +\infty} x \bar{F}(x)$ are equal to 0. To compute $\lim_{x \to +\infty} \ell(x)$ we use L'Hôpital's rule. We have that $\frac{\mathrm{d}}{\mathrm{d}x} \int_x^{+\infty} \bar{F}(u) du = -\bar{F}(x)$ and $\frac{\mathrm{d}}{\mathrm{d}x} \left(x \bar{F}(x) \right) = -\bar{F}(x)$

⁴By differentiating this expression, provided that F' = f almost everywhere, one obtains an alternative straightforward proof that IGFR implies DGMRD.

 $\bar{F}(x)(1-g(x))$. Hence, under the assumption that $\lim_{x\to+\infty} g(x) = \kappa$, we conclude that

$$\lim_{x \to +\infty} \ell(x) = \lim_{x \to +\infty} \frac{1}{g(x) - 1} = \frac{1}{\kappa - 1}.$$

The inverse relationship in the limiting behavior of $\ell(x)$ and g(x) in (8) is similar in flavor to equation (2.1) of [9]. In the case that $\kappa < +\infty$, Theorem 2 of [28] restricted to n > 1, follows from Theorems 3.1 and 3.4, and equation (8). This approach also covers the case $n = \kappa$, which is not considered in the proof by [28]. As for IGFR distributions, the Pareto distribution provides a limiting case between decreasing and increasing GMRD distributions, since it is the unique distribution with constant GMRD function.

Example 3.6 (Pareto distribution). Let X be Pareto distributed with pdf $f(x) = kL^kx^{-(k+1)}\mathbf{1}_{\{L \leq x\}}$, and parameters L > 0 and k > 1 (for $0 < k \leq 1$ we get $\mathbb{E}X = +\infty$, which contradicts the basic assumptions of our model). To simplify, let L = 1, so that $f(x) = kx^{-k-1}\mathbf{1}_{\{1\leq x\}}$, $\bar{F}(x) = x^{-k}\mathbf{1}_{\{1\leq x\}}$, and $\mathbb{E}X = \frac{k}{k-1}$. The mean residual demand of X is given by $\mathbf{m}(x) = \frac{x}{k-1} + \frac{k}{k-1}(1-x)_+$ and, hence, is decreasing for x < 1 and increasing for $x \geq 1$. However, the GMRD function $\ell(x) = \frac{1}{k-1}$ is decreasing for 0 < x < 1 and constant for $x \geq 1$, hence, X is DGMRD. Similarly, for $1 \leq x$ the failure (hazard) rate $\mathbf{h}(x) = kx^{-1}$ is decreasing, but the generalized failure rate $\mathbf{g}(x) = k$ is constant and, hence, X is IGFR. In this case, the seller's payoff function, (1), becomes

$$R(x) = x \operatorname{m}(x) \bar{F}(x) = \begin{cases} x \left(\frac{k}{k-1} - x\right), & \text{if } 0 \le x < 1 \\ \frac{x^{2-k}}{(k-1)}, & \text{if } x \ge 1, \end{cases}$$

which diverges as $x \to +\infty$, for k < 2 and remains constant for k = 2. In particular, for $k \le 2$, the second moment of X is infinite, i.e., $\mathbb{E}X^2 = +\infty$, and also $\lim_{x \to +\infty} \ell(x) = \frac{1}{k-1} \ge 1$ and $\lim_{x \to +\infty} g(x) = k \le 2$, which agrees with Theorem 3.4. On the other hand, for k > 2, there exists a unique fixed point $x^* = \frac{k}{2(k-1)}$, as expected.

4 Closure Properties of the DGMRD Class of Distributions

[42] and [2] study closure properties of the IFR and IGFR classes under operations that involve continuous transformations, truncations, and convolutions. Such operations are important in economic applications, as they can be used to model changes or updates in the seller's beliefs (transformations and truncations) or aggregation of demands from different markets (convolutions). Resembling the IFR when compared to the IGFR class, the DMRD class exhibits better closure properties than the DGMRD class.

Theorem 4.1. Let X be a non-negative, absolutely continuous, DMRD random variable and let ϕ : $\mathbb{R}_+ \to \mathbb{R}_+$ be a strictly increasing, concave and differentiable function. Then, $Y := \phi(X)$ is DMRD.

Proof. Let F denote the cdf of X, f its pdf and h its hazard rate. Then, for y > 0, $F_Y(y) = F\left(\phi^{-1}(y)\right)$ and $f_Y(y) = f\left(\phi^{-1}(y)\right) \frac{1}{\phi'(\phi^{-1}(y))}$, where ϕ^{-1} denotes the inverse of ϕ . Hence $m_Y(y) = \left(\bar{F}\left(\phi^{-1}(y)\right)\right)^{-1} \cdot \int_{y}^{+\infty} \bar{F}\left(\phi^{-1}(u)\right) du = \left(\bar{F}\left(\phi^{-1}(y)\right)\right)^{-1} \cdot \int_{\phi^{-1}(y)}^{+\infty} \bar{F}\left(u\right) \phi'\left(u\right) du$. By (7), and since $h_Y(y) = h\left(\phi^{-1}(y)\right) \cdot \frac{1}{\phi'(\phi^{-1}(y))}$, we conclude that $m_Y'(y) = h\left(\phi^{-1}(y)\right) \cdot \left(\bar{F}\left(\phi^{-1}(y)\right)\right)^{-1} \cdot \int_{\phi^{-1}(y)}^{+\infty} \bar{F}\left(u\right) \frac{\phi'(u)}{\phi'(\phi^{-1}(y))} du - 1$. Concavity of ϕ implies that for $u > \phi^{-1}(y)$, $\frac{\phi'(u)}{\phi'(\phi^{-1}(y))} \le 1$. Thus, $m_Y'(y) \le h\left(\phi^{-1}(y)\right) m\left(\phi^{-1}(y)\right) - 1 = m'\left(\phi^{-1}(y)\right) \le 0$, since m(y) is decreasing by assumption.

Hence, the class of absolutely continuous, DMRD random variables is closed under strictly increasing, differentiable and concave transformations. By Theorem 4.1, it is immediate that

Corollary 4.2. Let X be a non-negative, absolutely continuous, DMRD random variable. Then, (i) for any $\alpha > 0$ and $\beta \in \mathbb{R}$, $\alpha X + \beta$ is DMRD, (i.e., the DMRD class is closed under positive scale transformations and shifting).

(ii) for any $0 < \alpha \le 1$, X^{α} is DMRD.

More results about the DMRD class can be found in [1, 26] and [45]. Turning to the DGMRD class, it is straightforward (thus omitted) to show that the DGMRD property is preserved under positive scale transformations and left truncations. For a random variable X with support inbetween L and H, and any $\alpha \in (L, H)$, the left truncated random variable X_{α} is defined as $X_{\alpha} = X1_{\{X > \alpha\}}$.

Theorem 4.3. Let X be a DGMRD random variable with support inbetween L and H with $0 \le L < H \le +\infty$. Then,

- (i) for any $\lambda > 0$, the random variable λX is DGMRD (i.e., the DGMRD class is closed under positive scale transformations).
- (ii) for any $\alpha \in (L, H)$, the left truncated random variable X_{α} has the same GMRD function as X on (α, H) . In particular, the DGMRD class is closed under left truncations.

In Proposition 1, [2] establish that IGFR distributions are closed under right truncations as well. It remains unclear whether DGMRD distributions are also closed under right truncations or not. On the other hand, as expected, the DGMRD class inherits some closure counterexamples from the IGFR class. [2] illustrate that the IGFR property is not preserved under shifting and convolutions. Both of their examples establish the same conclusions for the DGMRD property, as shown below.

Using their notation, the GMRD function of the Pareto distribution of the second kind (Lomax distribution) is $\ell(x) = \frac{1}{k-1} \left(\frac{B-A}{x} + 1 \right)$, for $x \ge A$, where A denotes the location parameter. Hence, when A = 0 (i.e., respectively) on $A \in B$, the CMRD is

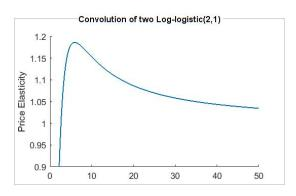


Figure 4: The price elasticity (inverse of the GMRD function) for the convolution of 2 standard Log-logistic (k=2) random variables.

when A=0 (i.e., no shift) or A < B, the GMRD is decreasing, whereas, for A > B, the GMRD function is increasing. Similar to the behavior exhibited by the GFR function, the GMRD function is constant for A=B, and, in particular for A=B=1, which corresponds to the standard Pareto distribution. To show that the IGFR class is not closed under convolution, [2] consider the sum of two log-logistic distributions. The log-logistic distribution is IGFR, and, hence, DGMRD. Using their formula for F, one may establish numerically that the price elasticity $\varepsilon(p) = \ell(p)^{-1}$ is first increasing and then decreasing, as can be seen in Figure 4.

5 Discussion: Summary, Limitations & Directions for Future Work

In this paper, we considered the revenue maximization problem of a seller in a market with linear stochastic demand. We expressed the price elasticity of expected demand in terms of the mean residual demand (MRD) function, cf. (3), of the demand distribution and characterized the seller's optimal prices as fixed points of the MRD function. This led to the description of markets with increasingly elastic demand purely in terms of the demand distribution and in turn, to a novel unimodality condition. Namely, the seller's optimal price in a linear stochastic market exists and is unique if the demand distribution has the decreasing generalized mean residual demand (DGMRD) property and finite second moment. Motivated by the fact that DGMRD distributions strictly generalize the widely used distributions with increasing generalized failure rate (IGFR), we then turned to the study of more technical, yet economically interpretable properties of DGMRD distributions.

While these findings expand our understanding on the distributions that are useful in economic applications, the DGMRD class has its own limitations. First, its applicability appears to be limited to the case of linear demand. However, the extensive use of the linear model in economic problems even as a meaningful approximation of general demand curves, cf. [11, 10] among others, and its detailed analysis via the currently derived technical results, cf. [32, 31], provide further support for the study of the DGMRD class of distributions. In any case, demonstrating the applicability of the DGMRD property beyond the linear setting poses an interesting open direction for future research.

Second, while DGMRD distributions strictly generalize IGFR distributions, the latter are already sufficiently inclusive and more easy to handle under the simplifying assumption of the existence of a density. The advantage of analytical tractability becomes apparent when studying the relationship between IFR,

IGFR, DMRD and DGMRD distributions. Despite the partial understanding obtained in Section 3.1 and the illustration in Figure 1, some questions remain difficult to answer precisely due to the technical challenges that arise when handling the integrals that appear in the DGMRD condition. Overcoming this challenges could yield further insight in two directions: (1) In deriving a less restrictive condition under which a DGMRD distribution is also IGFR, cf. Theorem 3.1-(ii) and (2) In exploring whether the DMRD property implies the IGFR property when restricting attention to absolutely continuous random variables with connected support since all provided counterexamples, i.e., examples of DMRD that are not IGFR, violate precisely (one of) these two necessary conditions of the IGFR property, cf. Section 3.1.

Another manifestation of the technical challenges that stem from handling the more involved DGMRD condition instead of the more tractable IGFR condition appears in the analytical study of the price elasticity curve. Since the latter is fully determined by the MRD function of the demand distribution, cf. equation (6), its analysis hinges on the shape of the MRD function. In turn, the MRD function is represented via an indefinite integral, cf. equation (3) and for arbitrary distributions it may behave in many different ways, see [45, 26], which renders the study of the price elasticity curve technically challenging. Yet, based on the current findings, an interesting extension is to study the location of the points of unitary elasticity – i.e., the seller's optimal prices – for DMRD, DGMRD or even arbitrary demand distributions. In concrete terms, the main technical challenge to overcome here is to analytically argue about the location and the qualitative properties of the fixed points of the MRD function.

Finally, while the argument of analytical tractability of the IGFR class is arguably important, the GMRD function arises naturally in revenue management applications on pricing (or stocking) decisions under stochastic demand that are not covered by the IGFR condition. Accordingly, both the GMRD function and the DGMRD condition can be of broader interest to the operations research literature, at least in terms of a more succinct and unified representation. In a concrete application, that also serves as a natural motivation to study DGMRD random variabless, mixtures of (possibly IGFR) distributions over disjoint intervals, although important for scenario-analysis of economic models, are not covered by the IGFR property, cf. Section 3.2. The DGMRD property seems to offer a promising resolution to this deadlock. However, as illustrated in Example 3.3, mixtures of DGMRD distributions may also not be DGMRD. Thus, an important open question this direction is to study closure propertie of the DGMRD class of distributions under mixtures, i.e., to determine necessary and/or sufficient conditions under which mixtures of IGFR or DGMRD distributions are again DGMRD.

Acknowledgements

Stefanos Leonardos gratefully acknowledges support by a scholarship of the Alexander S. Onassis Public Benefit Foundation and partial support from Ministry of Education (MOE) of Singapore and the MOE AcRF Tier 2 Grant 2016-T2-1-170.

References

- [1] M. Bagnoli and T. Bergstrom. Log-concave probability and its applications. *Economic Theory*, 26(2):445–469, 2005.
- [2] M. Banciu and P. Mirchandani. Technical note new results concerning probability distributions with increasing generalized failure rates. *Operations Research*, 61(4):925–931, 2013.
- [3] S. Basu and B. Bundick. Uncertainty Shocks in a Model of Effective Demand. *Econometrica*, 85(3):937–958, 2017.
- [4] F. Belzunce, J. Candel, and J. M. Ruiz. Ordering of truncated distributions through concentration curves. Sankhy: The Indian Journal of Statistics, Series A (1961-2002), 57(3):375–383, 1995.
- [5] F. Belzunce, J. Candel, and J. M. Ruiz. Ordering and asymptotic properties of residual income distributions. Sankhyā: The Indian Journal of Statistics, Series B (1960-2002), 60(2):331–348, 1998.
- [6] F. Belzunce, C. Martinez-Riquelme, and J. Mulero. Chapter 2: Univariate stochastic orders. In F. Belzunce, C. Martinez-Riquelme, and J. Mulero, editors, An Introduction to Stochastic Orders, pages 27 – 113. Academic Press, 2016.

- [7] F. Bernstein and A. Federgruen. Decentralized supply chains with competing retailers under demand uncertainty. *Management Science*, 51(1):18–29, 2005.
- [8] P. Billingsley. Probability and measure, 2nd edition. Wiley, NewYork, 1986.
- [9] D. Bradley and R. Gupta. Limiting behaviour of the mean residual life. *Annals of the Institute of Statistical Mathematics*, 55(1):217–226, 2003.
- [10] H. Chen, M. Hu, and G. Perakis. Distribution-free pricing. Mimeo, Available at SSRN, 2017.
- [11] M. Cohen, G. Perakis, and R. Pindyck. Pricing with limited knowledge of demand. Technical report, MIT Sloan Research Paper No. 5145-15, 2015. Mimeo, Available at SSRN.
- [12] L. Colombo and P. Labrecciosa. A note on pricing with risk aversion. European Journal of Operational Research, 216(1):252–254, 2012.
- [13] J. D. Dana. Monopoly Price Dispersion under Demand Uncertainty. *International Economic Review*, 42(3):649–670, 2001.
- [14] L. De Haan. On regular variation and its application to the weak convergence of sample extremes. Mathematisch Centrum, Amsterdam, 1970.
- [15] D. De Wolf and Y. Smeers. A Stochastic Version of a Stackelberg-Nash-Cournot Equilibrium Model. Management Science, 43(2):190–197, 1997.
- [16] W. Feller. An Introduction to Probability Theory and Its Applications, Volume II. John Wiley & Sons, Inc. NewYork, 1971.
- [17] H. Flanders. Differentiation under the integral sign. The American Mathematical Monthly, 80(6):615–627, 1973.
- [18] F. Guess and F. Proschan. Mean residual life: theory and applications. In P. R. Krishnaiah and C. R. Rao, editors, *Quality Control and Reliability*, volume 7 of *Handbook of Statistics*, pages 215–224. Elsevier Amsterdam, 1988.
- [19] A. Gut. Probability: A Graduate Course, Second Edition. Springer, NewYork, 2013.
- [20] W. Hall and J. Wellner. Mean residual life. In M. Csørgø, D. A. Dawson, J. N. K. Rao, and A. K. M. E. Saleh, editors, Proceedings of the International Symposium on Statistics and Related Topics, pages 169–184. North Holland Amsterdam, 1981.
- [21] M. Harris and A. Raviv. A theory of monopoly pricing schemes with demand uncertainty. *The American Economic Review*, 71(3):347–365, 1981.
- [22] J. Huang, M. Leng, and M. Parlar. Demand functions in decision modeling: A comprehensive survey and research directions. *Decision Sciences*, 44(3):557–609, 2013.
- [23] N. L. Johnson, S. Kotz, and N. Balakrishnan. Continuous Univariate Distributions, 2nd ed., Vol. 2. John Wiley & Sons, Hoboken, NJ, 1995.
- [24] M. Kayid, S. Izadkhah, and H. Alhalees. Reliability analysis of the proportional mean residual life order. *Mathematical Problems in Engineering*, 2014(Article ID 142169):8, 2014.
- [25] A. Kocabykoğlu and I. Popescu. An elasticity approach to the newsvendor with price-sensitive demand. *Operations Research*, 59(2):301–312, 2011.
- [26] C.-D. Lai and M. Xie. Stochastic Ageing and Dependence for Reliability. Springer Science + Business Media, Inc., 2006.
- [27] M. A. Lariviere. Supply chain contracting and coordination with stochastic demand. In S. Tayur, R. Ganeshan, and M. Magazine, editors, *Quantitative Models for Supply Chain Management*, pages 233–268. Springer US, Boston, MA, 1999.
- [28] M. A. Lariviere. A note on probability distributions with increasing generalized failure rates. *Operations Research*, 54(3):602–604, 2006.

- [29] M. A. Lariviere and E. Porteus. Selling to the newsvendor: An analysis of price-only contracts. Manufacturing & Service Operations Management, 3(4):293–305, 2001.
- [30] S. Leonardos and C. Melolidakis. A Note on the Mean Residual Life Function of the Cantor Distribution. ArXiv e-prints, 2019.
- [31] S. Leonardos and C. Melolidakis. On the Equilibrium Uniqueness in Cournot Competition with Demand Uncertainty. The B.E. Journal of Theoretical Economics,, 0(0), 2020.
- [32] S. Leonardos, C. Melolidakis, and C. Koki. Monopoly Pricing in a Vertical Market with Demand Uncertainty. *ArXiv e-prints*, 2017.
- [33] M. Li and N. Petruzzi. Technical Note-Demand Uncertainty Reduction in Decentralized Supply Chains. *Production and Operations Management*, 26(1):156–161, 2017.
- [34] Q. Li and D. Atkins. On the effect of demand randomness on a price/quantity setting firm. *IIE Transactions*, 37(12):1143–1153, 2005.
- [35] G. Lorenzoni. A theory of demand shocks. American Economic Review, 99(5):2050-2084, 12 2009.
- [36] Y. Lu and D. Simchi-Levi. On the unimodality of the profit function of the pricing newsvendor. Production and Operations Management, 22(3):615–625, 2013.
- [37] S. Luo, S. P. Sethi, and R. Shi. On the optimality conditions of a price setting newsvendor problem. Operations Research Letters, 44(6):697–701, 2016.
- [38] P. Mandal, R. Kaul, and T. Jain. Stocking and pricing decisions under endogenous demand and reference point effects. *European Journal of Operational Research*, 264(1):181–199, 2018.
- [39] A. Mathur, G. P. Moschis, and E. Lee. Life events and brand preference changes. *Journal of Consumer Behaviour*, 3(2):129–141, 2003.
- [40] E. S. Mills. Uncertainty and price theory. The Quarterly Journal of Economics, 73(1):116–130, 1959.
- [41] J. Navarro and P. J. Hernandez. Mean residual life functions of finite mixtures, order statistics and coherent systems. *Metrika*, 67(3):277–298, 2008.
- [42] A. Paul. A note on closure properties of failure rate distributions. *Operations Research*, 53(4):733–734, 2005.
- [43] N. C. Petruzzi and M. Dada. Pricing and the newsvendor problem: A review with extensions. Operations Research, 47(2):183–194, 1999.
- [44] K. Raman and R. Chatterjee. Optimal Monopolist Pricing Under Demand Uncertainty in Dynamic Markets. *Management Science*, 41(1):144–162, 1995.
- [45] M. Shaked and G. Shanthikumar. Stochastic Orders. Springer Series in Statistics, New York, 2007.
- [46] S. K. Singh and G. S. Maddala. A function for size distribution of incomes. *Econometrica*, 44(5):963–70, 1976.
- [47] Y. Song, S. Ray, and T. Boyaci. Technical note optimal dynamic joint inventory-pricing control for multiplicative demand with fixed order costs and lost sales. *Operations Research*, 57(1):245–250, 2009.
- [48] Y. Song, S. Ray, and S. Li. Structural properties of buyback contracts for price-setting newsvendors. Manufacturing & Service Operations Management, 10(1):1–18, 2008.
- [49] L. C. Tang, Y. Lu, and E. P. Chew. Mean residual life of lifetime distributions. *IEEE Transactions on Reliability*, 48(1):73–78, 1999.
- [50] G. J. Van den Berg. On the uniqueness of optimal prices set by monopolistic sellers. *Journal of Econometrics*, 141(2):482–491, 2007.

- [51] M. Xu, Y. F. Chen, and X. Xu. The effect of demand uncertainty in a price-setting newsvendor model. *European Journal of Operational Research*, 207(2):946–957, 2010.
- [52] H. Yang, D. Zhang, and C. Zhang. The influence of reference effect on pricing strategies in revenue management settings. *International Transactions in Operational Research*, 24(4):907–924, 2017.
- [53] S. Ziya, H. Ayhan, and R. D. Foley. Relationships among three assumptions in revenue management. Operations Research, 52(5):804–809, 2004.
- [54] S. Ziya, H. Ayhan, and R. D. Foley. Optimal prices for finite capacity queueing systems. *Operations Research Letters*, 34(2):214–218, 2006.