One-dimensional electron fluid at high density

Vinod Ashokan^{1*}, N. D. Drummond², and K. N. Pathak¹

¹Centre for Advanced Study in Physics, Panjab University, Chandigarh 160014, India and

²Department of Physics, Lancaster University, Lancaster LA1 4YB, United Kingdom

We calculate the ground-state energy, pair correlation function, static structure factor, and momentum density of the one-dimensional electron fluid at high density using variational quantum Monte Carlo simulation. For an infinitely thin cylindrical wire the predicted correlation energy is found to fit nicely with a quadratic function of coupling parameter r_s . The extracted exponent α of the momentum density for $k \sim k_F$ is used to determine the Tomonaga-Luttinger parameter K_{ρ} as a function of r_s in the high-density regime for the first time. We find that the simulated static structure factor and pair correlation function for infinitely thin wires agree with our recent high-density theory [K. Morawetz *et al.*, Phys. Rev. B **97**, 155147 (2018)].

PACS numbers: 71.10.Hf, 71.10.Pm, 73.63.Nm, 73.21.Hb

I. INTRODUCTION

The quasi-one-dimensional uniform electron fluid has received much attention due to its interesting and theoretically challenging behavior and potential technological applications.^{1,2} The advancement of material fabrication technology has permitted the realization of quasione-dimensional systems in carbon nanotubes,^{3–6} semiconducting nanowires,^{7,8} confined cold atomic gases,^{9–11} edge states in quantum Hall liquids,^{12–14} and conducting molecules.¹⁵

In this work we focus on high-density one-dimensional (1D) electron gases, which are strongly correlated systems at all densities. Gold nanowires are an example of such a system. Experimentally one can create quantum wires by self-assembly from gold vapor. The gold atoms arrange themselves naturally on a stepped silicon surface to form a linear atomic chain.¹⁶ The linear electron density for such a system is $n_{1D} = 1/(2r_s a_B^*)$, where $n_{\rm 1D} = 1.3 \times 10^7 {\rm cm}^{-1}$, r_s is the coupling parameter, and the effective Bohr radius is $a_B^{\star} = [(\kappa_{\rm Si}+1)/2](m_0/m^{\star})a_B$, where $a_B = 0.529$ Å, the silicon dielectric constant is $\kappa_{\rm Si} = 11.5$, and m^* is the effective mass. The coupling constant is $r_s = 0.52$ for $m^* = 0.45m_0$,¹⁷ and $r_s = 0.7$ for $m^{\star} = 0.60 m_0$.^{17,18} Another realization of a high-density 1D electron gas can be achieved in zigzag carbon nanotubes placed on a SrTiO₃ substrate, which has a high dielectric constant.^{19–21} These approaches stand in contrast to the traditional way of obtaining a strongly correlated regime by lowering the electron density n (or, equivalently, by increasing the coupling parameter r_s) of a twoor three-dimensional electron gas. The latter approach suffers from the problem of localization by disorder because of random charges on the substrate. The advantage of the former approach is that the Coulomb potential is strongly screened and the interaction among electrons is less affected by disorder. Potential applications of 1D

electron systems include future silicon nanowire junctionless field-effect transistor technology.^{19,22,23} In such systems many-body effects including electron-electron interactions play an extremely important role in electronic transport.

It may be noted that the transverse confinement of the electrons modifies the effective electron-electron interaction potential and hence also plays a role in determining the properties of 1D electron systems. The effects of different models of confinement have been studied by comparing theoretical plasmon dispersions with experimental results.²⁴ It has been found that the harmonic model of confinement with the proper dielectric constant of the substrate and effective mass of the electron wire material provides the closest description of wires fabricated on substrates.

The effects of interactions in one-dimensional (1D) physics are radically different from those in higherdimensional physics. The famous Landau conventional Fermi liquid theory 25,26 is not applicable in 1D due to the fact that single-particle excitation energies and their inverse lifetimes are of the same order of magnitude. Further, the strength of these excitations is vanishingly small at low energies. Therefore the prospect of observing non-Fermi-liquid features has given a large impetus to both theoretical and experimental research on 1D materials. Electron-like quasiparticle excitations are distinctive attributes of higher-dimensional physics, whereas in 1D such individual excitations do not exist. The interaction in 1D turns the excitations into collective excitations, which are analogous to density oscillations (spin or electronic density). The theory describing the physical properties of 1D interacting systems (fermions, bosons, or spins) is the Tomonaga-Luttinger (TL) liquid. $^{27-29}$ The reduced dimensionality qualitatively changes the role of interactions, leading to phenomena such as spin-charge separation,³⁰ charge fractionalization,³¹ and Wigner crystallization.³²

The basic behavior of a TL liquid is characterized by key parameters known as the TL parameters or correlation exponents K_{ρ} and K_{σ} . Together with the charge and spin collective excitation velocities v_{ρ} and v_{σ} , these

^{*}Corresponding author Email: vinod.ashokan@pu.ac.in

parameters completely determine the low-energy physics of the TL liquid.³³ In the absence of interactions v_{ρ} and v_{σ} reduce to the Fermi velocity, v_F , and the TL parameters are equal to unity. For fermions K > 1 corresponds to attractive interactions and K < 1 repulsive interactions.³⁴ For spin-rotation invariant $(K_{\sigma} = 1)$ systems, all exponents can be expressed in terms of one parameter, K_{ρ} . The spin-sector $K_{\sigma} \neq 1$ is possible only if spin rotation invariance is broken. The salient properties of a TL liquid $\operatorname{are}^{33}(i)$ a continuous momentum distribution function n(k) varying as $|k - k_F|^{\alpha}$ around the Fermi wavenumber k_F , with α being the interaction-dependent exponent, and a pseudogap in the single-particle density of states $N(\omega)$ that is proportional to $|\omega|^{\alpha}$, which is a consequences of the absence of fermionic quasiparticles; (ii) correlation functions follow similar nonuniversal power laws, with interaction-dependent exponents; and (iii) spin-charge separation, with spin and charge degrees of freedom propagating at different velocities.

The exactly solvable TL liquid model describes electron correlations with short-range interactions. However, the electrons in a real 1D homogeneous electron gas (HEG) interact via a long-range Coulomb interaction. The long-range character of the Coulomb potential has been studied by Schulz.³⁵ Further, the mapping of the long-range Coulomb interaction onto an exactly solvable model with short-range behavior has been studied by Fogler.^{21,36} In spite of these works the effects of long-range behavior within the TL model are still not fully understood. The harmonically transversally confined wire with finite width b has been studied with a lattice-regularized diffusion Monte Carlo technique by Casula *et al.*,³⁷ and by others.^{38–40} Several theoretical works have investigated the 1D HEG within Fermi liquid theory, 4^{1-52} and have been compared with the simulation results of Casula $et \ al.^{37}$ with limited success.

Recently, the ground-state properties of the 1D electron liquid for an infinitely thin wire, and the harmonic wire have been studied using the quantum Monte Carlo (QMC) method by Lee and Drummond⁵³ for coupling parameters $r_s \ge 1$. In the present work we study the ground-state properties of infinitely thin and transversally confined harmonic wires using QMC as implemented in the CASINO $code^{54}$ in the high-density regime, i.e., $r_s < 1$. The realistic long-range Coulomb interaction is taken to be 1/|x|, as studied by Lee and Drummond.⁵³ From the simulated momentum density (MD) we have extracted its exponent α around $k \sim k_F$, which allows us to find the TL parameter K_{ρ} as a function of r_s in the high-density regime for the first time. The TL parameter K_{ρ} we obtain at high density smoothly goes over to the value we obtained for low density from the data of Lee and Drummond.⁵³

It is found that variational quantum Monte Carlo (VMC) correlation energies vary quadratically with r_s in the high-density limit. Further, the simulated static structure factor (SSF) and pair correlation function (PCF) for infinitely thin wires are found to agree with

our recent high-density theory.⁵⁵

The paper is organized as follows. The theoretical models used in our calculations for infinitely thin and harmonic wires are described in Sec. II. In Sec. III we outline our computational methodology, and provide the details of our approach. In Sec. IV we present results and discussion pertaining to the ground-state properties of the 1D HEG at high density. Finally, our overall conclusions are drawn in Sec. V. In this article we use Hartree atomic units ($\hbar = |e| = m_e = 4\pi\epsilon_0 = 1$) throughout.

II. THEORETICAL MODEL

The Hamiltonian for an N-electron 1D HEG is^{53}

$$\hat{H} = -\frac{1}{2} \sum_{i=1}^{N} \frac{\partial^2}{\partial x_i^2} + \sum_{i < j} V(x_{ij}) + \frac{N}{2} V_{\text{Mad}}, \qquad (1)$$

where $V(x_{ij})$ and V_{Mad} are the Ewald interaction and Madelung energy respectively. The Ewald interaction of an electron at x_i with an electron at x_j in an infinitely thin wire, determined by using Euler-Maclaurin summation,⁵⁶ is

$$V(x_{ij}) = \sum_{n=-\infty}^{\infty} \left(\frac{1}{|x_{ij} + nL|} - \frac{1}{L} \int_{-L/2}^{L/2} \frac{dy}{|x_{ij} + nL - y|} \right), (2)$$

and for the harmonically confined wire the Ewald-like interaction potential is^{53}

$$V(x_{ij}) = \sum_{m=-\infty}^{\infty} \left[\frac{\pi}{2b} e^{(x_{ij}-mL)^2/(4b)^2} \operatorname{erfc}\left(\frac{|x_{ij}-mL|}{2b}\right) -\frac{1}{|x_{ij}-mL|} \operatorname{erf}\left(\frac{|x_{ij}-mL|}{2b}\right) \right] +\frac{2}{L} \sum_{n=1}^{\infty} \operatorname{E}_1[(bGn)^2] \cos(Gnx_{ij}), \quad (3)$$

where b is the width of the wire in units of the Bohr radius, $G = 2\pi/L$, and E_1 is the exponential integral function. The Madelung constant V_{Mad} is the electrostatic potential at one electron due to all its periodic images (excluding itself); e.g., for the infinitely thin wire the Madelung constant is

$$V_{\text{Mad}} = \lim_{x \to 0} \left[V(x) - \frac{1}{|x|} \right].$$
 (4)

III. COMPUTATIONAL METHOD

We have computed the ground-state properties of the 1D HEG at high density $r_s < 1$ using the VMC method. The details of the calculation method have been discussed by Lee and Drummond.⁵³ A Slater-Jastrow-backflow trial wave function has been used in the calculation,⁵⁷ For

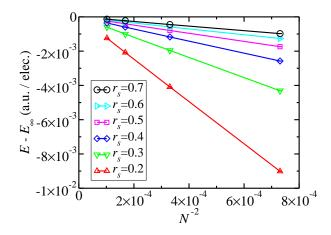


FIG. 1: (Color online) VMC energy $(E - E_{\infty})$ plotted against the reciprocal of the square of the system size for the infinitely thin wire. The energies per particle were extrapolated to the thermodynamic limit using the form $E(N) = E_{\infty} + BN^{-2}$.

a ferromagnetic system, the orbitals in the Slater determinants were plane waves with wavenumbers $k \lesssim$ $k_F = \pi/(2r_s)$. Using a backflow transformation⁵⁸ provides an effective way to describe the three-body correlations in a 1D HEG. The free parameters in the trial wave function were optimized by unreweighted variance minimization,^{59–61} and energy minimization.⁶² The properties of the Slater-Jastrow-backflow trial wave function have been discussed in detail in Ref. 53, where it has been concluded that for infinitely thin wires the curvature of the wave function does not cancel the divergence in the interaction potential; hence the trial wave function possesses nodes at all of the coalescence points (i.e., at both like $\uparrow\uparrow$ and unlike $\uparrow\downarrow$ spin pairs). For infinitely thin 1D wires the ground-state energy is independent of the spin polarization, i.e., paramagnetic and ferromagnetic states are degenerate, which implies the inapplicability of the Lieb-Mattis theorem,⁶³ whereas the ground-state energy is dependent on density. In the case of the harmonic wire, the paramagnetic and ferromagnetic sates are nondegenerate and there is nontrivial dependence on the spin polarization $\zeta = |N_{\uparrow} - N_{\downarrow}|/N$. However, in this work we restrict ourselves to calculations for the fully spin-polarized ($\zeta = 1$) ferromagnetic fluid.

We have performed our calculations using only VMC. This is due to the fact that the VMC and diffusion Monte Carlo (DMC) results differ insignificantly. For example, for $r_s \geq 1$, Lee and Drummond⁵³ found VMC to retrieve more than 99.999% of the correlation energy, while the VMC and extrapolated DMC estimates of the MD differ by no more than ~ 2 error bars.

IV. RESULT AND DISCUSSION

Ground-state energy: We have calculated VMC ground-state energies for $r_s = 0.1, 0.2, 0.3, 0.4, 0.5,$ 0.6, 0.7, 0.8, and 0.9, with the number of electrons being N = 37, 55, 77, and 99 for both infinitely thin and harmonic wires, and we have extrapolated to the thermodynamic limit. These results are given in Table I. For infinitely thin wires the energies per particle were extrapolated to the thermodynamic limit using the form $E(N) = E_{\infty} + BN^{-2}$, where B and E_{∞} are fitting parameters, which was derived in Ref. 53 using the method proposed in Ref. 64. This form is also in agreement with conformal field theory results.^{65,66} We used the same functional form for finite-size extrapolation of the energies of harmonic wires. Figure 1 shows that this form fits the energy per particle of an infinitely thin wire well, and allows extrapolation to the thermodynamic limit. We used a Slater-Jastrow-backflow wave function for both infinitely thin and finite-thickness systems at high density, as used by Lee and Drummond⁵³ for low-density calculations. For the infinitely thin wire with $r_s = 0.9$, N = 99, and $\zeta = 1$, the error bars on the ground-state energy were $O(10^{-7})$ a.u. per electron. The correlation energies for infinitely thin and harmonic wires are calculated from the VMC ground-state energy.

$$\epsilon_x(r_s,\zeta) = -\frac{1}{8r_s} \left\{ (1+\zeta)^2 \left[\frac{3}{2} - \gamma + \beta - \ln\left(\frac{\pi(1+\zeta)}{4r_s}\right) + \mathcal{L} \right] + (1-\zeta)^2 \left[\frac{3}{2} - \gamma + \beta - \ln\left(\frac{\pi(1-\zeta)}{4r_s}\right) + \mathcal{L} \right] \right\}, \quad (5)$$

where ζ is the spin polarization, γ is Euler's constant and $\mathcal{L} = -\ln(b)$. For infinitely thin wire $\beta = 0$ and for thin harmonic wire $\beta = (\gamma/2) - \ln(2)$. Note that the logarithmic thickness of the wire is defined by \mathcal{L}^{-1} , and \mathcal{L} cancels with the neutralizing background in the thermodynamic limit.

In Fig. 2, the correlation energy is plotted against r_s , and it is fitted with the quadratic function $\epsilon_c(r_s) =$ -0.027431(3) + 0.00791(1) $r_s - 0.00196(1)$ r_s^2 , where the constant and coefficient are in agreement with the conventional perturbation theory result,⁶⁷ i.e., $\epsilon_c(r_s) =$ -0.0274156 + 0.00845 $r_s + \ldots$ for high densities. The correlation energy for the harmonic wire of width b = 0.5in the high-density limit is fitted with a quadratic function $\epsilon_c(r_s, b = 0.5) = 0.00079(1) - 0.00581(4)$ $r_s - 0.00062(3)$ r_s^2 . This fit is accurate for $0.3 \leq r_s < 1$; at lower r_s , the fitted correlation energy (but not the raw

The exchange energy is obtained⁵² as

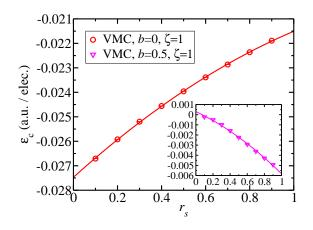


FIG. 2: (Color online) Correlation energy ϵ_c as a function of r_s for an infinitely thin wire (and in the inset for a harmonic wire of width b = 0.5). The solid line is a quadratic fit as a function of r_s .

TABLE I: VMC ground-state total energies E_{∞} extrapolated to the thermodynamic limit and correlation energies ϵ_c for the infinitely thin wire (b = 0) and harmonic wire (b = 0.5).

	Infinitely thin wire		Harmonic wire	
~	E_{∞}	ϵ_c	E_{∞}	ϵ_c
r_s	(a.u./elec.)	(a.u./elec.)	(a.u./elec.)	(a.u./elec.)
0.1	50.25356(3)	-0.026707(3)	40.31883(2)	-0.00023(2)
0.2	13.10051(1)	-0.025921(1)	9.52997(1)	-0.00050(1)
0.3	5.765347(7)	-0.025199(7)	3.861399(5)	-0.000981(5)
0.4	3.102011(5)	-0.024559(5)	1.898573(5)	-0.001581(5)
0.5	1.842920(5)	-0.023960(5)	1.004636(4)	-0.002239(4)
0.6	1.151946(3)	-0.023389(3)	0.529594(3)	-0.002924(3)
0.7	0.734582(3)	-0.022865(3)	0.251097(3)	-0.003616(3)
0.8	0.465155(1)	-0.022361(1)	0.076506(2)	-0.004285(2)
0.9	0.2825597(9)	-0.0218909(9)	-0.038302(2)	-0.004929(2)

data in Table I) becomes unphysically positive.

Pair correlation function: The parallel-spin PCF is defined as

$$g_{\uparrow\uparrow}(x) = \frac{1}{\rho_{\uparrow}^2} \left\langle \sum_{i>j}^{N_{\uparrow}} \delta(|x_{i,\uparrow} - x_{j,\uparrow}| - x) \right\rangle, \tag{6}$$

where ρ_{σ} is the electron density for spin σ , $x_{i,\uparrow}$ is the position of the i^{th} electron with spin σ , and the angular brackets $\langle \cdots \rangle$ denote an average over configurations distributed as the square modulus of the wave function.

The PCFs for an infinitely thin wire and a harmonic wire of thickness b = 0.5 are plotted in Fig. 3 for several values of $r_s < 1$. In Fig. 4 we have compared the simulation with our recent high-density theory⁵⁵ for infinitely thin wires, which was obtained in the $b \rightarrow 0$ limit for cylindrical wires. It may be recalled that the random phase approximation is known to lead to negative values of g(r) at small distances,⁵⁵ and this artifact is removed

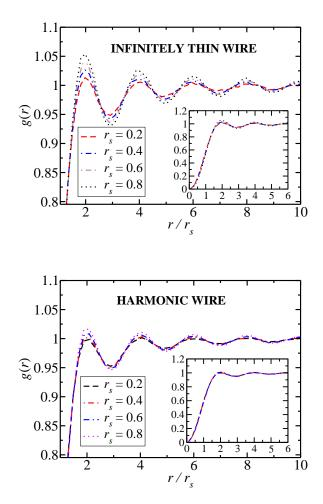


FIG. 3: (Color online) (upper) PCF of an infinitely thin wire at several densities. (lower) PCF of a harmonic wire of width b = 0.5 at several densities. The data shown are for N = 99. The inset shows the same data at the origin. The random errors in the data are small, as evidenced by the lack of visible noise in the curves.

in the high-density theory which takes into account the vertex correction.

Static structure factor: The SSF S(k) is defined in terms of the PCF as

$$S(k) = 1 + \frac{N}{L} \int [g(x) - 1] e^{-ikx} \, dx, \tag{7}$$

where g(x) is $g_{\uparrow\uparrow}(x)$ in this case. The SSF contains information about the phase of the system. By using Eq. (6) in Eq. (7) we obtain an expression for S(k) which shows that it is a measure of the average squared amplitude of density fluctuations of wavenumber k.

The most interesting physics comes out of the behavior of the SSF at $k = 2k_F$, because this corresponds to fluctuations with period $2r_s$, which is the average interelectron spacing. The height of the $2k_F$ peak in finite-cell SSFs does not scale as N but appears to be sublinear,⁵³ as shown in Fig. 5, which is consistent with the presence of quasi-long-range order. In this work we confirm

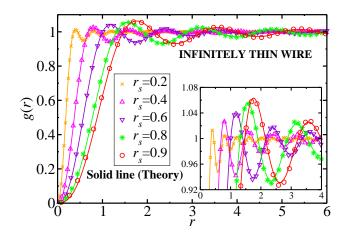


FIG. 4: (Color online) PCFs g(r) of 1D HEGs in infinitely thin wires. Results obtained from VMC simulation are compared with recent high-density theory⁵⁵ at several densities. The inset shows the oscillations of g(r) at larger distances in greater detail.

that the SSF as a function of the wavenumber shows the typical uncorrelated behavior at high density with the double Fermi wavenumber $2k_F$ as characteristic inverse length. Also we have compared the simulation with the analytical expression for the SSF as given in the high-density theory.⁵⁵ As shown in Fig. 7, the theoretical SSF calculated from the formula (given in Appendix A for ready reference) and the simulated SSF are in excellent agreement.

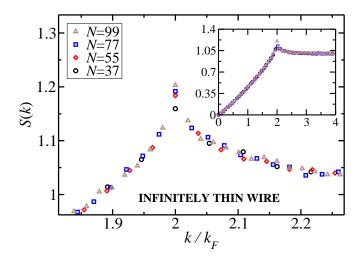


FIG. 5: (Color online) SSF of an infinitely thin wire at several system sizes for $r_s = 0.8$. The main plot shows the behavior at the peak and the inset shows a zoomed-out view.

In Fig. 6 we have plotted the SSF peak height at $k = 2k_F$ against N, and it is fitted with a function $S(k = 2k_F) = a + b/N$. In the thermodynamic limit the peak height tends to a constant value. For $r_s = 0.5$, 0.6, 0.7, 0.8, and 0.9, the height becomes a = 1.12976, 1.14735, 1.17464, 1.22649, and 1.25001, respectively. As

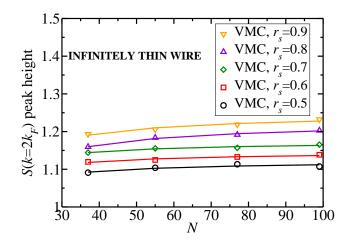


FIG. 6: (Color online) SSF peak height at $k = 2k_F$ plotted against system size N for infinitely thin wires with different coupling parameters r_s .

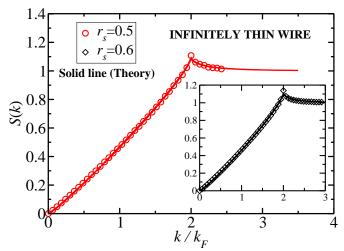


FIG. 7: (Color online) VMC SSF of an infinitely thin wire with N = 99, compared with the high-density theory⁵⁵ (solid line). The main plot shows the SSF for $r_s = 0.5$ and the inset is for $r_s = 0.6$.

we increase the coupling parameter r_s , the peak height in the thermodynamic limit is also increased.

Momentum density: The MD is a fundamental quantity and it is calculated from the ground-state trial wave function using the formula

$$n(k) = \frac{1}{2\pi} \left\langle \int \frac{\psi_T(r)}{\psi_T(x_1)} \exp[ik(x_1 - r)] dr \right\rangle, \qquad (8)$$

where the trial wave function, $\psi_T(r)$ is evaluated at (r, x_2, \ldots, x_N) . The angular brackets denote the VMC expectation value, obtained as the mean over electron coordinates (x_1, \ldots, x_N) distributed as $|\psi_T|^2$.

In higher dimensions d > 1, the single-particle states are occupied up to the Fermi energy at T = 0. So the MD of a state with momentum k has a discontinuity at the Fermi surface. The amplitude of the discontinuity is 1

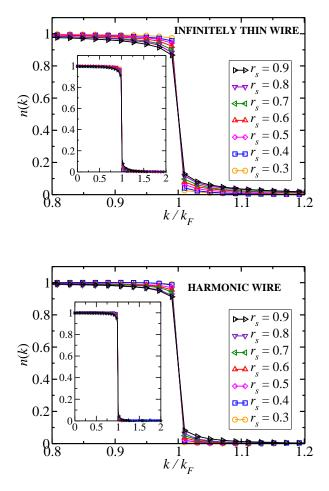


FIG. 8: (Color online) (upper) MD of an infinitely thin wire and (lower) MD of a harmonic wire of width b = 0.5 at several densities. The data shown are for N = 99. The statistical error bars are much smaller than the symbols and have therefore been omitted for clarity. The inset shows a zoomed-out view.

for a free-electron (noninteracting) system, and the spectral function for free electrons is a delta-function peak. Now when the interaction is switched on, the remarkable Landau Fermi liquid theory applies and the properties of the system remain essentially similar to those of free fermionic particles. The elementary particles are not the individual electrons anymore, but are dressed by the density fluctuations around them and are called quasiparticles. The MD n(k) of a state with momentum k still has a discontinuity at the Fermi wavenumber $k = k_F$ (the spectral function possesses a quasiparticle peak), but with reduced amplitude Z < 1. On the other hand, in 1D the interaction leads to a power-law behavior in the MD, which is continuous at k_F , though the derivative of the MD is singular at $k = k_F$. Near the Fermi wavenumber the TL liquid theory predicts the MD should take the form^{28,68}

$$n(k) = n(k_F) + A[\operatorname{sign}(k - k_F)]|k - k_F|^{\alpha} \qquad (9)$$

where $n(k_F)$, A, and α are density-dependent parame-

ters. The exponent α may be written in terms of the TL parameter K_ρ as 69

$$\alpha = \frac{1}{4} \left(K_{\rho} + \frac{1}{K_{\rho}} - 2 \right).$$
 (10)

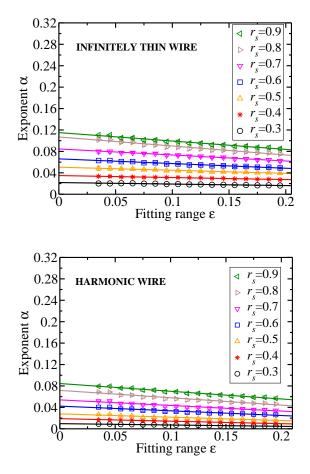


FIG. 9: (Color online) Tomonaga-Luttinger liquid exponent α in Eq. (9) extracted from our MDs against the fitting range of data ($|k - k_F| < \epsilon k_F$), for (upper) a ferromagnetic, infinitely thin wire and (lower) a harmonic wire of width b = 0.5 The extracted exponent is linearly fitted with the solid line in the region $\epsilon > 0.035$ and extrapolated to $\epsilon = 0$.

In Fig. 8 we have plotted the MD using VMC for an infinitely thin wire (b = 0) and a harmonic wire of width b = 0.5. We have used a single system size, N = 99, for which the energy is close to the thermodynamic limit; moreover, finite-size effects in the MD appear to be small at low density.⁵³ To extract the value of the exponent α , we have fitted Eq. (9) to our MD data near k_F . The range of MD data used in the fit is described by $|k-k_F| < \epsilon k_F$. Ideally $\epsilon \to 0$, as Eq. (9) is only valid for $k \to k_F$. As shown in Fig. 9, we perform linear extrapolation of α to $\epsilon = 0$ by including the points where $\epsilon > 0.035$. The trend in the variation of the exponent at high density with respect to ϵ is similar to what has been observed by

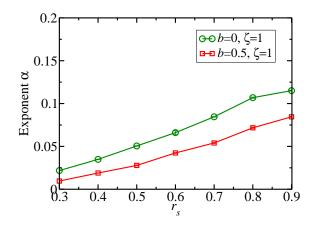


FIG. 10: (Color online) Exponent α , found by fitting Eq. (9) to the MDs of ferromagnetic 1D electron gases and extrapolating to $\epsilon = 0$, plotted against r_s . The error bars on the data points approximately account for the random error due to the Monte Carlo evaluation of the momentum density of the trial wave function (approximate because the data points in the MD are correlated); however, the random noise on the exponents is clearly larger than these error bars. There is an additional uncertainty in the MD and hence α due the stochastic optimization of the trial wave function, and this may be responsible for the larger noise. Nevertheless, the noise in the exponent α as a function of r_s is at least an order of magnitude smaller than the systematic behavior.

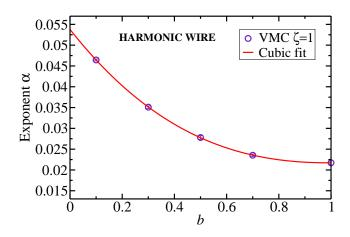


FIG. 11: (Color online) Exponent α found by fitting Eq. (9) to the MDs of ferromagnetic systems for $r_s = 0.5$ and different harmonic wire widths b.

Lee and Drummond⁵³ for lower density. The variation of the exponent α with r_s is plotted in Fig. 10. It is found that in the high-density limit α tends to zero, whereas Lee and Drummond⁵³ have found that in the low-density limit α tends to 1. The exponent α for $r_s = 0.5$ as a function of the width b of the wire is shown in Fig. 11. As the width of the harmonic wire decreases the exponent α increases. Using a cubic fit the exponent is extrapolated to b = 0, giving $\alpha = 0.0538(6)$, which agrees with the result for an infinitely thin wire [$\alpha = 0.0505(2)$ at $r_s = 0.5$].

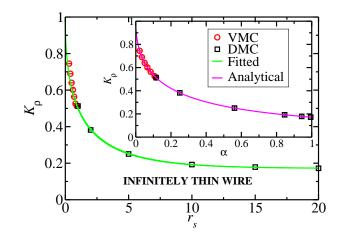


FIG. 12: (Color online) Tomonaga-Luttinger parameter K_{ρ} plotted against r_s and, in the inset, plotted as a function of exponent α for an infinitely thin wire. The low density DMC data are adopted from Lee and Drummond.⁵³

Further, the TL parameter is obtained from Eq. (10) as $K_{\rho} = 1 + 2\alpha - 2\sqrt{\alpha + \alpha^2}$. It is noted that for repulsive interactions K_{ρ} is positive and < 1. The value of α is approximately given by $\alpha = \tanh(r_s/8).^{53}$ This formula continues to describe the value of α for $r_s < 1$ for the infinitely thin wire, although the fractional error increases significantly when $r_s \leq 0.5$. When substituted in the relation between K_{ρ} and α , this yields

$$K_{\rho} = 1 + 2 \tanh(r_s/8) - 2\sqrt{\tanh(r_s/8) + \tanh^2(r_s/8)}.$$
 (11)

This is plotted in Fig. 12 as function of r_s (and in the inset as a function of α). The low-density data have been taken from Lee and Drummond.⁵³ The TL parameter K_{ρ} we obtain for high density smoothly goes over to the value we obtained for low density from the data of Lee and Drummond.⁵³ The TL parameter K_{ρ} is well represented by the formula given in Eq. (11) for the infinitely thin wire.

In the present work the TL liquid behavior is characterized by the power-law decay in the momentum distribution function at the Fermi wavenumber. The TL parameter K_{ρ} gives a quantitative value of the correlation strength. Small values of the TL parameter K_{ρ} imply a strongly correlated system. The results in Fig. 12 immediately indicate non-Fermi liquid behavior. In other words, we confirm in the present study that howsoever small the interaction may be, the electron fluid in 1D behaves as a TL Liquid. We further observed that the structure factor at $k = 2k_F$ has a peak even in the high-density regime.

Our high-density simulation predicts an exponent α between 0.02 and 0.12, whereas in the low-density regime⁵³ it ranges from 0.12 to ~ 1. There have been experiments in the low-density regime, e.g., in carbon nanotubes, but experimental results for the high-density

1D electron fluid are not yet available.

V. CONCLUSIONS

We have performed a detailed VMC study of 1D electron fluids interacting via long-range Coulomb potentials for infinitely thin and harmonic wires at high density. For the infinitely thin and harmonic-wire models, we have reported the VMC ground-state energy in the thermodynamic limit. Using the VMC ground-state energy we have calculated the correlation energy. The predicted correlation energy is in agreement with conventional perturbation theory results⁶⁷ at high densities. The calculated SSF shows a peak at $2k_F$. The VMC SSF and PCF data show very good agreement with the high-density theory.⁵⁵

For $r_s < 1$ we have reported VMC results for the MD as function of wavenumber k, and the data are used to predict the Tomonaga-Luttinger parameter for infinitely thin and harmonic wires. It is found that the exponent α ranges from 0.02 to 0.12 in the high-density limit. The exponent has been used to obtain the Tomonaga-Luttinger parameter K_{ρ} as a function of r_s . It is hoped that our work will motivate experimental work on high-density 1D electron systems. One example of a suitable material for study is a zigzag carbon nanotube placed on a SrTiO₃ substrate.

Acknowledgments

The authors (V.A. and K.N.P.) acknowledge the financial support by National Academy of Sciences of India,

- ¹ G. F. Giuliani and G. Vignale, *Quantum theory of the electron liquid* (Cambridge University Press, Cambridge, 2005).
- ² T. Giamarchi, *Quantum Physics in One Dimension* (Clarendon, Oxford, 2004).
- ³ R. Saito, G. Dresselhaus, and M. S. Dresselhaus, *Physical Properties of Carbon Nanotubes* (Imperial College Press, London, 1998).
- ⁴ M. Bockrath, D. H. Cobden, J. Lu, A. G. Rinzler, R. E. Smalley, L. Balents, and P. L. McEuen, Nature **397**, 598 (1999).
- ⁵ H. Ishii, H. Kataura, H. Shiozawa, H. Yoshioka, H. Otsubo, Y. Takayama, T. Miyahara, S. Suzuki, Y. Achiba, M. Nakatake, T. Narimura, M. Higashiguchi, K. Shimada, H. Namatame, and M. Taniguchi, Nature **426**, 540 (2003).
- ⁶ M. Shiraishi and M. Ata, Sol. State Commun. **127**, 215 (2003).
- ⁷ J. Schäfer, C. Blumenstein, S. Meyer, M. Wisniewski, and R. Claessen, Phys. Rev. Lett. **101**, 236802 (2008).
- ⁸ Y. Huang, X. Duan, Y. Cui, L. J. Lauhon, K.-H. Kim, and C. M. Lieber, Science **294**, 1313 (2001).
- ⁹ H. Monien, M. Linn, and N. Elstner, Phys. Rev. A 58, R3395 (1998).

Allahabad. The high performance computing centre facilities at Panjab University has been used to run the CASINO code for our QMC calculations.

Appendix: A

The analytical expression for the SSF in the high-density theory 55 for x < 1 is

$$S(k) = \frac{x}{2} + \frac{g_s^2 r_s}{\pi^2 x} \left\{ (x-2) \ln\left(\frac{2-x}{2}\right) \left[\ln(4-2x) - 2(\ln(x)+1)\right] + (x+2) \ln\left(\frac{x+2}{2}\right) \right\}$$
$$\times \left[2\ln(x) - \ln(2x+4) + 2\right], \qquad (A.1)$$

where $x = k/k_F$, and for x > 1

$$S(k) = 1 + \frac{g_s^2 r_s}{\pi^2 x} \left\{ (2-x) \ln^2(x-2) - (x+2) \ln^2(x+2) + 2(x-2) [\ln(x)+1] \ln(x-2) - 2x \ln(x) [\ln(x)+2] + 2(x+2) [\ln(x)+1] \ln(x+2) \right\}.$$
(A.2)

The PCF g(r) is obtained from the SSF S(k) as

$$g(r) = 1 - \frac{1}{2\pi n} \int_{-\infty}^{\infty} dk \ e^{ikr} [1 - S(k)].$$
 (A.3)

- ¹⁰ A. Recati, P. O. Fedichev, W. Zwerger, and P. Zoller, J. Opt. B: Quantum Semiclass. Opt. 5, S55 (2003).
- ¹¹ H. Moritz, T. Stoferle, K. Guenter, M. Kohl, and T. Esslinger, Phys. Rev. Lett. **94**, 210401 (2005).
- ¹² F. P. Milliken, C. P. Umbach, and R. A. Webb, Sol. State Commun. **97**, 309 (1996).
- ¹³ S. S. Mandal and J. K. Jain, Sol. State Commun. **118**, 503 (2001).
- ¹⁴ A. M. Chang, Rev. Mod. Phys. **75**, 1449 (2003).
- ¹⁵ A. Nitzan and M. A. Ratner, Science **300**, 1384 (2003).
- ¹⁶ T. Nagao, S. Yaginuma, T. Inaoka, and T. Sakurai, Phys. Rev. Lett. **97**, 116802 (2006).
- ¹⁷ K. N. Altmann, J. N. Crain, A. Kirakosian, J.-L. Lin, D. Y. Petrovykh, F. J. Himpsel, and R. Losio, Phys. Rev. B 64, 035406 (2001).
- ¹⁸ R. Losio, K. N. Altmann, A. Kirakosian, J.-L. Lin, D. Y. Petrovykh, and F. J. Himpsel, Phys. Rev. Lett. 86, 4632 (2001).
- ¹⁹ A. Javey, H. Kim, M. Brink, Q. Wang, A. Ural, J. Guo, P. McIntyre, P. McEuen, M. Lundstrom, and H. Dai, Nat. Mater. 1, 241 (2002).
- ²⁰ B. M. Kim, T. Brintlinger, E. Cobas, and M. S. Fuhrer, Appl. Phys. Lett. 84, 1946 (2004).

- ²¹ M. M. Fogler, Phys. Rev. B **71**, 161304 (2005).
- ²² J.-P. Colinge, C.-W. Lee, A. Afzalian, N. D. Akhavan, R. Yan, I. Ferain, P. Razavi, B. O'Neill, A. Blake, M. White, A.-M. Kelleher, B. McCarthy, and R. Murphy, Nat. Nanotechnol. 5, 225 (2010).
- ²³ M. M. Mirza, F. J. Schupp, J. A. Mol, D. A. MacLaren, G. Andrew, D. Briggs, and D. J. Paul, Sci. Rep. 7, 3004 (2017).
- ²⁴ R. K. Moudgil, V. Garg, and K. N. Pathak, J. Phys.: Condens. Matter **22**, 135003 (2010).
- ²⁵ L. D. Landau, J. Exp. Theor. Phys. 8, 70 (1958).
- ²⁶ P. Nozieres, *Theory of Interacting Fermi Systems* (Benjamin, New York, 1961).
- ²⁷ S. Tomonaga, Prog. Theor. Phys. 5, 544 (1950).
- ²⁸ J. M. Luttinger, J. Math. Phys. 4, 1154 (1963).
- ²⁹ F. D. M. Haldane, Phys. Rev. Lett. **47**, 1840 (1981).
- ³⁰ O. M. Auslaender, H. Steinberg, A. Yakoby, Y. Tserkovnyak, B. I. Halperin, K. W. Baldwin, L. N. Pfeiffer, and K. W. West, Science **308**, 88 (2005).
- ³¹ H. Steinberg, G. Barak, A. Yacoby, L. N. Pfeiffer, K. W. West, B. I. Halperin, and K. Le Hur, Nat. Phys. 4, 116 (2008).
- ³² V. V. Deshpande and M. Bockrath, Nat. Phys. 4, 314 (2008).
- ³³ J. Voit, Rep. Prog. Phys. **58** 97 (1995).
- ³⁴ H. J. Schultz, G. Cuniberti, and P. Pieri, *Field Theories for Low-Dimensional Condensed Matter System.* G. Morandi et al. (Eds.), Springer (2000); preprint cond-mat/9807366.
- ³⁵ H. J. Schulz, Phys. Rev. Lett. **71**, 1864 (1993).
- ³⁶ M. M. Fogler, Phys. Rev. Lett. **94**, 056405 (2005).
- ³⁷ M. Casula, S. Sorella, and G. Senatore, Phys. Rev. B 74, 245427 (2006).
- ³⁸ L. Shulenburger, M. Casula, G. Senatore, and R. M. Martin, Phys. Rev. B **78**, 165303 (2008).
- ³⁹ A. Malatesta and G. Senatore, J. Phys. IV **10**, 5 (2000).
- ⁴⁰ A. Malatesta, Quantum Monte Carlo study of a model onedimensional electron gas, (Ph.D thesis, Universita Degli studi Di Trieste, Departmento di Fisica Teorica) (1999).
- ⁴¹ S. Capponi, D. Poilblanc, and T. Giamarchi, Phys. Rev. B 61, 13410 (2000).
- ⁴² G. Fano, F. Ortolani, A. Parola, and L. Ziosi, Phys. Rev. B **60**, 15654 (1999).
- ⁴³ D. Poilblanc, S. Yunoki, S. Maekawa, and E. Dagotto, Phys. Rev. B 56, R1645 (1997).
- ⁴⁴ B. Valenzuela, S. Fratini, and D. Baeriswyl, Phys. Rev. B

68, 045112 (2003).

- ⁴⁵ M. Fabrizio, A. O. Gogolin, and S. Scheidl, Phys. Rev. Lett. **72**, 2235 (1994).
- ⁴⁶ W. I. Friesen and B. Bergersen, J. Phys. C **13**, 6627 (1980).
- ⁴⁷ L. Calmels, and A. Gold, Phys. Rev. B 56, 1762 (1997).
- ⁴⁸ V. Garg, R. K. Moudgil, K. Kumar, and P. K. Ahluwalia, Phys. Rev. B **78**, 045406 (2008).
- ⁴⁹ M. Taş and M. Tomak, Phys. Rev. B **67**, 235314 (2003).
- ⁵⁰ R. Bala, R. K. Moudgil, Sunita Srivastava and K. N. Pathak, J. Phys.: Condens. Matter 24 245302 (2012).
- ⁵¹ R. Bala, R. K. Moudgil, Sunita Srivastava, and K. N. Pathak, Eur. Phys. J. B 87 5 (2014).
- ⁵² V. Ashokan, R. Bala, K. Morawetz, and K. N. Pathak, Eur. Phys. J. **91**, 29 (2018).
- ⁵³ R. M. Lee and N. D. Drummond, Phys. Rev. B 83, 245114 (2011).
- ⁵⁴ R. J. Needs, M. D. Towler, N. D. Drummond, and P. López Ríos, J. Phys. Condens. Matter **22**, 023201 (2010).
- ⁵⁵ K. Morawetz, V. Ashokan, R. Bala, and K. N. Pathak, Phys. Rev. B **97**, 155147 (2018).
- ⁵⁶ V. R. Saunders, C. Freyria-Fava, R. Dovesi, and C. Roetti, Comp. Phys. Commun. 84, 156 (1994).
- ⁵⁷ N. D. Drummond, M. D. Towler, and R. J. Needs, Phys. Rev. B **70**, 235119 (2004).
- ⁵⁸ P. López Ríos, A. Ma, N. D. Drummond, M. D. Towler, and R. J. Needs, Phys. Rev. E **74**, 066701 (2006).
- ⁶⁰ P. R. C. Kent, R. J. Needs, and G. Rajagopal, Phys. Rev. B **59**, 12344 (1999).
- ⁶¹ N. D. Drummond and R. J. Needs, Phys. Rev. B 72, 085124 (2005).
- ⁶² C. J. Umrigar, J. Toulouse, C. Filippi, S. Sorella, and R. G. Hennig, Phys. Rev. Lett. 98, 110201 (2007).
- ⁶³ E. Lieb and D. Mattis, Phys. Rev. **125**, 164 (1962).
- ⁶⁴ S. Chiesa, D. M. Ceperley, R. M. Martin, and M. Holzmann, Phys. Rev. Lett. **97**, 076404 (2006).
- ⁶⁵ I. Affleck, Phys. Rev. Lett. **56**, 746 (1986).
- ⁶⁶ H. W. J. Blöte, J. L. Cardy, and M. P. Nightingale, Phys. Rev. Lett. **56**, 742 (1986).
- ⁶⁷ P. F. Loos, J. Chem. Phys. **138**, 064108 (2013).
- ⁶⁸ D. C. Mattis and E. H. Lieb, J. Math. Phys. 6, 304 (1965).
- ⁶⁹ H. J. Schulz, Phys. Rev. Lett. **64**, 2831 (1990)