Fracture Model Reduction and Optimization for Forchheimer Flows in Reservoir

P.J. Paranamana

Department of Mathematics and Statistics, Texas Tech University, Lubbock, TX, 79409-1042

E. Aulisa*

Department of Mathematics and Statistics, Texas Tech University, Lubbock, TX, 79409-1042

A. Ibragimov

Department of Mathematics and Statistics, Texas Tech University, Lubbock, TX, 79409-1042

M. Toda

Department of Mathematics and Statistics, Texas Tech University, Lubbock, TX, 79409-1042

Abstract

In this study, we analyze the flow filtration process of slightly compressible fluids in fractured porous media. We model the coupled fractured porous media system, where the linear Darcy flow is considered in porous media and the nonlinear Forchheimer equation is used inside the fracture.

Flow in the fracture is modeled as a reduced low dimensional BVP which is coupled with an equation in the reservoir. We prove that the solution of the reduced model can serve very accurately to approximate the solution of the actual high-dimensional flow in reservoir fracture system, because the thickness of the fracture is small. In the analysis we consider two types of Forchhemer flows in the fracture: isotropic and anisotropic, which are different in their

^{*}Corresponding author

Email addresses: pushpi.paranamana@ttu.edu (P.J. Paranamana), eugenio.aulisa@ttu.edu (E. Aulisa), akif.ibraguimov@ttu.edu (A. Ibragimov), magda.toda@ttu.edu (M. Toda)

nature.

Using method of reduction, we developed a formulation for an optimal design of the fracture, which maximizes the capacity of the fracture in the reservoir with fixed geometry. Our method, which is based on a set point control algorithm, explores the coupled impact of the fracture geometry and β –Forchheimer coefficient.

Keywords: non-linear flow analysis, Darcy-Forchheimer equations, fracture modeling, convergence analysis, optimization, diffusive capacity

2010 MSC: 35J25, 76S05, 76D

1. Introduction

The mathematical modeling and analysis of strongly coupled nonlinear problems in fractured porous media represent very valuable tools towards improving the modern methodologies of oil/gas recovery which use fracturing. Modern technologies allow numerous man-made fractures, in order to increase the productivity of the reservoir. Identifying an optimal fracture configuration for a given reservoir geometry is the major task in the fracturing technology. Due to the complexity of the parameters involved (such as the geometry of the reservoir, geometry of the fracture, and the velocity and the pressure of the nonlinear flow), finding an optimal length of the fracture that maximizes productivity is challenging.

Due to the fractures in the porous block, the velocity of filtration is higher, and therefore the inertial forces alter the linear relation between the velocity and the pressure gradient in Darcy's law [16, 13, 9, 8]. Therefore, studying the flow with non-Darcy effects is necessary [24, 7, 15, 21, 23]. The Darcy-Forchheimer equation (which demonstrates the momentum conservation), the continuity equation and the thermodynamical equation of the state between fluid density and pressure represent the building blocks towards modeling the flow in the reservoir domain [5, 9, 16]. We use a generalized nonlinear Forchheimer equation that serves as the momentum equation, in order to describe

the hydrodynamics in fractured porous media. [20, 18, 17, 19].

In this work, we discuss slightly compressible fluids with small permeability coefficients where the dissipative effect is dominant, as in natural reservoirs [16]. Since our applications are in geophysics and reservoir engineering, we consider fluid flows in the domain with different regimes of filtration in fracture and porous blocks, bounded by exterior impermeable boundary and interior boundary representing well.

To analyze the notion of well productivity index (PI), that is used in reservoir engineering to measure the capacity of the well and the available reserves [9, 22], we introduce an integral functional called Diffusive Capacity defined as total flux on the well surface divided by the pressure drawdown (difference between average pressures of the reservoir domain and the well boundary). Diffusive capacity mathematically is equal to PI.

Diffusive capacity is time independent in general. However, regardless of initial conditions, the Diffusive Capacity stabilizes to a constant value in long term dynamics [16, 22]. We analyze the regime with constant well production Q, which in general gives transient diffusive capacity. Even though the diffusive capacity depends on the initial data, observations from reservoir engineering show that, this time dependent characteristic stabilizes to the diffusive capacity of the PSS regime which in a sense serves as an attractor for the transient one [9, 22]. In case of PSS regime, pressure distribution can be represented as $P_{PSS(x,t)} = -At + W(x)$, where W(x) is a solution of specific steady state boundary value problem (BVP), and corresponding steady state diffusive capacity uniquely can be calculated as $\frac{Q}{\int_{\Omega} W(x)dx}$, where Ω is the size of the reservoir. In this article, we analyze the impact of the complex geometry of the fracture and non-linearity of the flow, on the value of steady state diffusive capacity. We explore the fractured reservoir domain, where the linear Darcy law is considered in the reservoir and the non linear Forchheimer equation is considered in the fracture.

We consider a reservoir/well system in which the vertical flow is negligible. Therefore, the domain of the flow is essentially two-dimensional. Understanding the behavior of hydrodynamical properties in a simple setting will provide a better insight into understanding the behavior of more complex, higher dimensional fluid structure problems. We consider the case when the fracture can be modeled as a thin but long rectangle with thickness h and length L. For manmade and natural geological fractures, the thickness ("opening of the fracture") is less than 0.1mm, while the characteristic reservoir size can be larger than 500m, therefore, solving the original two dimensional problem is numerically almost impossible. At the same time, velocity along the fracture length is much higher than the velocity inside porous media towards fracture.

Engineers often in practice, simplify the problem in 2-D modeling of reservoir fracture system and treat the fracture as 1-D sink with pressure equal to the value of the pressure on the well. This assumption leads to a significant over estimation of fracture capacity.

The goal of the research is to consider the actual nature of the problem which includes the nature of the flow inside the fracture and couple it with the flow in the porous media. We introduce a novel model of 1-D non-linear flow inside fracture and a source term distributed along the length. This source term coupled with the flow in the porous block, explicitly depend on the fracture thickness h and the β coefficient of the Forchheimer equation in the fracture. Then we analyze the difference between the solutions of the original problem with 2-D fracture and the one-dimensional one, in order to justify the introduction of the reduced model. We investigate isotropic and anisotropic flows in the fracture, separately. For the isotropic case for a given fracture, we prove the closeness of the two solutions of the original and the reduced 1-D model. In the anisotropic case, we consider the non-linear Forcheimer equation only along the fracture while the flow remains linear in the direction perpendicular to the fracture. For this case we prove a stronger result. Namely, even if the individual solutions are unbounded as the fracture thickness approaches zero, the difference between the solutions of the two problems is bounded, and does not depend on the size of the fracture thickness.

As a conclusion we prove the following Engineering statement.

Since the fracture thickness is several orders of magnitude smaller than the dimension of the reservoir, the reduced one dimensional model of the fracture provides an accurate value of the capacity of the actual 2-D fracture, and can take into account the Forchheimer coefficient β , the thickness and the length of the fracture.

We apply our method to investigate an optimization problem, which is of vital importance in fracturing technology. Using the developed model, we explore the optimization problem for the capacity of the fracture, with respect to its length, thickness, and Forchheimer coefficient β . As optimization factor, we use the diffusive capacity. The goal is to investigate the optimal fracture length that maximizes the diffusive capacity.

We solve the optimization problem in last section of the article, as the following inverse problem.

Inverse Problem: For a given length of the fracture, a prescribed pressure drawdown "PDD" in the reservoir, and a Forchheimer β parameter in the fracture, find the value of the total rate of production Q such that the solution of the pseudo-steady state problem has the prescribed value of "PDD".

It is evident that for linear Darcy flow "PDD" is linear with Q and therefore the problem is much simpler. To solve this problem for non-linear flows, we develop a mathematical formulation using a set point control algorithm [3, 4], and implement corresponding numerical schemes. For a fixed pressure drawdown, we find the diffusive capacity for different fracture lengths and various nonlinear flows. Numerical simulations were performed in order to calculate the diffusive capacity of a reservoir with a horizontal fracture - for different reservoir geometries. We analyze how the diffusive capacity changes as the fracture length and nonlinear term of the flow vary.

2. Formulation of the Problem

2.1. Reservoir/Porous Media Modeling

The pressure function plays a vital role in the oil filtration process in porous media bounded by the reservoir boundary and the well surface. Oil/gas is drained by the well built in the bounded reservoir domain. While small rate of productions, which are characterized by low velocity flows, are associated to the Darcy's law, fluid flows with high production rates give turbulent regimes, which create non Darcy phenomena [13, 16, 9, 8, 6]. Although there are various methods to model the non-Darcy case, the genaral Brinkman-Forchheimer equation appears to be the most suitable [12, 10, 13, 20].

Let \mathbf{v} be the velocity vector field and p be the pressure in porous media. The time dependent Brinkman-Forchheimer equation is given by [20, 5],

$$\left(\rho c_a \frac{\partial \mathbf{v}}{\partial t} - \mu \Delta \mathbf{v}\right) + \frac{\mu}{k} \mathbf{v} + \beta |\mathbf{v}| \mathbf{v} = -\nabla p, \text{ with } \beta = \frac{F \rho \phi}{k^{1/2}},$$
 (1)

where c_a is the acceleration coefficient, F is the Forchheimer coefficient, ϕ is the porosity, k is the permeability, μ is the viscosity, and ρ is the density of the fluid. Eq.(1) is interpreted as the momentum conservation equation.

Remark 2.1. In our intended application the parameters of the reservoir and fracture are isotropic and spacial dependent. Namely, $k = k_p$ and $\beta = 0$ in the porous block, and $k = k_f$ and $\beta \neq 0$ in the fracture.

The continuity equation is given by,

$$\frac{\partial \rho}{\partial t} + \nabla \cdot (\rho \mathbf{v}) = 0 \ . \tag{2}$$

We introduce some constraints (assumptions) and reduce the above equations to a scalar quasi-linear parabolic equation for pressure only.

Assumption 2.1. The permeability coefficient k is assumed to be very small, meaning that the dissipation in the porous media is dominant. That is, the first two terms on the L.H.S. of Eq.(1) (inertial and viscous terms) are assumed to be negligible. This is the case for natural reservoirs [16].

Assumption 2.2. The fluid is assumed to be slightly compressible and satisfies the equation of state given by

$$\rho' = \gamma^{-1} \rho \quad \left(\rho = \rho_0 \exp^{\gamma^{-1}(p - p_0)} \right) , \tag{3}$$

where γ is the compressibility constant of the fluid.

From assumptions 2.1 - 2.2, we obtain the following system of equations:

$$\rho' \frac{\partial p}{\partial t} = -\rho \nabla \cdot \mathbf{v} - \rho' \mathbf{v} \cdot \nabla p , \qquad (4)$$

$$-\nabla p - \frac{\mu}{k} \mathbf{v} - \beta |\mathbf{v}| \mathbf{v} = 0 , \qquad (5)$$

$$\rho' = \gamma^{-1}\rho \ . \tag{6}$$

Assumption 2.3. Since for many slightly compressible liquids γ^{-1} is of order 10^{-8} [1, 9], the term $\rho' \mathbf{v} \cdot \nabla p$ in Eq.(4) is negligible.

Finally, the system can be rewritten as

$$\rho' \frac{\partial p}{\partial t} = -\rho \nabla \cdot \mathbf{v} , \qquad (7)$$

$$-\nabla p - \frac{\mu}{k} \mathbf{v} - \beta |\mathbf{v}| \mathbf{v} = 0.$$
 (8)

We will refer to Eq.(7) as the continuity equation, Eq.(8) as the Forchheimer equation, and Eq.(6) as the state equation for the slightly compressible fluids.

Darcy-Forchheimer equation: The velocity vector field \mathbf{v} as a dependent variable can be uniquely represented as the following function of the pressure gradient.

$$\mathbf{v} = \mathbf{v}_{\beta} = -f_{\beta} (\|\nabla p\|) \nabla p, \qquad (9)$$

$$f_{\beta}(\|\nabla p\|) = \frac{2}{\alpha + \sqrt{\alpha^2 + 4\beta\|\nabla p\|}}.$$
 (10)

where $\alpha = \frac{\mu}{k}$.

Eq.(9) is referred as the Darcy-Forchheimer equation.

Note that in accordance to Remark 2.1 function f_{β} is different in porous block and inside fracture.

Lemma 2.1. Let f_{β} be defined by Eq.(10). Then, the velocity defined in the Darcy Forchheimer equation (9) solves the Forchheimer equation (8).

Proof. The proof follows from Lemma 2.1 in Ref.[5]. \Box

Assumption 2.4. The coefficient β in the non linear term of Eq.(9) does not depend on pressure. Changes of density for slightly compressible fluids have a minor impact on changes in the coefficient β [9].

Corollary 2.1. As $\beta \to 0$ in lemma 2.1, the Darcy-Forchheimer equation reduces to the Darcy equation.

Lemma 2.2. Let assumptions 2.1 - 2.4 hold and f_{β} be defined by the formula (9). Then the pressure function p satisfies the quasi linear parabolic equation

$$\frac{\partial p}{\partial t} = \gamma \nabla \cdot (f_{\beta}(\|\nabla p\|) \nabla p). \tag{11}$$

Proof. Substituting Eqs. (6) and (9) in the continuity equation (7), Eq. (11) will be obtained. \Box

2.2. Diffusive Capacity and Pseudo-Steady State Regime (PSS)

The system (7) - (8) characterizes the fluid flow of well exploitation in a reservoir. Various production regimes can be determined by different boundary conditions [14]. In our modeling, no flux is coming into or out of the exterior boundary of the reservoir. The IBVP for the system (7) - (9) is formulated by the well boundary condition, impermeable exterior boundary condition, and the initial well pressure. The solution of the IBVP illustrates the hydrodynamical properties of the reservoir well system.

The productivity index (PI) represents a concept used in reservoir engineering to characterize the efficiency of the well and the available reserves. It represents the relationship between production rate, average pressure of the reservoir, and the average pressure of the wellbore. To view this mathematically, we introduce the notion of an integral functional defined over the solutions of the IBVP for the system (7) - (9), called the diffusive capacity [5]. In this section, we explore the diffusive capacity as a generalization of the productivity index.

Let Ω , denote the reservoir domain bounded by the exterior no flux boundary Γ_{out} and the well surface Γ_w , with given total flax. Flow in vertical direction assumed to be equal zero.

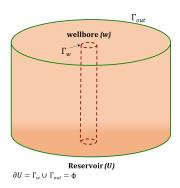


Figure 1: Reservoir Domain

Let $p_0(x)$ be the initial pressure of the reservoir. Let $\bar{p}_{\Omega}(t) = \frac{1}{\|\Omega\|} \int_{\Omega} p \ dx$ be the average pressure on Ω and $\bar{p}_w(t) = \frac{1}{\|\Gamma_w\|} \int_{\Gamma_w} p \ ds$ be the average pressure on Γ_w where $\|\Omega\|$ is the volume of the reservoir and $\|\Gamma_w\|$ is the area of the well.

Definition 2.1. Diffusive Capacity.

Let the pressure p and the velocity \mathbf{v} form the solution for the system (7) - (8) in the bounded domain Ω , with impermeable boundary condition $\mathbf{v} \cdot \mathbf{n} \big|_{\Gamma_{out}} = 0$ where \mathbf{n} is the outward unit normal on the piecewise smooth surface Γ_{out} . Assume for any t > 0, the pressure drawdown (PDD) on the well is positive: $(\bar{p}_{\Omega}(t) - \bar{p}_{w}(t) > 0)$. Then the diffusive capacity is defined by

$$J_p(t) = \frac{\int_{\Gamma_w} \mathbf{v} \cdot \mathbf{n} \, ds}{\bar{p}_{\Omega}(t) - \bar{p}_w(t)}.$$
 (12)

It has been observed on filed Data that when the well production rate Q(t) = Q = const, the well productivity index stabilizes to a constant value over time (see fo example [22]).

Definition 2.2. PSS regime.

Let the well production rate Q be time independent: $\int_{\Gamma_w} \mathbf{v} \cdot \mathbf{n} \, ds = Q$. The flow

regime is called a pseudo-steady state (PSS) regime, if the pressure drawdown is constant (i.e., $\bar{p}_{\Omega}(t) - \bar{p}_{w}(t) = constant$.)

Corollary 2.2. For any PSS regime, the diffusive capacity/PI is time-invariant.

2.2.1. PSS solution for the initial boundary value problem.

Let Ω be a bounded reservoir domain with impermeable exterior boundary and inner boundary Γ_w which model well. Assume that the well is operating under time independent constant rate of production Q and the initial reservoir pressure is known. Let the assumptions 2.1 - 2.3 hold. Then the IBVP modeling the oil filtration process can be formulated as

$$\rho \frac{\partial p}{\partial t} = -\rho \nabla \cdot \mathbf{v} \,, \tag{13}$$

$$-\nabla p - \frac{\mu}{k} \mathbf{v} - \beta |\mathbf{v}| \mathbf{v} = 0, \qquad (14)$$

$$\int_{\Gamma_{-}} \mathbf{v} \cdot \mathbf{n} ds = Q, \qquad (15)$$

$$\mathbf{v} \cdot \mathbf{n} \big|_{\Gamma_{out}} = 0 \,, \tag{16}$$

$$p(x, t_0) = p_0(x). (17)$$

Using the assumption 2.4, the IBVP reduces to

$$\gamma^{-1} \frac{\partial p}{\partial t} = \nabla \cdot (f_{\beta}(\|\nabla p\|) \nabla p) , \qquad (18)$$

$$\int_{\Gamma_w} f_{\beta} (\|\nabla p\|) \frac{\partial p}{\partial \mathbf{n}} ds = -Q, \qquad (19)$$

$$\frac{\partial p}{\partial \mathbf{n}}\Big|_{\Gamma_{out}} = 0,$$
 (20)

$$p(x, t_0) = p_0(x). (21)$$

Since the boundary condition on Γ_w is a single integral condition for the total flux, the IBVP (18)-(21) has infinitely many solutions and thus, it is ill posed. The diffusive capacity is defined as an integral characteristic of the solution and therefore lacks the uniqueness. So, we constrain the solution to an auxiliary problem with uniqueness up to an additive constant [5].

2.2.2. Steady state auxiliary BVP

Let Q be the rate of production. Assume that the boundary $\partial\Omega$ is smooth. Let W be the solution of the auxiliary steady state BVP

$$-\frac{Q}{\|\Omega\|} = \nabla \cdot (f_{\beta}(\|\nabla W\|)\nabla W) \text{ in } \Omega,$$
 (22)

$$W\big|_{\Gamma_{m}} = 0, (23)$$

$$\frac{\partial W}{\partial \mathbf{n}}\Big|_{\Gamma_{out}} = 0.$$
 (24)

Through integration by parts, we obtain

$$\int_{\Gamma_{vv}} f_{\beta}(\|\nabla W\|) \frac{\partial W}{\partial \mathbf{n}} ds = -Q.$$
 (25)

Proposition 2.1. Let W(x) be the solution of the auxiliary problem (22) - (24), then

$$p(x,t) = W(x) - \gamma At + K, \qquad (26)$$

where $A = \frac{Q}{\|\Omega\|}$, solves the IBVP (18) - (21). For this solution, we have the pseudo-steady state, and therefore the Diffusive Capacity is constant.

Proof. (See Ref. [5]). Proposition 2.1 is followed by substituting (26) to Eq.(18) and verifying boundary and initial conditions (19) - (21). \Box

2.3. Fractured Reservoir Modeling

In this section, we model the oil filtration process with a constant rate of production Q, for a fractured reservoir system.

Consider a fractured reservoir domain where the exterior boundary Γ_{out} is impermeable. Let $\Omega = \Omega_p \cup \Omega_f$, where Ω_p be the porous media domain, Ω_f be the fracture domain, Γ_f be the boundary between the fracture, and the porous media and Γ_{fout} be the extreme of the fracture.

Let \mathbf{v}_p, W_p, k_p be the velocity, the pressure and the permeability of the porous media, respectively. Let \mathbf{v}_f, W_f be the velocity and the pressure of the fracture, respectively. Let \mathbf{n}_p , and \mathbf{n}_f be the unit outward normal vectors to the porous medium and the fracture, respectively.

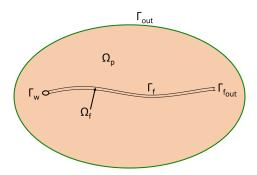


Figure 2: Fractured-Reservoir Domain

The auxiliary BVP (22) - (24) for the above mentioned reservoir-fracture system can be modeled as

$$-\frac{Q}{\|\Omega\|} = \nabla \cdot k_p \nabla W_p \qquad \text{in } \Omega_p \,, \tag{27}$$

$$\|\Omega\| = \nabla R_p \nabla V_p \qquad \text{in } \Omega_p, \qquad (21)$$

$$-\frac{Q}{\|\Omega\|} = \nabla \cdot f_{\beta}(\|\nabla W_f\|) \nabla W_f \qquad \text{in } \Omega_f, \qquad (28)$$

$$\mathbf{v}_p \cdot \mathbf{n}_p = 0 \qquad \qquad \text{on } \Gamma_{out} \,, \tag{29}$$

$$W_p = W_f \qquad \text{on } \Gamma_f \cup \Gamma_{f_{out}} \,, \tag{30}$$

$$\mathbf{v}_p \cdot \mathbf{n}_p = -\mathbf{v}_f \cdot \mathbf{n}_f \qquad \text{on } \Gamma_f \cup \Gamma_{f_{out}}, \qquad (31)$$

$$W = 0 on \Gamma_w. (32)$$

Here Eqs. (30) and (31) assure the continuity of the solutions and continuity of the fluxes across the interface Γ_f . Notice that we consider the linear Darcy law in the reservoir, while the non-linear Forchheimer equation is considered in the fracture.

3. Fracture Model Reduction

Now, we consider the fracture to be the rectangular region $\Omega_f = [0, L] \times [-\frac{h}{2}, \frac{h}{2}]$. In the following, we assume the fracture thickness h to be several orders of magnitude smaller than the dimension of the reservoir. Under this

assumption, we assume that the fracture Ω_f is an interior boundary of the flow in domain Ω_p , where a certain PDE has to be satisfied. Similarly, we model the well of the reservoir to be just a point located at the left extreme of the fracture line segment.

Then, we reduce the fracture region to the line segment on the x-axis, $\Gamma_f = [0, L]$, and the well as a point located at the origin.

For convenience in the reduced model we use the same notation Γ_f for the domain of fracture, that was used in the original model as the boundary of Ω_f .

Definition 3.1. We define

$$\bar{W}_f(x) = \frac{1}{h} \int_{-\frac{h}{2}}^{\frac{h}{2}} W dy,$$

to be the average pressure across the fracture thickness.

Assumption 3.1. Assume the thickness of the fracture, h, to be very small, and consider the pressure to be constant across thickness. Assume that the flux coming into the fracture from the boundary Γ_{fout} is negligible. Namely, we assume

$$\int_{\Gamma_{f,\dots,t}} \mathbf{v}_f \cdot \mathbf{n}_f ds = 0,$$

or, equivalently,

$$\partial_x W = \partial_x \bar{W}_f = 0 \ on \ \Gamma_{f_{out}}.$$

Theorem 3.1. Under Assumption 3.1, Eq. (28) and Eq. (31) can be reduced to

$$-\frac{Q}{\|\Omega\|}h = h\partial_x \left(f_\beta(\|\partial_x \bar{W}_f\|) \partial_x \bar{W}_f \right) + \left[\left[k_p \frac{\partial W_p}{\partial y}(x,0) \right] \quad on \ \Gamma_f , \tag{33} \right]$$

where $[f(x,0)] = f(x,0^+) - f(x,0^-)$.

Proof. Using Eqs. (28) and (9) and then integrating over the thickness of the fracture, we have

$$\int_{-\frac{h}{2}}^{\frac{h}{2}} -\frac{Q}{\|\Omega\|} dy = \int_{-\frac{h}{2}}^{\frac{h}{2}} -\nabla \cdot \mathbf{v} dy, \qquad (34)$$

or

$$-\frac{Q}{\|\Omega\|}h = -\int_{-\frac{h}{2}}^{\frac{h}{2}} \partial_x v_1 dy - \int_{-\frac{h}{2}}^{\frac{h}{2}} \partial_y v_2 dy,$$
 (35)

where $\mathbf{v} = \langle v_1, v_2 \rangle$. The second integral on the right hand side of Eq. (35) can be rewritten as

$$\int_{-\frac{h}{2}}^{\frac{h}{2}} \partial_{y} v_{2} dy = v_{2}\left(x, \frac{h}{2}\right) - v_{2}\left(x, -\frac{h}{2}\right)
= \mathbf{v}_{f}\left(x, \frac{h}{2}\right) \cdot \mathbf{n}_{f} + \mathbf{v}_{f}\left(x, -\frac{h}{2}\right) \cdot \mathbf{n}_{f}
= -\mathbf{v}_{p}\left(x, \frac{h}{2}\right) \cdot \mathbf{n}_{p} - \mathbf{v}_{p}\left(x, -\frac{h}{2}\right) \cdot \mathbf{n}_{p}
= -\left[-k_{p}\left(\frac{\partial W_{p}\left(x, \frac{h}{2}\right)}{\partial x}, \frac{\partial W_{p}\left(x, \frac{h}{2}\right)}{\partial y}\right) \cdot \langle 0, -1 \rangle \right]
-k_{p}\left(\frac{\partial W_{p}\left(x, -\frac{h}{2}\right)}{\partial x}, \frac{\partial W_{p}\left(x, -\frac{h}{2}\right)}{\partial y}\right) \cdot \langle 0, 1 \rangle \right]
= -\left[k_{p}\left(\frac{\partial W_{p}\left(x, \frac{h}{2}\right)}{\partial y} - \frac{\partial W_{p}\left(x, -\frac{h}{2}\right)}{\partial y}\right)\right].$$
(36)

Since h is assumed to be very small

$$\int_{-\frac{h}{2}}^{\frac{h}{2}} \partial_y v_2 dy = -\left[k_p \left(\frac{\partial W_p(x, 0^+)}{\partial y} - \frac{\partial W_p(x, 0^-)}{\partial y} \right) \right]
= -\left[\left[k_p \frac{\partial W_p}{\partial y}(x, 0) \right] \right].$$
(37)

which follows from Eq. (31), the continuity of the flux on the boundary. Here $\langle 0, 1 \rangle$ is the upward unit normal vector and $\langle 0, -1 \rangle$ is the downward unit normal vector to the fracture.

The first integral on the right hand side of Eq. (35) can be rewritten as

$$\int_{-\frac{h}{2}}^{\frac{h}{2}} \partial_x v_1 dy = \int_{-\frac{h}{2}}^{\frac{h}{2}} \left(\partial_x (-f_\beta \left(\|\partial_x \bar{W}_f\| \right) \partial_x \bar{W}_f) \right) dy$$

$$= -\partial_x \left(f_\beta (\|\partial_x \bar{W}_f\|) \partial_x \int_{-\frac{h}{2}}^{\frac{h}{2}} \bar{W}_f dy \right)$$

$$= -\partial_x \left(f_\beta (\|\partial_x \bar{W}_f\|) \partial_x (h\bar{W}_f) \right) . \tag{38}$$

Therefore, we obtain Eq.(33).

Finally, the system (27) - (32) can be reduced, and the model for the filtration process can be formulated as

$$-\frac{Q}{\|\Omega\|} = \nabla \cdot k_p \nabla W_p \qquad \qquad \text{in } \Omega_p = \Omega \setminus \Gamma_f \,, \tag{39}$$

$$\mathbf{v}_p \cdot \mathbf{n}_p = 0 \qquad \qquad \text{on } \Gamma_{out} \,, \tag{40}$$

$$W_p = \bar{W}_f \qquad \text{on } \Gamma_f \,, \tag{41}$$

$$-\frac{Q}{\|\Omega\|}h = h\partial_x \left(f_\beta(\|\partial_x \bar{W}_f\|) \partial_x \bar{W}_f \right) + \left[k_p \frac{\partial W_p}{\partial y}(x,0) \right] \quad \text{on } \Gamma_f, \quad (42)$$

$$W_p = \bar{W}_f = 0 \qquad \text{on } \Gamma_w \,, \tag{43}$$

$$\partial_x \bar{W} = 0$$
 on $\Gamma_{f_{out}}$. (44)

3.1. Estimates for the difference between solutions of original and reduced fracture models.

In this section, we justify the introduction of the reduced model (39)-(44). We analyze the difference between the solution for the original flow equation and the solution for the reduced fracture model in appropriate norms. We consider two types of flows in the fracture: isotropic (Section 3.1.1) and anisotropic (Section 3.1.2).

We denote Γ_f^{\pm} to be the top/bottom boundary (at $\lambda=\pm\frac{h}{2}$) of the fracture Ω_f and \mathbf{n}_f^{\pm} to be the unit outward normal vector on Γ_f^{\pm} . We investigate the stability of the reduced problem defined in the fracture domain Ω_f with given flux conditions on the boundaries Γ_f^{\pm} , $\Gamma_{f_{out}}$ and given pressure at Γ_w . Let $q^{\pm}(x)$ be given fluxes on Γ_f^{\pm} . Then $\left[\!\left[k_p\frac{\partial W_p}{\partial y}(x,0)\right]\!\right]$ in Eq. (42) equals to $-q^+(x)-q^-(x)$.

Next we prove closeness of the solutions of the reduced problem to the original one. Let W=W(x,y) be the actual pressure inside fracture Ω_f and $\bar{W}=\bar{W}(x)$ be the pressure solution of the reduced equation. Let $\nabla=\langle \partial_x, \partial_y \rangle$.

3.1.1. Isotropic Case

In this section, we provide estimates for the difference between two solutions for the isotropic case. The analysis will be based on the following results. **Lemma 3.1.** For $f_{\beta}(\|\nabla W\|)$ defined by Eq. (10), $1 \le q < 2$,

$$\int_{\Omega} \left(f_{\beta} \left(\|\nabla W_{1}\| \right) \nabla W_{1} - f_{\beta} \left(\|\nabla W_{2}\| \right) \nabla W_{2} \right) \cdot \nabla \left(W_{1} - W_{2} \right) d\Omega$$

$$\geq C \left\| \nabla \left(W_{1} - W_{2} \right) \right\|_{L^{q}}^{2} \left\{ 1 + \max \left(\|\nabla W_{1}\|_{L^{\frac{q}{2(2-q)}}}, \|\nabla W_{2}\|_{L^{\frac{q}{2(2-q)}}} \right) \right\}^{-1/2}.$$
(45)

Proof. The proof follows from Lemma III.11 in Ref [2] with a = 1/2.

Now, we investigate the difference between the solutions of the two problems defined below:

1. The flow equation for the original fracture is given by

$$-\frac{Q}{\|\Omega\|} = \nabla \cdot f_{\beta}(\|\nabla W\|) \nabla W, \qquad (46)$$

with the boundary conditions

$$-f_{\beta}(\|\nabla W\|)\nabla W \cdot \mathbf{n}_{f}^{+} = q^{+}(x), \qquad \text{on } \Gamma_{f}^{+}, \tag{47}$$

$$-f_{\beta}(\|\nabla W\|)\nabla W \cdot \mathbf{n}_{f}^{-} = q^{-}(x), \qquad \text{on } \Gamma_{f}^{-}, \tag{48}$$

$$W = 0, on \Gamma_w, (49)$$

$$-f_{\beta}(\|\nabla W\|)\frac{\partial W}{\partial \mathbf{n}_f} = 0, \qquad \text{on } \Gamma_{f_{out}}.$$
 (50)

2. The flow equation for the reduced 1-D fracture model, formulated as a 2-D problem, is given by

$$-\nabla \cdot f_{\beta}(\|\nabla \bar{W}\|)\nabla \bar{W} = \frac{Q}{\|\Omega\|} - \frac{1}{h} (q^{+}(x) + q^{-}(x)) \text{ in } \Omega_{f}, \qquad (51)$$

with boundary conditions

$$-f_{\beta}(\|\nabla \bar{W}\|)\nabla \bar{W} \cdot \mathbf{n}_{f}^{\pm} = 0, \qquad \text{on } \Gamma_{f}^{+} \cup \Gamma_{f}^{-}, \qquad (52)$$

$$\bar{W} = 0, \qquad \text{on } \Gamma_w, \tag{53}$$

$$-f_{\beta}(\|\nabla \bar{W}\|)\frac{\partial \bar{W}}{\partial \mathbf{n}_{f}} = 0, \qquad \text{on } \Gamma_{f_{out}}.$$
 (54)

Clearly the solution of the problem (51) - (54) is y independent.

Lemma 3.2. There exists a constant C depending on Ω , Q, q^+ and q^- such that the corresponding basic profiles W and \bar{W} satisfy

$$\|\nabla W\|_{L^{\frac{3}{2}}(\Omega)} \le C, \qquad \|\nabla \bar{W}\|_{L^{\frac{3}{2}}(\Omega)} \le C.$$

Proof. The proof follows from Theorem V.4 in Ref [2] with a = 1/2.

Theorem 3.2.

$$||W_x - \bar{W}_x||_{L^{\frac{3}{2}}(\Omega_f)}^2 + ||W_y||_{L^{\frac{3}{2}}(\Omega_f)}^2 \le C\left(||q^+||_{L^3(\Omega_f)}^2 + ||q^-||_{L^3(\Omega_f)}^2\right).$$
 (55)

Proof. Subtracting Eq. (51) from Eq. (46), multiplying by $W - \bar{W}$ and integrating over the volume of the fracture we obtain,

$$\int_{0}^{L} \int_{-\frac{h}{2}}^{\frac{h}{2}} -\nabla \cdot \left(f_{\beta}(\|\nabla W\|) \nabla W - f_{\beta}(\|\nabla \bar{W}\|) \nabla \bar{W} \right) \left(W - \bar{W} \right) dy dx
= \int_{0}^{L} \int_{-\frac{h}{2}}^{\frac{h}{2}} \frac{1}{h} \left(q^{+}(x) + q^{-}(x) \right) (W - \bar{W}) dy dx.$$
(56)

Using Green's formula (See Ref [11]) and boundary conditions 49 and 50, the above equation is equivalent to

$$I_1 = I_2 + I_3 \,, \tag{57}$$

where

$$I_{1} = \int_{0}^{L} \int_{-\frac{h}{2}}^{\frac{h}{2}} \left(f_{\beta}(\|\nabla W\|) \nabla W - f_{\beta}(\|\nabla \bar{W}\|) \nabla \bar{W} \right) \cdot \nabla \left(W - \bar{W} \right) dy dx, \quad (58)$$

$$I_2 = \int_0^L \int_{-\frac{h}{2}}^{\frac{h}{2}} \frac{1}{h} \left(q^+(x) + q^-(x) \right) (W - \bar{W}) \, dy dx \,, \tag{59}$$

$$I_{3} = \int_{0}^{L} \left(f_{\beta}(\|\nabla W\|) \nabla W - f_{\beta}(\|\nabla \bar{W}\|) \nabla \bar{W} \right) \cdot \mathbf{n}_{f}^{+}(W - \bar{W}) \Big|_{\frac{h}{2}} dy$$
$$+ \int_{0}^{L} \left(f_{\beta}(\|\nabla W\|) \nabla W - f_{\beta}(\|\nabla \bar{W}\|) \nabla \bar{W} \right) \cdot \mathbf{n}_{f}^{-}(W - \bar{W}) \Big|_{-\frac{h}{2}} dy. \tag{60}$$

Consider I_1 . By lemma 3.2 and 3.1 with q = 3/2, there exist positive constants C_0 and C_1 such that,

$$I_1 \ge C_0 \|\nabla (W - \bar{W})\|_{L^{\frac{3}{2}}}^2 \ge C_1 (\|W_x - \bar{W}_x\|_{L^{\frac{3}{2}}}^2 + \|W_y - \bar{W}_y\|_{L^{\frac{3}{2}}}^2)$$

$$= C_1 \left(\left\| W_x - \bar{W}_x \right\|_{L^{\frac{3}{2}}}^2 + \left\| W_y \right\|_{L^{\frac{3}{2}}}^2 \right). \tag{61}$$

Now consider I_3 . Due to the boundary conditions (47), (48) and since \overline{W} is y independent, we have

$$I_3 = \int_0^L -q^+(x)(W - \bar{W})\big|_{\frac{h}{2}} - q^-(x)(W - \bar{W})\big|_{-\frac{h}{2}} dx.$$
 (62)

It then follows that

$$I_{2} + I_{3} = \int_{0}^{L} q^{+}(x) \int_{-\frac{h}{2}}^{\frac{h}{2}} \frac{W(x,y) - W(x,\frac{h}{2})}{h} dy dx + \int_{0}^{L} q^{-}(x) \int_{-\frac{h}{2}}^{\frac{h}{2}} \frac{W(x,y) - W(x,-\frac{h}{2})}{h} dy dx.$$
 (63)

Using Holder, Cauchy and Poincare inequalities is not difficult to show that

$$|I_{2} + I_{3}| \leq \frac{1}{4\varepsilon} \left[\left(\int_{0}^{L} \int_{-\frac{h}{2}}^{\frac{h}{2}} |q^{+}|^{3} dy dx \right)^{\frac{2}{3}} + \left(\int_{0}^{L} \int_{-\frac{h}{2}}^{\frac{h}{2}} |q^{-}|^{3} dy dx \right)^{\frac{2}{3}} \right] + 2\varepsilon \left(\frac{2}{3} \right)^{\frac{4}{3}} \left(\int_{0}^{L} \int_{-\frac{h}{2}}^{\frac{h}{2}} |W_{y}|^{\frac{3}{2}} dy dx \right)^{\frac{4}{3}}.$$

$$(64)$$

Combining Eqs. (61), (63) and (64), choosing $\varepsilon = \frac{C_1}{4} \left(\frac{3}{2}\right)^{\frac{4}{3}}$ and setting $C_2 = \frac{1}{C_1} \left(\frac{2}{3}\right)^{\frac{4}{3}}$ yields

$$C_1 \|W_x - \bar{W}_x\|_{L^{\frac{3}{2}}}^2 + \frac{C_1}{2} \|W_y\|_{L^{\frac{3}{2}}}^2 \le C_2 \left(\|q^+\|_{L^3(\Omega_f)}^2 + \|q^-\|_{L^3(\Omega_f)}^2 \right).$$
 (65)

Therefore, we have

$$||W_x - \bar{W}_x||_{L^{\frac{3}{2}}(\Omega_f)}^2 + ||W_y||_{L^{\frac{3}{2}}(\Omega_f)}^2 \le C\left(||q^+||_{L^3(\Omega_f)}^2 + ||q^-||_{L^3(\Omega_f)}^2\right), \quad (66)$$

with
$$C = 2C_2/C_1$$
.

Remark 3.1. From the theorem above, it follows that for a given fracture with thickness h, the difference between the solutions of the two problems can be controlled by the boundary data. For h going to zero, the constant C in 3.2 will grow since each individual solution will diverge with order h^{-s} , for some s > 0. Then, the above theorem will not be sufficient.

However, it should be noted that in the reservoir-fracture system as h goes to zero, the fracture vanishes, and the oil flows toward the well similarly to the unfractured case. Then as h becomes smaller, q^+ and q^- gets smaller as well, and therefore the individual velocities remain bounded. In this setting the above theorem is still valid.

In the next section, we will prove a better result as h goes to zero, which will work also for unbounded individual solutions, by making a stronger assumption on the type of the non-linearity the flow is subjected to.

3.1.2. Anisotropic Case

In this section, we provide estimates for the difference between two solutions for small fracture thickness assuming the flow to be anisotropic.

In particular we assume that only the velocity component parallel to the fracture is subjected to the Forchheimer equation, while the component perpendicular to the fracture is subjected to Darcy law. Namely, we assume that in (8), $\mathbf{v} = (v_1, v_2)$ is subjected to the non-linear anisotropic equation of the form

$$-p_x - \frac{\mu}{k}v_1 - \beta|v_1|v_1 = 0,$$

- $p_y - \frac{\mu}{k}v_2 = 0.$

In this case the non-linear function in (10) becomes the tensor

$$F_{eta}(oldsymbol{\eta}) = egin{bmatrix} f_{eta}(|\eta_1|) & 0 \ 0 & k \end{bmatrix} \, ,$$

where $\eta = (\eta_1, \eta_2)$, and $f_{\beta}(|\eta_1|) = \frac{2}{\alpha + \sqrt{\alpha^2 + 4\beta |\eta_1|}}$.

In the analysis, we will use the following properties.

Lemma 3.3. For $f_{\beta}(|\eta|)$ defined as above, the function $f_{\beta}(|\eta|)|\eta|$ is strictly monotonic on bounded sets. More precisely,

$$\left(f_{\beta}(|\eta_{1}|)\eta_{1} - f_{\beta}(|\eta_{2}|)\eta_{2}\right)(\eta_{1} - \eta_{2})
\geq \frac{1}{2}f_{\beta}\left(\max(|\eta_{1}|, |\eta_{2}|)\right)(\eta_{1} - \eta_{2})^{2}.$$
(67)

Proof. The proof follows from Proposition III.6 in Ref. [2]), where $\lambda = 1$ and η is one dimensional.

Lemma 3.4. Let

$$g(u) = \left(\sqrt{1+|u|} - 1\right) \operatorname{sign}(u).$$

Then

$$g'(u) = \frac{1}{2\sqrt{1+|u|}} \le 1/2,$$

and

$$(g(u) - g(v))^2 \ge (\sqrt{0.5u} \operatorname{sign}(u) - \sqrt{0.5v} \operatorname{sign}(v))^2$$
 if $\max(|u|, |v|) \ge 24$.

Proof. Let $u \geq 24$ fixed. It is not difficult to show that the piecewise defined function

$$l(v) = \begin{cases} l^{-}(v) = (g(u) - g(v))^{2} - (\sqrt{0.5u} + \sqrt{-0.5v})^{2} & \text{for } v < 0\\ l^{+}(v) = (g(u) - g(v))^{2} - (\sqrt{0.5u} - \sqrt{0.5v})^{2} & \text{for } v \ge 0 \end{cases}$$

is continuous, differentiable and satisfies $l(v) \geq 0$, for all v. In particular, for any given $u \geq 24$, the function l(v) has three critical points v_1 , v_2 and v_3 , such that $v_1 < 0 < v_2 < v_3 = u$, with v_3 being an absolute minimum and $l(v_3) = 0$.

For $u \leq -24$ the proof is similar. Moreover by symmetry of u and v, the same argument can be repeated by fixing $|v| \geq 24$ and letting u vary.

Now, we investigate the difference between the solutions of the two problems defined below:

1. The flow equation for the original fracture is given by

$$-\frac{\partial}{\partial x}\left(f_{\beta}\left(\left|W_{x}\right|\right)W_{x}\right) - \frac{\partial}{\partial y}\left(kW_{y}\right) = \frac{Q}{\left\|\Omega\right\|} \text{ in } \Omega_{p}, \qquad (68)$$

with boundary conditions

$$-k\nabla W \cdot \mathbf{n}_f^+ = q^+(x), \qquad \text{on } \Gamma_f^+, \qquad (69)$$

$$-k\nabla W \cdot \mathbf{n}_f^- = q^-(x), \qquad \text{on } \Gamma_f^-, \qquad (70)$$

$$W = 0, on \Gamma_w, (71)$$

$$-f_{\beta}(|W_x|)\frac{\partial W}{\partial \mathbf{n}_f} = 0, \qquad \text{on } \Gamma_{f_{out}}.$$
 (72)

2. The flow equation for the reduced fracture model is given by

$$-\frac{\partial}{\partial x} \left(f_{\beta} \left(\left| \bar{W}_{x} \right| \right) \bar{W}_{x} \right) = \frac{Q}{\|\Omega\|} - \frac{1}{h} \left(q^{+}(x) + q^{-}(x) \right) \text{ in } \Omega_{f}, \tag{73}$$

with boundary conditions

$$-k\nabla \bar{W} \cdot \mathbf{n}_f^{\pm} = 0, \qquad \text{on } \Gamma_f^+ \cup \Gamma_f^-, \qquad (74)$$

$$\bar{W} = 0,$$
 on Γ_w , (75)

$$-f_{\beta}(|\bar{W}_x|)\frac{\partial \bar{W}}{\partial \mathbf{n}_f} = 0, \qquad \text{on } \Gamma_{f_{out}}.$$
 (76)

Theorem 3.3.

$$\int_{0}^{L} \int_{-\frac{h}{2}}^{\frac{h}{2}} \left(f_{\beta} \left(|W_{x}| \right) W_{x} - f_{\beta} \left(\left| \bar{W}_{x} \right| \right) \bar{W}_{x} \right) (W_{x} - \bar{W}_{x}) + \frac{k}{2} W_{y}^{2} \, dy \, dx \\
\leq \frac{h}{2k} \int_{0}^{L} \left(q^{-} \right)^{2} + \left(q^{+} \right)^{2} dx. \tag{77}$$

Moreover,

$$\int_{0}^{L} \int_{-\frac{h}{2}}^{\frac{h}{2}} \frac{k}{2} \frac{\alpha^{2}}{\beta} \left(\sqrt{|W_{x}|} \operatorname{sign}(W_{x}) - \sqrt{|\bar{W}_{x}|} \operatorname{sign}(\bar{W}_{x}) \right)^{2} \mathcal{H}\left(W_{x}, \bar{W}_{x}\right) + \frac{k}{6} \left(W_{x} - \bar{W}_{x}\right)^{2} \left(1 - \mathcal{H}\left(W_{x}, \bar{W}_{x}\right)\right) + \frac{k}{2} W_{y}^{2} dy dx \\
\leq \frac{h}{2k} \int_{0}^{L} \left(q^{+}\right)^{2} + \left(q^{-}\right)^{2} dx, \tag{78}$$

where

$$\mathcal{H}(\zeta, \eta) = \begin{cases} 1, & \text{if } \max(|\zeta|, |\eta|) \ge \frac{6\alpha^2}{\beta} \\ 0, & \text{otherwise} \end{cases}$$
 (79)

Proof. Subtracting Eq. (73) from Eq. (68), multiplying by $W - \bar{W}$ and integrating over the volume of the fracture we obtain,

$$\int_{0}^{L} \int_{-\frac{h}{2}}^{\frac{h}{2}} \left(-\frac{\partial}{\partial x} \left(f_{\beta} \left(|W_{x}| \right) W_{x} - f_{\beta} \left(\left| \bar{W}_{x} \right| \right) \bar{W}_{x} \right) - \frac{\partial}{\partial y} k W_{y} \right) \left(W - \bar{W} \right) dy dx$$

$$= \int_{0}^{L} \int_{-\frac{h}{2}}^{\frac{h}{2}} \frac{1}{h} \left(q^{+}(x) + q^{-}(x) \right) \left(W - \bar{W} \right) dy dx . \tag{80}$$

Using Green's formula (See Ref [11]) and boundary conditions 71 and 72, the above equation is equivalent to

$$I_1 = I_2 + I_3 \,, \tag{81}$$

where

$$I_{1} = \int_{0}^{L} \int_{-\frac{h}{2}}^{\frac{h}{2}} \left(f_{\beta} \left(|W_{x}| \right) W_{x} - f_{\beta} \left(\left| \bar{W}_{x} \right| \right) \bar{W}_{x} \right) \left(W_{x} - \bar{W}_{x} \right) + k W_{y}^{2} dy dx,$$
(82)

$$I_2 = \int_0^L \int_{-\frac{h}{2}}^{\frac{h}{2}} \frac{1}{h} \left(q^+(x) + q^-(x) \right) (W - \bar{W}) \, dy dx \,, \tag{83}$$

$$I_{3} = \int_{0}^{L} \left(f_{\beta} \left(|W_{x}| \right) W_{x} - f_{\beta} \left(\left| \bar{W}_{x} \right| \right) \bar{W}_{x} \right) \cdot \mathbf{n}_{f}^{+} (W - \bar{W}) \Big|_{\frac{h}{2}} dy$$

$$+ \int_{0}^{L} \left(f_{\beta} \left(|W_{x}| \right) W_{x} - f_{\beta} \left(\bar{W}_{x} \right) \bar{W}_{x} \right) \cdot \mathbf{n}_{f}^{-} (W - \bar{W}) \Big|_{-\frac{h}{2}} dy. \tag{84}$$

Consider I_3 . Due to the boundary conditions (69), (70) and since \overline{W} is y independent, we have

$$I_3 = \int_0^L -q^+(x)(W - \bar{W})\big|_{\frac{h}{2}} - q^-(x)(W - \bar{W})\big|_{-\frac{h}{2}} dx.$$
 (85)

It then follows that

$$I_{2} + I_{3} = \int_{0}^{L} q^{+}(x) \int_{-\frac{h}{2}}^{\frac{h}{2}} \frac{W(x,y) - W\left(x,\frac{h}{2}\right)}{h} dy dx + \int_{0}^{L} q^{-}(x) \int_{-\frac{h}{2}}^{\frac{h}{2}} \frac{W(x,y) - W\left(x,-\frac{h}{2}\right)}{h} dy dx.$$
 (86)

Using Cauchy and Poincare inequalities we have

$$|I_2 + I_3| \le \frac{h}{4\varepsilon} \int_0^L (q^+)^2 + (q^-)^2 dx + \varepsilon \int_0^L \int_{-\frac{h}{2}}^{\frac{h}{2}} W_y^2 dy dx.$$
 (87)

Combining Eqs. (81), (82) and (87) and selecting $\varepsilon=k/2$, we get

$$\int_{0}^{L} \int_{-\frac{h}{2}}^{\frac{h}{2}} \left(f_{\beta} \left(|W_{x}| \right) W_{x} - f_{\beta} \left(\left| \bar{W}_{x} \right| \right) \bar{W}_{x} \right) (W_{x} - \bar{W}_{x}) + \frac{k}{2} W_{y}^{2} \, dy \, dx \\
\leq \frac{h}{2k} \int_{0}^{L} \left(q^{-} \right)^{2} + \left(q^{+} \right)^{2} dx. \tag{88}$$

Now, using lemma 3.4 we obtain

$$f_{\beta}\left(\left|W_{x}\right|\right)W_{x}=k\frac{\alpha^{2}}{2\beta}\left(\sqrt{1+\left|4\frac{\beta}{\alpha^{2}}W_{x}\right|}-1\right)\operatorname{sign}\left(4\frac{\beta}{\alpha^{2}}W_{x}\right)=k\frac{\alpha^{2}}{2\beta}\;g\left(4\frac{\beta}{\alpha^{2}}W_{x}\right),$$

and

$$\frac{\partial g\left(4\frac{\beta}{\alpha^2}W_x\right)}{\partial W_x} \le 2\frac{\beta}{\alpha^2}.$$

It then follows that

$$|W_x - \bar{W}_x| \ge \frac{\alpha^2}{2\beta} \left| g\left(4\frac{\beta}{\alpha^2} W_x\right) - g\left(4\frac{\beta}{\alpha^2} \bar{W}_x\right) \right| ,$$

and

$$\left(f_{\beta}\left(|W_{x}|\right)W_{x} - f_{\beta}\left(\left|\bar{W}_{x}\right|\right)\bar{W}_{x}\right)\left(W_{x} - \bar{W}_{x}\right) \\
\geq k\left(\frac{\alpha^{2}}{2\beta}\right)^{2} \left[g\left(4\frac{\beta}{\alpha^{2}}W_{x}\right) - g\left(4\frac{\beta}{\alpha^{2}}\bar{W}_{x}\right)\right]^{2}.$$
(89)

If $\max(|W_x|, |\bar{W}_x|) \ge 6\frac{\alpha^2}{\beta}$, due to Lemma 3.4, the right hand side of the above inequality is greater than or equal to

$$k \left(\frac{\alpha^2}{2\beta}\right)^2 \left(\sqrt{2\frac{\beta}{\alpha^2}} |W_x| \operatorname{sign}\left(4\frac{\beta}{\alpha^2} W_x\right) - \sqrt{2\frac{\beta}{\alpha^2}} |\bar{W}_x| \operatorname{sign}\left(4\frac{\beta}{\alpha^2} \bar{W}_x\right)\right)^2$$

$$= \frac{k}{2} \frac{\alpha^2}{\beta} \left(\sqrt{|W_x|} \operatorname{sign}(W_x) - \sqrt{|\bar{W}_x|} \operatorname{sign}(\bar{W}_x)\right)^2. \tag{90}$$

On the other hand, if $\max(|W_x|, |\bar{W}_x|) < 6\frac{\alpha^2}{\beta}$, due to Lemma 3.3, we have

$$\left(f_{\beta}\left(|W_{x}|\right)W_{x} - f_{\beta}\left(\left|\bar{W}_{x}\right|\right)\bar{W}_{x}\right)\left(W_{x} - \bar{W}_{x}\right)$$

$$\geq \frac{1}{2}f_{\beta}\left(6\frac{\alpha^{2}}{\beta}\right)\left(W_{x} - \bar{W}_{x}\right)^{2} = \frac{k}{6}\left(W_{x} - \bar{W}_{x}\right)^{2}.$$
(91)

Combining Eqs. (89), (90) and (91) we obtain

$$\int_{0}^{L} \int_{-\frac{h}{2}}^{\frac{h}{2}} \left[f_{\beta} \left(|W_{x}| \right) W_{x} - f_{\beta} \left(|\bar{W}_{x}| \right) \bar{W}_{x} \right] \left(W_{x} - \bar{W}_{x} \right) dy dx
\geq \frac{k}{2} \int_{0}^{L} \int_{-\frac{h}{2}}^{\frac{h}{2}} \frac{\alpha^{2}}{\beta} \left(\sqrt{|W_{x}|} \operatorname{sign} \left(W_{x} \right) - \sqrt{|\bar{W}_{x}|} \operatorname{sign} \left(\bar{W}_{x} \right) \right)^{2} \mathcal{H} \left(W_{x}, \bar{W}_{x} \right) dy dx
+ \frac{k}{6} \int_{0}^{L} \int_{-\frac{h}{2}}^{\frac{h}{2}} \left(W_{x} - \bar{W}_{x} \right)^{2} \left(1 - \mathcal{H} \left(W_{x}, \bar{W}_{x} \right) \right) dy dx .$$
(92)

where \mathcal{H} was defined in (79). Finally taking into account Eqs. (88) and (92), it follows that

$$\int_{0}^{L} \int_{-\frac{h}{2}}^{\frac{h}{2}} \frac{k}{2} \frac{\alpha^{2}}{\beta} \left(\sqrt{|W_{x}|} \operatorname{sign}(W_{x}) - \sqrt{|\bar{W}_{x}|} \operatorname{sign}(\bar{W}_{x}) \right)^{2} \mathcal{H}\left(W_{x}, \bar{W}_{x}\right)
+ \frac{k}{6} \left(W_{x} - \bar{W}_{x}\right)^{2} \left(1 - \mathcal{H}\left(W_{x}, \bar{W}_{x}\right)\right) + \frac{k}{2} W_{y}^{2} dy dx
\leq \frac{h}{2k} \int_{0}^{L} \left(q^{+}\right)^{2} + \left(q^{-}\right)^{2} dx .$$
(93)

Remark 3.2. From the theorem above, it follows that in the considered anisotropic case, the estimate for the difference between the solutions of the original problem and the reduced problem does not depend on the size of the fracture thickness h. Taking into account that each individual solution will diverge as h goes to zero, with order h^{-s} , for some s > 0, this represents a much stronger estimate with respect to the one obtained in the isotropic case.

4. Optimization of the Fracture Length

In this section, we investigate the optimal fracture length that gives the maximum diffusive capacity/PI for a reservoir domain with a horizontal line fracture, using the reduced fracture model obtained in the previous section. In particular, for a given pressure drawdown, PDD, we aim to find the optimal length of the fracture for which the diffusive capacity is maximized.

In natural reservoirs, the pressure drawdown is a physical characteristic of the oil recovery. It is observed on the field that for constant production rate Q, after a short transition, the PDD remains constant for a long time. This is the case idealized in the pseudo-steady state regime previously introduced. Namely, PDD equals

$$PDD = \bar{p}_{\Omega}(t) - \bar{p}_{w}(t)$$

$$= \frac{1}{\|\Omega\|} \int_{\Omega} p \, d\Omega - \frac{1}{\|\Gamma_{w}\|} \int_{\Gamma_{w}} p \, dx.$$

and using Eq. (26) yields

$$PDD = \frac{1}{\|\Omega\|} \int_{\Omega} \left(W - \gamma A + K \right) d\Omega - \frac{1}{\|\Gamma_w\|} \int_{\Gamma_w} \left(W - \gamma A + K \right) dx.$$

Using the boundary condition on the well, Eq. (43), it follows that

$$PDD = \frac{1}{\|\Omega\|} \int_{\Omega} W d\Omega = const.$$

Then using Eq. (12), the diffusive capacity (productivity index) becomes

$$J_p = \frac{Q}{PDD} = \frac{Q}{\frac{1}{\|\Omega\|} \int_{\Omega} W d\Omega}.$$
 (94)

For a given fracture length L (for a given geometry), the value of Q that provides a prescribed value of the pressure drawdown is unknown. We need to solve the inverse problem: find Q such that the solution of the system (39)-(44) gives a prescribed value of PDD.

To solve this, the following algorithm described in [3, 4] can be used.

4.1. Set point control algorithm

The following algorithm is very general and provides a recipe to easily solve inverse problems as the one described above. All the details can be found in [3, 4]. Here we just sketch a constructive proof of the algorithm that we adapt for our purpose. Consider the following *single input single output* (SISO) abstract system

$$Az + Fz + B_{in}\gamma = 0, (95)$$

$$y = Cz, (96)$$

where z is the state variable, A is some linear homogeneous operator, F is some non linear function, B_{in} is the input operator, and C is the output operator.

The objective is to find γ for Eq. (95) such that

$$Cz = y_r, (97)$$

for a given target y_r . We assume that such a γ exists.

Lemma 4.1. The solution of the system

$$\begin{cases}
AX + B_{in} = 0 \\
Az + Fz + B_{in}\gamma = 0 \\
A\tilde{z} + Fz = 0
\end{cases}$$
(98)

with

$$\gamma = \frac{y_r - C\tilde{z}}{CX},\tag{99}$$

satisfies the constraint

$$y_r = Cz$$
.

Proof. Using the first equation in the system (98), we have

$$X = -A^{-1}B_{in} \,. \tag{100}$$

Let

$$G = CX = -CA^{-1}B_{in}. (101)$$

From the second and third equations in the system (98), we have

$$z = -A^{-1}(Fz + B_{in}\gamma) , (102)$$

$$\tilde{z} = -A^{-1}(Fz). \tag{103}$$

From Eqs. (99), (101) and (103), we have

$$y_r = C\tilde{z} + G\gamma = -CA^{-1}(Fz + B_{in}\gamma). \tag{104}$$

Finally, substituting Eq. (102) in the above equation we get the desired identity

$$y_r = Cz. (105)$$

4.2. Solution Strategy

1. Consider the reservoir-well domain with no fracture (L=0). Let W_p^0 be the solution of the PDE system (39) - (44) when L=0. Then the system reduces to

$$\nabla \cdot \left(-k_p \nabla W_p^0 \right) = \frac{Q}{\|\Omega\|} \qquad \text{on } \Omega_p \,, \tag{106}$$

$$-k_p \nabla W_p^0 \cdot \mathbf{n_p} = 0 \qquad \text{on } \Gamma_{out} \,, \tag{107}$$

$$W_p^0 = 0 \qquad \text{on } \Gamma_w \,. \tag{108}$$

Set

$$PDD^* = \frac{1}{\|\Omega\|} \int_{\Omega_p} W_p^0 d\Omega.$$

2. Consider the reservoir-well system with fracture length equal to L. Let W(L,Q) be the solution of system (39) - (44) for given Q. The inverse problem consists in finding Q such that $PDD(L,Q) = PDD^*$.

Let k_p be the permeability of porous medium, k_f be the linear part of the permeability of the fracture, and f_{β} be defined as in Eq.(10). In order to use the set point algorithm described in section 4.1, we need to introduce certain operators.

The homogeneous linear operator A, applied to the state variable $\Psi = \{\Psi_p, \Psi_f\}$, corresponds to

$$A(\Psi) = \left\{ \nabla \cdot (-k_p \nabla \Psi_p), \ \left[\left[-k_p \frac{\partial \Psi_p}{\partial y}(x, 0) \right] \right] + h \nabla \cdot (-k_f \nabla \Psi_f) \right\}, \quad (109)$$

with domain

$$D(A) = \left\{ \Psi_p \in H^1(\Omega_p), \ \Psi_f \in H^1(\Gamma_f) : \ \Psi_p|_{\Gamma_f} = \Psi_f, \right.$$
$$\left. -k_p \nabla \Psi_p \cdot \mathbf{n}_p|_{\Gamma_{out}} = 0, \ \Psi_f|_{\Gamma_w} = 0, \ -k_f \partial_x \Psi_f|_{\Gamma_{fout}} = 0 \right\}.$$
(110)

The non linear operator F corresponds to

$$F(\Psi) = \{0, -h\nabla \cdot (-k_f \nabla \Psi_f) + h\nabla \cdot (-f_\beta \nabla \Psi_f)\}. \tag{111}$$

The input operator B_{in} corresponds to

$$B_{in} = \left\{ -\frac{1}{\|\Omega\|}, -\frac{h}{\|\Omega\|} \right\}. \tag{112}$$

The output operator C corresponds to

$$C(\Psi) = \frac{1}{\|\Omega\|} \int_{\Omega} \Psi \, d\Omega$$
$$= \frac{1}{\|\Omega_p\| + h \, L} \left(\int_{\Omega_p} \Psi_p \, d\Omega + h \int_{\Gamma_f} \Psi_f dx \right). \tag{113}$$

These operators will enable us to solve the system (98), where we set $y_r = PDD^*$.

The diffusive capacity J_p will be determined using Eq. (94), for a given fracture length L and for a given value of β . We investigate this problem for different reservoir geometries, different fracture lengths and different values of β .

4.3. Numerical Simulations

In this section, we evaluate the diffusive capacity for different reservoir geometries with a horizontal planar fracture. We analyze how the diffusive capacity behaves as the fracture length L and the parameter β change. All the simulations have been performed using the COMSOL Multiphysics software.

4.3.1. Cylindrical reservoir with horizontal planar fracture

The following is an analysis of the diffusive capacity for a horizontal planar fracture in a cylindrical reservoir.

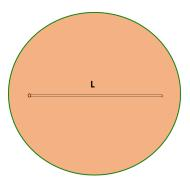


Figure 3: Horizontal planar fracture in a cylindrical reservoir

We use the solution strategy described in the previous section to solve the problem of finding the production rate, which results in a desired pressure drawdown. Next, we calculate the corresponding diffusive capacity. We analyze how the diffusive capacity varies, while the fracture length and the parameter β change.

First, we consider the reservoir-well domain with no fracture and set Q=1000. Solving the system in step 1 of Section 4.2, we obtain the value of the pressure drawdown, as $PDD^* = 988.06$. The diffusive capacity for this value is

$$J_p^* = \frac{Q}{PDD^*} = 1.0121.$$

Then, we consider the reservoir-well system with fracture, where both L and β change. Following the procedure in step 2 of Section 4.2 and imposing the pressure drawdown PDD(L, β)=PDD*, we evaluate the diffusive capacity $J_p(L, \beta)$ using Eq. (94).

10 20 30 40 50 β 1.0E-052.23452.66682.90453.02183.0741.0E-041.84511.94181.98681.99721.9957 1.0E-031.4121 1.4163 1.4287 1.4235 1.4158 1.0E-021.1911 1.1834 1.1964 1.1898 1.182 1.0E-011.15241.1451 1.1627 1.1566 1.1483

Table 1: Diffusive capacity for a cylindrical reservoir.

It can be observed that, as the length of the fracture increases, the diffusive capacity (productivity index) increases. However, as the non linear coefficient term β increases, the diffusive capacity decreases. For large values of β for which the nonlinear term dominates, the diffusive capacity saturates - even if the length L of the fracture is increased.

4.3.2. Rectangular reservoir with horizontal planar fracture

The following is an analysis of the diffusive capacity for a horizontal planar fracture in a rectangular reservoir.

We set Q=1000 and carry out the same procedure as in 4.3.1. For the reservoir with no fracture, we obtain the pressure drawdown equal to $PDD^* = 1023.9$. The diffusive capacity for this value is $J_p^* = 0.97664$. Then we consider the reservoir with fracture and calculate the diffusive capacity $J_p(L.\beta)$ while the length L of the fracture and the parameter β change.




Figure 4: Horizontal planar fracture in a rectangular reservoir

Table 2: Productivity Index for a rectangular reservoir.

β L	10	20	30	40	50
1.0E-05	2.1848	2.7026	2.9917	3.1925	3.2631
1.0E-04	1.8265	1.9938	2.0333	2.0829	2.0718
1.0E-03	1.4154	1.5039	1.4806	1.5077	1.4838
1.0E-02	1.2155	1.3266	1.2724	1.3022	1.2735
1.0E-01	1.2635	1.3829	1.2812	1.3196	1.284

We can see that the diffusive capacity increases while increasing the length of the fracture, but decreases when the nonlinear coefficient term β increases. Also, it can be observed that, for large values of β for which the nonlinear term dominates, the diffusive capacity saturates even if the length of the fracture increases.

5. Conclusion

In this paper, we investigated Forchheimer flows in bounded reservoir domains with fractures. Generalizing our previous work and characterizing the constraints on the flow, we formulated an IBVP that describes the oil filtration process of fractured reservoir domain. We developed a mathematical approach to identify the productivity index that measures the efficiency of the well. We introduced the notion of diffusive capacity, as an integral functional over a solution of the IBVP. We established a steady state auxiliary problem which gives

a time invariant solution for the IBVP and obtained the time invariant diffusive capacity.

We analyzed the difference between the solution of the original problem with 2-D flow inside the fracture and the one-dimensional one in appropriate norms, for two types of flows, isotropic and anisotropic. For the isotropic case we proved the closeness of the solutions of the two problems. In particular, we showed that, for a given fracture domain, the difference between the solutions of the two problems can be controlled by the boundary data.

For anisotropic flow, where non-linear Forchheimer equation holds only along the fracture, while the flow remains linear in the direction perpendicular to the fracture, we proved a stronger result. Namely, even if the individual solutions are unbounded as the fracture thickness approaches zero, the difference between the solutions of the two problems is bounded, and does not depend on the size of the fracture thickness. Therefore we validate the introduction of the reduced model and conclude that the reduced one dimensional model of the fracture provides an accurate solution to approximate the actual 2-D flow, thus can be used in whole domain reservoir simulators.

We developed an approach to investigate the optimal fracture length that maximizes the diffusive capacity using a set point control algorithm. We considered different reservoir geometries, and analyzed how the diffusive capacity changes while the fracture length and the Forchheimer β factor vary. Numerical simulations confirmed that the diffusive capacity increases with increasing fracture length, but decreases with increasing β values. Moreover, we observed that, for large values of β for which the nonlinear term dominates, the diffusive capacity saturates even if the fracture length increases. Therefore, we conclude that increasing the fracture length after the saturation point is a waste of resources.

Even though this analysis was performed for a simple model, the methods we employed in this paper can be used for more complex problems, involving nonlinear flows in complex fractured geometries, which will be investigated in our future work.

6. Acknowledgments

This work was supported by the National Science Foundation grant DMS-1412796.

References

- [1] Donald G Aronson. The porous medium equation. *Lecture Notes Math*, 1224:1–46, 1986.
- [2] Eugenio Aulisa, Lidia Bloshanskaya, Luan Hoang, and Akif Ibragimov. Analysis of generalized Forchheimer flows of compressible fluids in porous media. *Journal of Mathematical Physics*, 50(10):103102, 2009.
- [3] Eugenio Aulisa and David Gilliam. A numerical algorithm for set-point regulation of non-linear parabolic control systems. *International Journal of Numerical Analysis and Modeling*, 11(1):54–85, 2014.
- [4] Eugenio Aulisa and David Gilliam. A practical guide to geometric regulation for distributed parameter systems. CRC Press, 2015.
- [5] Eugenio Aulisa, Akif Ibragimov, Peter Valko, and Jay Walton. Mathematical framework of the well productivity index for fast Forchheimer (non-Darcy) flows in porous media. Mathematical Models and Methods in Applied Sciences, 19(08):1241–1275, 2009.
- [6] Matthew Balhoff, Andro Mikelić, and Mary F Wheeler. Polynomial filtration laws for low Reynolds number flows through porous media. Transport in Porous Media, 81(1):35–60, 2010.
- [7] Matthew Thomas Balhoff, Mary Fanett Wheeler, et al. A predictive porescale model for non-Darcy flow in anisotropic media. In SPE Annual Technical Conference and Exhibition. Society of Petroleum Engineers, 2007.
- [8] Jacob Bear. Dynamics of fluids in porous media. Courier Corporation, 2013.

- [9] Laurie P Dake. Fundamentals of reservoir engineering., 1978, 1983.
- [10] Jim Douglas, Paulo Jorge Paes-Leme, and Tiziana Giorgi. Generalized Forchheimer flow in porous media. Army High Performance Computing Research Center, 1993.
- [11] Lawrence C Evans. Partial differential equations and Monge Kantorovich mass transfer. Current developments in mathematics, 1997(1):65–126, 1997.
- [12] Richard E Ewing, Raytcho D Lazarov, Steve L Lyons, Dimitrios V Papavassiliou, Joseph Pasciak, and Guan Qin. Numerical well model for non-Darcy flow through isotropic porous media. *Computational Geosciences*, 3(3):185–204, 1999.
- [13] Philipp Forchheimer. Wasserbewegung durch boden. Zeitz. Ver. Duetch Ing., 45:1782–1788, 1901.
- [14] Akif Ibragimov, Dinara Khalmanova, Peter P Valko, and Jay R Walton. On a mathematical model of the productivity index of a well from reservoir engineering. SIAM Journal on Applied Mathematics, 65(6):1952–1980, 2005.
- [15] Jennifer Lynne Miskimins, Henry De Jesus Lopez, Robert David Barree, et al. Non-Darcy flow in hydraulic fractures: does it really matter? In SPE Annual Technical Conference and Exhibition. Society of Petroleum Engineers, 2005.
- [16] Morris Muskat. The flow of homogeneous fluids through porous media. *Soil Science*, 46(2):169, 1938.
- [17] Lawrence E Payne and Jong C Song. Spatial decay estimates for the Brinkman and Darcy flows in a semi-infinite cylinder. Continuum Mechanics and Thermodynamics, 9(3):175–190, 1997.
- [18] Lawrence E Payne, Jong C Song, and Brian Straughan. Continuous dependence and convergence results for Brinkman and Forchheimer models with

- variable viscosity. In *Proceedings of the Royal Society of London A: Mathematical, Physical and Engineering Sciences*, volume 455, pages 2173–2190. The Royal Society, 1999.
- [19] Lawrence E Payne and Brian Straughan. Stability in the initial-time geometry problem for the Brinkman and Darcy equations of flow in porous media. *Journal de mathématiques pures et appliquées*, 75(3):225–271, 1996.
- [20] Lawrence E Payne and Brian Straughan. Convergence and continuous dependence for the Brinkman–Forchheimer equations. Studies in Applied Mathematics, 102(4):419–439, 1999.
- [21] Pelageia Iakovlevna Polubarinova-Koch. Theory of ground water movement. Princeton University Press, 2015.
- [22] Rajagopal Raghavan. Well test analysis. Prentice Hall, 1993.
- [23] Douglas Ruth and Huiping Ma. On the derivation of the Forchheimer equation by means of the averaging theorem. *Transport in Porous Media*, 7(3):255–264, 1992.
- [24] Stephen Whitaker. The Forchheimer equation: a theoretical development. Transport in Porous media, 25(1):27–61, 1996.