Evidence of the universal dynamics of rogue waves

D. Pierangeli,¹ F. Di Mei,^{1,2} C. Conti,^{1,3} and E. DelRe¹

¹Dipartimento di Fisica, Università di Roma "La Sapienza", 00185 Rome, Italy^{*}

²Center for Life Nano Science@Sapienza, Istituto Italiano di Tecnologia, 00161 Rome, Italy

³ISC-CNR, Università di Roma "La Sapienza", 00185 Rome, Italy

(Dated: March 27, 2022)

Light manifests extreme localized waves with long-tail statistics that seem analogous to the still little understood rogue waves in oceans, and optical setups promise to become laboratory test-beds for their investigation. However, to date there is no evidence that optical extreme events share the dynamics of their oceanic counterparts, and this greatly limits our ability to study rogue wave predictability using light. Using the Grassberger-Procaccia embedding method, we here demonstrate that optical spatial rogue wave data in photorefractive crystals has the same predictability and dynamic features of ocean rogue waves. For scales up to the autocorrelation length, a chaotic and predictable behavior emerges, whereas complexity in the dynamics causes long-range predictability to be limited by the finite size of data sets. The appearance of same dynamics validates the conjecture that rogue waves share universal features across different physical systems, these including their predictability.

PACS numbers: 42.65.Sf, 05.45.-a, 05.45.Yv

I. INTRODUCTION

Rogue waves are dangerously high water waves that still defy our understanding. Analogous giant perturbations in very different fields of physics, from earthquake, financial and network dynamics to linear and nonlinear optical propagation, appear to share many common features [1–9]. A basic challenge is to provide direct evidence of this universality. In Optics, for example, extreme waves have the same statistics of ocean rogue waves but, to date, no evidence of a universality in the underlying dynamics has been reported. Universal traits in the dynamics are especially important since they would indicate a common predictability of the extreme events. In most optical cases, the formation of rogue events is accompanied by the onset of noise-seeded instabilities and turbulent dynamics [10–12] so that disorder and non-equilibrium seem common key ingredients triggering long-tail statistics [13–15]. Open to debate is the role of nonlinearity. Extreme spatio-temporal events have been observed in linear optical cavities for random fields presenting spectral inhomogeneity [14–18] as well as in highly-nonlinear regimes in optical crystals, as in Kerr and photorefractive feedback systems [19–21]. In spite of the variety of these observations, the universality between ocean and optical rogue waves remains based only on their anomalous probability distribution and on their qualitative waveforms. In fact, Birkholz et al. [22, 23] have recently shown through nonlinear time series analvsis how the dynamical features, such as the chaotic nature and the predictability of the process, are generally different. The inspected optical systems are shown to

support rogue waves through a time process that appear either completely stochastic or completely deterministic, whereas the ocean dynamics presents small-scale predictable traits and large-scale unpredictability [22].

In this work we provide the first evidence of optical rogue waves with the same dynamics and predictability of ocean rogue waves. We examine extreme events that occur in photorefractive beam propagation in turbulent ferroelectrics [24]. Through the application of the Grassberger-Procaccia embedding method in the spatial domain [25, 26], we find spatial chaos and significant predictability on scales up to the series autocorrelation length and we identify the complexity of such chaotic dynamics as a key ingredient in determining the observed large-scale unpredictability.

II. DATA AND METHODS

In our analysis we consider the data series shown in Fig. 1(a), the output intensity distribution of light propagating in an out-of-equilibrium photorefractive ferroelectric in conditions leading to spatial rogue waves. This occurs when a Kerr-saturated highly-nonlinear propagation is also affected by instabilities and a disordered response [24]. This series, containing a total number of samples $N \simeq 2.5 \times 10^4$, represents detected intensities as a function of the free spatial coordinate x and exhibits a marked long-tail statistics (Fig. 1(d)). In Fig. 1(b) we report a sub-segment of the experimental spatial series (sampled along the white-dotted line) that includes a rogue wave with its extreme intensity spot. The autocorrelation function for this observation is shown in Fig. 1(c), with the averaged autocorrelation function obtained considering the whole series of N points. The autocorrelation length of the series ℓ represents a typical

^{*} Davide.Pierangeli@roma1.infn.it

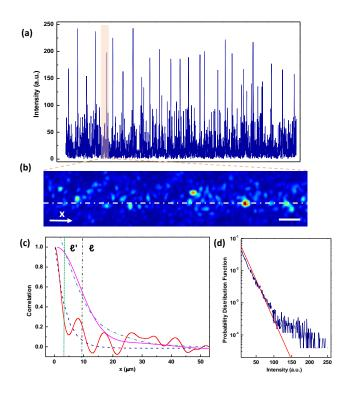


FIG. 1. Spatial series of intensities detected in a photorefractive ferroelectric with rogue events. (a) Full data series of Nsamples with the shaded region underlining the observation shown in (b) and containing a rogue event as an anomalouslybright localized spot. (c) Spatial autocorrelation functions for the whole series in (a), magenta line, and for the subsegment shown in (b), red line. Dotted lines in (c) are decay fits giving respectively the correlation lengths $(1/e \text{ width}) \ell$ and ℓ' . (d) Long-tail statistics of the series (blue line) compared with a normal probability distribution with the same spatial-averaged intensity (red line).

spatial scale of the disordered intensity distribution and is $\ell \simeq 9.5 \mu m$, more than one order of magnitude greater than the experimental resolution.

The presence of chaotic and predictable features in the spatial intensity distribution defining photorefractive rogue waves is explored with the Grassberger-Procaccia embedding method [22, 25–27]; specifically, from the *N*point series $\mathbf{x} = \{x_1, x_2, ..., x_N\}$ (Fig. 1(a)) we consider all the subseries $\mathbf{x}_{im} = \{x_i, x_{i+1}, ..., x_{i+m}\}$ of dimension *m* (embedding dimension). The statistical distance

$$r_{ijm} = \sqrt{\sum_{k=i}^{i+m} |x_k - x_{k+j-i}|^2},$$
 (1)

that quantifies the difference between values assumed in two generic subseries, is evaluated for all i and j > i to compute the correlation integral $C_m(r)$ as:

$$C_m(r) = \frac{2|r_{ijm} : (r+\delta r) < r_{ijm} \le r|}{(N-m)(N-m-1)}.$$
 (2)

The behavior of $C_m(r)$ at small r reflects the possible appearance of specific subseries with high (non-random) frequency, i.e., it is sensitive to possible "deja-vu" phenomena when the series are sampled with a given scale m. More specifically, a $C_m(r) \propto r^{\nu}$ behavior at small r is predicted, with an exponent ν that, for large embedding dimensions m, characterizes the fractal correlation dimension of the attractor D(2) describing the possible chaotic dynamics [26, 27]. To extract the predictable or stochastic features in our series, we improve the embedding analysis with the method of surrogates, that, as shown in Ref. [22] for temporal ocean and optical rogue events, allows the comparison of the detected dynamics with the corresponding dynamics that would emerge from a pure random process. Starting from physical random data, we compile surrogate data sets identical to the original series as regards for the linear statistical properties. These surrogates have the same probability distribution function (long-tail statistics), autocorrelation functions and Fourier spectrum of our original series, and appear as reordered copies of the observed spatial sequence \mathbf{x} [28-30].

III. SAME PREDICTABILITY OF OPTICAL AND OCEAN ROGUE WAVES

Evaluating $C_m(r)$ with surrogate data sets and comparing it with results for the original series we expect small differences if our data comes from a stochastic process. In contrast, as shown in Fig. 2(a) for m = 12, large deviations are observed at low r, with the rogue series that leads to enhanced recurrence frequencies compared to the average ones in the surrogates. The observed intensities with extreme events are therefore in principle predictable, meaning that the optical field in a point of space is directly related to that existing at least at distances smaller than m. We quantify this predictability giving the significance of the discrepancy between $C_m(r)$ for original and surrogate data; this is reported in Fig. 2(b) (blue line) in units of surrogate standard deviations σ_s and has been evaluated as an average difference at low r. Large predictability characterizes the series on small and intermediate scales m, then it vanishes as the autocorrelation length ℓ is reached, in proximity of m = 42(corresponding to $10\mu m$). In other words, on larger scales the spatial dynamics of photorefractive rogue waves lose traces of determinism and appear indistinguishable from a re-ordered random series in which the same values of intensity appears.

This scale-dependent behavior is at odds with other reported optical data in the temporal domain, that is either wholly predictable for rogue events in optical filamentation or wholly random for those observed in optical fibers [22]. In turn, it remarkably mimics the features of the temporal dynamics of ocean rogue waves. To see this we extract from Ref. [22] the corresponding predictability for ocean data (Draupner data sets, 1995 [31, 32])

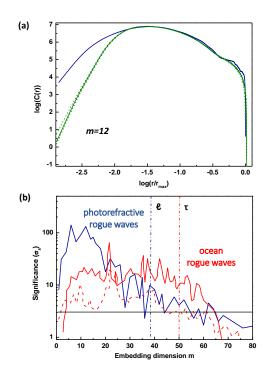


FIG. 2. Universal dynamics and predictability of rogue waves. (a) $C_m(r)$ at m = 12 for photorefractive extreme events, showing a large deviation of the rogue waves data (blue line) from the average of surrogates (green line), whose spread is indicated by the standard deviation over fifty independent realizations of surrogates (green-dotted lines). (b) Significance of deviations from surrogates as a function of m for optical data (blue line) and for the temporal dynamics of ocean rogue waves (red and red-dotted lines stays respectively for Draupner2 and Draupner1 data, as reported in Ref. [22]). The horizontal black line indicates the minimum confidences of $3\sigma_s$ separating predictable and unpredictable dynamics; ℓ and τ are respectively the autocorrelation length and time for the optical and ocean series expressed in term of the embedding dimension m.

and we plot their behavior in Fig. 2(b) (red lines). As observed in our spatial series, ocean rogue events have a chaotic and predictable dynamics for scales up to the autocorrelation time τ that turn unpredictable for long time-scales. In other words, we find that photorefractive spatial rogue waves and oceanic rogue waves share the same dynamical process, that is, they share a common universal predictability.

IV. CHAOTIC AND COMPLEX DYNAMICS

A fundamental question arising from the universal behavior shown in Fig. 2(b) is the long-scale unpredictability. In fact, it may be due to an intrinsic property, that is, rogue data are actually stochastic on these scales and turbulence rules only locally the spatial dynamics. On the other hand, it may be a "practical" unpredictability related to the use of the embedding method for such dynamics. To address the issue we consider $C_m(r)$ for photorefractive rogue waves that, as reported in log-scale in Fig. 3(a), show a linear behavior at low r with a slope that increases with the embedding dimensions m. The extracted exponent ν as a function of m is reported in Fig. 3(b). The behavior is characterized by a welldefined linear growth at low m, as typically occurs in dynamical processes both of chaotic and stochastic origin [26], since, basically, similarities in subseries are much less likely increasing the subseries size. In general, chaos is highlighted by a saturation of ν at large m and the approached value corresponds to the fractal correlation dimension of the attractor D(2). We observe that starting from m = 20 the linear behavior is damped and seems to saturate to a constant value in proximity of $\nu \approx 8$. However, a careful analysis is needed in deducing the chaotic dynamics from Fig. 3(b). Noise in experimental data, emerging from the physical realization of the process and from its detection, affects especially the estimate of ν for long subseries, that consequently present a larger uncertainty. More importantly, a crucial role is played by the amount of available data N [39, 40]. Because the number of independent subseries \mathbf{x}_{im} used in the embedding method scales as N/m, the information that can be extracted is limited when considering long scales. For a series of N points, numerical criteria set the maximum observable value of ν approximately at 2logN [40] (horizontal line in Fig. 3(b)), implying that only values sufficiently below this threshold are reliable. From this point of view, the reported saturation of ν cannot be used to demonstrate the presence of a lowdimensional attractor. However, it implies at least the presence of a high-dimensional attractor that underlies the complexity of the chaotic dynamics. We analyze the scale dependence of the this dynamics using the generalized entropies

$$h_m(r) = ln \left[C_m(r) / C_{m+1}(r) \right],$$
 (3)

in which a plateau to a constant value indicates the chaotic origin of the signal [26]. As shown in Fig. 3(c)flat entropies characterize the series for $m \leq 42$, confirming that the signal is revealed as deterministic on these scales. For $m \gtrsim 42$, $h_m(r)$ exhibits a noisy and non-monotonic behavior, consistent with the absence of predictable traits, as previously pointed out in Fig. 2(b), and with a complex and non-random dynamics. In fact, stochastic series generally presents a linear decreasing of $h_m(r)$ as a function of r. Following these results and the above criterion limiting the detection of ν , we estimate that only results for $m \lesssim 42$ (green area in Fig. 3(b)) are meaningful to the correlation features shown by the series and, here, only signs of a saturation in ν are present. Above this "transition", to resolve the long-range dynamics up to m, the Grassberger-Procaccia method needs an amount of data N that grows exponentially with m[26, 39]. Therefore the large-scale unpredictability for photorefractive rogue waves has roots in the complex be-

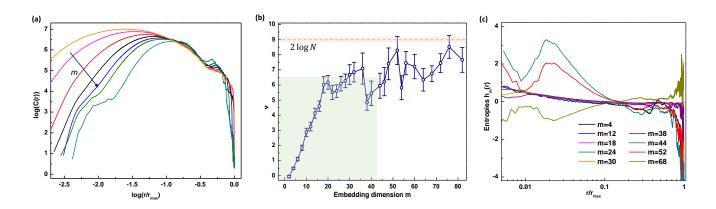


FIG. 3. Complex chaotic dynamics, predictability, and unpredictability. (a) Correlation integral $C_m(r)$ and (b) its Grassberger-Procaccia exponent ν varying the embedding dimension m. (c) Generalized entropies $h_m(r)$ at different m, showing the transition at $m \simeq 42$ from the chaotic and predictable behavior to the unpredictable, unresolved one. The red-shaded line in (b) indicates the maximum observable value of ν following Ref. [40] for the total length N of our series. The green-shaded area in (b) indicates meaningful results for which noise and finite-size effects weakly affect the embedding analysis.

havior of the dynamical process and the same fact is expected to hold for the ocean ones.

V. DISCUSSION

We note that in adressing universality we are here comparing different dynamics in space and time, where the role of nonlinearity is also expected to be greatly different. Specifically, in the emergence of such universal dynamics a basic tassel may be provided by the generalized nonlinear Schrödinger model that is involved in the description of both cases [1, 2, 24]. However, for water waves it is not established if deterministic solitonic solutions of this model [33–36] can describe the observed ocean statistics and dynamics, or if linear interacting random waves can also play a key rule in these properties [15, 37, 38]. For propagation in photorefractive media, optical long-tail statistics emerge in highly-nonlinear and randomic conditions dominated by inelastic soliton interaction [24]. This suggests that chaotic traits may lie at the heart of extreme events independently of the strength of the nonlinear mechanism.

VI. CONCLUSIONS

It has long been speculated that the emergence of rogue waves is characterized by universal properties that can be

found across different fields of physics. Studying the experimental spatial distribution of photorefractive rogue waves and mapping the detected intensity distribution into a dynamical system, using embedding methods to analyze recurrences in the series, we have found a chaotic and predictable behavior on scales up to the autocorrelation length, a physical dynamic that turns out to be the same as that exhibited by ocean rogue waves. This universality is quantitative and completes the analogy between ocean and optical extreme events previously based qualitatively on the probability distribution function and on the waveforms. It opens the key possibility to address the puzzle of ocean rogue wave predictability using light. Indeed, the unpredictability on large scales appears for optical events as a property not related to a stochastic process but to the complexity of this dynamics, that, given the finite size of the sample, cannot be resolved to arbitrary distances with the embedding method. Our results shed light on the universality of extreme events in optics and ocean dynamics and point out chaos and complexity as fundamental physical ingredients for rogue waves and their predictability in different spatially-extended systems.

ACKNOWLEDGEMENTS

Funding from grants PRIN 2012BFNWZ2, and Sapienza 2014 and 2015 Research grants are acknowledged. We sincerely thank Prof. G. Steinmeyer and Prof. A. Vulpiani for useful discussions and suggestions.

 M.Onorato, S.Residori, U.Bortolozzo, A.Montina, F.T.Arecchi, Rogue waves and their generating mecha-

nisms in different physical contexts, *Phys. Reports* **528**, 47 (2013).

- [2] J.M.Dudley, F.Dias, M.Erkintalo and G.Genty, Instabilities, breathers and rogue waves in optics, *Nat. Photonics* 8, 775 (2014).
- [3] Y.Zhen-Ya, Financial rogue waves, Commun. Theor. Phys. 947, 6 (2010).
- [4] A.Clauset, C.R.Shalizi and M.E.Newman, Power-law distributions in empirical data, SIAM review 51, 661 (2009).
- [5] D.R.Solli, C.Ropers, P.Koonath and B.Jalali, Optical rogue waves, *Nature* 450, 1054 (2007).
- [6] C. Lecaplain, Ph.Grelu, J.M.Soto-Crespo and N.Akhmediev, Dissipative Rogue Waves Generated by Chaotic Pulse Bunching in a Mode-Locked Laser, *Phys. Rev. Lett.* **108**, 233901 (2012).
- [7] A.Montina, U.Bortolozzo, S.Residori and F.T.Arecchi, Non-Gaussian Statistics and Extreme Waves in a Nonlinear Optical Cavity, *Phys. Rev. Lett.* **103**, 173901 (2009).
- [8] G.-L.Oppo, A.M.Yao and D.Cuozzo, Self-organization, pattern formation, cavity solitons, and rogue waves in singly resonant optical parametric oscillators, *Phys. Rev.* A 88, 043813 (2013).
- [9] S.Birkholz, E.T.J.Nibbering, C.Bre, S.Skupin, A.Demircan, G.Genty and G.Steinmeyer, Spatiotemporal Rogue Events in Optical Multiple Filamentation, *Phys. Rev. Lett.* **111**, 243903 (2013).
- [10] P.Walczak, S.Randoux and P.Suret, Optical rogue waves in integrable turbulence, *Phys. Rev. Lett.* **114**, 143903 (2015).
- [11] K.Hammani, B.Kibler, C.Finot and A.Picozzi, Emergence of rogue waves from optical turbulence. *Phys. Lett.* A 374, 3585 (2010).
- [12] G.Genty, C.de Sterke, O.Bang, F.Dias, N.N.Akhmediev and J.M.Dudley, Collisions and turbulence in optical rogue wave formation, *Phys. Lett. A* 374, 989 (2010).
- [13] A.Armaroli, C.Conti and F.Biancalana, Rogue solitons in optical fibers: a dynamical process in a complex energy landscape?, Optica 2, 497 (2015).
- [14] F.T.Arecchi, U.Bortolozzo, A.Montina and S.Residori, Granularity and Inhomogeneity Are the Joint Generators of Optical RogueWaves, *Phys. Rev. Lett.* **106**, 153901 (2011).
- [15] C.Liu, R.E.C.van derWel, N.Rotenberg, L.Kuipers, T.F.Krauss, A.Di Falco and A.Fratalocchi, Triggering extreme events at the nanoscale in photonic seas, *Nat. Physics* doi: 10.1038/nphys3263 (2015).
- [16] R.Höhmann, U.Kuhl, H.-J.Stöckmann, L.Kaplan and E.J.Heller, Freak Waves in the Linear Regime: A Microwave Study, *Phys. Rev. Lett.* **104**, 093901 (2010).
- [17] M.Leonetti and C.Conti, Observation of three dimensional optical rogue waves through obstacles, *Appl. Phys. Lett.* **106**, 254103 (2015).
- [18] A.Mathis, L.Froehly, S.Toenger, F.Dias, G.Genty, and J.M.Dudley, Caustics and Rogue Waves in an Optical Sea, *Scientific Reports* 5, 2015.
- [19] E.Louvergneaux, V.Odent, M.I.Kolobov and M.Taki, Statistical analysis of spatial frequency supercontinuum in pattern forming feedback systems, *Phys. Rev. A* 87, 063802 (2013).
- [20] N.Marsal, D.Wolfersberger, M.Sciamanna and G.Montemezzani, Noise- and dynamics-sustained patterns in a nonlinear photorefractive system, *Phys. Rev. A* 81, 031804(R) (2010).
- [21] N.Marsal, V.Caullet, D.Wolfersberger and M.Sciamanna, Spatial rogue waves in a photorefractive pattern-forming

system, Opt. Lett. 39, 3690 (2014).

- [22] S.Birkholz, C.Bre, A.Demircan and G.Steinmeyer, Predictability of Rogue Events, *Phys. Rev. Lett.* **114**, 213901 (2015).
- [23] M.Erkintalo, Rogue waves: Predicting the unpredictable?, *Nature Photonics* 9 560 (2015).
- [24] D.Pierangeli, F.Di Mei, C.Conti, A.J.Agranat and E.DelRe, Spatial Rogue Waves in Photorefractive Ferroelectrics, *Phys. Rev. Lett.* **115**, 093901 (2015).
- [25] H.D.I.Abarbanel, R.Brown, J.J.Sidorowich and L.S.Tsimring, The analysis of observed chaotic data in physical systems, *Rev. Mod. Phys.* 65, 1331 (1993).
- [26] M.Cencini, F.Cecconi, A.Vulpiani, *Chaos*, World Scientific, Series on Advances in Statistical Mechanics 17, (2010).
- [27] P.Grassberger and I.Procaccia, Characterization of Strange Attractors, *Phys. Rev. Lett.* **50**, 346 (1983).
- [28] J.Theiler, S.Eubank, A.Longtin, B.Galdrikian, and J.D.Farmer, Testing for nonlinearity in time series: The method of surrogate data, *Physica D* 58, 77 (1992).
- [29] T.Schreiber and A.Schmitz, Improved Surrogate Data for Nonlinearity Tests, *Phys. Rev. Lett.* 77, 635 (1996).
- [30] T.Schreiber, Constrained Randomization of Time Series Data, Phys. Rev. Lett. 80, 2105 (1998).
- [31] S.Haver, A possible freak wave event measured at the Draupner Jacket January 1 1995, *Proceedings of Rogue Waves*, edited by M. Olagnon and M. Prevosto, Brest, France (Institut francais de recherche pour l'exploitation de la mer (IFREMER), Brest, 2004).
- [32] S.Haver and D.Karunakaran, Probabilistic description of crest heights of ocean waves, *Proceedings of the 5th International Workshop of Wave Hindcasting and Forecasting*, Melbourne, FL (Environment Canada, Atmospheric Environment Service, Downsview, Ontario, 1998).
- [33] A.R.Osborne, M.Onorato, and M.Serio, The nonlinear dynamics of rogue waves and holes in deep-water gravity wave trains, *Phys. Lett. A* 275, 386 (2000).
- [34] F.Baronio, A.Degasperis, M.Conforti, and S.Wabnitz, Solutions of the vector nonlinear Schrodinger equations: evidence for deterministic rogue waves, *Phys. Rev. Lett.* **109**, 044102 (2012).
- [35] A.Chabchoub, N.Hoffmann, M.Onorato, and N.Akhmediev, Super rogue waves: observation of a higher-order breather in water waves, *Phys. Rev. X* 2, 011015 (2012).
- [36] A.Toffoli, T.Waseda, H.Houtani, L.Cavaleri, D.Greaves, and M.Onorato, Rogue waves in opposing currents: an experimental study on deterministic and stochastic wave trains, *Journal of Fluid Mechanics* **769**, 277 (2015).
- [37] P.Stansell, Distributions of freak wave heights measured in the North Sea, *Appl. Ocean. Res.* **26**, 35 (2004).
- [38] M.Christou and K.Ewans, Examining a comprehensive data set containing thousands of freak wave events, Proc. ASME 2011 30th Int. Conf. Ocean Offshore Arctic Engin. (OMAE2011).
- [39] L.A. Smith, Intrinsic limits on dimension calculations, *Phys. Lett. A* 133, 283 (1988).
- [40] D.Ruelle, Deterministic chaos: the science and the fiction, Proc. R. Soc. London Ser. A, Math. Phys. Sci. 427, 241 (1990).