

ReCon: Revealing and Controlling PII Leaks in Mobile Network Traffic *

Jingjing Ren¹, Ashwin Rao², Martina Lindorfer³, Arnaud Legout⁴, and David Choffnes¹

¹Northeastern University, Boston, USA

²University of Helsinki, Helsinki, Finland

³SBA Research, Vienna, Austria

⁴Inria, Sophia Antipolis, France

Abstract

It is well known that apps running on mobile devices extensively track and leak users' personally identifiable information (PII); however, these users have little visibility into PII leaked through the network traffic generated by their devices, and have poor control over how, when and where that traffic is sent and handled by third parties. In this paper, we present the design, implementation, and evaluation of *ReCon*: a cross-platform system that reveals PII leaks and gives users control over them without requiring any special privileges or custom OSes. *ReCon* leverages machine learning to reveal potential PII leaks by inspecting network traffic, and provides a visualization tool to empower users with the ability to control these leaks via blocking or substitution of PII. We evaluate *ReCon*'s effectiveness with measurements from controlled experiments using leaks from the 100 most popular iOS, Android, and Windows Phone apps, and via an IRB-approved user study with 92 participants. We show that *ReCon* is accurate, efficient, and identifies a wider range of PII than previous approaches.

1 Introduction

There has been a dramatic shift toward using mobile devices such as smartphones and tablets as the primary interface to access Internet services. Unlike their fixed-line counterparts, these devices also offer ubiquitous mobile connectivity and are equipped with a wide array of sensors (*e.g.*, GPS, camera, and microphone).

This combination of rich sensors and ubiquitous connectivity makes these devices perfect candidates for privacy invasion. Apps extensively track users and leak their personally identifiable information (PII) [17, 23,

27, 34, 57], and users are generally unaware and unable to stop them [21, 29]. Cases of PII leaks dramatically increased from 13.45% of apps in 2010 to 49.78% of apps in 2014, and the vast majority of these leaks occur over IP networks (less than 1% of apps leak data over SMS) [43].

Previous attempts to address PII leaks face challenges of a *lack of visibility* into network traffic generated by mobile devices and the *inability to control* the traffic. Passively gathered datasets from large mobile ISPs [57, 59] provide visibility but give users no control over network flows. Likewise, custom Android extensions that are often integrated in dynamic analysis tools provide control over network flows but measurement visibility is limited to the devices running these custom OSes or apps [24], often requiring warranty-voiding “jailbreaking.” Static analysis tools can identify PII leaks based on the content of the code implementing an app, but suffer from imprecision and cannot defend against dynamic code loading at run time.

We argue that improving mobile privacy requires (1) trusted third-party systems that enable auditing and control over PII leaks, and (2) a way for such auditors to identify PII leaks. Our key observation is that a PII leak must (by definition) occur over the network, so interposing on network traffic is a naturally platform-independent way to detect and mitigate PII leaks. Based on this insight, we propose a simpler, more effective strategy than previous approaches: interposing on network traffic to improve visibility and control for PII leaks.

Using this approach, we focus on the problem of identifying and mitigating PII leaks at the network level. We describe the design and implementation of a system to address this problem called *ReCon*, which detects PII leaks from network flows alone, presents this information to users, and allows users fine-grained control over which information is sent to third parties. We use machine learning and crowdsourcing-

*This document contains light modifications to our MobiSys 2016 version [51]. It includes changes to the layout and additional references.

based reinforcement to build classifiers that reliably detect PII in network flows, even when we do not know a priori what information is leaked and in what format. To address flows using SSL or obfuscation, we describe techniques that allow our system to detect PII leaks in encrypted flows with user opt in, and adapt to obfuscation.¹

By operating on network traffic alone, *ReCon* can be deployed in mobile networks [4], in home networks, in the cloud, or on mobile devices. *ReCon* is currently deployed using VPN tunnels to software middleboxes running on popular cloud platforms, because this allows us to immediately deploy to arbitrary mobile device OSes and ISPs.

Our key contributions are as follows:

- A study using controlled experiments to demonstrate how PII leaks from iOS, Android, and Windows Phone devices, motivating the need for (and potential effectiveness of) systems that identify PII leaks from network flows. We find extensive leaks of device identifiers (> 50% of the top 100 apps from all 3 OSes), user identifiers (> 14% of top 100 Android/iOS apps), locations (14-26% of top 100 Android/iOS apps) and even passwords (3 apps) in *plaintext traffic*.
- An approach for the detection and extraction of PII leaks from arbitrary network flows, using machine learning informed by extensive ground truth for more than 72,000 flows generated by mobile apps.
- A system that enables users to view PII leaks from network flows, provide feedback about relevant leaks, and optionally modify leaks.
- An evaluation of our system, showing it is efficient (classification can be done in less than one ms), and that it accurately identifies leaks (with 98.1% accuracy for the vast majority of flows in our dataset). We show that a simple C4.5 Decision Tree (DT) classifier is able to identify PII leaks with accuracy comparable to several ensemble methods atop DTs (AdaBoost, Bagging, and Blending) that take significantly more processing time (by a factor of 7.24).
- A comparison with three alternative techniques for detecting PII leaks using information flow analysis. We show that overall *ReCon* finds more PII leaks than all three approaches. Further, *ReCon* can leverage information flow analysis techniques to improve its coverage, as we demonstrate in §5.3.
- A characterization of our approach on traffic generated by user devices as part of an IRB-approved

¹We support SSL decryption for controlled experiments and private *ReCon* instances, but disable them in user studies for privacy reasons.

user study. We demonstrate that our approach successfully identifies PII leaks (with users providing 5,351 labels for PII leaks) and characterize how these users' PII is leaked "in the wild." For example, we find previously unreported sensitive information such as usernames and passwords (21 apps) being leaked in plaintext flows.

In the next section, we motivate our work using the results of controlled experiments identifying extensive information leakage in popular apps. We then describe the design (§3) and implementation (§4) of *ReCon*. We validate our design choices using controlled experiments in §5 and in §6 we show their relevance "in the wild" with a deployment of *ReCon* using an IRB-approved study with 92 participants. We discuss related work in §7 and conclude in §8. The code and data from our controlled experiments are open-source and publicly available at:

<http://recon.meddle.mobi/codeanddata.html>

2 Motivation and Challenges

In this section, we use controlled experiments to measure PII leakage with ground-truth information. We find a surprisingly large volume of PII leaks from popular apps from four app stores, particularly in plaintext (unencrypted) flows. Based on these results, we identify several core challenges for detecting PII leaks when we do not have ground-truth information, *i.e.*, for network traffic generated by arbitrary users' devices. In the next section, we describe how to automatically infer PII leaks in network flows when the contents of PII is not known in advance.

2.1 Definition of PII

Personally identifiable information (PII) is a generic term referring to "information which can be used to distinguish or trace an individual's identity" [37]. These can include geographic locations, unique identifiers, phone numbers and other similar data.

Central to this work is identifying PII leaked by apps over the network. In this paper, we define PII to be either (1) **Device Identifiers** specific to a device or OS installation (ICCID, IMEI, IMSI, MAC address, Android ID, Android Advertiser ID, iOS IFA ID, Windows Phone Device ID), (2) **User Identifiers**, which identify the user (name, gender, date of birth, e-mail address, mailing address, relationship status), (3) **Contact Information** (phone numbers, address book information), (4) **Location** (GPS latitude and longitude, zip code), or (5) **Credentials** (username, password). This list of PII is informed by information leaks observed in this study. While this list is not exhaustive, we believe

it covers most of the PII that concerns users. We will update the list of tracked PII as we learn of additional types of PII leaks.

2.2 Threat Model

To improve user privacy, we should inform users of any PII that is exposed to eavesdroppers over insecure connections, and any *unnecessary* PII exposed to other parties over secure (*i.e.*, encrypted) connections. Determining what information is necessary to share remains an open problem that we do not solve in this work, so we consider the upper bound of all PII transmitted to other parties.

Specifically, we define a “leak” as any PII, as described in Section §2.1, that is sent over the network from a device to a first or third party over both secure (*i.e.*, HTTPS) and insecure (*i.e.*, HTTP) channels. We further define the following two threat scenarios:

Data-exfiltrating apps. In this scenario, the app developers either directly, or indirectly via advertising and analytics libraries, collect PII from the users’ mobile devices, beyond what would be required for the main functionality of the apps. In this work, we do not establish whether a PII leak is required for app functionality; rather, we make all leaks transparent to users so they can decide whether any individual leak is acceptable.

Eavesdropping on network traffic. Here, the adversary learns PII about a user by listening to network traffic that is exposed in plaintext (*e.g.*, at an unencrypted wireless access point, or by tapping on wired network traffic). Sensitive information, such as passwords, are sent over insecure channels, leaving the users vulnerable to eavesdropping by this adversary.

ReCon addresses both scenarios by automatically detecting PII leaks in network flows, presenting the detected leaks to users and allowing them to modify or block leaks. Clearly, some information should never be sent over insecure channels. Thus, whenever *ReCon* detects a security critical leak, such as a password being sent over HTTP, we follow a responsible disclosure procedure and notify the developer.

2.3 Controlled Experiments for Ground Truth

Our goal with controlled experiments is to obtain ground-truth information about network flows generated by apps and devices. We use this data to identify PII in network flows and to evaluate *ReCon* (§5).

Experiment setup. We conduct controlled experiments using Android devices (running Android 5.1.1), an iPhone (running iOS 8.4.1) and a Windows Phone

(running Windows 8.10.14226.359). We start each set of experiments with a factory reset of the device followed by connecting the device to *Meddle* [48]. *Meddle* provides visibility into network traffic through redirection, *i.e.*, sending all device traffic to a proxy server using native support for virtual private network (VPN) tunnels. Once traffic arrives at the proxy server, we use software middleboxes to intercept and modify the traffic. We additionally use *SSLsplit* [9] to decrypt and inspect SSL flows only during our controlled experiments where *no human subject traffic is intercepted*. Our dataset and the full details of our experiments are available on our project page at <http://recon.meddle.mobi/codeanddata.html>.

Manual tests. We manually test the 100 most popular free apps for Android, iOS, and Windows Phone from the *Google Play* store, the *iOS App Store*, and the *Windows Phone Store* on August 9, 2015 as reported by App Annie [2]. For each app, we install it, interact with it for up to 5 minutes, and uninstall it. We give apps permission to access to all requested resources (*e.g.*, contacts or location). This allows us to characterize real user interactions with popular apps in a controlled environment. We enter unique and distinguishable user credentials when interacting with apps to easily extract the corresponding PII from network flows (if they are not obfuscated). Specific inputs, such as valid login credentials, e-mail addresses and names, are hard to generate with automated tools [20]. Consequently, our manual tests allow us to study app behavior and leaks of PII not covered by our automated tests.

Automated tests. We include fully-automated tests on the 100 Android apps used in the manual tests and also 850 of the top 1,000 Android apps from the free, third-party Android market *AppsApk.com* [3] that were successfully downloaded and installed on an Android device.² We perform this test to understand how third-party apps differ from those in the standard *Google Play* store, as they are not subject to *Google Play*’s restrictions and vetting process (but can still be installed by users without rooting their phones). We automate experiments using *adb* to install each app, connect the device to the *Meddle* platform, start the app, perform approximately 10,000 actions using *Monkey* [11], and finally uninstall the app and reboot the device to end any lingering connections. We limit the automated tests to Android devices because iOS and Windows do not provide equivalent scripting functionality.

Analysis. We use *tcpdump* [10] to dump raw IP traffic and *bro* [5] to extract the HTTP flows that we consider in this study, then we search for the conspicuous PII that we loaded onto devices and used as input to text

²14 apps appear both in the AppsApk and Google Play stores, but AppsApk hosts significantly older versions.

fields. We classify some of the destinations of PII leaks as *trackers* using a publicly available database of tracker domains [1], and recent research on mobile ads [22,33,42].

2.4 PII Leaked from Popular Apps

We use the traffic traces from our controlled experiments to identify how apps leak PII over HTTP and HTTPS. For our analysis we focus on the PII listed in §2.1. Some of this information may be required for normal app operation; however, sensitive information such as credentials should never travel across the network in plaintext.

Table 1 presents PII leaked by iOS, Android and Windows apps in plaintext. Device identifiers, which can be used to track user’s behavior, are the PII leaked most frequently by popular apps. Table 1 shows that other PII—user identifiers, contacts, location, and *credentials such as username and password*—are also leaked in plaintext. Importantly, our manual tests identify important PII not found by automated tests (*e.g.*, Monkey) such as user identifiers and credentials. Thus, previous studies based on automation underestimate leakage and are insufficient for good coverage of PII leaks.

Cross-platform app behavior. We observed that the information leaked by an app varied across OSes. Of the top 100 apps for Android, 16 apps are available on all the three OSes. Of these 16 apps, 11 apps leaked PII in plaintext on at least one OS: 2 apps leaked PII on all the three OSes, 5 apps leaked PII in exactly one OS, and the remaining 4 apps leaked PII in 2 of the OSes. A key take-away is that *PII analysis based only on one OS does not generalize to all OSes*.

Leaks over SSL. During our experiments, we observed that PII is also sent over encrypted channels. In many cases, this is normal app behavior (*e.g.*, sending credentials when logging in to a site, or sending GPS data to a navigation app). However, when such information leaks to third parties, there is a potential PII leak. We focus on the PII leaked to tracker domains [1], and find that 6 iOS apps, 2 Android apps and 1 Windows app send PII to trackers over SSL. The vast majority of this information is device identifiers, with three cases of username leaks. While SSL traffic contains a minority of PII leaks, there is clearly still a need to address leaks from encrypted flows.

Our observations are a conservative estimate of PII leakage because we did not attempt to detect obfuscated PII leaks (*e.g.*, via salted hashing), and several apps used certificate pinning (10 iOS, 15 Android, and 7 Windows apps) or did not work with VPNs enabled (4 iOS apps

and 1 Android app).³ Our results in §5.3 indicate that obfuscation is rare today, and our results above show that significant PII leaks are indeed visible in plaintext.

2.5 Summary and Challenges

While the study above trivially revealed significant PII leaks from popular mobile apps, several key challenges remain for detecting PII leaks more broadly.

Detection without knowing PII. A key challenge is how to detect PII when we do not know the contents of PII in advance. One strawman solution is to simply block all advertising and tracking sites. However, this is a blunt and indiscriminate approach that can disrupt business models supporting free apps. In fact, the developers of the top paid iOS app Peace (which blocks all ads) recently withdrew their app from the App Store for this reason [39].

Another strawman solution is to automatically (and/or symbolically) run every app in every app store to determine when PII is leaked. This allows us to formulate a regular expression to identify PII leaks from every app regardless of the user: we simply replace the PII with a wildcard.

There are several reasons why this is insufficient to identify PII leaks for arbitrary user flows. First, it is impractically expensive to run this automation for all apps in every app store, and there are no publicly available tools for doing this outside of Android. Second, it is difficult (if not impossible) to use automation to explore every possible code path that would result in PII leaks, meaning this approach would miss significant PII. Third, this approach is incredibly brittle – if a tracker changes the contents of flows leaking PII at all, the regular expression would fail.

These issues suggest an alternative approach to identifying PII in network flows: use machine learning to build a model of PII leaks that accurately identifies them for arbitrary users. This would allow us to use a small set of training flows, combined with user feedback about suspected PII leaks, to inform the identification of a PII leaks for a large number of apps.

Encoding and formatting. PII leaked over the network can be encoded using Unicode and other techniques like gzip, JSON, and XML, so a technique to identify PII in network flows must support a variety of formats. In our experience, it is relatively straightforward to extract the encoding for a flow and search for PII using this encoding. We support the encodings mentioned above, and will add support for others as we encounter them.

Encryption. Flows in the mobile environment increasingly use encryption (often via SSL). Sandvine

³Details and the complete dataset can be found on our website.

OS	Store	Testing Technique	# of Apps	Device Identifier	# Apps leaking a given PII			
					User Identifier	Contact Information	Location	Credentials
iOS	App Store	Manual	100	47 (47.0%)	14 (14.0%)	2 (2.0%)	26 (26.0%)	8 (8.0%)
Android	Google Play	Manual	100	52 (52.0%)	15 (15.0%)	1 (1.0%)	14 (14.0%)	7 (7.0%)
Windows	WP Store	Manual	100	55 (55.0%)	3 (3.0%)	0 (0.0%)	8 (8.0%)	1 (1.0%)
Android	AppsApk	Automated	850	155 (18.2%)	6 (0.7%)	8 (0.9%)	40 (4.7%)	0 (0.0%)
Android	Google Play	Automated	100	52 (52.0%)	0 (0.0%)	0 (0.0%)	6 (6.0%)	0 (0.0%)

Table 1: **Summary of PII leaked in plaintext (HTTP) by iOS, Android and Windows Phone apps.** *User identifiers and credentials are leaked across all platforms. Popular iOS apps leak location information more often than the popular Android and Windows apps.*

reports that in 2014 in North American mobile traffic, approximately 12.5% of upstream bytes use SSL, up from 9.78% the previous year [53]. By comparison, 11.8% of bytes came from HTTP in 2014, down from 14.66% the previous year. A key challenge is how to detect PII leaks in such encrypted flows. *ReCon* identifies PII leaks in plaintext network traffic, so it would require access to the original plaintext content to work. While getting such access is a challenge orthogonal to this work, we argue that this is feasible for a wide range of traffic if users run an SSL proxy on a trusted computer (*e.g.*, the user’s home appliance, such as a computer or home gateway) or use recent techniques for mediated access to encrypted traffic [47, 54].

Obfuscation of PII. The parties leaking PII may use obfuscation to hide their information leaks. In our experiments, we found little evidence of this (§ 5.3). In the future, we anticipate combining our approach with static and dynamic analysis techniques to identify how information is being obfuscated, and adjust our system to identify the obfuscated PII. For example, using information flow analysis, we can reverse-engineer how obfuscation is done (*e.g.*, for salted hashing, learn the salt and hash function), then use this information when analyzing network traces to identify leaked PII. In the ensuing cat-and-mouse game, we envision automating this process of reverse engineering obfuscation.

3 ReCon Goals and Design

The previous section shows that current OSes do not provide sufficient visibility into PII leaks, provide few options to control it, and thus significant amounts of potentially sensitive information is exfiltrated from user devices. To address this, we built *ReCon*, a tool that detects PII leaks, visualizes how users’ information is shared with various sites, and allows users to change the shared information (including modifying PII or even blocking connections entirely).

The high-level goal of our work is to explore the extent to which we can address privacy issues in mobile systems at the network level. The sub-goals of *ReCon* are as follows:

- Accurately identify PII in network flows, *without* requiring knowledge of users’ PII *a priori*.
- Improve awareness of PII leaks by presenting this information to users.
- Automatically improve the classification of sensitive PII based on user feedback.
- Enable users to change these flows by modifying or removing PII.

To achieve the first three goals, we determine what PII is leaked in network flows using network trace analysis, machine learning, and user feedback. We achieve the last goal by providing users with an interface to block or modify the PII shared over the network. This paper focuses on how to address the research challenges in detecting and revealing PII leaks; as part of ongoing work outside the scope of this paper, we are investigating other UIs for modifying PII leaks, how to use crowdsourcing to help design PII-modifying rules, and how we can use *ReCon* to provide other types of privacy (*e.g.*, k-anonymity).

Figure 1 presents the architecture of the *ReCon* system. In the “offline” phase, we use labeled network traces to determine which features of network flows to use for learning when PII is being leaked, then train a classifier using this data, finally producing a model for predicting whether PII is leaked. When new network flows enter *ReCon* (the “online” phase), we use the model to determine whether a flow is leaking PII and present the suspected PII leak to the user via the *ReCon* Web UI (Fig. 2). We currently detect PII as described in the previous section, and will add other PII types as we discover them. Note that our approach can detect any PII that appears in network traffic as long as we obtain labeled examples.

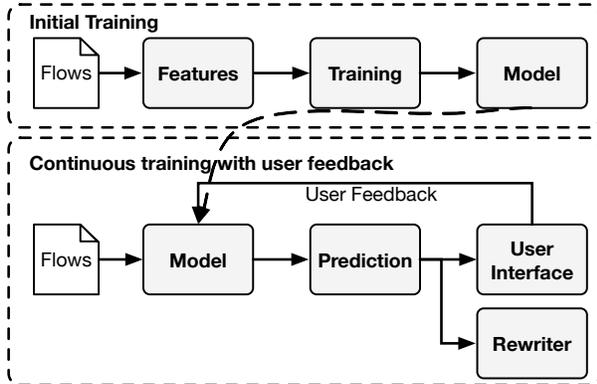


Figure 1: *ReCon* architecture. We initially select features and train a model using labeled network flows (top), then use this model to predict whether new network flows are leaking PII. Based on user feedback, we retrain our classifier (bottom). Periodically, we update our classifier with results from new controlled experiments.

We collect labels from users (*i.e.*, whether our suspected PII is correct) via the UI and integrate the results into our classifier to improve future predictions (left). In addition, *ReCon* supports a map view, where we display the location information that each domain is learning about the user (right). By using a Web interface, *ReCon* users can gain visibility and control into their PII leaks without installing an app. A demo of *ReCon* is available at <http://recon.meddle.mobi/DTL-ReconDemo.mp4>.

To support control of PII, *ReCon* allows users to tell the system to replace PII with other text (or nothing) for future flows (see the drop-down boxes in Fig. 2(a)). Users can specify blocking or replacement of PII based on category, domain, or app. This protects users’ PII for future network activity, but does not entirely prevent PII from leaking in the first place. To address this, we support *interactive* PII labeling and filtering, using push notifications⁴ or other channels to notify the user of leaks immediately when they are detected (as done in a related study [15]).

3.1 Non-Goals

ReCon is not intended as a blanket replacement for existing approaches to improve privacy in the mobile environment. For example, information flow analysis [24] may identify PII leaks not revealed by *ReCon*. In fact, *ReCon* can leverage information flow analysis techniques to improve its coverage, as

⁴Push notifications require a companion app, and we currently support Android (we plan to release iOS and Windows versions soon).

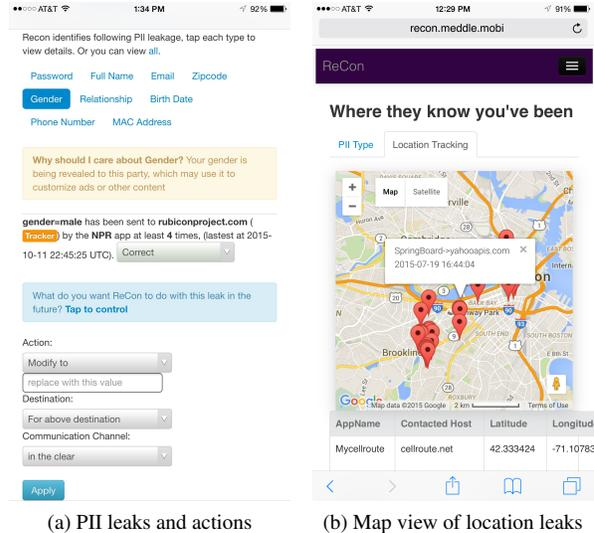


Figure 2: Screen capture of the *ReCon* user interface. Users can view how their PII is leaked, validate the suspected PII leaks, and create custom filters to block or modify leaks.

we demonstrate in §5.3. Importantly, *ReCon* allows us to identify and block unobfuscated PII in network flows from arbitrary devices without requiring OS modifications or taint tracking.

The need for access to plaintext traffic is an inherent limitation of our approach. We discussed several ways to address encryption and obfuscation of PII in the previous section. If these should fail, we can recover plaintext traffic with OS support for access to network traffic content as it appears before encryption or obfuscation. Of course, getting such support from an OS could be challenging. Alternatively, policymakers such as the FTC could intervene by barring developers from using techniques that explicitly eschew auditing tools such as *ReCon*, by citing it as a type of “deceptive business practice” currently disallowed in the US.

3.2 Deployment Model and User Adoption

Because *ReCon* needs access only to network traffic to identify and modify PII leaks, it admits a variety of deployment models, *e.g.*, in the cloud, in home devices, inside an ISP, or on mobile devices. We are currently hosting this service on *Meddle* in a cloud-based deployment because it provides immediate cross-platform support with low overheads [48]. We are also in discussions with Telefonica to deploy *ReCon* on their Awazza [4] APN proxy, which has attracted thousands of users.

Section	Topic	Dataset	Key results
4.1	Implementation	Controlled exp.	Feature extraction and selection, per-domain per-OS classifiers
4.2	"	Controlled exp.	Automatically identifying PII in flows
5.2	Evaluation: ML techniques	Controlled exp.	Decision trees provide best trade-off for accuracy/speed, per-domain per-OS classifiers outperform general ones, feature selection balances accuracy and training time, heuristics for PII extraction are accurate
5.3	Evaluation: IFA comparison	Automated exp.	<i>ReCon</i> generally outperforms information flow analysis techniques, and can learn new association rules from them to further improve accuracy
6	Evaluation: "in the wild"	User study	<i>ReCon</i> is efficient, users labels confirm accuracy of <i>ReCon</i> even for apps not previously seen, retraining based on user labels substantially improves accuracy, significant amounts of sensitive information is leaked in plaintext from popular apps.

Table 2: **Roadmap for key topics covered in §4, §5 and §6.** We train and test our classifier using 10-fold cross-validation, i.e., a random 9/10 samples for training and the remaining 1/10 for testing; we repeat this process 10 times to tune our parameters.

3.3 Protecting User Privacy

An important concern with a *ReCon* user study is privacy. Using an IRB-approved protocol [8], we encrypt and anonymize all captured flows before storing them. We have two deployment models: the first study (approval #13-08-04) captures all of a subject’s Internet traffic and entails in-person, signed informed consent; the second study (approval #13-11-17) captures only HTTP GET/POST parameters (where most leaks occur) and users consent via an online form. The secret key is stored on a separate secure server and users can delete their data at any time. We will make the *ReCon* source code publicly available. For those who want to run their own *ReCon* instance (e.g., if they do not want to participate in our study), our system requires only that a user has root on a Linux OS. *ReCon* can be deployed in a single-machine instance on a home computer, as Raspberry Pi plugged into a home router, a dedicated server in an enterprise, a VM in the cloud, or on the device itself. One can also selectively route traffic to different *ReCon* instances, e.g., to a cloud instance for HTTP traffic and a trusted home instance or on-device software such as HayStack [50] to decrypt HTTPS connections to identify PII leaked over SSL.

4 Recon Implementation

We now discuss key aspects of our implementation. We then evaluate our design decisions in the following section, and finally demonstrate how they hold up “in the wild” via a user study with 92 participants. Table 2 presents a roadmap for the remainder of the paper, highlighting key design decisions, evaluation criteria, and results. The *ReCon* pipeline begins with parsing network flows, then passing each flow to a machine learning classifier for labeling it as containing a PII leak or not.

4.1 Machine Learning Techniques

We use the *weka* data mining tool [28] to train classifiers that predict PII leaks. We train our classifier by extracting relevant features and providing labels for flows that leak PII as described below. Our input dataset is the set of labeled flows from our controlled experiments in §2.3. To evaluate our classifiers, we use k -fold cross validation, where a random $(k-1)/k$ of the flows in our dataset are used to train the classifier, and the remaining $1/k$ of the flows are tested for accuracy. This process is repeated n times to understand the stability of our results (see §5).

Feature extraction. The problem of identifying whether a flow contains PII is similar to the document classification problem,⁵ so we use the “bag-of-words” model [31]. We choose certain characters as separators and consider anything between those separators to be words. Then for each flow, we produce a vector of binary values where each word that appears in a flow is set to 1, and each word that does not is set to 0.

A key challenge for feature extraction in network flows is that there is no standard token (e.g., whitespace or punctuation) to use for splitting flows into words. For example, a colon (:) could be part of a MAC address (e.g., 02:00:00:00:00), a time-of-day (e.g., 11:59), or JSON data (e.g., username:user007). Further frustrating attempts to select features, one domain uses “=>” as a delimiter (in username =>user007). In these cases, there is no single technique that covers all flows. Instead, we use a number of different delimiters “ , ; / () { } [] ” to handle the common case, and treat ambiguous delimiters by inspecting the surrounding content to determine the encoding type based on context (e.g., looking at content-

⁵Here, network flows are documents and structured data are words.

encoding hints in the HTTP header or whether the content appears in a GET parameter).

Feature selection. A simple bag-of-words model produces too many features to be useful for training accurate classifiers that make predictions within milliseconds (to intercept PII leaks in real time). To reduce the feature set, we assume that low-frequency words are unlikely to be associated with PII leaks, because when PII does leak, it rarely leaks just once. On the other hand, session keys and other ephemeral identifiers tend to appear in exactly one flow. Based on this intuition, we apply a simple threshold-based filter that removes a feature if its word frequency is too small. We select a reasonable threshold value empirically, by balancing accuracy and classification time for labeled data (discussed in §5.2.3). To avoid filtering PII leaks that occur rarely in our labeled data, we oversample rarely occurring PII leaks (so that their number occurrences is greater than the filter threshold). In addition, we randomize PII values (*e.g.*, locations, device IDs) in each flow when training to prevent the classifier from using a PII value as a feature.

While the above filter removes ephemeral identifiers from our feature set, we must also address the problem of words that commonly appear. Several important examples include information typically found in HTTP flows, such as “content-length:”, “en-us”, and “expires”. We thus add stop-word-based filtering on HTTP flows, where the stop words are determined by term frequency—inverse document frequency (tf-idf). We include only features that have fairly low tf-idf values and that did not appear adjacent to a PII leak in a flow from our controlled experiments.

Per-domain-and-OS and general classifiers. We find that PII leaks to the same destination domain use the same (or similar) data encodings to transfer data over the network, but that this encoding may differ across different OSes. Based on this observation, we build per-domain-and-OS models (one classifier for each [destination domain, OS] pair) instead of one single general classifier. We identify the domain associated with each flow based on the *Host:* parameter in the HTTP header. If this header is not available, we can also identify the domain associated with each IP address by finding the corresponding DNS lookup in packet traces. We identify the OS based on the fact that different OSes use different authentication mechanisms in our VPN, and users tell us in advance which OS they are using. This improves prediction accuracy because the classifier typically needs to learn a small set of association rules. Further, per-domain-and-OS classifiers improve performance in terms of lower-latency predictions (§5.2.3), important for detecting and intercepting PII leaks in-band.

The above approach works well if there is a sufficiently large sample of labeled data to train to the per-domain per-OS classifier. For domains that do not see sufficient traffic, we build a (cross-domain) general classifier. The general classifier tends to have few labeled PII leaks, making it susceptible to bias (*e.g.*, 5% of flows in our general classifier are PII leaks). To address this, we use undersampling on negative samples, using 1/10 sampling to randomly choose a subset of available samples.

Note that we do not need to train classifiers on every domain in the Internet; rather, we train only on domains contacted by users’ traffic. Further, we do not need every user to label every PII leak; rather, we need only a small number of labeled instances from a small number of users to identify PII leaks for *all* users whose traffic visits those domains.

Adapting to PII leaks “in the wild.” A key challenge for any ML technique is identifying flows leaking PII that were never seen in controlled experiments. To mitigate this problem, we integrate user feedback from flows that we did identify using one of our classifiers. Specifically, when a user provides feedback that we have correctly identified PII, we can search for that PII in historical flows to identify cases *ReCon* missed due to lack of sufficient training data. Further, we can use these flows to retrain our classifier to successfully catch these instances in future network flows. We discuss the effectiveness of this approach in §6.

Any system that allows user feedback is susceptible to incorrect labels, *e.g.*, via user error or Sybil attacks. There are two ways to address this. First, we can simply train per-user classifiers, so any erroneous labels only affect the user(s) who provide them. Second, we can train system-wide classifiers if we can reliably distinguish good labels from bad ones. To this end, we envision using existing majority-voting algorithms and/or reputation systems [35].

4.2 Automatically Extracting PII

A machine learning classifier indicates whether a flow contains PII, but does not indicate *which content in the flow is a PII leak*. The latter information is critical if we want to present users with information about their leaks and allow them to validate the predictions.

A key challenge for extracting PII is that the key/value pairs used for leaking PII vary across domains and devices; *e.g.*, the key “device_id” or “q” might each indicate an IMEI value for different domains, but “q” is *not always associated with a PII leak*. While we found no solution that perfectly addresses this ambiguity, we developed effective heuristics for

identifying “suspicious” keys that are likely associated with PII values.

We use two steps to automatically extract PII leaks from a network flows classified as a leak. The first step is based on the relative probability that a suspicious key is associated with a PII leak, calculated as follows:

$$P_{type,key} = \frac{K_{PII}}{K_{all}}$$

where *type* is the PII type (e.g., IMEI, e-mail address), *key* is the suspicious key for that *type* of PII, K_{PII} is the number of times the key appeared in flows identified with PII leaks, and K_{all} is the number times the key appeared in all flows. The system looks for suspicious keys that have $P_{type,key}$ greater than a threshold. We set this value to an empirically determined value, 0.2, based on finding the best trade-off between false positives (FPs) and true positives (TPs) for our dataset. For users wanting more or less sensitivity, we will make this a configurable threshold in *ReCon* (e.g., if a user wants to increase the likelihood of increasing TPs at the potential cost of increased FPs).

In the second step, we use a decision tree classifier, and observe that the root of each tree is likely a key corresponding to a PII value. We thus add these roots to the suspicious key set and assign them a large P value.

In the next section, we evaluate *ReCon* using controlled experiments on a pre-labeled dataset. This evaluation will only use the initial training phase. Next, we evaluate *ReCon* in the wild with a user study on our public deployment (§6). This evaluation will use both the initial training phase and the continuous training phase obtained from real users.

5 Evaluation

This section evaluates the effectiveness of *ReCon* in terms of accuracy and performance. First, we describe our methodology, then we describe the results from controlled experiments in terms of classifier accuracy compared to ground truth and to information flow analysis. In the next section, we evaluate our system based on results from a user study.

Our key finding are: 1) we demonstrate that a decision-tree classifier is both accurate (99% overall) and efficient (trains in seconds, predicts in sub-milliseconds); 2) *ReCon* identifies more PII than static and dynamic information-flow analysis techniques, and can learn from the results of these approaches to improve its coverage of PII leaks. Note that this paper focuses on reliably identifying leaks and enabling control, but does not evaluate the control functionality.

5.1 Dataset and Methodology

To evaluate *ReCon* accuracy, we need app-generated traffic and a set of labels indicating which of the corresponding flows leak PII. For this analysis, we reuse the data from controlled experiments presented in §2.3; Table 3 summarizes this dataset using the number of flows generated by the apps, and fraction that leak PII. We identify that more than 6,500 flows leak PII, and a significant fraction of those flows leak PII to known trackers. The code and data from our controlled experiments are open-source and publicly available at <http://recon.meddle.mobi/codeanddata.html>.

Recall from §4.1 that we use k -fold cross-validation to evaluate our accuracy by training and testing on different random subsets of our labeled dataset. We tried both $k = 10$ and $k = 5$, and found these values caused only a small difference (less than 1%) in the resulting accuracy.

We use this labeled dataset to train classifiers and evaluate their effectiveness using the following metrics. We define a positive flow to be one that leaks PII; likewise a negative flow is one that *does not* leak PII. A false positive occurs when a flow does not leak PII but the classifier predicts a PII leak; a false negative occurs when a flow leaks PII but the classifier predicts that it does not. We measure the false positive rate (FPR) and false negative rate (FNR); we also include the following metrics:

- **Correctly classified rate (CCR):** the sum of true positive (TP) and true negative (TN) samples divided by the total number of samples. $CCR = (TN + TP) / (TN + TP + FN + FP)$.
A good classifier has a CCR value close to 1.
- **Area under the curve (AUC):** where the curve refers to receiver operating characteristic (ROC). In this approach, the x-axis is the false positive rate and y-axis is the true positive rate (ranging in value from 0 to 1). If the ROC curve is $x = y$ ($AUC = 0.5$), then the classification is no better than randomly guessing. *A good classifier has a AUC value near 1.*

To evaluate the efficiency of the classifier, we investigate the runtime (in milliseconds) for predicting a PII leak and extracting the suspected PII. We want this value to be significantly lower than typical Internet latencies.

We use the *weka* data mining tool to investigate the above metrics for several candidate machine learning approaches to identify a technique that is both efficient and accurate. Specifically, we test Naive Bayes, C4.5 Decision Tree (DT) and several ensemble methods atop DTs (AdaBoost, Bagging, and Blending).

OS (Store)	Manual tests			Automated tests (Monkey)	
	iOS (App)	Android (Play)	Windows (WP)	Android (Play)	Android (AppsApk)
<i>Apps tested</i>	100	100	100	100	850
<i>Apps leaking PII</i>	63	56	61	52	164
HTTP flows	14683	14355	12487	7186	17499
Leaking PII	845	1800	969	1174	1776
Flows to trackers	1254	1854	1253	1377	5893
Leaking PII to trackers	508	567	4	414	649

Table 3: **Summary of HTTP flows from controlled experiments.** Manual tests generated similar numbers of flows across platforms, but Android leaked proportionately more PII. Collectively, our dataset contains more than 6,500 flows with PII leaks.

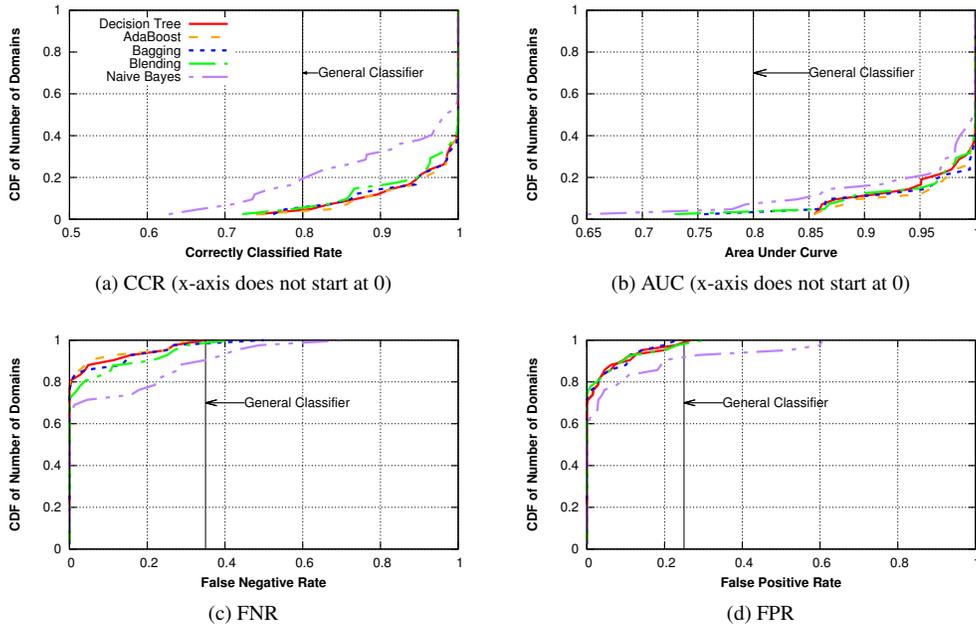


Figure 3: **CDF of per-domain-and-OS (PDAO) classifier accuracy, for alternative classification approaches.** For the 42 PDAO classifiers, DT-based classifiers outperform Naive Bayes, and they exhibit good accuracy (high CCR and AUC, low FPR and FNR). The vertical line depicts accuracy when using one classifier across all domains, which leads to significantly worse performance.

5.2 Lab Experiments

In this section, we evaluate the impact of different implementation decisions and demonstrate the overall effectiveness of our adopted approach.

5.2.1 Machine Learning Approaches

A key question we must address is which classifier to use. We believe that a DT-based classifier is a reasonable choice, because most PII leaks occur in structured data (*i.e.*, key/value pairs), and a decision tree can naturally represent chained dependencies between these keys and the likelihood of leaking PII.

To evaluate this claim, we tested a variety of classifiers according to the accuracy metrics from the previous section, and present the results in Fig. 3. We plot the accuracy using a CDF over the domains that we use to build per-domain per-OS classifiers as described in §4.1. The top two graphs (overall accuracy via CCR and AUC), show that Naive Bayes has the worst performance, and nearly all the DT-based ensemble methods have high CCR and AUC values. (Note that the x-axis does not start at 0.)

Among the ensemble methods, Blending with DTs and k-nearest-neighbor (kNN) yields the highest accuracy; however, the resulting accuracy is not

significantly better than a simple DT. Importantly, a simple DT takes significantly less time to train than ensemble methods. For ensemble methods, the training time largely depends on the number of iterations for training. When we set this value to 10, we find that ensemble methods take 7.24 times longer to train than a simple DT on the same dataset. Given the significant extra cost with minimal gain in accuracy, we currently use simple DTs.

The bottom figures show that most DT-based classifiers have zero FPs (71.4%) and FNs (76.2%) for the majority of domains. Further, the overall accuracy across all per-domain per-OS classifiers is >99%. The domains with poor accuracy are the trackers `rlcdn.com` and `turn.com`, due to the fact their positive and negative flows are very similar. For example, the key `partner_uid` is associated both with an Android ID value and another unknown identifier.

To provide intuition as to why DTs work well, and why PII leak detection presents a nontrivial machine-learning problem, we include several examples of DTs trained using our data. Some cases of PII leaks are simple: Fig. 4(a) shows that Android Advertiser ID is always leaked to the tracker `applovin.com` when the text `idfa` is present in network traffic. Other cases are not trivial, as seen in Fig. 4(b). Here, we find that `auid` is not always associated with an IMEI value, and the DT captures the fact that the IMEI will *not* be present for a `getImage.php5` request if the `urid` is present. Finally, Fig. 4(c) gives an example of a non-trivial DT for a different type of PII—e-mail address. Here, the term `email` appears in both positive and negative flows, so this feature cannot be used alone. However, our classifier learns that the leak happens in a `/user/` request when the terms `session` and `deviceId` are not present.⁶ Overall, 62% of DTs are the simple case (Fig. 4(a)), but more than a third have a depth greater than two, indicating a significant fraction of cases where association rules are nontrivial.

5.2.2 Per-Domain-and-OS Classifiers

We now evaluate the impact of using individual per-domain-and-OS (PDAO) classifiers, instead of one general classifier for all flows. We build PDAO classifiers for all domains with greater than 100 samples (*i.e.*, labeled flows), at least one of which leaks PII. For the remaining flows, there is insufficient training data to inform a classifier, so we create a general classifier based

⁶Note that in this domain `deviceId` is actually used for an app-specific identifier, not a device identifier.

on the assumption that a significant fraction of the flows use a common structure for leaking PII.⁷

We evaluate the impact of PDAO classifiers on overall accuracy in Figure 3. The vertical lines in the subgraphs represent values for the general classifier, *which is trained using all flows from all domains*. The figure shows that >95% of the PDAO classifiers have higher accuracy than the general classifier. Further, the high-accuracy PDAO classifiers cover the vast majority of flows in our dataset (91%). Last, training PDAO classifiers is substantially less expensive in terms of runtime: it takes *minutes* to train PDAO classifiers for thousands of flows, but it takes *hours* to train general classifiers for the same flows.

5.2.3 Feature Selection

The accuracy of the classifiers described above largely depends on correctly identifying the subset of features for training. Further, the training time for classifiers increases significantly as the number of features increases, meaning that an efficient classifier requires culling of unimportant features. A key challenge in *ReCon* is determining how to select such features given the large potential set derived from the bag-of-words approach.

We use Figure 5 to illustrate this problem and how we address it. Here, we focus on statistics for the tracker domain `mopub.com` (266 flows out of 1,276 leak PII); other domains exhibited similar properties.

First, we focus on the threshold for including features in our training set. As described in § 4.1, we filter out features from words that appear infrequently. Fig. 5(a) shows the impact of this decision on training time, where the x-axis is the minimum number of appearances for a word to be included as a feature, and the y-axis is the time required to train a classifier on the resulting features. The figure shows that including all words (threshold = 1) significantly increases training time, but there is a minimal impact on training time if the threshold is greater than or equal to 20. The corresponding number of features decreases from 450 to 29 as the threshold for word occurrence increases from 1 to 99.

Picking the right number of features is also important for classifier accuracy, as too many features may lead to overfitting and too few features may lead to an incomplete model. We evaluate this using Fig. 5(b), where the x-axis is the number of features, the left y-axis is accuracy (the y-axis does not start at zero), and the right y-axis is training time. Even small numbers of features lead to high accuracy for this domain, but

⁷Note that once *ReCon* acquires sufficient labeled data (*e.g.*, from users or controlled experiments) for a destination domain, we create a PDAO classifier.

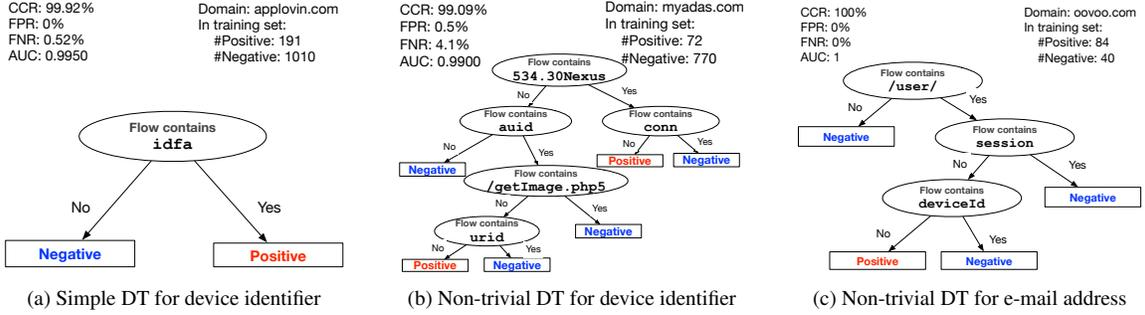


Figure 4: **Example decision trees (DTs) for ReCon’s per-domain per-OS classifiers.** The classifier beings at the root (top) node, and traverses the tree based on whether the term at each node is present. The leaves (boxes) indicate whether there is a PII leak (positive) or not (negative) for each path. The top right of each figure shows the number of positive/negative samples used to train each DT.

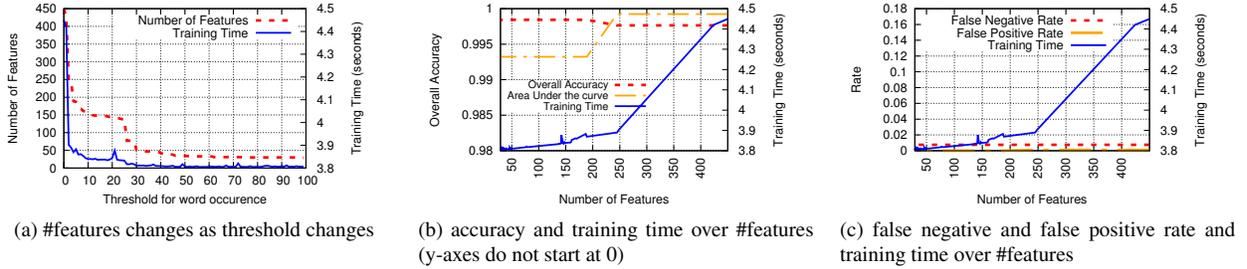


Figure 5: **Feature selection for the tracker domain mopub.com.** Using ≈ 200 features leads to high accuracy and low training times; however, adding more features increases training time with no benefit to accuracy.

increasing the number of features beyond 250 does not improve performance (but does increase training time). We see a similar effect on the FP rate in Fig. 5(c).

While the training time may not seem high in this context, we note that this cost must be incurred for each domain and each time we want to update the classifier with user-labeled flows. With potentially thousands of flows and labels in a large-scale deployment, such training times can significantly affect the scalability and responsiveness of ReCon.

With this in mind, we propose the following strategies for picking threshold values. First, we can use the above analysis to find the best threshold, then periodically update this threshold based on new labeled data. Second, we can pick a fixed threshold based on the average threshold across all domains (word frequency = 21). We evaluated the impact of these two approaches, and found they were nearly identical for our dataset. This suggests that a fixed value is sufficient for our dataset, but we propose periodically updating this threshold by performing the above analysis daily or weekly as a low-priority background process.

5.2.4 PII Extraction Strategies

As discussed in § 4.2, we use two heuristics to identify key/value pairs that are likely to leak PII. We use our dataset to evaluate this approach, and find that the FP and FN rates are 2.2% and 3.5%, respectively. By comparison, a naive approach that treats each key/value pair equally yields FP and FN rates of 5.1% and 18.8%, respectively. Our approach is thus significantly better, and our FP and FN rates are low enough to correctly extract PII the vast majority of the time.

5.3 Comparison with IFA

Our labeled dataset in the above analysis may miss PII leaks that are obfuscated or otherwise hidden from our analysis. We now evaluate our approach by comparing with one that is resilient to such issues: information flow analysis (IFA). We experiment with three IFA techniques: (1) static IFA with FlowDroid [13], (2) dynamic IFA with TaintDroid [24] (via Andrubis [43]), and (3) AppAudit [58], which uses a combination of both static and approximated dynamic analysis. Each of these

Approach	#apps leaking PII (#reports)	Device Identifier	User Identifier	Contact Information	Location	Credentials
FlowDroid (Static IFA)	91 (546)	51 (21.52%)	0(-)	9 (52.94%)	52 (64.20%)	×
Andrubis (Dynamic IFA)	90 (497)	78 (35.46%)	×	10 (62.50%)	3 (3.75%)	×
AppAudit (Hybrid IFA)	64 (620)	57 (24.05%)	×	3 (17.65%)	4 (4.94%)	×
ReCon	155 (750)	145 (61.18%)	6 (100%)	4 (23.53%)	29 (35.80%)	0 (-)
Union of all approaches	278 (750)	237	6	17	81	0

Table 4: **Comparison of ReCon with information flow analysis (IFA) tools.** This comparison is based on automated tests for 750 Android apps (apps from the Google Play and AppsApk dataset for which we observed network flows). We present the number of Android apps detected as leaking PII (or in the case of FlowDroid, flagged as potentially leaking PII), as well as the percentage of leaking apps detected by each tool out of all leaking apps detected by any of the tested tools in each category (× means the tool does not track that type of information). User credentials were not leaked because our automation tools cannot input them.

tools has limitations: some are very resource intensive and some pose restrictions on the type of apps they can successfully analyze.

Static IFA. FlowDroid detects PII leaks as data flowing between sensitive sources and sinks, which are configured via a list of Android API calls. However, the analysis is quite resource intensive: for 4.99% of apps, our available memory of 8GB was insufficient for analysis; for 17.24% of apps the analysis exceeded our analysis timeout of 30 minutes. The detected leaks are reported as paths between the API calls. Note that this approach can lead to false positives, since a detected leak may never be triggered during app execution.

Dynamic IFA. Andrubis is an app analysis sandbox that uses TaintDroid to identify PII leaks from Android apps during dynamic analysis. Andrubis installs each app in an emulated Android environment and monitors its behavior for 240 seconds. Besides calling all of the app’s registered components and simulating common events, such as incoming SMS and location changes, it uses Monkey [11] to generate approximately 8,000 pseudo-random user events. In addition to detailed analysis report including all detected data leaks, it also provides the recorded network packet traces. However, this analysis fails for 33.73% of apps because they exceed the file size and/or API level limit of Andrubis.

Hybrid IFA. AppAudit flags functions that potentially leak PII through static analysis, then performs simulated dynamic analysis to filter out candidate functions to confirm PII leaks. It reports leaks to the network, file system and through SMS from sources such as the location, contacts and device identifiers. The analysis failed for 17.33% of apps. Note that AppAudit only approximates the execution of suspicious functions, and thus does not record any network packet traces.

Methodology and results. We use the 850 apps from *AppsApk.com* and the top 100 apps from *Google Play* from §2.3, and focus on the 750 apps that produced

network traffic in our experiments. Since static and hybrid IFA approaches do not provide network flows, they only indicate whether an app will potentially leak a certain type of PII. To compare these techniques with dynamic analysis, we base our comparison on the *number of apps* that potentially leak a certain type of PII. Specifically, we flag an app as leaking a certain type of PII if any tool detected an actual or potential PII leak in that category (this occurs for 278 apps). We further filtered out cases where dynamic analysis incorrectly flagged a PII leak.

Table 4 shows the number and percentage of apps that were flagged by FlowDroid, Andrubis, AppAudit and ReCon. FlowDroid mainly identified potential location and phone number leaks, while AppAudit mainly identified IMEI leaks. Andrubis performed well in detecting device identifiers (ICCID, IMEI, IMSI) and the phone number. *Importantly, ReCon identifies more PII leaks overall, and in more categories than IFA.*

The above results are encouraging for ReCon, and we further investigated mismatches between ReCon and TaintDroid results, since the latter provides network traces that we can process via ReCon. Note, as the authors of TaintDroid themselves acknowledge [24], it may generate false positives (particularly for arrays and IMSI values), due to propagating taint labels per variable and IPC message. We thus manually inspected flows flagged as leaking PII, and discarded cases where the identified PII did not appear in plaintext network flows (*i.e.*, false positives). Table 5 shows the results of our analysis, grouped by PII type.

We use the plaintext leaks identified by Andrubis as ground truth, and evaluate our system by sending the Andrubis network traffic through ReCon trained with the pre-labeled dataset described in Section §5.1. The ReCon false positive rate was quite low (0.11%), but the false negative rate was relatively high (15.6%). The vast majority of false negative flows were Device ID leaks

	# leaks detected	Type of PII being leaked				
		Device Id.	User Id.	Contacts	Location	Credentials
Andrubis	plaintext	173	N/A	10	8	N/A
	obfuscated	124	N/A	16	0	N/A
	incorrect	140	N/A	24	6	N/A
	Total	457	N/A	50	14	N/A
ReCon	TP	146	17	7	35	0
	FN	27	0	0	0	0

Table 5: **Comparison with Andrubis (which internally uses TaintDroid), for Android apps only.** Note that this table counts the number of flows leaking PII, not the number of apps. TaintDroid has a higher false positive rate than ReCon, but catches more device identifiers. After retraining ReCon with these results, ReCon correctly identifies all PII leaks. Further, ReCon identifies PII leaks that TaintDroid does not.

(124/457 are obfuscated and 140/457 are false positive reports from Andrubis). Importantly, when we retrain ReCon’s classifier with the Andrubis data, we find that all of the false negatives disappear. Thus, ReCon is adaptive in that its accuracy should only improve as we provide it more and diverse sets of labeled data. In the next section we describe results suggesting that we can also use crowdsourcing to provide labeled data.

In addition, we can use network traces labeled by IFA to train ReCon even in the presence of PII obfuscation. This works because ReCon does not search for PII itself, but rather the contextual clues in network traffic that reliably indicate that PII is leaking.

Finally, ReCon identified several instances of PII leaks that are not tracked by IFA. These include the Android ID, MAC address, user credentials, gender, birthdays, ZIP codes, and e-mail addresses.

6 ReCon in the Wild

We now describe the results of our IRB-approved user study, where participants used ReCon for at least one week and up to over 200 days, interacted with our system via the UI, and completed a follow-up survey. Our study is biased toward flows from the US due to initial recruitment in the Boston area, but includes connections from users in 21 countries in four continents. While we cannot claim representativeness, we can use the user feedback quantitatively, to understand the impact of labeling on our classifiers. We also use the study qualitatively, to understand what PII was leaked from participant devices but not in our controlled experiments, and to understand users’ opinions about privacy.

The study includes 92 users in total, with 63 iOS devices and 33 Android devices (some users have more than one device). In the initial training phase, we initialized the ReCon classifiers with the pre-labeled dataset discussed in §5. Then we use the continuous user feedback to retrain the classifiers. The anonymized results of PII leaks discovered from our ongoing user study can be found at <http://recon.meddle.mobi/app-report.html>.

Runtime. While the previous section focused on runtime in terms of training time, an important goal for ReCon is to predict and extract PII in-band with network flows so that we can block/modify the PII as requested by users. As a result, the network delay experienced by ReCon traffic depends on the efficiency of the classifier.

We evaluated ReCon performance in terms of PII prediction and extraction times. The combined cost of these steps is less than 0.25 ms per flow on average (std. dev. 0.88), and never exceeds 6.47 ms per flow. We believe this is sufficiently small compared to end-to-end delays of tens or hundreds of milliseconds in mobile networks.

Accuracy “in the wild.” Participants were asked to view their PII leaks via the ReCon UI, and label them as correct or incorrect. As of Dec 8, 2015, our study covers 1,120,278 flows, 9,573 of which contained PII leaks that ReCon identified. Of those, there are 5,351 TP leaks, 39 FP leaks and 4,183 unlabeled leaks. Table 6 shows the results across all users. *The users in the study found few cases when ReCon incorrectly labeled PII leaks.* The vast majority (85.6%) of unlabeled data is device identifiers, likely because it is difficult for users to find such identifiers to compare with our results.

Impact of user feedback on accuracy. To evaluate the impact of retraining classifiers based on user feedback, we compare the results without user feedback (using our initial training set only) with those that incorporate user feedback. After retraining the classifier, *the false positive rate decreased by 92% (from 39 to 3), with a minor impact on false negatives (0.5% increase, or 18/5,351).*

Retraining classifiers. As discussed in §4.1, we retrain ReCon classifiers periodically and after collecting sufficient samples. We provide options to set the frequency of retraining and the retraining process is relatively low cost. In our experience, retraining the general classifier once a day or once a week is sufficient to retain high accuracy. This is a process that occurs in the background, takes little time per domain (0.9 s per domain on average), and is easily parallelized to reduce retraining time.

User survey. To qualitatively answer whether ReCon is effective, we conducted a survey where we asked participants, “Have you changed your ways of using your smartphone and its applications based on the information

provided by our system?” Of those who responded to the voluntary survey, a majority (20/26) indicated that they found the system useful and changed their habits related to privacy when using mobile devices. This is in line with results from Balebako et al. [15], who found that users “do care about applications that share privacy-sensitive information with third parties, and would want more information about data sharing.”

In terms of overhead, we found that a large majority of users (19/26) observed that battery consumption and Internet speed were the same better when using *ReCon*. While the remaining users observed increased battery consumption and/or believed their Internet connections were slower, we do not have sufficient data to validate whether this was due to *ReCon* or other factors such as inherent network variations or increased user awareness of these issues due to our question.

PII leak characterization. We now investigate the PII leaked in the user study. As Table 6 shows, the most commonly leaked PII is device identifiers, likely used by advertising and analytic services. The next most common leak is location, which typically occurs for apps that customize their behavior based on user location. We also find user identifiers commonly being leaked (*e.g.*, name and gender), suggesting a deeper level of tracking than anonymous device identifiers. Depressingly, even in our small user study we found 171 cases of credentials being leaked in plaintext (102 verified by users). For example, the Epocrates iOS app (used by more than 1 million physicians and health professionals) and the popular dating app Match.com (used by millions, both Android and iOS were affected) leaked user credentials in plaintext. Following responsible disclosure principles, we notified the app developers. The Epocrates app was fixed as of November, 2015 (and the vulnerability was made public [6] after we gave them time to reach out to users to convince them to upgrade), and Match.com fixed their password exposure in January, 2016 without notifying us or the public. These results highlight the negative impact of closed mobile systems—even basic security is often violated by sending passwords in plaintext (21 apps in our study).

We further investigate the leaks according to OS (Table 6).⁸ We find that the average iOS user in our study experienced more data leaks than the average Android user, and particularly experienced higher relative rates of device identifier, location, and credential leaks.

We investigated the above leaks to identify several apps responsible for “suspicious” leaks. For example, the ABC Player app is inferring and transmitting the user’s gender. Last, All Recipes—a cookbook app—is tracking

⁸Note that these results are purely observational and we do not claim any representativeness. However, we did normalize our results according to the number of users per OS.

Leak Type	total	Feedback on leaks			
		correct	wrong	no label /unknown	
iOS	Device ID.	3229	12	35	3182
	User ID.	655	216	2	437
	Contact Info.	6	3	1	2
	Location	4836	4751	0	85
	Credential	36	30	0	6
Android	Device ID.	399	2	0	397
	User ID.	31	30	0	1
	Contact Info.	8	8	0	0
	Location	238	227	0	11
	Credential	135	72	1	62

Table 6: **Summary of leaks predicted by OS.** We observe a higher number of leaks for iOS because the number of iOS devices (63) is more than the number of Android devices (33).

user locations even when there is no obvious reason for it to do so.

7 Related Work

Our work builds upon and complements a series of related work on privacy and tracking. Early work focused on tracking via Web browsers [7, 52]. Mobile devices make significant PII available to apps, and early studies showed PII such as location, usernames, passwords and phone numbers were leaked by popular apps [56]. Several efforts systematically identify PII leaks from mobile devices, and develop defenses against them.

Dynamic analysis. One approach, dynamic taint tracking, modifies the device OS to track access to PII at runtime [24] using dynamic information flow analysis, which taints PII as it is copied, mutated and exfiltrated by apps. This ensures that all access to PII being tracked by the OS is flagged; however, it can result in large false positive rates (due to coarse-granularity tainting), false negatives (*e.g.*, because the OS does not store leaked PII such as a user’s password), and incur significant runtime overheads that discourage widespread use. Running taint tracking today requires rooting the device, which is typically conducted only by advanced users, and can void the owner’s warranty. Other approaches that instrument apps with taint tracking code still either require modifications to platform libraries [16], and thus rooting, or resigning the app under analysis [49], essentially breaking Android’s app update and resource sharing mechanisms. When taint tracking is performed as part of an automated analysis environment, user input generation is crucial to improve coverage of leaks. Tools such as Dynodroid [46], PUMA [30], and A3E [14]

automatically generate UI events to explore UI states, but require manual input for more complex user interactions, *e.g.*, logging in to sites [20]. Finally, taint tracking does not address the problem of which PII leaks should be blocked (and how), a problem that is difficult to address in practice [33]. Nevertheless, automated dynamic analysis approaches are complementary to *ReCon*: as we demonstrated in §5.3, *ReCon* can learn from PII leaks identified through dynamic information flow analysis.

Static analysis. Another approach is to perform static analysis (*e.g.*, using data flow analysis or symbolic execution) to determine *a priori* whether an app will leak privacy information [12, 13, 19, 23, 25, 36, 38, 45, 58, 60–62]. This approach can avoid run-time overhead by performing analysis before code is executed, but state-of-the-art tools suffer from imprecision [18] and symbolic execution can be too time-intensive to be practical. Further, deploying this solution generally requires an app store to support the analysis, make decisions about which kinds of leaks are problematic, and work with developers to address them. Static analysis is also limited by code obfuscation, and tends not to handle reflection and dynamically loaded code [63]. A recent study [43] finds dynamically loaded code is increasingly common, comprising almost 30% of goodware app code loaded at runtime.

New execution model. Privacy capsules [32] (PC) are an OS abstraction that prevent privacy leaks by ensuring that an app cannot access untrusted devices (*e.g.*, a network interface) after it accesses private information, unless the user explicitly authorizes it. The authors show the approach is low cost and effective for some apps, but it is currently deployed only as a prototype extension to Android and requires app modifications for compliance.

Network flow analysis. *ReCon* analyzes network flows to identify PII leaks. Previous studies using network traces gathered inside a mobile network [26, 57], in an ISP [44], and in a lab setting [40] identified significant tracking, despite not having access to software instrumentation. In this work, we build on these observations to both identify how users’ privacy is violated and control these privacy leaks *regardless of the device OS or network being used*.

PrivacyGuard [55], AntMonitor [41] and HayStack [50] use the Android VPNService to intercept traffic and perform traffic analysis. A limitation of these approaches is they rely on hard-coded identifiers for PII, or require knowledge of a user’s PII to work. Further, these approaches currently work only for the Android OS. In contrast, *ReCon* is cross-platform, does not require a priori knowledge of PII, and is adaptive to changes in how PII leaks.

8 Conclusion

In this paper we presented *ReCon*, a system that improves visibility and control over privacy leaks in traffic from mobile devices. We argued that since PII leaks occur over the network, detecting these leaks at the network layer admits an immediately deployable and cross-platform solution to the problem. Our approach based on machine learning has good accuracy and low overhead, and adapts to feedback from users and other sources of ground-truth information.

We believe that this approach opens a new avenue for research on privacy systems, and provides opportunities to improve privacy for average users. We are investigating how to use *ReCon* to build a system to provide properties such as *k*-anonymity, or allow users to explicitly control how much of their PII is shared with third parties—potentially doing so in exchange for micropayments or access to app features.

9 Acknowledgements

We thank the anonymous reviewers and our shepherd, Ben Greenstein, for their feedback. We also thank our study participants, and for contributions toward early work in this area from Justine Sherry, Amy Tang, and Shen Wang.

The *ReCon* project is supported by the Data Transparency Lab. The research leading to these results has also received funding from the FFG – Austrian Research Promotion under grant COMET K1 and from u’smile, the Josef Ressel Center for User-Friendly Secure Mobile Environments. Ashwin Rao was partially supported by a research grant from Nokia.

References

- [1] Ad Server Block List. <http://pgl.yoyo.org/adserver/>.
- [2] App Annie App Store Stats. <http://www.appannie.com/>.
- [3] AppsApk.com. <http://www.appsapk.com/>.
- [4] AwaZza. <http://www.awazza.com/web/>.
- [5] Bro: a System for Detecting Network Intruders in Real-Time. <https://www.bro.org>.
- [6] Epocrates Upgrade Message. <https://www.epocrates.com/support/upgrade/message-full>.
- [7] Lightbeam for Firefox. <http://www.mozilla.org/en-US/lightbeam/>.
- [8] Meddle IRB consent form. https://docs.google.com/forms/d/1Y-xNg7cJxRn1TjH_56KUcKB_6naTfRLqQ1cZmHtn5IY/viewform.

- [9] SSLsplit - transparent and scalable SSL/TLS interception. <http://www.roe.ch/SSLsplit>.
- [10] Tcpdump. <http://www.tcpdump.org/>.
- [11] UI/Application Exerciser Monkey. <https://developer.android.com/tools/help/monkey.html>.
- [12] Y. Agarwal and M. Hall. ProtectMyPrivacy: Detecting and Mitigating Privacy Leaks on iOS Devices Using Crowdsourcing. In *Proc. of MobiSys*, 2013.
- [13] S. Arzt, S. Rasthofer, C. Fritz, E. Bodden, A. Bartel, J. Klein, Y. Le Traon, D. Ocateau, and P. McDaniel. FlowDroid: Precise Context, Flow, Field, Object-sensitive and Lifecycle-aware Taint Analysis for Android Apps. In *Proc. of PLDI*, 2014.
- [14] T. Azim and I. Neamtiu. Targeted and Depth-first Exploration for Systematic Testing of Android Apps. In *Proc. of OOPSLA*, 2013.
- [15] R. Balebako, J. Jung, W. Lu, L. F. Cranor, and C. Nguyen. "Little Brothers Watching You:" Raising Awareness of Data Leaks on Smartphones. In *Proc. of SOUPS*, 2013.
- [16] J. Bell and G. Kaiser. Phosphor: Illuminating Dynamic Data Flow in Commodity JVMs. In *Proc. of OOPSLA*, 2014.
- [17] T. Book and D. S. Wallach. A Case of Collusion: A Study of the Interface Between Ad Libraries and Their Apps. In *Proc. of ACM SPSM*, 2013.
- [18] Y. Cao, Y. Fratantonio, A. Bianchi, M. Egele, C. Kruegel, G. Vigna, and Y. Chen. EdgeMiner: Automatically Detecting Implicit Control Flow Transitions through the Android Framework. In *Proc. of NDSS*, 2015.
- [19] X. Chen and S. Zhu. DroidJust: Automated Functionality-aware Privacy Leakage Analysis for Android Applications. In *Proc. of WiSec*, 2015.
- [20] S. R. Choudhary, A. Gorla, and A. Orso. Automated Test Input Generation for Android: Are We There Yet? In *Proc. of ASE*, 2015.
- [21] S. Consolvo, J. Jung, B. Greenstein, P. Powledge, G. Maganis, and D. Avrahami. The Wi-Fi Privacy Ticker: Improving Awareness & Control of Personal Information Exposure on Wi-Fi. In *Proc. of UbiComp*, 2010.
- [22] J. Crussell, R. Stevens, and H. Chen. MAdFraud: Investigating Ad Fraud in Android Applications. In *Proc. of MobiSys*, 2014.
- [23] M. Egele, C. Kruegel, E. Kirda, and G. Vigna. PiOS: Detecting Privacy Leaks in iOS Applications. In *Proc. of NDSS*, 2011.
- [24] W. Enck, P. Gilbert, B.-G. Chun, L. P. Cox, J. Jung, P. McDaniel, and A. N. Sheth. TaintDroid: An Information-Flow Tracking System for Realtime Privacy Monitoring on Smartphones. In *Proc. of USENIX OSDI*, 2010.
- [25] C. Gibler, J. Crussell, J. Erickson, and H. Chen. AndroidLeaks: Automatically Detecting Potential Privacy Leaks in Android Applications on a Large Scale. In *Proc. of TRUST*, 2012.
- [26] P. Gill, V. Erramilli, A. Chaintreau, B. Krishnamurthy, D. Papagiannaki, and P. Rodriguez. Follow the Money: Understanding Economics of Online Aggregation and Advertising. In *Proc. of IMC*, 2013.
- [27] M. C. Grace, W. Zhou, X. Jiang, and A.-R. Sadeghi. Unsafe Exposure Analysis of Mobile In-app Advertisements. In *Proc. of WiSec*, 2012.
- [28] M. Hall, E. Frank, G. Holmes, B. Pfahringer, P. Reutemann, and I. H. Witten. The WEKA Data Mining Software: An Update. *ACM SIGKDD Explorations Newsletter*, 11(1):10–18, 2009.
- [29] S. Han, J. Jung, and D. Wetherall. A Study of Third-Party Tracking by Mobile Apps in the Wild. Technical Report UW-CSE-12-03-01, University of Washington, 2012.
- [30] S. Hao, B. Liu, S. Nath, W. G. Halfond, and R. Govindan. PUMA: Programmable UI-automation for Large-scale Dynamic Analysis of Mobile Apps. In *Proc. of MobiSys*, 2014.
- [31] Z. Harris. Distributional structure. *Word*, 10(23):146–162, 1954.
- [32] R. Herbster, S. DellaTorre, P. Druschel, and B. Bhattacharjee. Privacy Capsules: Preventing Information Leaks by Mobile Apps. In *Proc. of MobiSys*, 2016.
- [33] P. Hornyack, S. Han, J. Jung, S. Schechter, and D. Wetherall. "These Aren't the Droids You're Looking For": Retrofitting Android to Protect Data from Imperious Applications. In *Proc. of ACM CCS*, 2011.
- [34] M. Huber, M. Mulazzani, S. Schrittwieser, and E. Weippl. Appinspect: Large-scale Evaluation of Social Networking Apps. In *Proc. of ACM COSN*, 2013.
- [35] S. Jagabathula, L. Subramanian, and A. Venkataraman. Reputation-based Worker Filtering in Crowdsourcing. In *Advances in Neural Information Processing Systems*, pages 2492–2500, 2014.
- [36] J. Jeon, K. K. Micinski, and J. S. Foster. SymDroid: Symbolic Execution for Dalvik Bytecode. Technical Report CS-TR-5022, University of Maryland, College Park, 2012.
- [37] C. Johnson, III. US Office of Management and Budget Memorandum M-07-16. <http://www.whitehouse.gov/sites/default/files/omb/memoranda/fy2007/m07-16.pdf>, May 2007.
- [38] J. Kim, Y. Yoon, K. Yi, and J. Shin. SCANDAL: Static Analyzer for Detecting Privacy Leaks in Android Applications. In *Proc. of MoST*, 2012.
- [39] H. King. No. 1 paid app on iTunes taken down by developer. <http://money.cnn.com/2015/09/18/technology/peace-ad-blocking-app-pulled/index.html>, September 2015.
- [40] B. Krishnamurthy and C. Wills. Privacy Diffusion on the Web: A Longitudinal Perspective. In *Proc. of ACM WWW*, 2009.

- [41] A. Le, J. Varmarken, S. Langhoff, A. Shuba, M. Gjoka, and A. Markopoulou. AntMonitor: A System for Monitoring from Mobile Devices. In *Proc. of C2BID*, 2015.
- [42] I. Leontiadis, C. Efstratiou, M. Picone, and C. Mascolo. Don't kill my ads! Balancing Privacy in an Ad-Supported Mobile Application Market. In *Proc. of ACM HotMobile*, 2012.
- [43] M. Lindorfer, M. Neugschwandtner, L. Weichselbaum, Y. Fratantonio, V. van der Veen, and C. Platzer. AndrubiS - 1,000,000 Apps Later: A View on Current Android Malware Behaviors. In *Proc. of BADGERS*, 2014.
- [44] Y. Liu, H. H. Song, I. Bermudez, A. Mislove, M. Baldi, and A. Tongaonkar. Identifying Personal Information in Internet Traffic. In *Proc. of ACM COSN*, 2015.
- [45] L. Lu, Z. Li, Z. Wu, W. Lee, and G. Jiang. CHEX: Statically Vetting Android Apps for Component Hijacking Vulnerabilities. In *Proc. of ACM CCS*, 2012.
- [46] A. Machiry, R. Tahiliani, and M. Naik. Dynodroid: An Input Generation System for Android Apps. In *Proc. of ESEC/FSE*, 2013.
- [47] D. Naylor, K. Schomp, M. Varvello, I. Leontiadis, J. Blackburn, D. R. López, K. Papagiannaki, P. Rodriguez Rodriguez, and P. Steenkiste. Multi-context TLS (mcTLS): Enabling secure in-network functionality in TLS. In *Proc. of ACM SIGCOMM*, 2015.
- [48] A. Rao, A. M. Kakhki, A. Razaghpanah, A. Tang, S. Wang, J. Sherry, P. Gill, A. Krishnamurthy, A. Legout, A. Mislove, and D. Choffnes. Using the Middle to Meddle with Mobile. Technical report, Northeastern University, 2013.
- [49] V. Rastogi, Z. Qu, J. McClurg, Y. Cao, Y. Chen, W. Zhu, and W. Chen. Uranine: Real-time Privacy Leakage Monitoring without System Modification for Android. In *Proc. of SecureComm*, 2015.
- [50] A. Razaghpanah, N. Vallina-Rodriguez, S. Sundaresan, C. Kreibich, P. Gill, M. Allman, and V. Paxson. Haystack: In Situ Mobile Traffic Analysis in User Space. *arXiv preprint arXiv:1510.01419*, 2015.
- [51] J. Ren, A. Rao, M. Lindorfer, A. Legout, and D. Choffnes. ReCon: Revealing and Controlling PII Leaks in Mobile Network Traffic. In *Proc. of MobiSys*, 2016.
- [52] F. Roesner, T. Kohno, and D. Wetherall. Detecting and Defending Against Third-Party Tracking on the Web. *Proc. of USENIX NSDI*, 2012.
- [53] Sandvine. Global Internet Phenomena Report. <https://www.sandvine.com/downloads/general/global-internet-phenomena/2014/1h-2014-global-internet-phenomena-report.pdf>, 1H 2014.
- [54] J. Sherry, C. Lan, R. A. Popa, and S. Ratnasamy. BlindBox: Deep Packet Inspection over Encrypted Traffic. In *Proc. of ACM SIGCOMM*, 2015.
- [55] Y. Song and U. Hengartner. PrivacyGuard: A VPN-based Platform to Detect Information Leakage on Android Devices. In *Proc. of ACM SPSM*, 2015.
- [56] The Wall Street Journal. What They Know - Mobile. <http://blogs.wsj.com/wtk-mobile/>, December 2010.
- [57] N. Vallina-Rodriguez, J. Shah, A. Finamore, H. Haddadi, Y. Grunenberger, K. Papagiannaki, and J. Crowcroft. Breaking for Commercials: Characterizing Mobile Advertising. In *Proc. of IMC*, 2012.
- [58] M. Xia, L. Gong, Y. Lyu, Z. Qi, and X. Liu. Effective Real-time Android Application Auditing. In *IEEE Symposium on Security and Privacy*, 2015.
- [59] N. Xia, H. H. Song, Y. Liao, M. Iliofotou, A. Nucci, Z.-L. Zhang, and A. Kuzmanovic. Mosaic: Quantifying Privacy Leakage in Mobile Networks. In *Proc. of ACM SIGCOMM*, 2013.
- [60] L. K. Yan and H. Yin. DroidScope: Seamlessly Reconstructing the OS and Dalvik Semantic Views for Dynamic Android Malware Analysis. In *Proc. of USENIX Security*, 2012.
- [61] Z. Yang, M. Yang, Y. Zhang, G. Gu, P. Ning, and X. S. Wang. AppIntent: Analyzing Sensitive Data Transmission in Android for Privacy Leakage Detection. In *Proc. of ACM CCS*, 2013.
- [62] Y. Zhang, M. Yang, B. Xu, Z. Yang, G. Gu, P. Ning, X. S. Wang, and B. Zang. Vetting Undesirable Behaviors in Android Apps with Permission Use Analysis. In *Proc. of ACM CCS*, 2013.
- [63] Y. Zhauniarovich, M. Ahmad, O. Gadyatskaya, B. Crispo, and F. Massacci. StaDynA: Addressing the Problem of Dynamic Code Updates in the Security Analysis of Android Applications. In *Proc. of ACM CODASPY*, 2015.