International Journal of Modern Physics: Conference Series © The Authors

Phenomenological implementations of TMD evolution

Mariaelena Boglione*

Physics Department, University of Turin, INFN, Sezione di Torino, via P. Giuria 1, 10125 Torino, Italy boglione@to.infn.it

J. Osvaldo Gonzalez Hernandez INFN, Sezione di Torino, Via P. Giuria 1, I-10125 Torino, Italy joseosvaldo.gonzalez@to.infn.it

Stefano Melis

Physics Department, University of Turin, via P. Giuria 1, 10125 Torino, Italy melis@to.infn.it

Alexei Prokudin

Jefferson Lab, 12000 Jefferson Avenue, Newport News, Virginia 23606, USA prokudin@jlab.org

Although the theoretical set-up of TMD evolution appears to be well established, its phenomenological implementations still require special attention, particularly as far as the interplay between perturbative and non-perturbative contributions is concerned. These issues have been extensively studied in Drell-Yan processes, where they seem to be reasonably under control. Instead, applying the same prescriptions and methodologies to Semi-Inclusive Deep Inelastic (SIDIS) processes is, at present, far from obvious. Some of the controversies related to the applications of TMD Evolution to SIDIS processes will be discussed with practical examples, exploring different kinematical configurations of SIDIS experiments.

Keywords: evolution; transverse momentum; matching.

PACS numbers:13.88.+e, 12.38.Bx, 13.85.Ni

*Speaker

This is an Open Access article published by World Scientific Publishing Company. It is distributed under the terms of the Creative Commons Attribution 3.0 (CC-BY) License. Further distribution of this work is permitted, provided the original work is properly cited.

1. Introduction

Calculating the cross section which describes a hadronic process over a wide range of transverse momenta, q_T , is a highly non-trivial task. While perturbative QCD computations allow us to predict its behavior in the large q_T region, diverging contributions of large logarithms arising from the emission of soft and collinear gluons need to be resummed in the range of low q_T , where $q_T \ll Q$. This can be achieved applying the Collins-Soper-Sterman (CSS) soft gluon resummation scheme [1]. For instance, in a Drell-Yan (DY) process $h_1h_2 \rightarrow \ell^+\ell^-X$, we have:

$$\frac{d\sigma}{dQ^2 dy dP_T^2} = \sigma_0^{DY} \int \frac{d^2 \boldsymbol{b}_T e^{i\boldsymbol{q}_T \cdot \boldsymbol{b}_T}}{(2\pi)^2} \sum_j e_j^2 W_j(x_1, x_2, b_T, Q) + Y(x_1, x_2, q_T, Q) \,, \quad (1)$$

where $Y(x_1, x_2, P_T, Q)$, the so-called "Y-term", is the part of the cross section regular at small q_T , while $W_j(x_1, x_2, b_T, Q)$ resummes the radiative gluon contributions, large when $q_T \to 0$. Resummation is usually performed in the b_T space, the Fourier conjugate of transverse momentum space, where momentum conservation laws can be taken into account more easily. For DY scattering processes, where CSS was first applied and extensively tested [2, 3, 4], the W term reads:

$$W_j(x_1, x_2, b_T, Q) = \exp\left[S_j(b_T, Q)\right] \sum_{i,k} C_{ji} \otimes f_i(x_1, C_1^2/b_T^2) \ C_{\bar{j}k} \otimes f_k(x_2, C_1^2/b_T^2) ,$$
(2)

where

$$S_j(b_T, Q) = -\int_{C_1^2/b_T^2}^{Q^2} \frac{d\kappa^2}{\kappa^2} \left[A_j(\alpha_s(\kappa)) \ln\left(\frac{Q^2}{\kappa^2}\right) + B_j(\alpha_s(\kappa)) \right]$$
(3)

is the Sudakov form factor. A_j and B_j are perturbative coefficients that can be calculated in QCD, while $C_1 = 2 \exp(-\gamma_E)$ and γ_E is the Euler's constant. The subscript j indicates that the coefficients are different for $q\bar{q}$ initiated processes (like ordinary Drell-Yan) or gg fusion processes (like Higgs bosons production). The symbol \otimes in Eq. (2) represents the usual collinear convolution of the Wilson coefficients C_{ji} (calculable in QCD) and the collinear PDFs $f_i(x, C_1/b_T)$. For more details on soft gluon resummation for Drell-Yan processes see, for example, Ref. [5].

2. Resummation in Semi-Inclusive Deep Inelastic Scattering

For Semi-Inclusive Deep Inelastic Scattering (SIDIS) processes, $\ell N \to \ell h X$, a similar CSS expression holds

$$\frac{d\sigma}{dxdzdQ^2d^2q_T} = \sigma_0^{SIDIS} \int \frac{d^2 \boldsymbol{b}_T e^{i\boldsymbol{q}_T \cdot \boldsymbol{b}_T}}{(2\pi)^2} \sum_j e_j^2 W_j^{SIDIS}(x, z, b_T, Q) + Y^{SIDIS}, \quad (4)$$

where q_T is the virtual photon momentum. Notice that, for SIDIS, we most commonly refer to the transverse momentum P_T of the final detected hadron, h, in the $\gamma^* N$ c.m. frame, rather than to the virtual photon momentum q_T , in the Nh c.m. frame. They are simply related by the hadronic lightcone momentum fraction z through the expression $P_T = z q_T$, so that

$$\frac{d\sigma}{dxdzdQ^2d^2P_T} = \frac{d\sigma}{dxdzdQ^2d^2q_T}\frac{1}{z^2}\,.$$
(5)

The resummed term W_j^{SIDIS} , in complete analogy to Eq. (2), is defined as

$$W_{j}(x_{1}, x_{2}, b_{T}, Q) = \sum_{i,k} \exp\left[S_{j}^{SIDIS}(b_{T}, Q)\right] C_{ji} \otimes f_{i}(x, C_{1}^{2}/b_{T}^{2}) C_{kj} \otimes D_{k}(z, C_{1}^{2}/b_{T}^{2}),$$
(6)

and $D_k(z)$ represent the collinear unintegrated fragmentation functions (FF).

Indeed, the resummed term of the cross section, W, cannot describe the whole P_T range: it sums all known logarithmic terms dominating the low P_T region, but does not take into account the full fixed order, Next to Leading Order (NLO) corrections, which are important at large P_T values (notice that here NLO means first order in α_s of the collinear QCD cross section). Because of the oscillatory nature of the Fourier integrand in Eq. (2), W may (and does, as we shall see) become negative, i.e. unphysical, at large P_T values. Therefore, for a consistent description of the scattering process over the whole P_T range, we need to *match* the resummed cross section with the NLO (fixed order) cross section. Unfortunately, however, there is no unique and indisputable matching prescription. On the contrary, as we will illustrate in what follows, the detailed behavior of the resummed cross section strongly depends on the process under consideration, on the energy at which this process takes place and on its detailed kinematics.

To match the cross section at low and large q_T , the NLO cross section is usually separated into an "asymptotic part", $d\sigma^{ASY}$, which includes all the logarithmic contributions, badly diverging at small q_T , proportional to $\frac{Q^2}{q_T^2} \left[A \log(\frac{Q^2}{q_T^2}) + B \right]$, and a finite part Y, so that

$$\frac{d\sigma^{NLO}}{dxdzdQ^2d^2q_T} = \frac{d\sigma^{ASY}}{dxdzdQ^2d^2q_T} + Y, \qquad (7)$$

and inverting

$$Y = \frac{d\sigma^{NLO}}{dxdzdQ^2d^2q_T} - \frac{d\sigma^{ASY}}{dxdzdQ^2d^2q_T} \,, \tag{8}$$

see Ref. [6] for further details. Now, *if* in the region where $P_T \simeq Q$ the resummed cross section happens to be equal or very similar to its asymptotic counterpart, $d\sigma^{ASY}$, then the cross section in Eq. (4), which we will indicate W + Y in a simple short-hand notation, in that particular region, will almost exactly *match* the NLO cross section, $d\sigma^{NLO}$

$$W + Y \to d\sigma^{ASY} + Y = d\sigma^{ASY} + d\sigma^{NLO} - d\sigma^{ASY} = d\sigma^{NLO} , \qquad (9)$$

and the resummed cross section can be matched to the NLO, purely-perturbative, contribution [6]. Let us stress that this matching prescription at $P_T \simeq Q$ only works

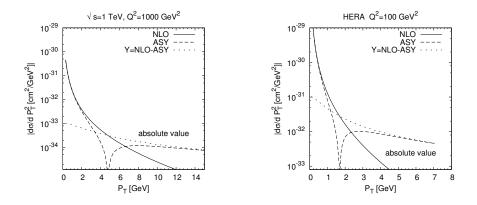


Fig. 1. Perturbative contributions to the SIDIS cross sections, $d\sigma^{ASY}$, $d\sigma^{NLO}$ and Y factor, corresponding to two different SIDIS kinematical configurations: on the left panel, $\sqrt{s} = 1$ TeV and $Q^2 = 1000$ GeV², and on the right panel $\sqrt{s} = 300$ GeV and $Q^2 = 100$ GeV². Notice that, when $d\sigma^{ASY}$ becomes negative at large P_T , the Y factor can become much larger than $d\sigma^{NLO}$ in that region, as $Y = d\sigma^{NLO} - d\sigma^{ASY}$.

if $W \sim d\sigma^{ASY}$ over a non-negligible range of P_T values, as the matching should be smooth as well as continuous.

Fig. 1 shows the $d\sigma^{ASY}$, $d\sigma^{NLO}$ and Y cross section contributions for a SIDIS process in two different kinematical configurations: the first, on the left, at extremely high energy and large Q^2 , $\sqrt{s} = 1$ TeV and $Q^2 = 1000$ GeV², the second at a more moderate energy and Q^2 , similar to what one could expect at a HERA-like experiment, $\sqrt{s} = 300$ GeV and $Q^2 = 100$ GeV². Notice that, as $d\sigma^{ASY}$ becomes negative at large P_T (on the log-plots we can only show its absolute value), the Y term can become much larger than the NLO cross section in that region, as $Y = d\sigma^{NLO} - d\sigma^{ASY}$.

At this stage one should wonder whether, given a well-defined SIDIS scattering process, a kinematical range in which $W \sim d\sigma^{ASY}$ actually does exist, where the matching can successfully be performed. However, before we can answer this question we should worry about the *non-perturbative* contributions to the Sudakov factor, Eq. (3). In fact, as the CSS formalism relies on a Fourier integral over b_T which runs from 0 to ∞ , see Eq. (1), no prediction can be made without an ansatz prescription for the non-perturbative region, where b_T is large and P_T is small. According to Eq. (3), the Sudakov factor hits the Landau pole in α_s at large values of b_T , therefore in the CSS scheme a freezing prescription is used, which prevents b_T from getting any larger than some (predefined) maximum value b_{max} :

$$b^* = \frac{b_T}{\sqrt{1 + b_T^2 / b_{max}^2}} \,. \tag{10}$$

In addition, the lower limit of integration in Eq. (3) is replaced by $\mu_b = C_1/b^*$.

Phenomenological implementations of TMD evolution 5

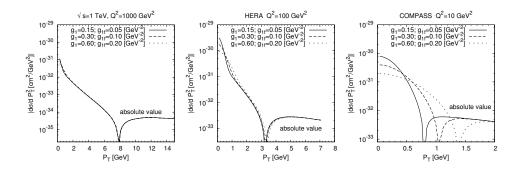


Fig. 2. Non-perturbative contribution, F_{NP} , to the Sudakov factor S, calculated at three different values of g_1 and g_{1f} , corresponding to three different SIDIS kinematical configurations: on the left panel, $\sqrt{s} = 1$ TeV and $Q^2 = 100$ GeV², in the central panel $\sqrt{s} = 300$ GeV and $Q^2 = 100$ GeV², and on the right panel $\sqrt{s} = 17$ GeV and $Q^2 = 10$ GeV².

Then the cross section is written as

$$\frac{d\sigma}{dQ^2 dy dq_T^2} = \sigma_0 \int \frac{d^2 \mathbf{b}_T e^{i \mathbf{q}_T \cdot \mathbf{b}_T}}{(2\pi)^2} \sum_j e_j^2 W_j(x, z, b_*, Q) F_{NP}(x, z, b_T, Q) + Y(x, z, q_r, Q)$$
(11)

where W, the *perturbative* part of the Sudakov factor, is a function of b^* only, while the whole non-perturbative content is contained in $F_{NP}(x, z, b_T, Q)$, the *nonperturbative* part of the Sudakov factor, which accounts for the non-perturbative behavior of the cross section at large b_T (i.e. small P_T).

As a simple illustration, let's consider a Gaussian model for the non-perturbative function F_{NP} :

$$F_{NP} = \exp \frac{1}{2} \left[\left(-g_1 - g_{1f}/z \right) b_T^2 \right].$$
(12)

Obviously, having introduced a parametrization to represent F_{NP} , our results will now inevitably be affected by some degree of model dependence: how strong a model dependence is determined by the kinematics of the SIDIS process under consideration. Fig. 2 shows the non perturbative contribution to the Sudakov factor, F_{NP} , calculated with three different values of the pair (g_1, g_{1f}) , and corresponding to three different SIDIS kinematical configurations: on the left panel, at extremely high energy and large Q^2 ($\sqrt{s} = 1$ TeV and $Q^2 = 1000$ GeV²), in the central panel at a more moderate energy and Q^2 ($\sqrt{s} = 300$ GeV and $Q^2 = 100$ GeV²) typical for example of an experiment like HERA, and on the right panel a low energy and Q^2 configuration, similar to the kinematics of the COMPASS experiment ($\sqrt{s} = 17$ GeV and $Q^2 = 10$ GeV²). These plots clearly show that, in a very large energy and Q^2 configuration, the non-perturbative content of the Sudakov factor, F_{NP} , induces only a very mild dependence on the parameters of the model at small P_T and the three curves change sign at the same P_T value. Instead, at smaller energies and Q^2 s, the dependence of the SIDIS cross section on the value of the model

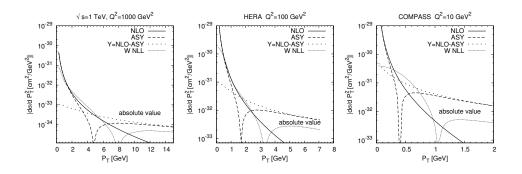


Fig. 3. Perturbative contributions to the SIDIS cross sections, $d\sigma^{ASY}$, $d\sigma^{NLO}$, Y factor and resummed term W^{NLL} corresponding to three different SIDIS kinematical configurations: on the left panel, $\sqrt{s} = 1$ TeV and $Q^2 = 1000$ GeV², in the central panel $\sqrt{s} = 300$ GeV and $Q^2 = 100$ GeV², and on the right panel $\sqrt{s} = 17$ GeV and $Q^2 = 10$ GeV². Notice that, around $P_T \sim Q$, in none of these configurations, the resummed term W gets even close to $d\sigma^{ASY}$, while Y can be very large; moreover, W and $d\sigma^{ASY}$ change sign at very different P_T s.

parameters becomes stronger and stronger, and the three curves change sign at three very different values of P_T .

It should now be perfectly clear that a successful matching heavily depends on the subtle interplay between perturbative and non-perturbative contributions to the cross section [7], and that finding a kinematical range in which the resummed cross section W matches its asymptotic counterpart $d\sigma^{ASY}$ cannot be taken for granted. On the contrary, Fig. 3 shows that in the three SIDIS configurations considered above, around $P_T \sim Q$, the resummed term, W never gets even close to $d\sigma^{ASY}$, while Y can be very large; moreover, W and $d\sigma^{ASY}$ change sign at very different P_T s, and these specific P_T values are determined by the SIDIS kinematical configuration. This mismatch is partly due to the non-perturbative content of the cross section, which turns out to be non-negligible even at high energies and transverse momenta. To try and solve this problem one could experiment different, more elaborate, matching prescriptions. In alternative to $d\sigma = W + Y$, for instance, we could require

$$d\sigma = W^{NLL} - W^{FXO} + d\sigma^{NLO} , \qquad (13)$$

where W^{FXO} is the next to leading log (NLL) resummed cross section approximated at first order in α_s , with a first order expansion of the Sudakov exponential S, see Eq. (3).

In the absence of non-perturbative content and in the fully perturbative limit $b_T \to 0$ (and $P_T \to \infty$), one can easily show that $W^{FXO} \to d\sigma^{ASY}$ so that, in this region, $d\sigma = W^{NLL} - W^{FXO} + d\sigma^{NLO} \to W^{NLL} - d\sigma^{ASY} + d\sigma^{NLO} = W^{NLL} + Y$, and we recover Eq. (4). On the other hand, W^{FXO} contains the same non-perturbative content we assign to W^{NLL} ; consequently we might expect to find a region in which $W^{FXO} \sim W^{NLL}$, allowing to match the SIDIS cross section $d\sigma = W^{NLL} - W^{FXO} + d\sigma^{NLO}$ to the purely perturbative cross section $d\sigma^{NLO}$.

Phenomenological implementations of TMD evolution 7

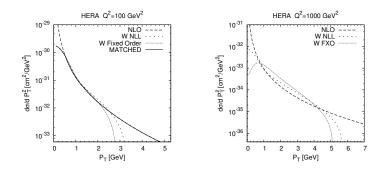


Fig. 4. In the HERA-like SIDIS kinematical configuration (left panel), $\sqrt{s} = 300 \text{ GeV}$ and $Q^2 = 100 \text{ GeV}^2$, the matching prescription of Eq. (13) works remarkably well. Contrary to what one could naively expect, the quality of matching turns out to deteriorate at larger values of Q^2 , as shown in the right panel, where $\sqrt{s} = 300 \text{ GeV}$ and $Q^2 = 1000 \text{ GeV}^2$.



The left panel of Fig. 4 shows a SIDIS configuration in which this prescription actually works remarkably well. At large P_T s there is a region where W^{NLO} and W^{FXO} are roughly the same over a range wide enough to allow for a safe matching: here all the curves are reasonably close to each other and they have roughly the same curvature, allowing the matching to be smooth as well as continuous. In addition, at low P_T s, there is a region where $W^{NLL} \sim W^{FXO} \sim d\sigma^{NLO}$, which makes the description of this SIDIS cross section perfectly matched over the entire P_T range. In light of these results, one could think that this matching procedure gets more and more successful with growing Q^2 . This, unfortunately, does not seem to be the case, as shown in the right panel of Fig. 4 for $\sqrt{s} = 300$ GeV and $Q^2 = 1000$ GeV². Notice that this happens also for DY processes at Tevatron kinematics, as discussed in Ref. [8].

Last, but most importantly, Fig. 5 shows what happens when the SIDIS kinematics corresponds to low energy and momentum transfer ($\sqrt{s} = 17 \text{ GeV}$ and $Q^2 = 10 \text{ GeV}^2$), as it is the case for the COMPASS experiment, where the non-perturbative regime basically dominates the whole cross section. Here the curves are far from each other and they have different curvatures: there is no way to realize a smooth matching, avoiding the appearance of pronounced "cusps".

3. Conclusions

Resummation in the impact parameter b_T space is a very powerful tool. However, its successful implementation is affected by a number of practical difficulties: the strong influence of the kinematical details of the SIDIS process, the possible depen-

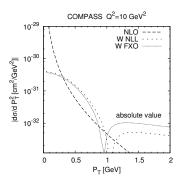


Fig. 5. In the COMPASS SIDIS kinematical configurations the matching prescription of Eq. (13) does not work, as the whole cross section is dominated by its non-perturbative content.

dence of the parameters used to model the non-perturbative content of the SIDIS cross section, the complications introduced by having to perform phenomenological studies in the b_T space, where we loose any direct connection of our inputs to the exact outcomes in the conjugate P_T space, etc...

Moreover, it is often very hard to define the exact boundaries of the four regions of interest: $P_T \sim \Lambda_{QCD} \ll Q$, $\Lambda_{QCD} \ll P_T \ll Q$, $P_T \sim Q$, and $P_T > Q$.

Indeed, matching prescriptions have to be applied to achieve a reliable description of the SIDIS process over the full P_T range, going smoothly from one region to the following. However, the procedures analyzed in this preliminary study seem to be successful only in those cases where W^{NLL} , W^{FXO} , $d\sigma^{ASY}$ and $d\sigma^{NLO}$ are reasonably close to each other, as well as having similar curvatures, over sufficiently wide regions to allow us to switch smoothly from one to the other. Clearly, this can only happen when the effect of the non-perturbative contributions to the Sudakov factor, F_{NP} , is limited and does not stretch to the large P_T region.

While for SIDIS processes at high energies and Q^2 s, the matching prescriptions described above may or may not work, depending on the details of the specific kinematics under consideration, for COMPASS and HERMES data, at our present knowledge, these procedures can certainly not be applied without substantial refinements and adjustments.

References

- 1. J. C. Collins, D. E. Soper and G. F. Sterman, Nucl. Phys. B250, p. 199 (1985).
- 2. C. Balazs and C. Yuan, Phys. Rev. D56, 5558 (1997).
- 3. F. Landry, R. Brock, P. M. Nadolsky and C. Yuan, Phys. Rev. D67, p. 073016 (2003).
- 4. A. V. Konychev and P. M. Nadolsky, Phys.Lett. B633, 710 (2006).
- 5. H. Kawamura, J. Kodaira and K. Tanaka, Prog. Theor. Phys. 118, 581 (2007).
- 6. Y. Koike, J. Nagashima and W. Vogelsang, Nucl. Phys. B744, 59 (2006).
- 7. J.-w. Qiu and X.-f. Zhang, Phys. Rev. D63, p. 114011 (2001).
- 8. P. B. Arnold and R. P. Kauffman, Nucl. Phys. B349, 381 (1991).