arXiv:1406.5779v1 [quant-ph] 22 Jun 2014

Scattering in the ultrastrong regime: nonlinear optics with one photon

E. Sanchez-Burillo,¹ D. Zueco,^{1,2} J. J. Garcia-Ripoll,³ and L. Martin-Moreno¹

¹Instituto de Ciencia de Materiales de Aragon and Departamento de Fisica de la Materia Condensada,

²Fundacion ARAID, Paseo Maria Agustin 36, E-50004 Zaragoza, Spain

³Instituto de Fisica Fundamental, IFF-CSIC, Calle Serrano 113b, Madrid E-28006

The scattering of a flying photon by a two-level system ultrastrongly coupled to a one-dimensional photonic waveguide is studied numerically. The photonic medium is modeled as an array of coupled cavities and the whole system is analyzed beyond the rotating wave approximation using Matrix Product States. It is found that the scattering is strongly influenced by the single- and multi-photon dressed bound states present in the system. In the ultrastrong coupling regime a new channel for inelastic scattering appears, where an incident photon deposits energy into the qubit, exciting a photon-bound state, and escaping with a lower frequency. This single-photon nonlinear frequency conversion process can reach up to 50% efficiency. Other remarkable features in the scattering induced by counter-rotating terms are a blueshift of the reflection resonance and a Fano resonance due to long-lived excited states

Introduction.- As light-matter interaction controls an immense variety of physical processes, its modification usually leads to new phenomena. One strategy to increase this interaction is to confine the electromagnetic field in waveguides and make it interact with few level systems. It is possible nowadays to reach in this way the situation where the coherent light-matter coupling predominates over decoherence processes (the so-called strong-coupling regime), and to generate, manipulate and storage a single (or a few) photon. The ability of performing tasks with just one photon has already been demonstrated[1, 2], opening the path for proposals such as optical transistors[3–5], one-photon lasers[6], qubitmediated entanglement[7] or efficient photo-detectors[8].

All these results have been analyzed within the rotating-wave-approximation (RWA) for the photondipole interaction[9]. The RWA only considers the processes where light and matter exchange excitations, which is valid when the couplings are much smaller than the typical photon and qubit energies. For sufficiently strong couplings processes involving spontaneous creation and annihilation of pairs of excitations are relevant and the RWA picture breaks down[10]. This regime of ultrastrong coupling, opens the door to new physics[11, 12], which is within reach for many different experimental implementations[13].

From the theoretical viewpoint, within the RWA the scattering of multiphoton wavepackets by qubits is a complex problem[14–19], but the one-photon scattering is trivial. Beyond the RWA computing the scattering of even one flying photon is difficult as subspaces with different photon numbers mix in the dynamics. This converts the problem into a many-body one for which only partial solutions exist for models that consider linear (unbounded) dispersion relations and, typically, either in the perturbative regime $(g/\omega < 0.2)$ or in the localization phase, $(g/\omega > 1)$

In this letter we analyze the scattering by one flying waveguide photon by one qubit for an ample range of photon-qubit interactions that comprise the strongand ultra- strong coupling regimes, and taking into account effect of non-linearity in the photon dispersion relation. For that, we use the framework of Matrix Product States[20–22] to compute the many-body dynamics. For sufficiently small couplings, we recover the RWA results where the qubit acts as a perfect mirror in resonance. However, for stronger couplings, a richer phenomenology is found: renormalization of the resonant frequency, appearance of an asymmetric Fano resonance and existence of inelastic Raman processes.

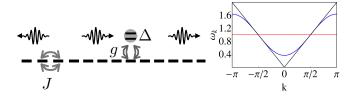


FIG. 1. Left: Schematics for the considered system. Right: Dispersion relation of the free photon band considered in this problem. The discontinuous line represents a linear dispersion with the same velocity at the qubit frequency $\Delta = 1$

Model and methods.- The photonic medium is represented as a chain of L discrete bosonic sites (which can be considered either as bona-fide coupled cavities or as a discretization of a continuous waveguide) coupled to a qubit living at site $j_0 = 0$ (see Fig. 1). The Hamiltonian of the combined system is ($\hbar = 1$):

$$H = \sum_{j} (a_j^{\dagger} a_j + J(a_{j+1}^{\dagger} a_j + \text{H.c.})) + \Delta \sigma^+ \sigma^- + g \sigma_x X_{j_0} \quad (1)$$

where the first two terms represent the photons in the waveguide, the third one describe the qubit and the fourth term is the interaction between a dipole transition and the local electric field (characterized by a strength g). In Eq. (1), a_j^{\dagger} and a_j create and annihilate, respectively, a photon at position j, $X_{j_0} \equiv a_{j_0}^{\dagger} + a_{j_0}$ and σ_x and σ^{\pm} are Pauli and ladder matrices acting onto

CSIC-Universidad de Zaragoza, E-50012 Zaragoza, Spain

the qubit, which has an excitation energy Δ . The freephoton dispersion relation depends on both the on-site photon energy (which is taken as the frequency unit) and the hopping parameter $J: \omega_k = 1 + 2J\cos(k)$. Throughout the paper we take $J = -1/\pi$ and $\Delta = 1$, so that the qubit resonance sits where the photon band is linear. Importantly, the finite bandwidth of the dispersion relation implies the existence of bound states localized in the vicinity of the qubit[23]. As shown below, these states are essential in some scattering properties, so continuum models with unbounded photon dispersion relations may present different physics. Notice though that realistic waveguides always have at least low-frequency cutoffs.

The interaction Hamiltonian can be expressed as the sum of "rotating wave" and "counter-rotating" contributions, $H_{int}^{RW} = g \left(\sigma^+ a_{j_0} + \sigma^- a_{j_0}^{\dagger}\right)$ and $H_{int}^{CR} = g \left(\sigma^+ a_{j_0}^{\dagger} + \sigma^- a_{j_0}\right)$, respectively. For $g \ll \Delta$, H_{int}^{CR} can be safely neglected, which greatly simplifies the calculations as H_{int}^{RW} conserves the total number of excitations, N_{exc} . For large enough couplings (as a rule of thumb when $g \geq 0.1\Delta$) H_{int}^{CR} cannot be neglected and subspaces with different number of excitations are visited during the dynamics. Nevertheless, the full Hamiltonian still has parity $\Pi = (-1)^{N_{exc}}$ as a conserved quantity.

As mentioned, the presence of counter-rotating terms converts the scattering of even a single photon into a many-body problem. Hence a brute-force computation of the time evolution is prohibitive, even for small Our calculations use the representachain lengths. tion of Matrix Product States (MPS) to describe the wavefunction[24, 25]. Whenever a many-body state is slightly entangled, as typically occurs for 1D systems in the low energy sector [26], MPS is optimal. The complexity is not exponential anymore, as it happens for a random state, but it is polynomial with the size of the system. This allows the study of the low energy physics by means of classical computation. Further details on both the method and the tests performed can be found in the Supplementary Material.

The simulation of the scattering process follows the following steps: (i) computation of the the ground state (GS), (ii) generation of the input state comprising the GS plus one incoming photon (iii) time evolution of the wave function and (iv) analysis of the final wave function.

Ground and excited states.- We compute the GS by imaginary time evolution of a seed state. Within the RWA the GS is the vacuum (0 photons and 0 qubit excitations). However, when counter-rotating terms are relevant, the GS is a non-trivial "dressed qubit", with a photon cloud bound to the two-level system. Excited bound states can also be computed by the same method, by proper orthogonalization with lower lying states. Figure 2 shows the energy of the ground state and the first bound excited states, as a function of g. Their spatial profile of number of photons in the cloud is rendered in the inset to Fig. 2.

For small g, i.e., within the RWA, the index n in E_n labels the number of excitations in the state (with

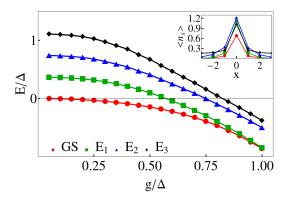


FIG. 2. Energies of bound states. Dependence with coupling g of ground state and bound excited state energies. GS and E_2 have even parity, while E_1 and E_3 have odd parity. The inset shows the spacial profile of the number of excitations in each bound state, for g = 0.8.

 $GS \equiv E_0$). The single-photon bound state E_1 , already predicted in RWA models[23], does not play a role in the scattering process, as it lies outside the one-photon band. On the contrary, the E_3 energy lies inside that band, with which it hybridizes. Thus, strictly speaking, E_3 is a leaky bound mode. This complicates the computation of E_3 using MPS; Fig. 2 shows its estimated energy, obtained via numerical diagonalization of (1) for a lattice with L = 7 sites.

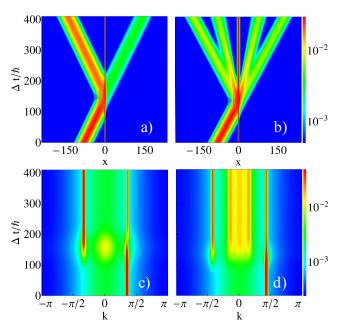


FIG. 3. **Time evolution.** Evolution of $\langle n_x \rangle$ (upper panels) and $\langle n_k \rangle$ (lower panels) for $\omega_{in} = 0.70$ (left panels) and $\omega_{in} = 0.85$ (right panels). In both cases, at t = 0 an initial wave packet is set centered at $x_0 = -80$ and the coupling is g = 0.7. For $\omega_{in} = 0.70$ the scattering is elastic, while for $\omega_{in} = 0.85$ there is an inelastic scattering channeling too.

Scattering simulation.- As input state we create on the

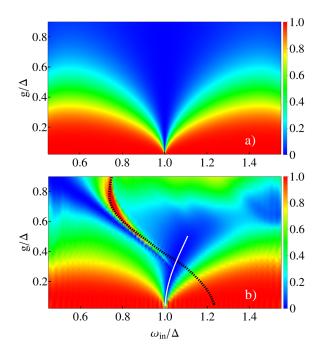


FIG. 4. Transmission as a function of both incident photon frequency ω_{in} and g. (a) Transmittance within the RWA (b) Elastic Transmittance in the full model. The black line marks the estimated frequency for the Fano resonance while the white line gives the estimated spectral position for the transmittance minimum (see text).

GS a one-photon Gaussian wavepacket, centered at x_0 with spacial width σ , moving towards the qubit with average momentum k_{in} (and corresponding frequency ω_{in}),

$$|\Psi(0)\rangle = a_{\phi}^{\dagger} |GS\rangle \equiv \sum_{x} \phi_{x} a_{x}^{\dagger} |GS\rangle , \qquad (2)$$

with $\phi_x \propto \exp[-(x-x_0)^2/2\sigma^2 + ik_{in}]$. The time evolution of this wave gives us $|\Psi(t)\rangle$.

Useful quantities to characterize the scattering are: the average local number of photons $\langle n_x(t) \rangle = \langle \Psi(t) | a_x^{\dagger} a_x | \Psi(t) \rangle$, its equivalent in Fourier space $\langle n_k(t) \rangle$ and the one photon dynamics over the GS $\phi_x(t) = \langle GS | a_x | \Psi(t) \rangle$. From the Fourier transform of the latter we can extract the transmission amplitude as $t_k = \phi_k(t_f)/\phi_k^{free}(t_f)$, where t_f is a time long enough so that the scattering process has concluded, and ϕ_k^{free} is the propagation when the dressed qubit and the incoming photon do not interact. These quantities suffice for analyzing scattering amplitudes as, in all considered cases, the computed amplitude for generation of more than one propagating photon is negligible.

Figure 3 shows both $\langle n_x(t) \rangle$ and $\langle n_k(t) \rangle$ for two representative cases, corresponding to different k_{in} , and g = 0.7. For this value of g, at which the RWA is not valid, the GS comprises a photon cloud around the qubit, as seen in both $\langle n_x(t=0) \rangle$ (at $x \approx 0$) and $\langle n_k(t=0) \rangle$ (which presents a finite value around k = 0). As time evolves, we observe the typical scattering evolution.

ter a time span of free propagation ($t \leq 100$), an interaction period starts where both reflected and transmitted photon beams develop. Finally, at larger times ($t \gtrsim 300$), the scattered photon propagates freely.

There are always reflected and transmitted *elastic* beams, which propagate at the same speed as the incident one. Remarkably, as shown in the Fig. 3(b,d), for some parameters there are also inelastic (Raman) processes where both reflected and transmitted wavepackets propagate with a different speed to the incident one (and thus a different frequency). Notice also that, in this case, after the scattering event the photon cloud around the qubit has changed, broadening in real space (thus narrowing momentum space).

Elastic scattering Figure 4 renders the transmission into the elastic channel, as a function of both ω_{in} and g. The top panel is obtained within the RWA, while the lower panel is computed using the full Hamiltonian.

For sufficiently small $g~(g \lesssim 0.3)$, the elastic transmission spectra is, both within the RWA and for the full model, characterized by a deep transmission minimum, with a spectral width that increases with q. The main difference is that, while within the RWA the minimum always occurs at $\omega_{min} = \Delta$, in the full model the transmission minimum blueshifts with g. This shift is reminiscent of the frequency renormalization in the spinboson model[27, 28], which is a continuum model without band edges. However, the renormalization group flow predicts a redshift of the effective frequency of the qubit. Here, the waveguide presents a natural cutoff at high- ω , which prevents a direct application of the renormalization group. Nevertheless, in this intermediate regime the counter-rotating terms can be taken into account perturbatively (see Supplementary Material), leading to an analytical condition for the spectral position of the transmission minimum, which is rendered in 4b (white line).

For larger q, (q > 0.3), an asymmetric Fano-like resonance develops in the the elastic transmission spectra. This feature combines a deep minimum and a strong transmission maximum, with a line width that increases monotonically with q. Fano resonances are the hallmark of long-lived states entering the scattering dynamics. In this case, its origin can be traced back to the leaky bound state E_3 , as shown by the agreement between the frequency at which the resonance occurs and the computed energy difference $E_3 - E_{GS}$ (black line in figure 2). As commented, within the RWA the state E_3 contains three excitations and therefore it is not accessible to the propagation of a single photon. Counter-rotating terms mix the one and three excitation sectors, opening the way to the appearance of this novel long-lived transmission resonance.

Notice that for $g \gtrsim 0.7$ a new regime seems to appear where the transmission is largely enhanced for a wide frequency range. This is reminiscent of the decoupling between light and matter predicted when $g \gtrsim 1$ in cavity-QED[29]. However, the terms responsible for that decoupling, which involve only photon operators at the

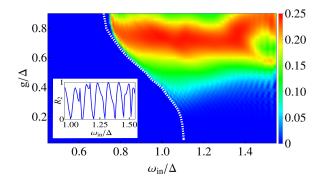


FIG. 5. Inelastic transmittance. Transmittance in the full model in the inelastic channel as a function of both incident photon frequency ω_{in} and g. The white line is estimated boundary for the region where the photon frequency conversion occurs. The inset presents, for g = 0.8, the inelastic reflection spectra when the waveguide is terminated at position $\Delta x = 20$, showing that 100% efficient Raman process is possible using one incoming photon.

qubit position, are not present in our calculation, as they are expected to play a role only for larger g's that those considered here. The analysis of the transmission spectra at such high g values, in the so-called "deep ultra-strong regime", is an interesting problem that is, however, beyond the aim of this work.

Inelastic scattering: Raman within just one photon.-Figure 5 renders the transmitted flux at frequencies different to the incoming one, as a function of ω_{in} . The Fourier analysis reveals that the frequency of the output flying photon is linked to ω_{in} through

$$E_{GS} + \omega_{in} = E_2 + \omega_{\text{out}} \tag{3}$$

Therefore, this inelastic process corresponds to a Raman scattering[9, 30] that leaves the dressed qubit in an excited bound state that, if counter-rotating terms were not present, would fully reside in the sector $N_{ext} = 2$. Within the RWA this sector is not accessible for one photon propagating in the GS, so this Raman process is genuine non-RWA physics.

As the output flying photon must belong to the onephoton band, the minimum frequency at which the Raman process may occur is $\min[\omega_{Raman}] = E_2 - E_{GS} + 1-2|J|$. The dependence with g of this quantity is represented in figure 5 (white line), clearly marking the boundary for existence the inelastic transmission.

The computed inelastic transmittance never exceeds 0.25. This turns out to be a fundamental upper bound: the maximization of the current in the inelastic channel, P_{ine} , subject to the conditions of current conservation $(1 - |r|^2 - |t|^2 = P_{ine})$, and continuity of the photonic wave function (1 + r = t), readily gives max $[P_{ine}] = 0.5$. As a point-like qubit cannot differentiate between left and right, P_{ine} is divided equally in both directions. This argument is analogous to that leading to the maximum possible absorption by point-like scatterers.[8] Full absorption can be achieved in that case if a mirror is placed in

the waveguide (the so called "one-port coherent perfect absorption" [31]). Exploiting this analogy, we have considered the case where the waveguide is terminated at the transmission side of the qubit. In this case, "one-port coherent perfect Raman scattering", implying both photon frequency conversion and excitation of the dressed qubit, is possible with unit probability *at the one-photon level*, as shown in the inset of Fig. 5.

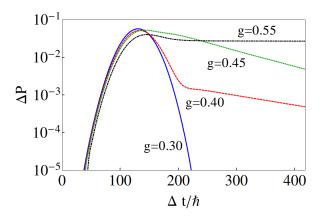


FIG. 6. Qubit dynamics. Time evolution for the population of the qubit excited state, with respect to that in the ground state, for $\omega_{in} = 0.90$ and several values of the photon-qubit coupling g. The wave packet width is $\sigma = 20$, for which $\delta \omega_{in}/4J \simeq 0.04 \ll 1$. While for g = 0.30 (solid) the time dynamics corresponds to a fast decay back to the GS, multi-relaxation long-lived process occur for g = 0.40 (dashed) and 0.45 (dotted). At g = 0.55 (dashed-dotted) Raman scattering is energetically possible and the qubit ends up in an excited stationary state.

It is interesting to analyze whether this Raman process may occur in other systems. It is possible to show that it cannot occur if the qubit is substituted by a bosonic cavity or resonator, even if the coupling contains counterrotating terms (See Supplementary Material). This negative result can be traced back to the linearity of the Heisenberg equations for the bosonic creation operators. Therefore the system analyzed in this paper represents the minimal setup for observing inelastic scattering with a single photon.

Time evolution of qubit population.- The excitation of dressed-qubit bound states have a strong impact on the dynamics of the qubit excited state population P. Figure 6 shows, for several values of the coupling g, the time evolution of $\Delta P = P - P_{GS}$ (where P_{GS} is evaluated on the GS) for an incoming one-photon wave packet with a representative $\omega_{in} = 0.9$. For g < 0.3, the qubit dynamics is governed by the excitation by the passing wave packet and the fast de-excitation of the qubit. For 0.3 < g < 0.55, ΔP shows a slow decay characterized by multi-exponential relaxations, associated to the resonant excitation of both E_3 and E_2 (which is a virtual process in this range). For higher g, the Raman excitation becomes a real process and ΔP is finite at long times.

Conclusions.- The scattering of a flying photon im-

pinging into a two-level system placed in a waveguide has been studied for a large range of coupling strengths, including regimes were the rotating-wave approximation is no longer valid. For that, we have adapted the technique of Matrix Product States to scattering problems. Our results predict a rich phenomenology for the transmission spectra. At sufficiently small photon-qubit couplings the transmission spectra is dominated by a deep minimum, as found within the RWA. But when the coupling is strong enough, we predict new rich phenomenology for the transmission spectra: a blueshift in the transmission minima, appearance of a long-lived Fano resonance and highly efficient inelastic processes. All these phenomena are due to the existence of bound multiphoton modes which are accessible when the full Hamiltonian is considered. The explored parameter range is accessible to current experimental state of the art, at least using superconducting technology for both qubits and waveguides, thus opening the possibility to access non-perturbative quantum optics with single or few flying photons.

Acknowledgements.- We acknowledge support by the Spanish Ministerio de Economia y Competitividad within projects MAT2011-28581-C02, FIS2012-33022 and No. FIS2011-25167, the Gobierno de Aragon (FENOL group) and the European project PROMISCE.

Appendix A: Matrix Product States

As we indicated in the letter, we solve the problem by using the MPS technique. Let us justify why we can do it.

Unlike in [28], our bandwidth-limited photonic medium can be treated in the RWA and its ground state is the vacuum both in frequency and position space. Moreover, even if we go beyond RWA in the qubitresonator coupling $(g/\Delta \gtrsim 0.1)$, it is true that the ground state is not the vacuum anymore, as we show in the paper, but it will follow the area law [26], so it will be slightly entangled. As we are studying the dynamics of a photon flying over the ground state, the state will have a small amount of entanglement.

The important consequence of the previous discussion is that we may use the variational ansatz of Matrix Product States [24, 25] to describe the discrete wavefunction, since it is valid for 1D systems when the entanglement is small enough. This ansatz has the form

$$|\psi\rangle = \sum_{s_i \in \{1, d_i\}} \operatorname{tr}\left[\prod A_i^{s_i}\right] |s_1, s_2, \dots, s_L\rangle.$$
(A1)

It is constructed from L sets of complex matrices $A_i^{s_i} \in M[\mathbb{C}^D]$, where each set is labeled by the quantum state s_i of the corresponding site. The local Hilbert space dimention d_i is infinity, since we are dealing with bosonic sites. However, during the dynamics, processes that create multiple photons are still highly off-resonance. Then, we can truncate the bosonic space and consider states with 0 to n_{max} photons per cavity. So, the composite Hilbert space is $\mathcal{H} = \bigotimes_i \mathbb{C}^{d_i}$, where the dimension is $d_i = n_{max} + 1$ for the empty resonators and $d_{i_0} = 2(n_{max} + 1)$ for the cavity with the qubit. We thus expect the composite wavefunction of the photon-qubit system to consist of a superposition with a small number of photons

The total number of variational parameters $(L - 1)D^2(n_{max} + 1) + 2D^2(n_{max} + 1)$ depends on the size of the matrices, D. The key point is that, for describing a general state, D increases exponentially with L, whereas its dependence is polynomial if the entanglement is small enough, in such a way that the number of parameters increases polynomially with L for this class of states.

Our work with MPS relies on four different algorithms. The most basic one is to create trivial, product states of known shape, such as a vacuum state with a deexcited qubit $|\psi\rangle = |\downarrow\rangle |vac\rangle$. These states can be reproduced using matrices of bond dimension D = 1, so each matrix is just a coefficient $A_i^{s_i} = \delta_{s_i 1}$. The second algorithm is to compute expectation values from MPS. This amounts to a contraction of tensors that can be performed efficiently [24], and allows us to compute single-site operators $\langle a_i^{\dagger} a_i \rangle$, $\langle \sigma_z \rangle$, or correlators, $\langle a_i^{\dagger} a_j \rangle$. The third operation that we need to perform is to apply operators on to the state, $O |\psi\rangle$, such as introducing or removing excitations $a_{i}^{\dagger} |\psi\rangle$. We do this in an efficient fashion by interpreting the operator O as a Matrix Product Operator (MPO) [32]. A MPO is a matrix product representation of an operator:

$$O = \sum_{s_i, s_i' \in \{1, d_i\}} \operatorname{tr} \left[\prod B_i^{s_i, s_i'} \right] |s_1, s_2, \dots, s_L\rangle \langle s_1', s_2', \dots, s_L' |$$
(A2)

So, now we have L sets of complex matrices $B_i^{s_i,s_i'} \in M[\mathbb{C}^{D_O}]$, where each set is labeled by two indices s_i, s_i' of the corresponding site.

We just need to apply sums of one-body operators

$$O = a_{\phi}^{\dagger} = \sum_{n} \phi_n a_n^{\dagger}. \tag{A3}$$

In such a case, an efficient representation of the MPO is obtained with $D_O = 2$

$$B_{i}^{s_{i},s_{i}'} = \begin{pmatrix} \delta_{s_{i},s_{i}'} & 0\\ \phi_{i}(a_{i}^{\dagger})_{s_{i},s_{i}'} & \delta_{s_{i},s_{i}'} \end{pmatrix} \qquad i = 2,3,\dots,L-1,$$
(A4)

whereas $B_1^{s_1,s_1'} = (\phi_1(a_1^{\dagger})_{s_1,s_1'}, \delta_{s_1,s_1'})$ and $B_L^{s_L,s_L'} = (\delta_{s_L,s_L'}, \phi_L(a_L^{\dagger})_{s_L,s_L'})^T$, with $(a_i^{\dagger})_{s_i,s_i'} =: \langle s_i | a_i^{\dagger} | s_i' \rangle$. Finally, with this tool in our box, we can also approx-

Finally, with this tool in our box, we can also approximate time evolution, repeatedly contracting the state with an MPO approximation of the unitary operator $\exp(-iH\Delta t)$ for short times, and truncating it to an ansatz with a fixed *D*. Since our problem does not contain long-range interactions and since the state is well approximated by MPS, it is sufficient to rely on a thirdorder Suzuki-Trotter formula [33]. In the same way as we can consider time evolution, we can take imaginary time to obtain the ground state and excited states, that is solving the equation $i\frac{d}{dt}P|\psi\rangle = PHP|\psi\rangle$ for finite timesteps, while constantly renormalizing the state. Here, Pis either the identity (for the ground state) or a projector that either selects a well defined quantum number (parity II) or projects out already computed states. In either case, provided a suitable initial state, the algorithm converges to the lowest-energy state of PHP in the subspace selected by P. Note that, while the excited states are useful in order to interpret the results, the ground state is totally necessary to study the dynamics, since our initial state is just a photon flying over the ground state.

Appendix B: Checking convergence of the algorithm

In this section, we check that our results converge in the variational parameters: the bond dimension D and the cutoff in the number of excitations per site n_{max} .

In the figure 7 we show the transmission factor vs the incident energy for $n_{max} = 4$, for several values of the bond dimension D = 6, 10, 14, for g = 0.70 (left pannel) and g = 1.00 (right pannel), which is even beyond the aim of this work. As we see, the curves are pretty similar for all D in all the frequency range, except around the Fano-like resonance in the left pannel, where we obtain unphysical results for D = 6, since T is larger than 1 for those values of ω_{in} .

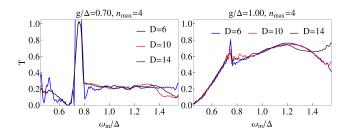


FIG. 7. Convergence in D. We check that our results converge in the bond dimension for D = 6 (blue, solid), D = 10 (red, dashed) and D = 14 (black, dotted). For instance, we see that the Fano-like resonance is not described properly if D is not big enough, as we see for D = 6 in the left pannel. However, for D = 10 and D = 14 both results are almost identical.

In the figure 8 we fix D = 10 and take $n_{max} = 4, 5, 6, 7$, for the same values of the coupling constant g. As it is seen, there are not qualitative changes. In the left pannel, for g = 0.70, we see just a shift in the peak position of the Fano resonance. It is clear the the curve converges for $n_{max} = 6$. On the other hand, for g = 1.00, the only difference is that, as n_{max} increases, the qubit and the electromagnetic field decouple since T goes to 1 in a really broad region in ω_{in} .

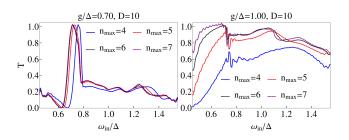


FIG. 8. Convergence in n_{max} . Here we do the same as in Fig. 7 with n_{max} ; $n_{max} = 4$ (blue, solid), $n_{max} = 5$ (red, dashed), $n_{max} = 6$ (black, dotted) and $n_{max} = 7$ (purple, dotted-dashed). We find just quantitative differences. For $n_{max} = 6, 7$, we conclude that the results are highly converged, but the simulations for $n_{max} = 4$ capture the phenomenology.

Appendix C: Details of the simulations

We took chains of L = 480 cavities, with the qubit interacting with the cavity placed at j = 240 and the incident wave packet centered at j = 160, except for the inset of the figure 5, where we placed the qubit interacting with the cavity at j = 460 and the incident wave packet centered at 380. The results of the figures 3 and 6 were done with $n_{max} = 4$ and D = 10. The width of the incident wave packet of the figures 4 and 5 is $\sigma = 2$ (narrow in positions, broad in momenta, to compute the transmission factor for a large range of energies), whereas for the figures 3 and 6 we took $\sigma = 20$, to see the dynamics of photons with well defined momentum. We took a total time t = 420 in all the simulations, but in the inset of the figure 5, where we took t = 800, since that wavepacket between the qubit and the wall goes back and forth again and again.

Appendix D: Frequency shift

In this section we show that it is possible to describe properly the frequency shift with an approximate calculation. First of all, we consider that the scatterer is the cavity-qubit system and we truncate its Hilbert space just to the ground state and the couple of states which have just one particle in the low coupling regime, that is, the polariton states, which in RWA are

$$|e_{\pm}\rangle = (a_0^{\dagger}|0\rangle \pm \sigma^{+}|0\rangle)/\sqrt{2}.$$
 (D1)

Then, a general state in this subspace is

$$|\Psi\rangle = \sum_{n\neq 0} c_n a_n^{\dagger} |GS\rangle + f_+ |\tilde{e}_+\rangle + f_- |\tilde{e}_-\rangle, \qquad (D2)$$

where $\{|\tilde{e}_i\rangle\}$ are the polariton states calculated beyond the RWA for a system comprising just one cavity plus

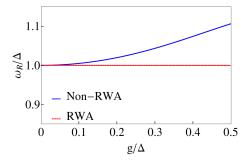


FIG. 9. Resonant energy for perfect reflection. ω_R shifts to larger values as g increases when computed beyond the RWA (blue, solid line), whereas it remains constant within the RWA (red, dashed line).

one qubit. Taking the following ansatz we can find the scattering eigenstates

$$c_n = \begin{cases} e^{ikn} + r_k e^{-ikn} & n < 0\\ t_k e^{ikn} & n > 0 \end{cases}$$
(D3)

Solving the eigenvalue equation $H |\Psi\rangle = E |\Psi\rangle$, we show that the transmission amplitude is

$$t_k = \frac{2iG\sin k}{2e^{ik}G - 1}, \qquad G := J\sum_{i=\pm} \frac{|\alpha_{i0}|^2}{\Delta_i - \omega_k}.$$
 (D4)

Here, Δ_i is the gap between $|\tilde{e}_i\rangle$ and $|GS\rangle$ and $\alpha_{i0} = \langle \tilde{e}_i | a^{\dagger} | GS \rangle$. By imposing $t_k = 0$, we find that the resonant energy for perfect reflection is

$$\omega_R = \frac{|\alpha_{+0}|^2 \Delta_- + |\alpha_{-0}|^2 \Delta_+}{|\alpha_{+0}|^2 + |\alpha_{-0}|^2}.$$
 (D5)

In the RWA, $\alpha_{\pm 0} = 1/\sqrt{2}$, and $\Delta_{\pm} = \Delta \pm g$, so $\omega_R = \Delta$. However, counter rotating terms modify both the gaps and the matrix elements, so the resonant frequency shifts, as we plot in the figure 9. In the manuscript, the same curve is plotted over the figure 4.b, and it fits really well with the numerical result obtained with MPS. A deeper study of this method will be shown elsewhere.

Appendix E: No Raman scattering with linear systems

1. Linear models: Definition and first properties

Let us begin by defining a linear system.

Definition 1. A linear model [34] consists of a quadratic Hamiltonian of creation and annihilation bosonic operators $([a_i, a_j^{\dagger}] = \delta_{ij}, [a_i, a_j] = 0)$:

$$H = \sum_{i,j}^{N+s} (\gamma_{i,j} a_i^{\dagger} a_j + (\beta_{i,j} a_i a_j + \operatorname{hc})).$$
(E1)

Here, the matrices $\hat{\gamma}$ and $\hat{\beta}$ define the Hamiltonian. Introducing the vectorial notation:

$$\mathbf{a} = \begin{pmatrix} a_{1} \\ \vdots \\ a_{N} \\ a_{N+1} \\ \vdots \\ a_{N+S} \\ a_{1}^{\dagger} \\ \vdots \\ a_{N}^{\dagger} \\ a_{N+1}^{\dagger} \\ \vdots \\ a_{N+S}^{\dagger} \end{pmatrix}.$$
 (E2)

the Hamiltonian (E1) can be rewritten as

$$H = \mathbf{a}^{\dagger} \hat{h} \mathbf{a}, \qquad h = \begin{pmatrix} \hat{\gamma} & \hat{\beta} \\ \hat{\beta}^{\dagger} & \hat{\gamma}^{t} \end{pmatrix}, \qquad (E3)$$

up to an additive constant. Notice that imposing (E1) and its equivalent (E3) to be Hermitian, we need to fulfill: $\gamma = \gamma^{\dagger}$. On the other hand, we can take β symmetric without loss of generality.

a. Normal modes

Diagonalized within Bogolioubov-Valatin transformation [35], the Hamiltonian can be written (up to an irrelevant constant) as:

$$H = \sum \epsilon_l \alpha_l^{\dagger} \alpha_l, \qquad (E4)$$

with $[\alpha_l, \alpha_m^{\dagger}] = 1$ and $\epsilon_l > 0 \quad \forall l$ if the modell is well behaved.

The operators α_l^{\dagger} , which can be understood as generators of generalized normal modes, provide a simple representation of the ground state:

$$\alpha_l |GS\rangle = 0. \tag{E5}$$

It is important to notice that the α 's and the a's, are linearly related:

$$\alpha_l := \sum_j (\chi_{lj} a_j + \eta_{lj} a_j^{\dagger}).$$
 (E6)

This normal mode representation provides a natural and convenient way of labeling the states \dot{a} la Fock. The eigenstates of H can be written as:

$$|n_1, ..., n_L\rangle \sim (\alpha_1^{\dagger})^{n_1} \dots (\alpha_1^{\dagger})^{n_L} |0, \dots, 0\rangle$$
 (E7)

where

$$|GS\rangle = |0, \dots, 0\rangle \tag{E8}$$

These states are mutually orthogonal:

$$\langle n_1, ..., n_L | m_1, ..., m_L \rangle = \prod_i^L \delta_{n_i, m_i}.$$
 (E9)

Remark 1 Notice that Hamiltonian (E4) splits the Hilbert space in orthogonal sectors where the total

$$N_{\alpha} = \sum \alpha_l^{\dagger} \alpha_l \tag{E10}$$

is fixed. This is true despite the fact that the original Hamiltonian $(\hat{\beta} \neq 0)$ is not number conserving in the *a*'s: $[H, \sum_j a_j^{\dagger} a_j] \neq 0$. Then, the number of excitations N_{α} turns to be a good quantum number. We will refer to it as α -particles or α -excitations.

Remark 2 A quadratic form in the bosonic fields, as (E3) conserves the parity: $P = e^{i\pi \sum a_j^{\dagger} a_j}$, [H, P] = 0. Trivially, the Hamiltonian also conserves the parity in the α 's.

2. Scattering input and time evolution

Let us consider a single-photon input state:

$$|\psi_{in}\rangle = \sum_{j} \phi_{j} a_{j}^{\dagger} |GS\rangle = \sum_{l} \tilde{\phi}_{l} \alpha_{l}^{\dagger} |0, \dots, 0\rangle.$$
 (E11)

The second equality holds since a_j^{\dagger} depends linearly on α_l and α_l^{\dagger} and α_l annihilates the ground state (E5). This is a key point: The initial state is a well defined single particle state (in α -particles).

Then, as the number of α -excitations is a conserved quantity, the time evolution is restricted to the one α -excitation or α -particle level:

$$N_{\alpha}|\psi_{in}\rangle = |\psi_{in}\rangle \Rightarrow N_{\alpha}e^{-iHt}|\psi_{in}\rangle = e^{-iHt}|\psi_{in}\rangle.$$
 (E12)

3. No Raman scattering. A theorem

Theorem 1. Given the single particle input state (E11) there is not Raman scattering in linear optics. In other words the output frequency equals the input one.

- O. Astafiev, A. M. Zagoskin, A. A. Abdumalikov, Y. A. Pashkin, T. Yamamoto, K. Inomata, Y. Nakamura, and J. S. Tsai, Science **327**, 840 (2010).
- [2] I. C. Hoi, C. M. Wilson, G. Johansson, T. Palomaki, B. Peropadre, and P. Delsing, Phys. Rev. Lett. 107, 073601 (2011).
- [3] M. F. Yanik, S. Fan, M. Soljačić, and J. D. Joannopoulos, Optics Letters 28, 2506 (2007).
- [4] D. E. Chang, A. S. Sørensen, E. A. Demler, and M. D. Lukin, Nature Physics 3, 807 (2007).

Proof. By *Reductio ad absurdum*:

Let us write the input state (E11) in momentum space:

$$|\psi_{in}\rangle = \sum_{k} \phi(k - k_0) a_k^{\dagger} |GS\rangle, \qquad (E13)$$

where $\phi(k-k_0)$ is a wave packet whose momentum is well defined around k_0 . The output state is a combination of transmitted and reflected states. If there is Raman scattering:

$$\begin{aligned} |\psi_{out}\rangle &= |\psi_{out}^t\rangle + |\psi_{out}^r\rangle, \\ |\psi_{out}^t\rangle &= \sum_k t_k \phi(k-k_0) a_k^{\dagger} |GS\rangle + \sum_k \phi'(k-k_1) a_k^{\dagger} |EXC\rangle, \end{aligned}$$
(E14)

$$|\psi_{out}^r\rangle = \sum_k r_k \phi(k+k_0) a_k^{\dagger} |GS\rangle + \sum_k \phi'(k+k_1) a_k^{\dagger} |EXC\rangle$$
(E15)

where $|EXC\rangle$ is an excited state and k_1 is the new momentum. Energy conservation forces that:

$$\omega_{k_0} + E_{GS} = \omega_{k_1} + E_{EXC}.\tag{E16}$$

The excited state $|EXC\rangle$ must have the same parity as $|GS\rangle$ (see **Remark 1**). In addition, it must be eigenstate of N_{α} . Then $N_{\alpha}|EXC\rangle = 2n|EXC\rangle$ $(n \ge 1)$. Rewriting the second term of (E14) (equivalently for (E15)) in terms of the α operators [36]:

$$\sum_{k} \phi'(k-k_1) \sum_{l} (\theta_{kl}\alpha_l + \mu_{kl}\alpha_l^{\dagger}) |EXC\rangle.$$
 (E17)

Trivially the second term in (E17) does not belong to the one α -excitation sector. Which is a contradiction, since (E4) does not couple different α -sectors. On the other hand, the first term in (E17) belongs to the one α -particle sector, so it can be written as a wave packet created over the ground state. Then, because of energy conservation (E16), that wave packet has momentum k_0 . This ends the proof.

- [5] L. Zhou, H. Dong, Y. xi Liu, C. P. Sun, and F. Nori, Physical Review A 78, 063827 (2008).
- [6] E. Rephaeli and S. Fan, Physical Review Letters 108, 143602 (2012).
- [7] D. Martín-Cano, A. González-Tudela, L. Martín-Moreno, F. J. García-Vidal, C. Tejedor, and E. Moreno, Physical Review B 84, 235306 (2011).
- [8] G. Romero, J. J. García-Ripoll, and E. Solano, Physical Review Letters 102, 173602 (2009).
- [9] C. Cohen-Tannoudji, J. Dupont-Roc, and G. Grynberg,

Atom-Photon Interactions: Basic Processes and Applications (Wiley-Interscience, 1992) p. 680.

- [10] S. De Liberato and C. Ciuti, Physical Review B 77, 155321 (2008).
- [11] K. Le Hur, Phys. Rev. B 85, 140506 (2012).
- [12] G. Romero, D. Ballester, Y. M. Wang, V. Scarani, and E. Solano, Phys. Rev. Lett. **108**, 120501 (2012).
- [13] T. Niemczyk, F. Deppe, H. Huebl, E. Menzel, F. Hocke, M. Schwarz, J. J. García-Ripoll, D. Zueco, T. Hümmer, E. Solano, A. Marx, and R. Gross, Nature Physics 6, 772 (2010).
- [14] J.-T. Chen and S. Fan, Physical Review A 76, 062709 (2007).
- [15] S. Fan, Şükrü Kocabaş, and J.-T. Chen, Physical Review A 82, 063821 (2010).
- [16] T. Shi, S. Fan, and C. P. Sun, Physical Review A 84, 063803 (2011).
- [17] H. Zheng and H. U. Baranger, Physical Review Letters 110, 113601 (2013).
- [18] P. Longo, P. Schmitteckert, and K. Busch, Journal of Optics A: Pure and Applied Optics 11, 114009 (2009).
- [19] P. Longo, P. Schmitteckert, and K. Busch, Physical Review Letters 104, 023602 (2010).
- [20] G. Vidal, Physical Review Letters **91**, 147902 (2003).
- [21] G. Vidal, Physical Review Letters **93**, 040502 (2004).
- [22] F. Verstraete, J. J. García-Ripoll, and J. I. Cirac, Physical Review Letters 93, 207204 (2004).
- [23] S. John and J. Wang, Phys. Rev. Lett. 64, 2418 (1990).

- [24] J. J. García-Ripoll, New Journal of Physics 8, 305 (2006).
- [25] F. Verstraete, V. Murg, and J. I. Cirac, Advances in Physics 57, 143 (2008).
- [26] J. Eisert, M. Cramer, and M. B. Plenio, Rev. Mod. Phys. 82, 277 (2010).
- [27] F. Guinea, E. Bascones, and M. J. Calderon, American Institute of Physics Conference Series 438, 1 (1998).
- [28] B. Peropadre, D. Zueco, D. Porras, and J. J. García-Ripoll, Physical Review Letters 111, 243602 (2013).
- [29] S. De Liberato, Phys. Rev. Lett. **112**, 016401 (2014).
- [30] R. W. Boyd, Nonlinear Optics, Second Edition, 2nd ed. (Academic Press, 2003).
- [31] Y. D. Chong, L. Ge, H. Cao, and A. D. Stone, Physical Review Letters **105**, 053901 (2010).
- [32] B. Pirvu, V. Murg, J. Cirac, and F. Verstraete, New Journal of Physics 12, 025012 (2010).
- [33] M. Suzuki, Journal of Mathematical Physics 32, 400 (1991).
- [34] We say that this is a linear model because the corresponding Heisenberg equations are linear.
- [35] We do not show that a BV transformation diagonalizes any general quadratic form. Indeed, we do not know. Typical hamiltonians: e.g. γ and β real do.
- [36] Since α_l and α_l^{\dagger} are linearly related to a_j and a_j^{\dagger} and the relation is invertible and, since a_j are linear in a_k , a_k and a_k^{\dagger} are linear in α_l and α_l^{\dagger} ; $\cdot \theta$ and μ are the matrices which relate a_k to α_l and α_l^{\dagger} .