The first results from the Herschel-HIFI mission $\stackrel{\Leftrightarrow}{\Rightarrow}$

Floris van der Tak^{1,*}

SRON Netherlands Institute for Space Research, Landleven 12, 9747 AD Groningen, The Netherlands

Abstract

This paper contains a summary of the results from the first years of observations with the HIFI instrument onboard ESA's Herschel space observatory. The paper starts with a summary of the goals and possibilities of far-infrared and submillimeter astronomy, the limitations of the Earth's atmosphere, and the scientific scope of the Herschel-HIFI mission. The presentation of science results from the mission follows the life cycle of gas in galaxies as grouped into five themes: Structure of the interstellar medium, First steps in interstellar chemistry, Formation of stars and planets, Solar system results and Evolved stellar envelopes. The HIFI observations paint a picture where the interstellar medium in galaxies has a mixed, rather than a layered structure; the same conclusion may hold for protoplanetary disks. In addition, the HIFI data show that exchange of matter between comets and asteroids with planets and moons plays a large role. The paper concludes with an outlook to future instrumentation in the far-infrared and submillimeter wavelength ranges.

Keywords: ISM: structure – astrochemistry – stars: formation – planets, satellites and comets – stars: AGB and post-AGB – submillimeter observations

 $^{^{\}Rightarrow}Herschel$ is an ESA space observatory with science instruments provided by Europeanled Principal Investigator consortia and with important participation from NASA

^{*}Corresponding author

Email address: vdtak@sron.nl (Floris van der Tak)

¹Also affiliated with Kapteyn Astronomical Institute, University of Groningen, The Netherlands

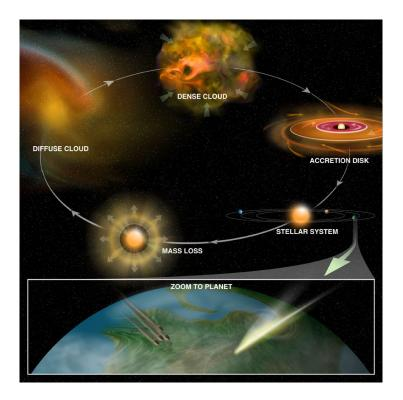


Figure 1: The cycle of gas and dust in galaxies: from interstellar clouds to stars and planets. Credit: Bill Saxton (NRAO/AUI/NSF).

1. Introduction

The Herschel space observatory is a facility to study celestial objects in far-infrared light, which is the third most common kind of radiation in the Universe². As measured by energy density, the most common type of radiation are photons from the Cosmic Microwave Background, which were emitted in the early Universe when protons and electrons first (re)combined to form hydrogen atoms; studying this type of light is studying our past. The second most common type of radiation ($\approx 6\%$ of the CMB intensity) is optical and near-infrared light, which is emitted by the current generation of stars; studying this light is studying our present. At $\approx 3\%$ of the CMB intensity, far-infrared light is about half as common as optical light, and at least as important: this light is emitted by cold clouds of gas and dust where

 $^{^2 \}mathrm{See} \ \mathtt{http://astro.ucla.edu/}{\sim}\mathtt{wright/CIBR/}$

new stars and planets are forming (Figure 1). Studying far-infrared light from the local Universe is therefore studying our future.

The far-infrared and submillimeter part of the spectrum is well suited to study the origin of galaxies, stars and planets, because gas and dust clouds with temperatures of 30–100 K emit the bulk of their radiation in this range. In particular, continuum observations readily probe the mass and the temperature of the clouds. Here, the advantage over mid-infrared or shorterwavelength observations is that the radiation is mostly optically thin, so that it traces the entire volume of the clouds rather than just their surfaces. Furthermore, the large number of atomic fine structure and molecular rotational transitions spanning a wide range of excitation energies (from ~ 1 to $\sim 1000 \,\mathrm{K}$) and radiative decay rates provides a powerful tool to measure the densities, temperatures and masses of interstellar clouds (Figure 2). In addition, observations at high spectral resolution enable to study the kinematics of clouds in detail, polarization measurements give information about magnetic fields, and the chemical composition of clouds contains signatures of otherwise hidden (energetic) radiation fields. The goal of far-infrared and submillimeter astronomy is therefore a basic understanding of the physics and chemistry of interstellar clouds, star-forming regions, protoplanetary disks, the envelopes of evolved stars, planetary atmospheres, active galactic nuclei, and starburst galaxies.

Ground-based telescopes can only partly reach the above goals, because the Earth's atmosphere is opaque for a large fraction of the submillimeter range and all of the far-infrared. Due to pressure broadening, absorption by atmospheric gases not only blocks our view of abundant atmospheric constituents such as H_2O and O_2 , but also of many other species and of entire frequency ranges, including the entire far-infrared at frequencies above ~1000 GHz, including the fine structure lines of C⁺ and O at 1901 and 4745 GHz which require airborne observatories such as SOFIA. Below ~1000 GHz, the transmission at some frequencies is so low that ground-based observations are limited to bright sources and small regions on the sky; an important example are the fine structure lines of C at 492 and 809 GHz, which can only under favourable conditions be observed from high-altitude observatories such as Mauna Kea (JCMT, CSO, SMA) and Chajnantor (APEX, ALMA).

Following successful missions such as ISO and KAO, the Heterodyne Instrument for the Far Infrared (HIFI) onboard ESA's Herschel space observatory has been designed to give astronomers near-complete coverage of the

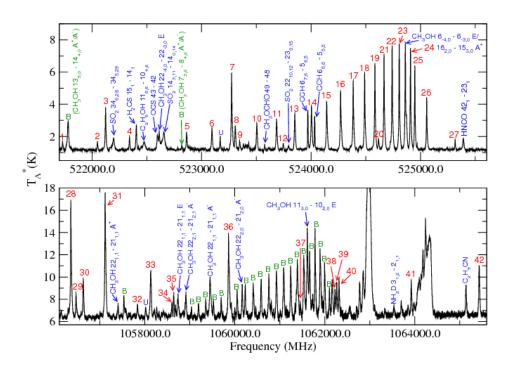


Figure 2: The HIFI spectrum of the Orion-KL region shows a multitude of lines from which many physical and chemical properties of the gas can be inferred. Red numbers denote isolated methanol transitions, blue text denotes transitions from other molecules and methanol transitions which are blended, green text and B denotes methanol lines which are blended with different parity states, and U denotes unidentified lines. The chemical compounds seen in this spectrum were known from ground-based observations, but these lines are seen with HIFI for the first time. From Wang et al (2011).

submillimeter waveband. The orbit of Herschel around the L2 point and the passively cooled mirror provide superior sensitivity and stability compared with ground-based observatories. The spectral coverage of HIFI ranges from 480 to 1250 GHz in five bands and from 1410 to 1910 GHz in two additional bands, or in other words from the fine structure lines of C to that of C⁺ with a gap around the p-H₂D⁺ ground state line. By mixing the sky signal with a locally generated frequency standard, HIFI achieves a spectral resolution of ≈ 0.1 MHz or a resolving power of $\sim 10^7$. The angular resolution is set by the diffraction limit of Herschel's 3.5-m mirror and ranges from 39" at the lowest to 13" at the highest frequencies. The instrument measures a single beam on the sky, but maps can be made by scanning the telescope and combining the data afterward. See Pilbratt et al. (2010) for a description of the Herschel

telescope, De Graauw et al. (2010) for a description of the HIFI instrument, and Roelfsema et al. (2012) for its in-orbit calibration and performance.

This paper reviews the results from the first half of the Herschel-HIFI mission, grouped into five themes: Structure of the interstellar medium (§ 2), First steps in interstellar chemistry (§ 3), Formation of stars and planets (§ 4), Solar system results (§ 5), and Evolved stellar envelopes (§ 6). Results from Herschel's other two instruments, PACS and SPIRE, will only be mentioned to provide context for HIFI results; space limitations prevent a more complete coverage of PACS and SPIRE results. Also, the science cases for each of the selected HIFI results will necessarily be brief. For a general introduction in the field of interstellar medium physics, see the book by Draine (2011). The formation of stars is discussed extensively in the book by Stahler & Palla (2005). An up-to-date comprehensive review of interstellar chemistry does not exist currently, but the proceedings of IAU Symposium 280 provide a good starting point. The envelopes of evolved stars are reviewed by Habing (1996), while the book by De Pater & Lissauer (2001) covers Solar system science.

2. Structure of the interstellar medium

The space between the stars is far from empty: about 10% of the baryonic mass in galaxies is contained in the interstellar medium (ISM). This medium consists of several phases: hot and warm ionized gas, warm and cold neutral gas, and molecular clouds, which are in approximate pressure equilibrium. While the warm diffuse ionized and atomic phases occupy most of the ISM volume, the cold dense molecular phase contain most of the mass. In this latter phase, pressure equilibrium breaks down and self-gravity becomes important, which leads to gravitational collapse and the formation of new generations of stars and planets. The cold dense ISM of galaxies is a key science area for Herschel, because many questions about its nature can only be addressed with far-infrared observations which are impossible from the ground. In particular, HIFI observations are instrumental to study the physical conditions, the geometrical structure, and the chemical composition of the ISM, as detailed in the following subsections.

2.1. A new population of interstellar clouds

A key objective of the HIFI mission are observations of the fine-structure line of C⁺ at $158 \,\mu\text{m}$, which is the primary coolant of diffuse interstellar

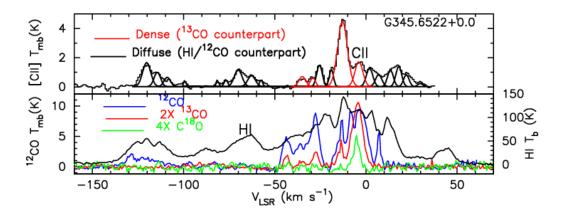


Figure 3: Top panel: Spectrum of the C⁺ fine structure line observed with HIFI toward a region near the Galactic Center, with a decomposition into Gaussian components. Bottom panel: Spectra of the CO J=1-0 and HI 21cm lines toward the same position, showing that some clouds are mainly atomic, others mainly molecular, and others of mixed nature. From Langer et al (2010).

gas clouds. Measurements with the COBE, BICE and KAO observatories have revealed the large-scale distribution of C^+ emission, but HIFI offers superior angular and spectral resolution which is necessary to disentangle close neighbours on the sky and along the line of sight.

Figure 3 shows the most surprising result of the C⁺ observations with HIFI: that significant C⁺ emission is observed from interstellar clouds where most hydrogen is in the form of H₂ but carbon is not locked up in CO. This regime of physical conditions ($T \approx 100$ K, $n_H \approx 300$ cm⁻³, $A_V = 0.1 -$ 1.3 mag) is referred to as "warm dark gas" (Langer et al., 2010). The amount of gas under these conditions is much larger than previously assumed from γ -ray data (e.g., Grenier et al. 2005): as much as $\approx 25\%$ of the total H₂ in these 'warm dark' clouds may be in H₂ layers which are not traced by CO (Velusamy et al., 2010). This fraction may be much higher in dwarf galaxies, where L[CII]/L(CO) ($\gtrsim 10^4$) is at least an order of magnitude greater than in the most metal-rich starburst galaxies (Madden et al., 2011).

The power of HIFI for understanding extragalactic C⁺ emission is nicely illustrated by Mookerjea et al. (2011), who present a study of the gas around the H⁺ region BCLMP 302 in the nearby spiral M33. The widths of the [CII] line profiles are found to be intermediate between those of the CO and HI 21cm lines, and the spatial correlation of C⁺ with both CO and H is found to be rather poor. The authors estimate that about $\approx 25\%$ of the C⁺ emission has an origin in ionized gas.

2.2. Thermal balance of dense interstellar clouds

The cooling of dense molecular clouds is a long-standing question of astrophysics. Models of pure gas-phase chemistry predict large abundances of O₂ and H₂O, which would make these molecules the major carriers of oxygen and major coolants of gas at densities $\gtrsim 10^4$ cm⁻³ (Goldsmith & Langer, 1978; Bergin et al., 1995). Thermal emission from these species can only be observed from space, and the first tests of those predictions were made by the SWAS and Odin missions around the year 2000. On the pc-sized scales of interstellar clouds, the measured H₂O abundance was found to be orders of magnitude below the gas-phase predictions, probably due to depletion of oxygen on grain surfaces (Melnick & Bergin, 2005). The O₂ molecule was only detected toward one position (Larsson et al., 2007); this result and upper limits toward many other sources also indicate a low abundance.

The HIFI instrument is much better suited to search for interstellar O_2 than SWAS and Odin for three reasons. Its lower system temperature implies a much better sensitivity, its larger frequency coverage enables observation of three transitions instead of just one, and its 3–10 times smaller beam size is better coupled to the expected sizes of the emitting regions. The result is the first clear detection of interstellar O_2 toward Orion (Goldsmith et al., 2011) and the confirmation of the Odin detection toward ρ Oph (Liseau et al., 2011). Upper limits have been obtained toward many other sources, which indicates that the formation of O_2 is very sensitive to local conditions. Clearly, the role of O_2 as oxygen carrier and gas coolant is very limited.

Like for O_2 , HIFI is well suited to characterize the distribution and excitation of interstellar H₂O, since many transitions (including the isotopologs H₂¹⁸O,H₂¹⁷O, and HDO) lie within its frequency range. Many Herschel programs include observations of H₂O, as a probe of physical conditions, kinematics, or chemistry. The basic result of these studies is that while H₂O may locally reach high abundances, particularly in shocks (§ 4.2), the bulk of interstellar gas contains very little H₂O. The typical abundance of H₂O in non-shocked gas is ~10⁻⁹, which is limited by freeze-out on grain surfaces in dense clouds, and by photodissociation at low densities (e.g., Van der Tak et al. 2010). This result implies that in the general interstellar medium, H₂O is not a major oxygen carrier, nor a major coolant, confirming earlier results from SWAS (Bergin et al., 2000).

2.3. The transition between diffuse and dense interstellar clouds

In cold dense interstellar gas clouds, the bulk of the hydrogen is in the form of H₂, which is basically unobservable at low temperatures. The common proxy for H₂ is the CO molecule, which is abundant and chemically stable, but which is prone to photodissociation at $N(H_2) \leq 1.5 \times 10^{21} \text{ cm}^{-2}$ (Visser et al., 2009). A good alternative for this regime is HF, which is also chemically very stable. The reaction of F with H₂ leading to HF is exothermic, so that HF is the main carrier of gas-phase fluorine, especially at low (column) densities.

Observations with ISO have confirmed these predictions, although they only probe excited states of HF (Neufeld et al., 1997). The HIFI instrument gives our first access to the rotational ground state of HF, and observations of widespread absorption in the J=1-0 line indicate an HF abundance of $(1-2)\times10^{-8}$ in diffuse clouds, close to the interstellar fluorine abundance (Sonnentrucker et al., 2010; Monje et al., 2011a). Towards dense clouds, the inferred abundance is ~100 times lower (Phillips et al., 2010), suggesting that depletion on grain surfaces or excitation effects play a role.

The large dipole moment of HF and the high frequency of its 1–0 line imply a rapid radiative decay rate, which explains why the line usually appears in absorption. Only in very dense environments such as the inner envelopes of late-type stars, the line appears in emisison (Agúndez et al., 2011). The only detection of HF emission from the Galactic interstellar medium so far is toward the Orion Bar (Van der Tak et al., 2012), which is a surprise because the H₂ density in this region is not high enough to excite the line. Instead, collisional excitation by electrons appears to dominate, whereas non-thermal excitation mechanisms such as infrared pumping or chemical pumping appear unlikely (Van der Tak, 2012). Emission lines of HF thus appear to trace regions with a high electron density, caused by strong ultraviolet irradiation of dense molecular gas.

The high electron density in the Orion Bar may also apply to the active nucleus Mrk 231 where the SPIRE spectrum shows HF emission (Van der Werf et al., 2010). Other active galactic nuclei such as the Cloverleaf quasar(Monje et al., 2011b) show HF in absorption, suggesting that these nuclei have low electron densities, while yet others such as Arp 220 (Rangwala et al., 2011) show P Cygni profiles, suggesting the presence of HF in a wind with a high electron density.

2.4. Mixing of atomic and molecular phases

Models of the structure of interstellar gas clouds predict that at low densities, hydrogen is primarily in atomic form, while at higher densities, the molecular form predominates. It is therefore common practice to divide such clouds in two classes: atomic clouds and molecular clouds (e.g., Snow & Mc-Call 2006). Observations of ionized water species with HIFI have however changed this picture.

The formation of H_2O in cold gas starts with O^+ , reacting with H_2 to first form OH^+ , then H_2O^+ , and then H_3O^+ , which recombines with an electron to form H_2O . These reactions have no barriers and proceed fast, so that no significant amounts of the intermediate products OH^+ and H_2O^+ are expected if all hydrogen is in the form of H_2 .

Observations with HIFI have revealed large column densities of both OH^+ and H_2O^+ , which is inconsistent with the above predictions (Ossenkopf et al., 2010; Gerin et al., 2010). Before the Herschel mission, H_2O^+ was only known in comets (Herzberg & Lew, 1974) and only a tentative detection of OH^+ with ISO was reported toward by González-Alfonso et al. (2008). The implication of widespread interstellar OH^+ and H_2O^+ is that 'mixed' clouds appear to be common, where hydrogen is partly H and partly H_2 (Neufeld et al., 2010). The ratio of H_2O^+ to H_2O is observed to vary, probably due to variations in the density of the clouds (Wyrowski et al., 2010).

HIFI has also observed ionized water in nearby starburst galaxies such as M82, NGC 253, and NGC 4945 (Figure 4). The observed column density of H_2O^+ in M82 is almost as high as that of H_2O (Weiß et al., 2010), probably because H_2O suffers from rapid photodissociation by ultraviolet radiation from the young stellar population, while H_2O^+ is much more robust against ultraviolet light. Even more extreme conditions occur in the active galactic nucleus of Mrk 231, where lines of OH^+ and H_2O^+ appear in emission (Van der Werf et al., 2010). This unusual phenomenon may be the result of rapid formation via X-rays or cosmic rays, along with strong excitation by electron collisions.

3. First steps in interstellar chemistry

The chemical composition of interstellar clouds and star-forming regions gives valuable clues to physical processes which are not directly visible. Spectral surveys at (sub)millimeter wavelengths from the ground have shown some of this potential but are limited to atmospheric windows. The HIFI

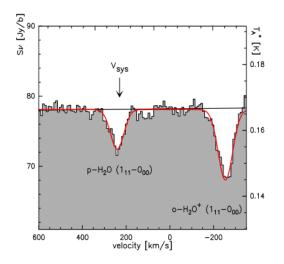


Figure 4: Spectrum of H_2O and H_2O^+ lines toward the active nucleus of M82. The high H_2O^+/H_2O ratio indicates fast photodissociation of H_2O by the strong UV radiation field from the starburst. From Weiß et al (2010).

instrument gives us the first full view of the molecular line spectra in the 500-2000 GHz range. Besides the major oxygen carriers H₂O and O₂ discussed above, the HIFI range includes several key species to improve our understanding of the physics of interstellar clouds. This section reviews the areas where HIFI has already contributed to this understanding.

3.1. Turbulent chemistry

The large abundance of interstellar CH⁺ has been a puzzle for decades since its discovery in 1941. Steady-state models where ultraviolet irradiation from stars drives the chemistry in the clouds do not nearly produce the observed CH⁺ abundances. The ingredients C⁺ and H₂ are readily available in diffuse clouds, but their direct reaction is highly endothermic so that at $T \sim 100$ K, the production of CH⁺ must proceed via a slow radiative association reaction. Non-thermal formation mechanisms have been proposed, using turbulence as an energy source to overcome the barrier of the reaction of C⁺ with H₂ (Godard et al., 2009). These models could only be tested indirectly so far because from the ground, only optical absorption lines can be observed at limited velocity resolution.

The rotational transitions of CH^+ are inaccessible from the ground, although the ¹³CH⁺ J=1–0 line has been detected from Mauna Kea (Falgarone et al., 2005). With HIFI, both the 1–0 and the 2–1 transitions of CH⁺ have been observed toward a number of sources (Falgarone et al., 2010b; Bruderer et al., 2010). The strong absorption lines of CH⁺ and ¹³CH⁺ confirm the earlier abundance estimates of CH⁺/H₂ = $\sim 3 \times 10^{-8}$ from the optical spectra. Models of so-called turbulent dissipation regions (TDRs) where the dissipation of turbulence through shocks acts as energy source, reproduce these abundances and also the observed CH⁺/HCO⁺ ratios toward interstellar clouds (Falgarone et al., 2010a).

In the case of high-mass protostellar envelopes, the lines of CH^+ appear in emission, which suggests a different formation mechanism. The models presented by Bruderer et al. (2010) explain the observed abundance and excitation of CH and CH⁺ toward the source AFGL 2591 with a scenario of irradiated outflow walls, where a cavity etched out by the outflow allows protostellar far-ultraviolet photons to irradiate and heat the envelope to large distances driving the chemical reactions that produce these molecules.

3.2. Chlorine chemistry

The dominant type of chemical reaction in the gas phase at low temperatures (≤ 100 K) are ion-molecule reactions, which usually have no activation barrier and proceed at the Langevin rate. The chemistry of interstellar chlorine is a good test case of this ion-molecule reaction scheme. The dominant form of chlorine in diffuse interstellar clouds is Cl⁺, which reacts exothermically with H₂. The product HCl⁺ reacts again with H₂, and the resulting H₂Cl⁺ produces HCl upon dissociative recombination with an electron. This scheme is similar to the chemistry of carbon, with the difference that all reactions are exothermic. However, of the chlorine hydrides, only HCl is observable from the ground (Blake et al., 1985; Peng et al., 2010). By giving access to HCl⁺ and H₂Cl⁺, HIFI provides the first test of the above reaction scheme.

Observations with HIFI have resulted in the interstellar detections of both HCl^+ (De Luca et al., 2011) and H_2Cl^+ (Lis et al., 2010). The abundance ratios of HCl, HCl^+ and H_2Cl^+ are in good agreement with expectations, but the absolute abundances are $\sim 10 \times$ higher than the models predict. The origin of this discrepancy is not understood; further observations may help to clarify the picture (Neufeld et al., 2012). The chlorine isotopic ratio ${}^{35}Cl/{}^{37}Cl$ of ≈ 2 measured toward the massive star-forming region W3 A is somewhat below the Solar value of ≈ 3 , but the difference is probably not significant (Cernicharo et al., 2010).

3.3. Hydrides as radiation diagnostics

One way for young stars to disperse their natal envelopes is by energetic radiation (ultraviolet and X-rays), but the efficiency of this process is not well known because the envelopes are opaque to such short-wavelength radiation. Chemical signatures may help to determine the amount and nature of hidden energetic radiation, and the abundances of certain hydride molecules appear to be particularly good diagnostics. The small reduced masses of such molecules imply high line frequencies, so that HIFI offers the first opportunity of their observation.

A number of hydride lines have been observed towards the high-mass protostars AFGL 2591 (Bruderer et al., 2010) and W3 IRS5 (Benz et al., 2010). Detected species are CH, CH^+ , OH^+ , H_2O^+ , H_3O^+ , NH and SH⁺, while upper limits were obtained for SH and NH⁺. The lines are narrow, which combined with the estimated abundances indicates an origin in the walls of outflow cavities which are being irradiated by protostellar far-ultraviolet radiation. The ground state lines of OH^+ and H_2O^+ show pure absorption profiles suggesting an origin in the outer envelopes of the young stars or in foreground clouds, depending on their velocity shift. Excited state lines of CH^+ , OH^+ and H_2O^+ show P Cygni profiles which indicate an origin in a wind, as also suggested by source-to-source variations in H_2O/H_2O^+ line ratios (Wyrowski et al., 2010). Some emission lines, in particular those of H_2O , OH and OH⁺, also exhibit a broad component ($\Delta V \approx 30 \,\mathrm{km \, s^{-1}}$) which likely originates in shocks (Wampfler et al., 2011). In conclusion, the hydride observations indicate that the interaction of young high-mass stars with their environment is dominated by far-UV radiation and shocks, whereas X-rays do not seem to play a role.

4. Formation of stars and planets

The stars that make up the bulk of the mass and the luminosity of galaxies have not always existed and will not remain forever. The formation of stars and planets is a central question of modern astrophysics, and a prerequisite to understand the evolution of galaxies. All three instruments onboard the Herschel telescope have star formation as a high scientific priority. The high spectral resolution of HIFI makes it especially suitable to disentangle the rich forest-like line spectra of star-forming regions and infer physical conditions from the myriad of molecular lines, for example through modeling of line ratios. In addition, only HIFI can spectrally resolve the line profiles so that gas motions can be studied in exquisite detail. Finally, the chemical composition of star-forming regions is a powerful tool to study physical processes which are not directly observable, such as ionization and dissociation by cosmic rays and energetic radiation fields. The next subsections give highlights of what HIFI has been able to achieve in these areas so far.

4.1. Structure of star-forming regions

Understanding the formation of stars requires accurate descriptions of the distribution of physical conditions in star-forming regions. Observations of molecular rotational emission lines are an excellent tool to constrain these conditions, as the emitted line spectrum is sensitive to basic parameters such as kinetic temperature and volume density. A good example is the CH_3OH molecule, which due to its asymmetric structure has many of its lines grouped together in bands. Such bands give access to a large range in energy levels within a narrow frequency range, thereby enabling accurate measurements of gas temperatures.

Many of these CH₃OH bands, in particular the so-called Q-branches (sets of lines with $\Delta J=0$) are unobservable from the ground, and HIFI is the first opportunity to use their diagnostic value. Examples are the studies of the OMC2-FIR4 core, which is found to be heated from the inside (Kama et al., 2010), and of the Compact Ridge in Orion, where external heating appears to dominate (Wang et al., 2011); see Figure 5.

The capability of HIFI to measure line spectra over a broad wavelength range is also useful to constrain physical conditions in star-forming regions. For example, Yıldız et al. (2010) use high-J lines of CO to measure the temperature profiles of low-mass star-forming cores, and Plume et al. (2012) use C¹⁸O lines from J=5-4 to 17–16 to measure the total column density of CO towards Orion-KL directly in all rotational states, independent of excitation. The populations of the energy levels of C¹⁸O are found to actually follow thermal distributions, at temperatures consistent with previous estimates for the various components of the Orion-KL region.

4.2. Shocks and hot cores

The H_2O molecule is a useful tracer of physical conditions in star-forming regions in several ways. Its line ratios can be used as tracers of the kinetic temperature and the volume density of the gas, and its line intensities are a measure of its abundance, which gives information about chemical formation and destruction processes. Towards low-mass star-forming regions, a

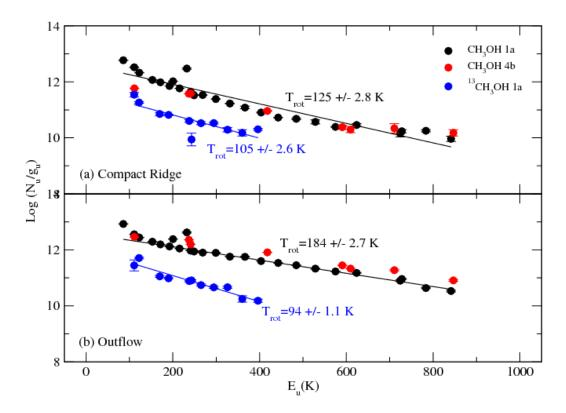


Figure 5: Rotation diagram analysis of CH_3OH lines toward the Orion-KL region, showing how gas temperatures may be inferred from HIFI multi-line spectra. From Wang et al (2011).

third method turns out to be particularly powerful: H₂O line profiles are found to be sensitive tracers of gas dynamics. Kristensen et al. (2011) has found 'bullets' in HIFI spectra of the outflow of the young protostar L1448 (Figure 6). These high-velocity features in the line profiles were known from ground-based CO observations, but they are much brighter in H₂O (Bjerkeli et al., 2011). Kristensen et al derive high temperatures (≈ 150 K) and densities ($\approx 10^5$ cm⁻³) for the outflow shocks where the bullet features are thought to arise. The H₂O and CO cooling appears to be similar in magnitude, and the high H₂O abundance indicates that the hydrogen in the shock is mostly in the form of H₂.

Observations of gas-phase molecules toward dense interstellar clouds indicate reduced abundances of all but the lightest species, presumably as a result of depletion onto dust grains. The bulk material of the grain surfaces

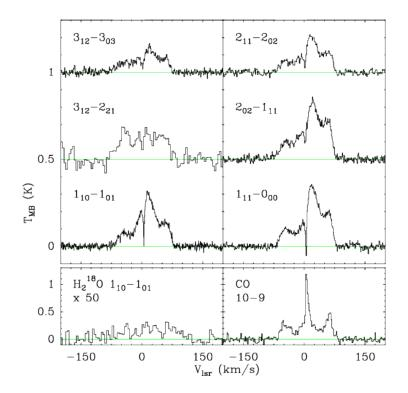


Figure 6: HIFI spectra of H₂O lines toward the low-mass protostar L1448 show high-velocity 'bullets' at $V_{\rm lsr} \approx -50$ and $+60 \,\rm km \, s^{-1}$, which demonstrate that H₂O is a good tracer of gas motions. From Kristensen et al (2011).

is H₂O ice, as shown by the strong and broad mid-infrared absorption features in the spectra of any cloud with $A_V > 3$ (Willner et al., 1982; Whittet, 2010). When newly formed stars heat up their surroundings, the ice mantles will evaporate and enrich the gas phase with molecules synthesized on the grain surfaces. Evidence that this process occurs are observations of complex organic molecules in the spectra of young stars which have heated up their surroundings, the so-called hot cores (Herbst & van Dishoeck, 2009). Contrary to expectation, however, Herschel-HIFI finds that the H₂O abundance in hot cores is $\sim 10^{-6}$ which is only $\sim 1\%$ of gas-phase oxygen and much less than the H₂O abundance in the ice mantles. The most accurate measurements are toward high-mass hot cores (Figure 7), which are bright enough to see excited state lines and rare isotopic lines of H₂O (Marseille et al., 2010; Chavarría et al., 2010; Emprechtinger et al., 2010) but the result holds for lower-mass objects as well (Van Dishoeck et al., 2011). In some cases, ob-

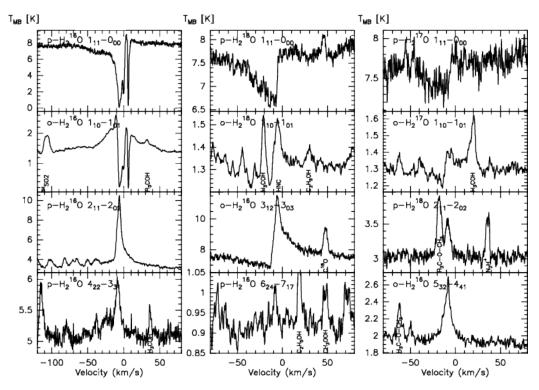


Figure 7: Observations with HIFI toward the high-mass protostar NGC 6334I show H_2O lines from several isotopes and from a wide range of energy levels. The line profiles show a mix of emission and absorption from the protostellar envelope, the outflow, and several foreground clouds. From Emprechtinger et al (2010).

servations of high-J lines of rare H₂O isotopologs reveal higher abundances (Melnick et al., 2010; Herpin et al., 2011), indicating that the low-J lines of H₂O itself are not sensitive to the evaporated grain mantle material, but how general this result is remains to be seen.

4.3. Protoplanetary disks

The star formation process leads to a disk of gas and dust which surrounds its parent star for ~ 10 Myr after its formation. The structure of such disks is of great interest since they are the likely birthplaces of exoplanets. The gross structure of protoplanetary disks is well known: the density is high in the midplane, where molecules freeze out onto dust grains, and low in the disk atmosphere, where stellar ultraviolet radiation first desorbs and then dissociates the molecules. The radial structure of the disk is usually described by decreasing (power-law) functions of temperature and density

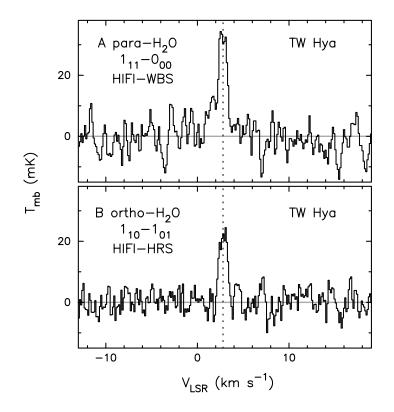


Figure 8: Detection of line emission from gas-phase H_2O in the TW Hya protoplanetary disk with HIFI, which show a low abundance and a low ortho/para ratio of H_2O in this forming planetary system. From Hogerheijde et al (2011).

with increasing radius. However, key parameters of the disks are not well understood, such as the amount of mixing between the various parts of the disk, and the amount of settling of dust grains as a function of time (Bergin et al., 2007).

Observations of H_2O lines with HIFI may improve our understanding of protoplanetary disks, but the expected signals are weak so that only few objects can be observed. The spectrum of DM Tau does not show H_2O lines at all which gives a firm upper limit on the H_2O abundance (Bergin et al., 2010). The implication of this observation is that the dust in this disk has already settled to the midplane and probably started coagulating, which makes photodesorption less effective. The HIFI data thus imply that planet formation is underway in this object.

Observations of a second disk, TW Hya, have resulted in the detection

of both ground-state lines of H_2O , as shown in Figure 8 (Hogerheijde et al., 2011). The lines are likely optically thick, but radiative transfer calculations suggest that not only the abundance of H_2O in this object is low, but also its ortho/para ratio. In particular, the o/p ratio of H_2O in the TW Hya disk is lower than that in comets in our Solar System, which is a surprise because comets are thought to originate in the outer protosolar nebula, which is the part that the HIFI data probe. This result suggests that some processing of pre-cometary material occurred in the inner protosolar nebula, for example as a result of mixing of the inner and outer parts of protoplanetary disks.

5. Solar system results

Planets form in circumstellar disks which are a natural byproduct of star formation. As realized by Kant and Laplace in the eighteenth century, the fact that the planets of the Solar system share one orbital plane and revolve around the Sun in the same direction suggests their formation from a protoplanetary disk, and argues against a scenario where the planets were captured one by one. However, the diversity of objects in our Solar system is large, and no two planets are alike, which implies that the formation of planetary systems is far from a simple process. The origin of this diversity and the likelihood of habitable planets around other stars are currently major science topics.

Today, most young stars are known to be surrounded by disks (Dullemond & Monnier, 2010) and a sizeable fraction of mature stars (up to 50%) are known to host planets (Mayor et al., 2011). Studying the disks and planets around other stars remains a challenge, because of the high demands that it sets to instrumentation. Our Solar system covers only a fraction of parameter space: in particular, hot Jupiters and super-Earths do not occur around the Sun. Nevertheless, studies of the local planets, moons, comets and asteroids give a first impression of the possible outcomes of the planet formation process. This section describes key results from HIFI concerning physical processes and the chemical composition of Solar system objects.

5.1. The source of H_2O to the early Earth

A key result of HIFI concerns the D/H ratio of cometary water. The origin of water on Earth is a long-standing question because the early Earth was too warm to retain such volatile species. Delivery by comets during the Great Bombardment is an attractive solution, except that the isotopic composition,

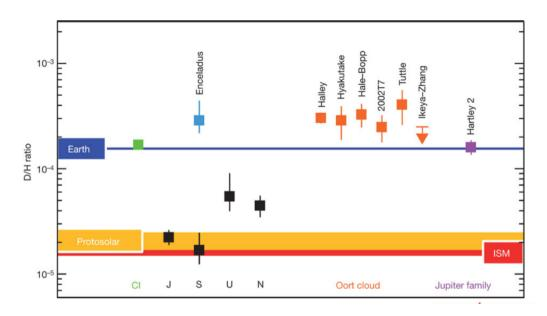


Figure 9: The D/H ratio of H_2O as measured for various bodies in the Solar system. From Hartogh et al (2011).

in particular the D/H ratio, of water in well-known comets such as Halley, Hale-Bopp and Hyakutake is at least twice the value of 1.56×10^{-4} for the Earth's oceans (Figure 9). Therefore, the Nice model for the evolution of the Solar system has most of the volatiles, including H₂O, coming from asteroids (Morbidelli, 2010). However, the measured comets all stem from the Oort cloud, where they were expelled by gravitational interaction with the giant planets. The D/H ratios of such long-period comets thus may not reflect pristine conditions but be affected by processing in the inner Solar system. With HIFI, the first measurement has been obtained of the D/H ratio of water in a short-period comet from the Kuiper belt, which should reflect pristine conditions in the outer Solar system. The measured ratio of (1.61 ± 0.24)×10⁻⁴ (Hartogh et al., 2011b) is consistent with the value for terrestrial ocean water, implying that comets may have delivered at least some of the water to the early Earth. The relative importance of comets and asteroids as sources of volatiles is a subject for future investigation.

5.2. External supply of H_2O to the giant planets

The far-infrared line profiles of H_2O seen with ISO toward Saturn show broad absorption from tropospheric H_2O , as well as narrower emission due to H_2O in the stratosphere (Feuchtgruber et al., 1997). While H_2O is expected to be the main oxygen carrier in the troposphere, the stratospheric H_2O must have an external origin. The cryovolcanic activity on Enceladus has been a candidate supplier since its discovery by the Cassini spacecraft, but measurements with its mass spectrometer are inconclusive about the amount of ejected H_2O , which is also thought to produce the E ring (Perry et al., 2010).

Observations of H₂O lines with HIFI have resulted in the first accurate measurement of Enceladus' H₂O production rate (Hartogh et al., 2011a). The torus is found to have an H₂O column density of 4×10^{13} cm⁻² and a scale height of 50,000 km, which is sufficient to be the major source of H₂O for Saturn's upper atmosphere, but not for that of Titan. Similarly, HIFI observations of H₂O toward Jupiter argue for an origin of its stratospheric H₂O in cometary impacts such as that of Shoemaker-Levy 9 in July 1994 (Cavalié et al., 2010).

The ISO satellite also found H_2O in the atmosphere of Titan, but its low spectral resolution precluded a determination of the vertical profile (Coustenis et al., 1998). Observations with HIFI reveal emission lines of H_2O and HNC which given the narrow line width must originate in the upper atmosphere, at altitudes above 300 km (Moreno et al., 2010). Preliminary analysis suggests that ablation of micrometeorites is the likely source, although cometary impacts and local ring/satellite source may also play a role. The first detection of HNC on Titan allows to determine the HCN/HNC ratio at high altitudes (\sim 700 km), which helps to constrain photochemical models of Titan's atmosphere (Moreno et al., 2011).

6. The envelopes of evolved stars

After leaving the main sequence, stars start losing significant amounts of mass and swell up to become red giants of several types. The mass loss reaches its peak during the AGB phase, after which the star traverses the Hertzsprung gap and starts cooling down as a white dwarf. The ejecta form the so-called AGB remnant, which contains up to half the stellar mass. Young white dwarfs have high surface temperatures and ionize their surroundings, which become visible as planetary nebulae. As these nebulae expand, they disappear from view and the material disperses into the interstellar medium. These late stages of stellar evolution are a key phase in the lifecycle of gas and dust, when enriched material returns to the ISM, from which future generations of stars may form. In addition, the winds of AGB stars have suitable conditions (high density, low temperature) for the formation of dust grains, which play a key role in the physics and chemistry of interstellar matter. The Herschel-HIFI mission has made several key observations of the material surrounding evolved stars, which have improved our understanding of this part of the life cycle of gas and dust.

One crucial observation concerns the origin of H_2O in circumstellar envelopes. The SWAS mission has discovered gas-phase H_2O in the envelopes of C-rich AGB stars, which was attributed to the evaporation of cometlike bodies (Melnick et al., 2001). The observations of a single spectral line did however not constrain the temperature of the H_2O , which was a major uncertainty in this interpretation. Observations with the PACS and HIFI instruments onboard Herschel have now revealed about a dozen H₂O lines and show that the temperature is at least several 100 K (Decin et al., 2010a,b). The initial observations of the prototype star IRC 10216 are confirmed by a survey of 8 C-rich AGB stars (Neufeld et al., 2011). The high H_2O temperature rules out comet evaporation; instead, a possible origin of the observed H_2O is the penetration of ultraviolet photons deep into a clumpy circumstellar envelope (Decin et al., 2010a). This mechanism would also trigger the formation of other molecules such as NH_{3} , whose observed abundances are much higher than thermal equilibrium models predict (Menten et al., 2010). Alternatively, non-equilibrium chemistry such as shock processing of the ejecta at the base of the wind, just above the photosphere, predicts H_2O abundances which are very similar to the observed values (Cherchneff, 2011).

The HIFI instrument has also been useful to measure the temperatures of the winds in protoplanetary nebulae and young planetary nebulae. Bujarrabal et al. (2012) present observations of CO, H₂O, and other species toward ten such objects and find a surprisingly large range of wind temperatures: from $\approx 30 \text{ K}$ to $\gtrsim 200 \text{ K}$. These differences may be due to cooling in shocks and hence reflect the ages of the winds which range from $\sim 100 \text{ yr}$ for the youngest and warmest winds to $\sim 1000 \text{ yr}$ for the oldest and coolest ones.

7. Conclusions and outlook

The Herschel mission is still ongoing, and current estimates of its lifetime suggest that liquid helium will not run out before February 2013. Nevertheless, it is already possible to draw some first conclusions from the HIFI results obtained so far. First, it appears that interstellar clouds have a mixed instead of a layered structure. This conclusion follows in particular from the observations of C^+ which trace 'warm dark gas', but also from the ubiquitous nature and high abundances of interstellar OH⁺ and H₂O⁺. In all these cases, the formerly common classification of interstellar clouds into diffuse clouds where hydrogen is largely atomic and dense clouds where it is mostly molecular must be replaced by a new view that the atomic and molecular phases of interstellar clouds are mixed together. The situation is less clear for protoplanetary disks, where the observations of ortho- and para-H₂O toward TW Hya suggest that comets are the mixing products of the entire disk, while the observed D/H ratio in comet Hartley indicates distinct conditions for the inner and outer parts of the disks. In this area, more observations are needed.

A second major conclusion is that neither H_2O nor O_2 is a major carrier of interstellar oxygen, and that both species play only a minor role in the cooling of interstellar clouds. This conclusion strengthens earlier findings from the SWAS and Odin missions. Only in exceptional situations, such as strong shocks, does H_2O cooling become important.

In the case of Solar system objects, the main conclusion from the HIFI results is that planetary bodies do not lead solitary lives. Interaction plays an important role, as shown by the observations of exchange of H_2O and other species between comets and asteroids with planets and their moons. The measurement of the HDO/H₂O ratio in a Jupiter family comet which shows that comets were a major supplier of H_2O to the early Earth is an example of such interactions in the past of the Solar system.

In the near future, the newly commissioned ALMA interferometer will break new ground on each of these science topics. In particular, the high angular resolution of ALMA will be crucial to understand the structure of small objects such as protoplanetary disks. The good sensitivity of ALMA will be especially important to study distant processes such as star formation in the early Universe.

In the more distant future, several planned telescopes and space missions will build on the legacy of Herschel and HIFI. In particular, the CCAT telescope will make deep wide-field images of the submillimeter sky at high (~10") resolution, both in continuum and spectral lines. From ≈ 2015 on, the GUSSTO balloon experiment will survey the Southern sky in the fine structure lines of O, C⁺ and N⁺ at high spectral resolution. The SAFARI instrument onboard the JAXA-led SPICA mission, to be launched around 2020, will make very deep images of spectral line emission in the far-infrared.

Finally, the FIRI interferometer will bring high angular resolution to the far-infrared regime in the year ≈ 2030 .

Acknowledgements

The author thanks Frank Helmich, Xander Tielens and Ted Bergin for useful discussions and comments on the manuscript.

HIFI has been designed and built by a consortium of institutes and university departments from across Europe, Canada and the US under the leadership of SRON Netherlands Institute for Space Research, Groningen, The Netherlands with major contributions from Germany, France and the US. Consortium members are: Canada: CSA, U.Waterloo; France: CESR, LAB, LERMA, IRAM; Germany: KOSMA, MPIfR, MPS; Ireland, NUI Maynooth; Italy: ASI, IFSI-INAF, Arcetri-INAF; Netherlands: SRON, TUD; Poland: CAMK, CBK; Spain: Observatorio Astronómico Nacional (IGN), Centro de Astrobiología (CSIC-INTA); Sweden: Chalmers University of Technology -MC2, RSS & GARD, Onsala Space Observatory, Swedish National Space Board, Stockholm University - Stockholm Observatory; Switzerland: ETH Zürich, FHNW; USA: Caltech, JPL, NHSC.

- Agúndez, M., Cernicharo, J., Waters, L. B. F. M., et al. 2011, A&A, 533, L6 HIFI detection of hydrogen fluoride in the carbon star envelope IRC +10216. A&A 533, L6.
- Benz, A. O., Bruderer, S., van Dishoeck, E. F., et al. 2010, A&A, 521, L35 Hydrides in young stellar objects: Radiation tracers in a protostar-diskoutflow system. A&A 521, L35.
- Bergin, E. A., Aikawa, Y., Blake, G. A., & van Dishoeck, E. F. 2007, Protostars and Planets V, 751 The Chemical Evolution of Protoplanetary Disks. *Protostars and Planets* V, 751–766.
- Bergin, E. A., Hogerheijde, M. R., Brinch, C., et al. 2010, A&A, 521, L33 Sensitive limits on the abundance of cold water vapor in the DM Tauri protoplanetary disk. A&A 521, L33.
- Bergin, E. A., Langer, W. D., & Goldsmith, P. F. 1995, ApJ, 441, 222 Gas-phase chemistry in dense interstellar clouds including grain surface molecular depletion and desorption. ApJ 441, 222–243.

- Bergin, E. A., Melnick, G. J., Stauffer, J. R., et al. 2000, ApJL, 539, L129 Implications of Submillimeter Wave Astronomy Satellite Observations for Interstellar Chemistry and Star Formation. ApJL 539, L129–L132.
- Bjerkeli, P., Liseau, R., Nisini, B., et al. 2011, A&A, 533, A80 Herschel observations of the Herbig-Haro objects HH 52-54. A&A 533, A80.
- Blake, G. A., Keene, J., & Phillips, T. G. 1985, ApJ, 295, 501 Chlorine in dense interstellar clouds - The abundance of HCl in OMC-1. *ApJ* 295, 501–506.
- Bruderer, S., Benz, A. O., van Dishoeck, E. F., et al. 2010, A&A, 521, L44+ Herschel/HIFI detections of hydrides towards AFGL 2591. Envelope emission versus tenuous cloud absorption. A&A 521, L44+.
- Bujarrabal, V., Alcolea, J., Soria-Ruiz, R., et al. 2012, A&A, 537, A8 Herschel/HIFI observations of molecular emission in protoplanetary nebulae and young planetary nebulae. A&A 537, A8.

Cavalié, T., Hartogh, P., Lellouch, E., et al. 2010, in Bulletin of the American Astronomical Society, Vol. 42, AAS/Division for Planetary Sciences Meeting Abstracts #42, 1010
Mapping water in Jupiter with Herschel/HIFI. In AAS/Division for Planetary Sciences Meeting Abstracts #42, Volume 42 of Bulletin of the American Astronomical Society, pp. 1010.

- Cernicharo, J., Goicoechea, J. R., Daniel, F., et al. 2010, A&A, 518, L115 The ³⁵Cl/³⁷Cl isotopic ratio in dense molecular clouds: HIFI observations of hydrogen chloride towards W3 A. A&A 518, L115.
- Chavarría, L., Herpin, F., Jacq, T., et al. 2010, A&A, 521, L37 Water in massive star-forming regions: HIFI observations of W3 IRS5. A&A 521, L37.
- Cherchneff, I. 2011, A&A, 526, L11 Water in IRC+10216: a genuine formation process by shock-induced chemistry in the inner wind. A&A 526, L11.
- Coustenis, A., Salama, A., Lellouch, E., et al. 1998, A&A, 336, L85

Evidence for water vapor in Titan's atmosphere from ISO/SWS data. A & A **336**, L85–L89.

- De Graauw, T., Helmich, F. P., Phillips, T. G., et al. 2010, A&A, 518, L6 The Herschel-Heterodyne Instrument for the Far-Infrared (HIFI). A&A 518, L6.
- De Luca, M., Gupta, H., Neufeld, D., et al. 2011, in IAU Symposium, Vol. 280, IAU Symposium, 147P Tentative detection of HCl⁺ in diffuse clouds. In *IAU Symposium*, Volume 280 of *IAU Symposium*, pp. 147P.
- De Pater, I. & Lissauer, J. J. 2001, Planetary Sciences (Cambridge University Press) *Planetary Sciences.* Cambridge University Press.
- Decin, L., Agúndez, M., Barlow, M. J., et al. 2010a, Nature, 467, 64 Warm water vapour in the sooty outflow from a luminous carbon star. *Nature* 467, 64–67.
- Decin, L., Justtanont, K., De Beck, E., et al. 2010b, A&A, 521, L4 Water content and wind acceleration in the envelope around the oxygenrich AGB star IK Tauri as seen by Herschel/HIFI. A&A 521, L4.
- Draine, B. T. 2011, Physics of the Interstellar and Intergalactic Medium (Princeton University Press) *Physics of the Interstellar and Intergalactic Medium*. Princeton University Press.
- Dullemond, C. P. & Monnier, J. D. 2010, ARAA, 48, 205 The Inner Regions of Protoplanetary Disks. ARAA 48, 205–239.
- Emprechtinger, M., Lis, D. C., Bell, T., et al. 2010, A&A, 521, L28
 The distribution of water in the high-mass star-forming region NGC 6334
 I. A&A 521, L28.
- Falgarone, E., Godard, B., Cernicharo, J., et al. 2010a, A&A, 521, L15 CH⁺(1-0) and ¹³CH⁺(1-0) absorption lines in the direction of massive star-forming regions. A&A 521, L15.

- Falgarone, E., Ossenkopf, V., Gerin, M., et al. 2010b, A&A, 518, L118 Strong CH⁺ J = 1-0 emission and absorption in DR21. A & A 518, L118.
- Falgarone, E., Phillips, T. G., & Pearson, J. C. 2005, ApJL, 634, L149 First Detection of ¹³CH⁺ (J=1-0). *ApJL* 634, L149–L152.
- Feuchtgruber, H., Lellouch, E., de Graauw, T., et al. 1997, Nature, 389, 159 External supply of oxygen to the atmospheres of the giant planets. Nature 389, 159–162.
- Gerin, M., de Luca, M., Black, J., et al. 2010, A&A, 518, L110 Interstellar OH^+ , H_2O^+ and H_3O^+ along the sight-line to G10.6-0.4. A & A 518, L110.
- Godard, B., Falgarone, E., & Pineau des Forêts, G. 2009, A&A, 495, 847 Models of turbulent dissipation regions in the diffuse interstellar medium. A&A 495, 847–867.
- Goldsmith, P. F. & Langer, W. D. 1978, ApJ, 222, 881 Molecular cooling and thermal balance of dense interstellar clouds. *ApJ* 222, 881–895.
- Goldsmith, P. F., Liseau, R., Bell, T. A., et al. 2011, ApJ, 737, 96 Herschel Measurements of Molecular Oxygen in Orion. *ApJ* 737, 96.
- González-Alfonso, E., Smith, H. A., Ashby, M. L. N., et al. 2008, ApJ, 675, 303
 High-excitation OH and H₂O Lines in Markarian 231: The Molecular

Signatures of Compact Far-infrared Continuum Sources. ApJ **675**, 303–315.

- Grenier, I. A., Casandjian, J.-M., & Terrier, R. 2005, Science, 307, 1292 Unveiling Extensive Clouds of Dark Gas in the Solar Neighborhood. *Science* 307, 1292–1295.
- Habing, H. J. 1996, A&ARv, 7, 97 Circumstellar envelopes and Asymptotic Giant Branch stars. A&ARv 7, 97–207.
- Hartogh, P., Lellouch, E., Moreno, R., et al. 2011a, A&A, 532, L2 Direct detection of the Enceladus water torus with Herschel. A&A 532, L2.

- Hartogh, P., Lis, D. C., Bockelée-Morvan, D., et al. 2011b, Nature, 478, 218 Ocean-like water in the Jupiter-family comet 103P/Hartley 2. Nature 478, 218–220.
- Herbst, E. & van Dishoeck, E. F. 2009, ARAA, 47, 427 Complex Organic Interstellar Molecules. ARAA 47, 427–480.
- Herpin, F., Chavarría, L., van der Tak, F., et al. 2011, A&A, submitted The massive protostar W43-MM1 as seen by Herschel-HIFI water spectra: high turbulence and accretion luminosity. A&A submitted.
- Herzberg, G. & Lew, H. 1974, A&A, 31, 123 Tentative Identification of the H_2O^+ Ion in Comet Kohoutek. $A \mathscr{C}A$ **31**, 123.
- Hogerheijde, M. R., Bergin, E. A., Brinch, C., et al. 2011, Science, 334, 338 Detection of the Water Reservoir in a Forming Planetary System. *Science* 334, 338.
- Kama, M., Dominik, C., Maret, S., et al. 2010, A&A, 521, L39 The methanol lines and hot core of OMC2-FIR4, an intermediate-mass protostar, with Herschel/HIFI. A&A 521, L39.
- Kristensen, L. E., van Dishoeck, E. F., Tafalla, M., et al. 2011, A&A, 531, L1
 Water in low-mass star-forming regions with Herschel (WISH-LM). High-velocity H₂O bullets in L1448-MM observed with HIFI. A&A 531, L1.
- Langer, W. D., Velusamy, T., Pineda, J. L., et al. 2010, A&A, 521, L17 C⁺ detection of warm dark gas in diffuse clouds. A&A **521**, L17.
- Larsson, B., Liseau, R., Pagani, L., et al. 2007, A&A, 466, 999 Molecular oxygen in the ρ Ophiuchi cloud. $A \mathscr{C}A$ 466, 999–1003.
- Lis, D. C., Pearson, J. C., Neufeld, D. A., et al. 2010, A&A, 521, L9 Herschel/HIFI discovery of interstellar chloronium (H₂Cl⁺). A&A 521, L9.
- Liseau, R., Goldsmith, P., Larsson, B., et al. 2011, A&A, in press, arxiv:1202.5637 Multi-line detection of O toward a Oph A 464 in press.

Multi-line detection of O_2 toward ρ Oph A. $A \mathscr{C} A$ in press, arxiv:1202.5637.

Madden, S. C., Galametz, M., Cormier, D., et al. 2011, in EAS Publications Series, Vol. 52, EAS Publications Series, ed. M. Röllig, R. Simon, V. Ossenkopf, & J. Stutzki, 95–101

The Elusive ISM of Dwarf Galaxies: Excess Submillimetre Emission and CO-Dark Molecular Gas. In M. Röllig, R. Simon, V. Ossenkopf, & J. Stutzki (Ed.), *EAS Publications Series*, Volume 52 of *EAS Publications Series*, pp. 95–101.

- Marseille, M. G., van der Tak, F. F. S., Herpin, F., et al. 2010, A&A, 521, L32
 Water abundances in high-mass protostellar envelopes: Herschel observations with HIFI. A&A 521, L32.
- Mayor, M., Marmier, M., Lovis, C., et al. 2011, ArXiv 1109.2497 The HARPS search for southern extra-solar planets XXXIV. Occurrence, mass distribution and orbital properties of super-Earths and Neptune-mass planets. ArXiv 1109.2497.
- Melnick, G. J. & Bergin, E. A. 2005, Advances in Space Research, 36, 1027 The legacy of SWAS: Water and molecular oxygen in the interstellar medium. Advances in Space Research 36, 1027–1030.
- Melnick, G. J., Neufeld, D. A., Ford, K. E. S., Hollenbach, D. J., & Ashby, M. L. N. 2001, Nature, 412, 160 Discovery of water vapour around IRC+10216 as evidence for comets orbiting another star. *Nature* 412, 160–163.
- Melnick, G. J., Tolls, V., Neufeld, D. A., et al. 2010, A&A, 521, L27 Herschel observations of EXtra-Ordinary Sources (HEXOS): Observations of H₂O and its isotopologues towards Orion KL. A&A 521, L27.
- Menten, K. M., Wyrowski, F., Alcolea, J., et al. 2010, A&A, 521, L7 Herschel/HIFI deepens the circumstellar NH₃ enigma. $A \mathscr{C}A$ 521, L7.
- Monje, R. R., Emprechtinger, M., Phillips, T. G., et al. 2011a, ApJL, 734, L23
 Herschel/HIFI Observations of Hydrogen Fluoride Toward Sagittarius B2(M). ApJL 734, L23.
- Monje, R. R., Phillips, T. G., Peng, R., et al. 2011b, ApJL, 742, L21

Discovery of Hydrogen Fluoride in the Cloverleaf Quasar at z = 2.56. ApJL 742, L21.

- Mookerjea, B., Kramer, C., Buchbender, C., et al. 2011, A&A, 532, A152
 The Herschel M 33 extended survey (HerM33es): PACS spectroscopy of the star-forming region BCLMP 302. A&A 532, A152.
- Morbidelli, A. 2010, Comptes Rendus Physique, 11, 651 A coherent and comprehensive model of the evolution of the outer Solar System. *Comptes Rendus Physique* 11, 651–659.
- Moreno, R., Lellouch, E., Hartogh, P., et al. 2010, in Bulletin of the American Astronomical Society, Vol. 42, AAS/Division for Planetary Sciences Meeting Abstracts #42, 1088
 Herschel/HIFI Observations of Titan : Observation of the H₂O (1₁₀ 1₀₁) 557 GHz Line and First Detection of HNC. In AAS/Division for Planetary Sciences Meeting Abstracts #42, Volume 42 of Bulletin of the American Astronomical Society, pp. 1088.
- Moreno, R., Lellouch, E., Lara, L. M., et al. 2011, A&A, 536, L12 First detection of hydrogen isocyanide (HNC) in Titan's atmosphere. A&A 536, L12.
- Neufeld, D. A., Goicoechea, J. R., Sonnentrucker, P., et al. 2010, A&A, 521, L10

Herschel/HIFI observations of interstellar OH⁺ and H₂O⁺ towards W49N: a probe of diffuse clouds with a small molecular fraction. A & A 521, L10.

Neufeld, D. A., González-Alfonso, E., Melnick, G. J., et al. 2011, ApJL, 727, L28

Herschel/HIFI Observations of IRC+10216: Water Vapor in the Inner Envelope of a Carbon-rich Asymptotic Giant Branch Star. ApJL 727, L28.

Neufeld, D. A., Zmuidzinas, J., Schilke, P., & Phillips, T. G. 1997, ApJL, 488, L141

Discovery of Interstellar Hydrogen Fluoride. ApJL 488, L141.

Neufeld, D. Roueff, E., Snell, R., 4, et al. 2012, ApJ, in press, arXiv:1201.2941 Herschel observations of interstellar chloronium. ApJ in press, arXiv:1201.2941.

- Ossenkopf, V., Müller, H. S. P., Lis, D. C., et al. 2010, A&A, 518, L111 Detection of interstellar oxidaniumyl: Abundant H_2O^+ towards the starforming regions DR21, Sgr B2, and NGC6334. A&A **518**, L111.
- Peng, R., Yoshida, H., Chamberlin, R. A., et al. 2010, ApJ, 723, 218 A Comprehensive Survey of Hydrogen Chloride in the Galaxy. ApJ 723, 218–228.
- Perry, M. E., Teolis, B., Smith, H. T., et al. 2010, Journal of Geophysical Research (Space Physics), 115, 10206 Cassini INMS observations of neutral molecules in Saturn's E-ring. *Journal* of Geophysical Research (Space Physics) **115**, 10206.
- Phillips, T. G., Bergin, E. A., Lis, D. C., et al. 2010, A&A, 518, L109 Herschel observations of EXtra-Ordinary Sources (HEXOS): Detection of hydrogen fluoride in absorption towards Orion KL. A&A 518, L109.
- Pilbratt, G. L., Riedinger, J. R., Passvogel, T., et al. 2010, A&A, 518, L1 Herschel Space Observatory. An ESA facility for far-infrared and submillimetre astronomy. A&A 518, L1.
- Plume, R., Bergin, E. A., Phillips, T. G., et al. 2012, ApJ, 744, 28 A Direct Measurement of the Total Gas Column Density in Orion KL. ApJ 744, 28.
- Rangwala, N., Maloney, P. R., Glenn, J., et al. 2011, ApJ, 743, 94
 Observations of Arp 220 Using Herschel-SPIRE: An Unprecedented View of the Molecular Gas in an Extreme Star Formation Environment. ApJ 743, 94.
- Roelfsema, P. R., Helmich, F. P., Teyssier, D., et al. 2012, A&A, 537, A17 In-orbit performance of Herschel-HIFI. A&A 537, A17.
- Snow, T. P. & McCall, B. J. 2006, ARAA, 44, 367 Diffuse Atomic and Molecular Clouds. ARAA 44, 367–414.
- Sonnentrucker, P., Neufeld, D. A., Phillips, T. G., et al. 2010, A&A, 521, L12

Detection of hydrogen fluoride absorption in diffuse molecular clouds with Herschel/HIFI: an ubiquitous tracer of molecular gas. $A \& A \ 521$, L12.

- Stahler, S. W. & Palla, F. 2005, The Formation of Stars (Wiley-VCH) The Formation of Stars. Wiley-VCH.
- Van der Tak, F. F. S. 2012, Phil. Trans. R. Soc. A, submitted Using deuterated H_3^+ and other molecular ions to probe the formation of stars and planets. *Phil. Trans. R. Soc. A* submitted.
- Van der Tak, F. F. S., Marseille, M. G., Herpin, F., et al. 2010, A&A, 518, L107
 Water abundance variations around high-mass protostars: HIFI observations of the DR21 region. A&A 518, L107.
- Van der Tak, F. F. S., Ossenkopf, V., Nagy, Z., et al. 2012, A&A, 537, L10 Detection of HF emission from the Orion Bar. A&A 537, L10.
- Van der Werf, P. P., Isaak, K. G., Meijerink, R., et al. 2010, A&A, 518, L42 Black hole accretion and star formation as drivers of gas excitation and chemistry in Markarian 231. A&A 518, L42.
- Van Dishoeck, E. F., Kristensen, L. E., Benz, A. O., et al. 2011, PASP, 123, 138
 Water in Star-forming Regions with the Herschel Space Observatory (WISH). I. Overview of Key Program and First Results. *PASP* 123, 138–170.
- Velusamy, T., Langer, W. D., Pineda, J. L., et al. 2010, A&A, 521, L18 [CII] observations of H₂ molecular layers in transition clouds. A&A 521, L18.
- Visser, R., van Dishoeck, E. F., & Black, J. H. 2009, A&A, 503, 323 The photodissociation and chemistry of CO isotopologues: applications to interstellar clouds and circumstellar disks. A&A 503, 323–343.
- Wampfler, S. F., Bruderer, S., Kristensen, L. E., et al. 2011, A&A, 531, L16 First hyperfine resolved far-infrared OH spectrum from a star-forming region. A&A 531, L16.
- Wang, S., Bergin, E. A., Crockett, N. R., et al. 2011, A&A, 527, A95 Herschel observations of EXtra-Ordinary Sources (HEXOS): Methanol as a probe of physical conditions in Orion KL. A&A 527, A95.

Weiß, A., Requena-Torres, M. A., Güsten, R., et al. 2010, A&A, 521, L1 HIFI spectroscopy of low-level water transitions in M 82. A&A 521, L1.

Whittet, D. C. B. 2010, ApJ, 710, 1009

Oxygen Depletion in the Interstellar Medium: Implications for Grain Models and the Distribution of Elemental Oxygen. ApJ **710**, 1009–1016.

- Willner, S. P., Gillett, F. C., Herter, T. L., et al. 1982, ApJ, 253, 174 Infrared spectra of protostars - Composition of the dust shells. ApJ 253, 174–187.
- Wyrowski, F., van der Tak, F., Herpin, F., et al. 2010, A&A, 521, L34 Variations in H_2O^+/H_2O ratios toward massive star-forming regions. $A \mathscr{C}A \ 521$, L34.
- Yıldız, U. A., van Dishoeck, E. F., Kristensen, L. E., et al. 2010, A&A, 521, L40