The Vortex Structure of SU(2) Calorons

Falk Bruckmann,¹ Ernst-Michael Ilgenfritz,^{2,3} Boris Martemyanov,⁴ and Bo Zhang¹

¹Institut für Theoretische Physik, Universität Regensburg, D-93040 Regensburg, Germany

²Institut für Physik, Humboldt-Universität, D-12489 Berlin, Germany

³Institut für Theoretische Physik, Universität Heidelberg, D-69120 Heidelberg, Germany

⁴Institute for Theoretical and Experimental Physics, B. Cheremushkinskaya 25, 117259 Moscow, Russia

We reveal the center vortex content of SU(2) calorons and ensembles of them. We use Laplacian Center Gauge as well as Maximal Center Gauges to show that the vortex in a single caloron consists of two parts. The first one connects the constituent dyons of the caloron (which are monopoles in Laplacian Abelian Gauge) and extends in time. The second part is predominantly spatial, encloses one of the dyons and can be related to the twist in the caloron gauge field. This part depends strongly on the caloron holonomy and degenerates to a plane when the holonomy is maximally nontrivial, i.e. when the asymptotic Polyakov loop is traceless. Correspondingly, we find the spatial vortices in caloron ensembles to percolate in this case. This finding fits perfectly in the confinement scenario of vortices and shows that calorons are suitable to facilitate the vortex confinement mechanism.

I. INTRODUCTION

To answer the question of what drives confinement and other nonperturbative effects in QCD, basically three sorts of topological excitations have been intensively examined over the years: instantons, magnetic monopoles and center vortices. Instantons as solutions of the equations of motion are special: they are the relevant objects in a semiclassical approach. While the generation of a chiral condensate is very natural via the (quasi) zero modes¹, confinement remained unexplained in this model.

At finite temperature, where the classical solutions are called calorons [1–3], there has been quite some progress recently, due to two effects. First of all, the asymptotic Polyakov loop plays a key role determining the properties of a new type of caloron solutions (for more details on calorons see Sect. II and the reviews [4]). Under the conjecture that the asymptotic Polyakov loop is related to the average Polyakov loop, the order parameter of confinement, calorons are sensitive to the phase of QCD under consideration.

Secondly, the new calorons with nontrivial holonomy consist of N dyons/magnetic monopoles for the gauge group SU(N). In this way, contact is seemingly made to the Dual Superconductor scenario. We stress that the dyon constituents of calorons appear in an unambiguous way as classical objects.

This is in contrast to Abelian monopoles and also center vortices, the other sorts of objects used to explain confinement. In the sense, that they are widely accepted, they are not of semiclassical nature. They represent gauge defects of codimension 3 and 2, respectively, which remain after the respective gauge fixing and projection. Their interrelation and the fact that they are a prerequisite for the occurrence of topological charge in general has been quantitatively studied in the past [5].

Monopoles are usually obtained by applying the Maximal Abelian Gauge (MAG). Center vortices in lattice QCD can be defined through a center projection (therefore called P-vortices) after the lattice gauge field has been transformed into the Maximal Center Gauge (directly by Direct Maximal Center Gauge [DMCG] or indirectly by Indirect Maximal Center Gauge [IMCG], with the MAG as preconditioner) or into the Laplacian Center Gauge (LCG). We refer to Sect. III for the technicalities.

We would also like to mention another important development during recent years. Fermionic methods have become available to study topological structures without the necessity of smoothing. Singular, codimension 1 sheets of sign-coherent topological charge have been found and proposed to be characteristic for genuine quantum configurations [6, 7] and potentially important for the confinement property. The relation to the other low-dimensional singular topological excitations is still not completely understood. In this scenario, (anti)selfdual objects like calorons typically appear as topological lumps after smearing [8], i.e. at a resolution length bigger than the lattice spacing [7].

The physical mechanisms assigned to calorons would be based on their quantum weight [9], their moduli space metric [10], the particular features of their fermionic zero modes [11] and the specific suppression of dyons according to the action they acquire in different phases [12]. The last observation suggests an overall description of confinement [13] and deconfinement in terms of calorons' dyon constituents as independent degrees of freedom. The proposed generalized (approximative) moduli space metric, however, presents some difficulties [14] which are not yet overcome.

Since calorons unify instanton and monopoles, it is natural to ask for the relation to center vortices. In four dimensions the latter are two-dimensional world-

¹ This mechanism is based on the index theorem and thus will work for any object with topological charge.

sheets with Wilson loops taking values in the center of the gauge group if they are linked with the vortex sheet. Vortices that randomly penetrate a given Wilson loop very naturally give rise to an area law. Since vortices are closed surfaces, the necessary randomness can be facilitated only by large vortices. This is further translated into the percolation of vortices, meaning that the size of the (largest) vortex clusters becomes comparable to the extension of the space itself. This percolation has been observed in lattice simulations of the confined phase [15], while in the deconfined phase the vortices align in the timelike direction and the percolation mechanism remains working only for spatial Wilson loops [16, 17]. This parallels percolation properties of monopoles. Moreover, it conforms with the observation at high temperatures that the spatial Wilson loops keep a string tension in contrast to the correlators of Polyakov loops.

In this paper we will merge the caloron and vortex picture focussing on two aspects: (i) to demonstrate how the vortex content of individual calorons depends on the parameters of the caloron solution – in particular the holonomy - and *(ii)* to obtain the vortices in corresponding caloron ensembles and analyze their percolation properties. For simplicity we will restrict ourselves to gauge group SU(2). We will mainly use LCG, which has found a correlation of vortices to instantons cores in [18, 19]. We recall that LCG has been abandoned for finding vortices in SU(2) Monte Carlo configurations because the vortex density did not possess a good continuum limit [20]. This observation does not invalidate the application of LCG to smooth (semiclassical) field configurations. We also compare with results obtained by DMCG and IMCG. In order to enable the application of these gauge-fixing techniques we discretize calorons on a lattice, which is known to reproduce continuum results very well.

In the combination of Laplacian Abelian Gauge (LAG) and LCG, magnetic monopole worldlines are known to reside on the vortex sheets, and we will confirm this for the calorons' constituent dyons (see [18] for some first findings).

In addition, we find another – mainly spatial – part of the vortex surfaces. It is strongly related to the twist of the dyons within the caloron. We explain this by analytic arguments that yield good approximations for the locations of these spatial vortices.

For a single caloron, both parts of the vortex system together generate two intersection points needed to constitute the topological charge in the vortex language.²

In caloron ensembles we find the spatial vortex surfaces to percolate only at low temperatures (where the holonomy is maximally non-trivial), while the space-time vortex surfaces are rather independent of the phase (i.e. the holonomy), both in agreement with physical expectations and with observations in caloron gas simulations that have evaluated the $Q\bar{Q}$ free energy on one hand and the space like Wilson loops on the other [21].

From the results for individual calorons it is clear that the Polyakov loop, which we treat as an input parameter for the caloron solution, is responsible for the percolation and hence the string tension in the confined phase. This lends support for the hypothesis that the holonomy is important as the "correct background" for the classical objects featuring in a semiclassical understanding of finite temperature QCD.

The paper is organised as follows. In the next two Sections II and III we review the properties of calorons and vortices, including technicalities of how to discretize the former and how to detect the latter. In Section IV we describe the vortex content of single calorons. In Section V we demonstrate how the vortex content of caloron gases changes with the holonomy parameter. We conclude with a summary and a brief outlook. Part of our results have been published in [22].

II. CALORONS

A. Generalities

Calorons are instantons, i.e. selfdual³ Yang-Mills fields and therefore solutions of the equations of motion, at finite temperature. In other words, their base space is $R^3 \times S^1$ where the circle S^1 has circumference $\beta = 1/k_BT$ as usual.

As it turns out from the explicit solutions [1–3], calorons consist of localised lumps of topological charge density, which – due to selfduality – are lumps of action density, too. For the gauge group SU(N) one can have up to N lumps per unit topological charge. When well separated, these lumps are static⁴. Moreover, they possess (quantised) magnetic charge equal to their electric charge and hence are called *dyons*. Consequently, the moduli of calorons are the spatial locations of the dyons, which can take any value, plus phases [10].

Another important (superselection) parameter of the new solutions by Kraan/van Baal and Lee/Lu [2, 3] is the holonomy, the limit of the (untraced) Polyakov loop at spatial infinity,

$$\mathcal{P}_{\infty} = \lim_{|\vec{x}| \to \infty} \mathcal{P} \exp\left(i \int_{0}^{\beta} A_{0} dx_{0}\right) \,. \tag{1}$$

Due to the magnetic neutrality of the dyons within a caloron, this limit is independent of the direction the

² Of course, for the caloron as a classical object the topological charge density is continuously distributed.

³ The results for antiselfdual calorons with negative topological charge are completely analogous.

 $^{^4\,}$ The gauge field, generically, can and will be time dependent, see Sect. II B.

limit is taken. (In our convention the gauge fields are hermitean, we basically follow the notation of [3] but multiply their antihermitean gauge fields by i and reinstate β .)

In SU(2) we diagonalise \mathcal{P}_{∞} ,

$$\mathcal{P}_{\infty} = \exp\left(2\pi i\omega\sigma_3\right) \tag{2}$$

with σ_i the Pauli matrices. Note that $\omega = 0$ or 1/2amount to trivial holonomies $\mathcal{P}_{\infty} = \pm 1_2$, whereas the case $\omega = 1/4$, i.e. tr $\mathcal{P}_{\infty} = 0$ is referred to as maximal nontrivial holonomy.

The constituent dyons have fractional topological charges ("masses") governed by the holonomy, namely 2ω and $2\bar{\omega} \equiv 1 - 2\omega$, cf. Fig. 1 upper panel, such that – from the point of view of the topological density – the constituent dyons are identical in the case of maximal nontrivial holonomy $\omega = 1/4$.

To be more concrete, the gauge field of a unit charge caloron in the periodic gauge⁵ is given by

$$A^{3}_{\mu} = -\frac{1}{2} \,\bar{\eta}^{3}_{\mu\nu} \partial_{\nu} \log \phi - \frac{2\pi\omega}{\beta} \delta_{\mu,0} A^{1}_{\mu} - iA^{2}_{\mu} = -\frac{1}{2} \,\phi \,(\bar{\eta}^{1}_{\mu\nu} - i\bar{\eta}^{2}_{\mu\nu}) (\partial_{\nu} + \frac{4\pi i\omega}{\beta} \delta_{\nu,0}) \,\tilde{\chi} \,,$$
(3)

where $\bar{\eta}$ is the 't Hooft tensor (we use the convention in [3]) and ϕ and χ are (x_0 -periodic) combinations of trigonometric and hyperbolic functions of x_0 and \vec{x} , respectively, see appendix A and [3]. They are given in terms of the distances

$$r = |\vec{x} - \vec{z_1}|, \quad s = |\vec{x} - \vec{z_2}|$$
 (4)

from the following constituent dyon locations

$$\vec{z}_1 = (0, 0, -2\pi\omega\rho^2/\beta), \quad \vec{z}_2 = (0, 0, 2\pi\bar{\omega}\rho^2/\beta), \quad (5)$$

which we have put on the x_3 -axis with the center of mass at the origin (which can always be achieved by space rotations and translations) and at a distance of $d \equiv \pi \rho^2 / \beta$ to each other.

In case of large ρ , the action consists of approximately static lumps (of radius $\beta/4\pi\omega$ and $\beta/4\pi\bar{\omega}$ in spatial directions) near \vec{z}_1 and \vec{z}_2 . In the small ρ limit the action profile approaches a single 4d instanton-like lump at the origin. In Ref. [3] one can find more plots of the action density of SU(2) calorons with different sizes and holonomies.

In the far-field limit, away from both dyons the function $\tilde{\chi}$ behaves like

$$\tilde{\chi} = \frac{4d}{(r+s+d)^2} \left\{ r e^{-4\pi\bar{\omega}r/\beta} e^{-2\pi i x_0} + s e^{-4\pi\omega s/\beta} \right\} \\ \times \left[1 + \mathcal{O}(e^{-\min(4\pi\bar{\omega}r/\beta,4\pi\omega s/\beta)}) \right], \tag{6}$$

⁵ This gauge is in contrast to the nonperiodic "algebraic gauge" where A_0 asymptotically vanishes and the holonomy is carried by the transition function.

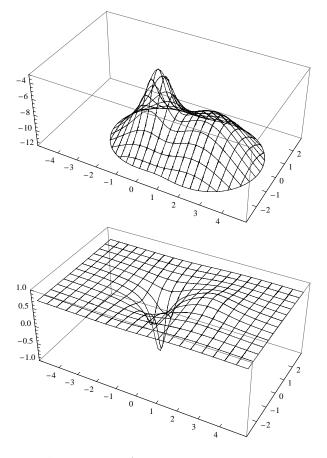


FIG. 1: Action density (top, shown in logarithmic scale and cut below e^{-12}) and Polyakov loop (bottom) in the (x_1, x_3) -plane (measured in units of β) at $x_0 = x_2 = 0$ for a caloron with intermediate holonomy $\omega = 0.12$ and size $\rho = 0.9\beta$ as discretized on a $8 \times 48^2 \times 80$ lattice. The dyon locations are $\vec{z}_1 = (0, 0, -0.61)$ and $\vec{z}_2 = (0, 0, 1.93)$.

and hence the off-diagonal part of A_{μ} decays exponentially, while the Abelian part from

$$\phi = \frac{r+s+d}{r+s-d} + \mathcal{O}(e^{-\min(4\pi\bar{\omega}r/\beta, 4\pi\omega s/\beta)})$$
(7)

becomes a dipole field [3].

The Polyakov loop in the bulk plays a role similar to an exponentiated Higgs field in the gauge group: it is $\pm 1_2$ and $\pm 1_2$ in the vicinity of $\vec{z_1}$ and $\vec{z_2}^6$, respectively, cf. Fig. 1 lower panel. The existence of such points is of topological origin [24]. Thus the Polyakov loop is a more suitable pointer to the constituent dyon locations, which agrees with the maxima of topological density for the limiting case of well-separated dyons, but is valid even in case the two topological lumps merged into one for small ρ .

⁶ On the line connecting the dyons the Polyakov loop can actually be computed exactly [23].

B. The twist

A less-known feature of the caloron we want to describe next is the Taubes twist. It basically means that the gauge field⁷ of one of the dyons is rotated by a time dependent gauge transformation (rotated in the direction of the holonomy, here the third direction in color space) w.r.t. the gauge field of the other dyon when they are combined into a caloron. This is the way the dyons generate the unit topological charge [3].

The simplest way to reveal the twist is to consider the limit of well-separated dyons, i.e. when their distance d is much larger than their radius $\beta/4\pi\omega$ and $\beta/4\pi\bar{\omega}$. Let us consider points near the first dyon, $\vec{x} = \vec{z}_1 + \vec{\delta}$, where the distance $\delta \equiv |\vec{\delta}|$ is small compared to the separation d, but not necessarily compared to the dyon size. Then the relevant distances are obviously

$$r = \delta$$
, $s = |(0, 0, -d) + \vec{\delta}| = d - \delta_3 + \mathcal{O}(\delta^2/d)$. (8)

In the appendix we derive the form of the functions ϕ and $\tilde{\chi}$ in this limit,

$$\phi(\vec{x} = \vec{z}_1 + \vec{\delta}) \simeq \frac{2d}{\delta \coth(4\pi\bar{\omega}\delta/\beta) - \delta_3}, \qquad (9)$$

$$\tilde{\chi}(\vec{x} = \vec{z}_1 + \vec{\delta}) \simeq e^{-2\pi i x_0/\beta} \frac{1}{2d} \frac{\delta}{\sinh(4\pi \bar{\omega} \delta/\beta)} \,. \tag{10}$$

The large factors of 2d cancel in the expressions $\partial_{\mu} \log \phi$ and $\phi \partial_{\mu} \tilde{\chi}$ relevant for A_{μ} , Eq. (3).

In the vicinity of the other dyon, $\vec{x} = \vec{z}_2 + \vec{\delta}$, with

$$s = \delta$$
, $r = d + \delta_3 + \mathcal{O}(\delta^2/d)$, (11)

we get very similar expressions with $\bar{\omega}$ replaced by ω and δ_3 by $-\delta_3$, but the time-dependent phase factor is absent,

$$\phi(\vec{x} = \vec{z}_2 + \vec{\delta}) \simeq \frac{2d}{\delta \coth(4\pi\omega\delta/\beta) + \delta_3},$$
 (12)

$$\tilde{\chi}(\vec{x} = \vec{z}_2 + \vec{\delta}) \simeq \frac{1}{2d} \frac{\delta}{\sinh(4\pi\omega\delta/\beta)}.$$
(13)

This staticity of course also holds for A_{μ} of this dyon and all quantities computed from it.

Plugging in those functions into the gauge field of Eq. (3) one can find that the corresponding gauge field components are connected via a PT transformation, and the exchange of ω and $\bar{\omega}$

$$(A^{1}_{\mu} - iA^{2}_{\mu})(x_{0}, \vec{z}_{2} + \vec{\delta}; \omega) = -(A^{1}_{\mu} - iA^{2}_{\mu})(-x_{0}, \vec{z}_{1} - \vec{\delta}; \bar{\omega})$$
$$e^{-2\pi i x_{0}/\beta}$$
(14)

$$A^{3}_{\mu}(x_{0}, \vec{z}_{2} + \vec{\delta}; \omega) = -A^{3}_{\mu}(-x_{0}, \vec{z}_{1} - \vec{\delta}; \bar{\omega}) -\frac{\pi}{\beta} \delta_{\mu,0}, \qquad (15)$$

and a gauge transformation, namely

$$A_{\mu}(x_0, \vec{z}_2 + \vec{\delta}; \omega) = -{}^{\mathsf{T}}\!A_{\mu}(-x_0, \vec{z}_1 - \vec{\delta}; \bar{\omega}) \quad (16)$$

with the time-dependent twist gauge transformation

$$\mathsf{T}(x_0) = \exp(-\pi i \frac{x_0}{\beta} \sigma_3). \tag{17}$$

This gauge transformation is nonperiodic, $T(\beta) = -1_2$ (but acts in the adjoint representation).

The Polyakov loop values inside the dyons are obtained from $\tilde{\chi}(\vec{x} = \vec{z}_{1,2} + \delta) = \mathcal{O}(\delta^2)$ and

$$\phi(\vec{x} = \vec{z}_1 + \delta) = \frac{2d}{\beta/4\pi\bar{\omega} - \delta_3 + \mathcal{O}(\delta^2)}, \quad (18)$$

$$\phi(\vec{x} = \vec{z}_2 + \delta) = \frac{2a}{\beta/4\pi\omega + \delta_3 + \mathcal{O}(\delta^2)}, \quad (19)$$

which results in

$$A_0(\vec{z}_1) = -\frac{\pi}{\beta}\sigma_3 \qquad \mathcal{P}(\vec{z}_1) = -1_2, \qquad (20)$$

$$A_0(\vec{z}_2) = 0 \qquad \qquad \mathcal{P}(\vec{z}_2) = +1_2.$$
 (21)

Actually, the gauge field around \vec{z}_2 is that of a static magnetic monopole with the Higgs field Φ identified with A_0 through dimensional reduction. Indeed, it vanishes at the core according to (21) and approaches the "vacuum expectation value" $|\Phi| = 2\pi\omega/\beta$ away from the core. Accordingly, $D_i\Phi$ is identified with $D_iA_0 = F_{i0} = E_i$, and the Bogomolnyi equation with the selfduality equation.

The gauge field around $\vec{z_1}$ is that of a twisted monopole, i.e. a monopole gauge rotated with T. The corresponding Higgs field is obtained from that of a static monopole by the same T, transforming in the adjoint representation. Therefore, the Higgs field Φ of the twisted monopole agrees with the gauge field A_0 apart from the inhomogeneous term in Eq. (15). Φ vanishes at the core, too, and approaches the vacuum expectation value $2\pi\bar{\omega}/\beta$.

The electric and magnetic charges, as measured in the Φ direction through the 't Hooft field strength tensor, are equal and the same for both dyons. This is consistent with the fact that selfdual configurations fulfilling the BPS bound must have positive magnetic charge.

These fields are in some unusual gauge: around the dyon cores the Higgs field has the hedgehog form $\Phi^a \sim (\vec{x} - \vec{z}_{1,2})_a$ which is called the radial gauge. Far away from the dyons the Higgs field Φ becomes diagonal up to exponentially small corrections. Indeed, if one neglects the exponentially small $\tilde{\chi}$'s of (10) and (13) and replaces the hyperbolic cotangent by 1 in the denominator of (9) and (12), this would be the so-called unitary gauge with diagonal Higgs field and a Dirac string singularity (along the line connecting the dyons). Far away from the caloron's dyons, however, the "hedgehog" Φ is not "combed" compeletely and there is no need for a singularity⁸. In other

⁷ The twist can be formulated in a gauge-invariant way by field strength correlators between points connected by Schwinger lines [25].

⁸ In contrast, the gauge field A_4 written down in Sect. IIA of [9] is diagonal and A_{φ} has a singularity at the x_3 -axis.

words the covering of the color space happens in an exponentially small but finite solid angle.

More precisely, the Higgs field Φ approaches $-2\pi\omega\sigma_3/\beta$ and $+2\pi\bar{\omega}\sigma_3/\beta$ away from the static and twisting dyon, respectively, for almost all directions. These values differ by $\pi\sigma_3/\beta$, and hence the corresponding A_0 's can be glued together (apart from a gauge singularity at the origin). Moreover, in A_0 the leading far field corrections to the asymptotic value, namely monopole terms, are of opposite sign w.r.t. the fixed color direction σ_3 and therefore do not induce a net winding number in the asymptotic Polyakov loop. Hence the holonomy is independent of the direction.

We remind the reader that this subsection has been dealing with the limit of well-separated dyons, i.e. all formulae are correct up to exponential corrections in β/d and algebraic ones in δ/d .

C. Discretization

In order perform the necessary gauge transformations or diagonalizations of the Laplace operator in numerical form we translate the caloron solutions – and later caloron gas configurations – into lattice configurations. For a space-time grid (with a temporal extent $N_0 = 8$ and spatial sizes of $N_i = 48, \ldots, 80$, see specifications later) we compute the links $U_{\mu}(x)$ as path-ordered exponentials of the gauge field $A_{\mu}(x)$ (for single-caloron solutions given by Eqn. (3)). Practically, the integral

$$U_{\mu}(x) = \mathcal{P} \exp\left(-i \int_{x}^{x+a\hat{\mu}} A_{\mu}(y) dy_{\mu}\right) \qquad (22)$$

is decomposed into at least N = 20 subintervals, for which the exponential (22) is obtained by exponentiation of $iA_{\mu}(\tilde{y})a/N$ with $A_{\mu}(\tilde{y})$ evaluated in the midpoint of the subinterval. These exponential expressions are then multiplied in the required order (from x left to $x + a\hat{\mu}$ right). A necessary condition for the validity of this approximation is that $a/N \ll \rho$ with ρ characterizing the caloron size or a typical caloron size in the multicaloron configurations.

Still this might be not sufficient to ensure that the potential $A_{\mu}(y)$ is reasonably constant within the subinterval of all links and give a converged result. In particular, the gauge field (3) is singular at the origin and has big gradients near the line connecting the dyons, as visualised in Fig. 2 of [26]. Hence we dynamically adjust the number of subintervals N for every link, ensuring that further increasing N would leave unchanged all entries of the resulting link matrix $U_{\mu}(x)$.

The lattice field constructed this way is not strictly periodic in the three spatial directions, but this is not important for the lattices at hand with $N_i \gg N_0$. The action is already very close to $8\pi^2$, the maximal deviation occurs for large calorons ($\omega \gtrsim 0.9\beta$) and is about 15 %. Lateron, we will make heavy use of the lowest Laplacian eigenmodes in the LCG. When computing these modes in the caloron backgrounds we enforce spatial periodicity by hand. In Maximal Center gauges we also consider the caloron gauge field as spatially periodic.

D. Caloron ensembles

The caloron gas configurations considered later in this paper have been created along the lines of Ref. [21]. The four-dimensional center of mass locations of the calorons are sampled randomly as well as the spatial orientation of the "dipole axis" connecting the two dyons and the angle of a global U(1) rotation around the axis σ_3 in color space. The caloron size is sampled from a suitable size distribution $D(\rho, T)$.

The superposition is performed in the so-called algebraic gauge with the same holonomy parameter ω taken for all calorons and anticalorons⁹. Finally, the additive superposition is gauge-rotated into the periodic gauge. Then the field $A_{\mu}(x)$ is periodic in Euclidean time and possesses the required asymptotic holonomy. We have applied cooling to the superpositions in order to ensure spatial periodicity of the gauge field.

In Sect. V we will compare sequences of random caloron gas configurations which differ in nothing else than the global holonomy parameter ω .

III. CENTER VORTICES

To detect center vortices, we will mainly use the Laplacian Center Gauge (LCG) procedure, which can be viewed as a generalization of Direct Maximal Center Gauge (DMCG) with the advantage to avoid the Gribov problem of the latter [27]. We will compare our results to vortices from the maximal center gauges DMCG and IMCG in Sect. IV E.

In LCG one has to compute the two lowest eigenvectors of minus the gauge covariant Laplacian operator in the adjoint representation¹⁰,

$$-\Delta[U^{A}]\phi_{0,1} = \lambda_{0,1}\phi_{0,1}$$
(23)
$$\Delta^{ab}_{xy}[U^{A}] = \frac{1}{a^{2}}\sum_{\mu} \left(U^{A}_{\mu}(x)^{ab}\delta_{x+a\hat{\mu},y} + U^{A}_{\mu}(x-\hat{\mu})^{ba}\delta_{x-a\hat{\mu},y} - 2\delta^{ab}\delta_{xy}\right)$$
(24)
$$a, b = 1, 2, 3,$$

⁹ Superposing (anti)calorons with *different holonomies* would create jumps of A_0 in the transition regions.

¹⁰ We use ϕ with a subindex for the eigenmodes of the Laplacian, not to be confused with the auxiliary function ϕ involved in the caloron gauge field, Eq. (3).

which we do by virtue of the ARPACK package [28].

For the vortex detection, the lowest mode ϕ_0 is rotated to the third color direction, i.e. diagonalised,

$$V\phi_0 = |\phi_0| \,\sigma_3 \,.$$
 (25)

The remaining Abelian freedom of rotations around the third axis, $V \rightarrow vV$ with $v = \exp(i\alpha\sigma_3)$ is fixed (up to center elements) by demanding for ϕ_1 a particular form with vanishing second component and positive first component, respectively,

$$({}^{vV}\phi_1)^{a=2} = 0, \qquad ({}^{vV}\phi_1)^{a=1} > 0.$$
 (26)

Defects of this gauge fixing procedure appear when ϕ_0 and ϕ_1 are collinear, because then the Abelian freedom parametrised by v remains unfixed. In [27] it was shown, that the points x, where $\phi_0(x)$ and $\phi_1(x)$ are collinear, define the generically two-dimensional vortex surface, as the Wilson loops in perpendicular planes take center elements. This includes points x, where ϕ_0 vanishes, $\phi_0(x) = 0$, which define monopole worldlines in the Laplacian Abelian Gauge (LAG) [29].

We detect the center vortices in LCG with the help of a topological argument: after having diagonalised ϕ_0 by virtue of V, Eq. (25), the question whether ϕ_0 and ϕ_1 are collinear amounts to ${}^V\!\phi_1$ being diagonal too, i.e. having zero first and second component. We therefore inspect each plaquette, take all four corners and consider the projections of ${}^V\!\phi_1$ taken in these points onto the (σ_1, σ_2) plane, see Fig. 2.

By assuming continuity¹¹ of the field $V\phi_1$ (more precisely, its (σ_1, σ_2) -projection) between the lattice sites of this plaquette, we can easily assign a winding number to it. By normalization of the two-dimensional arrows this is actually a discretization of a mapping from a circle in coordinate space to a circle in color space. In the continuum this could give rise to any integer winding number, while with four discretization points the winding number can only take values $\{-1, 0, 1\}$. This winding number can easily be computed by adding the angles between the two-dimensional vectors on neighbouring sites.

A nontrivial winding number around the plaquette implies that the (σ_1, σ_2) -components of ${}^V \phi_1$ have a zero point inside the plaquette, which in turn means that the two eigenvectors are there collinear in color space. In this case we can declare the midpoint of that plaquette belonging to the vortex surface. The vortex surface is a two-dimensional closed surface formed by the plaquettes of the dual lattice. The plaquettes of the dual lattice are orthogonal to and shifted by a/2 in all directions relative to the plaquettes of the original lattice.

At face value the above procedure is plagued by points where the lowest eigenvector ϕ_0 is close to the negative

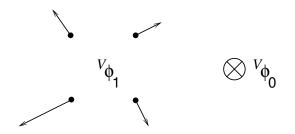


FIG. 2: The topological argument to detect vortices on a given plaquette: The transverse components of the first excited mode ϕ_1 to the direction of the lowest mode ϕ_0 (after both have been gauge transformed by V) are plotted for the four sites of a plaquette. The configuration shown here has a nonvanishing winding number, which implies that the two eigenvectors are collinear in color space somewhere inside the plaquette.

 σ_3 -direction. Such situations are inevitable when ϕ_0 has a hedgehog behavior around one of its zeroes, i.e. for monopoles in the LAG. Then the diagonalising gauge transformation V changes drastically in space. The corresponding transformed first excited mode ${}^V\phi_1$ may give artificial winding numbers and thus unphysical vortices if we insist on the continuity assumption in this case.

Actually, to detect vortices, the lowest eigenvector can be fixed to any color direction [27], i.e. to different directions on different plaquettes. Using this we rotate ϕ_0 plaquette by plaquette to the direction of the average $\bar{\phi}_0$ over the four corners of the plaquette. This gauge rotation is in most cases a small rotation. Afterwards we inspect ϕ_1 's color components perpendicular to the average direction (this can be done by inspecting $V\phi_1$ in the (σ_1, σ_2) -plane after diagonalising the four-site averaged lowest eigenvector, the resulting gauge transformation now changes only mildly throughout the four sites of the plaquette).

Note that the winding number changes sign under $\phi_0 \rightarrow -\phi_0$, but not under $\phi_1 \rightarrow -\phi_1$ (both changes of sign do not change the fact that these fields are eigenmodes of the Laplacian). Hence the global signs of ϕ_0 , ϕ_1 and also the signs of the winding numbers are ambiguous.

IV. VORTICES IN INDIVIDUAL CALORONS

The following results are obtained for single calorons discretized on space-time lattices with $N_0 = 8$ (meaning that our lattice spacing is $a = \beta/8$) and $N_1 = N_2 = 48$, $N_3 = 80$ or $N_1 = N_2 = N_3 = 64$ points.

For the LCG vortices we have to take an ambiguity into account, namely the dependence of the adjoint Laplacian spectrum on the lattice discretization, in particular the ratio $N_3/N_{1,2}$. From experience we can summarize that the lowest adjoint eigenmode ϕ_0 is rather independent of that "aspect ratio". The first excited mode ϕ_1 depends on it in the following way, cf. Fig. 3: for large $N_3/N_{1,2}$

¹¹ The continuity assumption underlies all attempts to measure topological objects on lattices. For semiclassical objects it is certainly justified.

sitive to the periodic boundary conditions¹². Localised bound states, on the contary, should not depend much on the discretization.

8

Indeed, the absolute values and degeneracies of the eigenvalues can be understood by mimicking the caloron with constant links,

$$U_0 = \exp(2\pi i\omega\sigma_3/N_0), \quad U_i = 1_2,$$
 (27)

that reproduce the holonomy (and have zero action). For Laplacian modes in the fundamental representation this approximation was shown to be useful in [31].

In this free-field configuration the eigenmodes are waves proportional to $\prod_{\mu} \exp(2\pi i n_{\mu} x_{\mu}/N_{\mu} a)$ with integer n_{μ} . At nontrivial holonomies and on our lattices with $N_0 \ll N_{1,2} \le N_3$ one can easily convince oneself, that the lowest part of the spectrum is formed by modes in the third color direction, $\phi \sim \sigma_3$, which do not depend on x_0 , $n_0 = 0$. The eigenvalues are then given by trigonometric functions of $2\pi n_i/N_i$, which for large N_i can be well approximated by

$$\lambda \simeq \frac{1}{a^2} \sum_{i} \left(2\pi \frac{n_i}{N_i} \right)^2 \quad (\text{lowest } \lambda) \,. \tag{28}$$

In other words, a wave in the *i*th direction contributes n_i^2 "quanta" of $(2\pi/N_i)^2$ to the eigenvalue. The lowest eigenvalue in this approximation is always zero. This fits our numerical findings quite well, see Fig. 3.

In the asymmetric case, $N_3 = 80$, $N_{1,2} = 48$ obviously the "cheapest excitation" is a wave along the x_3 -axis (connecting the dyons), i.e. $n_3 = \pm 1$. This gives a doublet, which in the presence of the caloron is split into two lines, see Fig. 3 top, the first excited mode is thus a singlet (the next modes are those with nontrivial $n_1 = \pm 1$ or $n_2 = \pm 1$ forming an approximate quartet and so on).

In the symmetric case, $N_i = 64$, on the other hand, excitations along all x_i give equal energy contribution. For the excited modes this gives a sextet, which is again split by the caloron, see Fig. 3 bottom. It turns out that the first excited mode remains two-fold degenerate. The eigenmodes are close to combinations of waves with nontrivial $n_1 = \pm 1$ and with nontrivial $n_2 = \pm 1$, reflecting the calorons' axial symmetry around the x_3 -axis.

This finally explains the different spectra and different shape of the eigenmodes on the different lattices.

FIG. 3: The lowest 30 eigenvalues of the adjoint Laplacian operator for a caloron with $\omega = 0.12$ and $\rho = 0.7\beta$ discretized on $8 \times 48^2 \times 80$ (top left) and $8 \times 64^2 \times 64$ (bottom left). Two-fold degeneracies are plotted as bold lines (and some eigenvalues have been slightly shifted to be distinguishable at this resolution). For comparison we plotted in the right panels the free spectra on the same lattices marking their degeneracies by numbers. The lowest singlets on the rhs. always belong to the eigenvalue $\lambda = 0$.

the first excited mode ϕ_1 is a singlet, whereas for intermediate and small $N_3/N_{1,2}$ it is a doublet.

This ambiguity reflects the fact that we are forcing states of a continuous spectrum into a finite volume, which – like waves in a potential well – are then sen-

¹² A similar effect has been observed in Fig. 1 of [30], where the adjoint modes in the background of an instanton over the four-sphere have been shown to depend on the radius of the sphere.

As it turns out, away from the dyons the lowest mode ϕ_0 becomes diagonal¹³ and constant, for normalisability reasons it is then approximately $(0, 0, 1/\sqrt{\text{Vol}})^T$ with $\text{Vol} = N_0 N_1 N_2 N_3$.

Near each dyon core we find a zero of the third component of the lowest mode, $\phi_0^{a=3}$, see Fig. 4 top panel. Together with the first and second component being very small on the whole x_3 -axis, we expect zeroes in the modulus $|\phi_0|$ at the constituent dyons, which means that the dyons are LAG-monopoles, cf. Fig. 3 in [18] and Fig. 10 in [31].

Such zeroes can be unambiguously detected by a winding number on lattice cubes similar to that of Sect. III. As a result we find almost static LAG-monopole world-

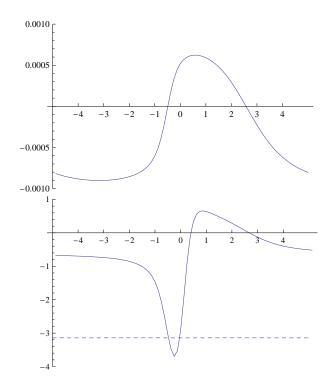


FIG. 4: Top: The third component of the lowest mode, $\phi_0^{a=3}$, along the x_3 -axis (in units of β at $x_0 = \beta/2$) for a caloron with intermediate holonomy $\omega = 0.1$ and size $\rho = 1.0$ discretized on a $8 \times 48^2 \times 80$ lattice. The dyons have x_3 -locations -0.63β and 2.51β . Note that for that lattice $1/\sqrt{\text{Vol}} = 0.00082$, a value that is indeed taken on by the lowest mode far away from the dyons. The other components $\phi_0^{a=1,2}$ are found to be of order 10^{-8} [not shown]. Bottom: the gauge field $A_0^{a=3}$ (in units of inverse β), which is related to the Higgs field Φ used to explain the behaviour of the lowest mode around the dyons (see text). Note that A_0^3 takes the value $-\pi/\beta$ near the twisting dyon.

lines for large calorons at the locations of their dyons, while monopole loops around the caloron center of mass are seen for small calorons (with $\rho \leq 0.5$, where the action density is strongly time-dependent as well), see Fig. 5. Note that these locations are part of the LCG vortex surface by definition. Similar monopole worldlines have been obtained in the MAG [8, 32]. Adjoint fermionic zero modes, on the other hand, detect the constituent dyons by maxima [33].

The lowest mode also reflects the twist of the caloron: the first and second component of ϕ_0 near the dyon core are either static or rotate once with time x_0 evolving from 0 to β . Fig. 6 shows this for the lowest mode as well as for the first excited mode. Our results are essentially equal to Fig. 9 of [31], just with a resolution of $N_0 = 8$ (instead of $N_0 = 4$) more clearly revealing the sine- and cosine-like behaviours.

In order to understand the behaviour found for the lowest adjoint mode ϕ_0 , we propose to compare it to the Higgs field Φ discussed in Sect. II B. For the static dyon one has from time-independence $D_0\Phi = 0$ and from the equation of motion $D_i(D_i\Phi) = D_iF_{i0} = 0$. Therefore Φ of a single static dyon is a zero mode of the adjoint Laplacian $-\Delta = -D_{\mu}^2$. For the twisting dyon the same equations apply due to the transformation properties of Φ (under T) and the latter is again a zero mode of the Laplacian. These zero modes approach a constant (the vev) asymptotically, so they are normalizable like a plane wave.

Around each dyon core, the lowest adjoint mode ϕ_0 behaves similar to Φ of that dyon: it vanishes at the dyon core, becomes constant and dominated by the third component away from the dyons, it reveals the Taubes twist (around the twisting dyon) and is in the same gauge as Φ . Since the latter are zero modes of $-\Delta$ in the background of isolated dyons, a combination of them is a natural candidate to be the lowest mode of that (non-negative) operator in the caloron background.

The lowest adjoint mode ϕ_0 for calorons with well-

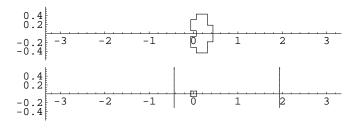


FIG. 5: Zeroes of the lowest adjoint mode, i.e. monopoles in Laplacian Abelian Gauge, in the (x_0, x_3) -plane (both in units of β , x_3 horizontally, at $x_1 = x_2 = 0$) for calorons of holonomy $\omega = 0.1$ and sizes $\rho = 0.5\beta$ (upper panel, $\vec{z}_1 =$ (0, 0, -0.16), $\vec{z}_2 = (0, 0, 0.63)$) and $\rho = 0.9\beta$ (lower panel, $\vec{z}_1 = (0, 0, -0.51)$, $\vec{z}_2 = (0, 0, 2.04)$). At the origin a closed monopole wordline of minimal size occurs, which we ascribe to the gauge singularity in the caloron gauge field.

¹³ The third direction in color space is distinguished by our (gauge) choice of the holonomy, Eqn. (2).

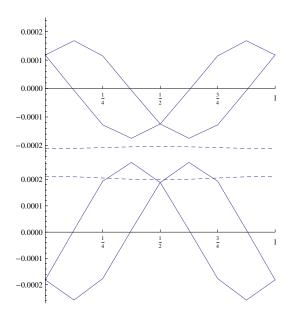


FIG. 6: The twist of the caloron gauge field reflected in the behaviour of the adjoint Laplacian modes. Shown are the individual color components of the lowest mode (top) and the first excited mode (bottom) as a function of time x_0 in the vicinity of the twisting dyon at \vec{z}_1 . The dashed curve depicts the (almost constant) third color component. The corresponding plots in the vicinity of the static dyon would simply show static lines.

separated dyons is therefore best described in the following way, cf. Fig. 4: Around the static dyon at \vec{z}_2 one has $\phi_0 \sim \Phi = A_0$, where the proportionality constant of course disappears from the eigenvalue equation (23), but is approximately given by the normalization: $|\phi_0| \rightarrow (0,0,1/\sqrt{\text{Vol}})^T$. Around the twisting dyon at \vec{z}_1 , one has to compensate for the inhomogeneous term $\phi_0 \sim \Phi = A_0 + \sigma_3 (\pi/\beta)$ (cf. eqn. (15)). The proportionality constant there turns out to be negative, such that the lowest mode is able to interpolate between these shapes with a rather mild variation throughout the remaining space, see Fig. 4 upper panel.

B. Dyon charge induced vortex

In the following we present and discuss one part of the calorons' vortex that is caused by the magnetic charge of constituent dyons. Our findings are summarized schematically in Figs. 7 and 9.

The ambiguity of the first excited mode ϕ_1 of the adjoint Laplacian influences this part of the vortex most such that we have to discuss the singlet and doublet cases separately. We find that for the singlet ϕ_1 , e.g. for $N_3/N_{1,2} = 80/48$, the vortex consists of the whole (x_0, x_3) -plane at $x_1 = x_2 = 0$ only, see Figs. 7 and 8. Hence this part of the vortex is space-time like. It includes the LAG-monopole worldlines, which are either two open (straight) lines or form one closed loop in that

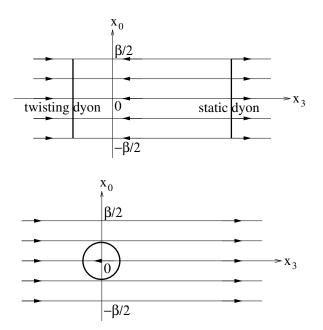


FIG. 7: The dyon charge induced part of the vortex in case the first excited mode is a singlet: for a large caloron (top) and for a small caloron (bottom), shown schematically in the plane $x_1 = x_2 = 0$.

plane. In other words, the space-time vortex connects the dyons once through the center of mass of the caloron and once through the periodic spatial boundary of the lattice.

The magnetic flux (measured through the winding number as described in Sect. III) at every time slice points into the $\pm x_3$ -direction. Its sign changes at the

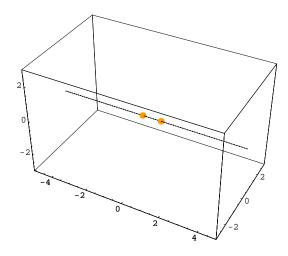


FIG. 8: The dyon charge induced part of the vortex from the singlet first excited mode as measured in a caloron with holonomy $\omega = 0.25$ and $\rho = 0.6\beta$ in a time slice. The outcome is identical to the x_3 -axis and the same for all time slices. The dots denote points on the vortex (lines along x_0) where the flux changes, i.e. the LAG-monopoles.

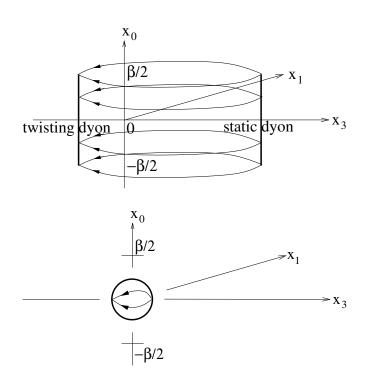


FIG. 9: The dyon charge induced part of the vortex from the doublet first excited mode for a large caloron (top) and for a small (bottom) caloron schematically at $x_2 = 0$.

dyons as indicated by $\operatorname{arrows}^{14}$ in Fig. 7. The flux is always pointing towards the twisting dyon.

Independently of the flux one can investigate the alignment between the lowest and first excited mode. It changes from parallel¹⁵ to antiparallel near the static dyon, because the lowest mode ϕ_0 vanishes (i.e. the dyon is a LAG-monopole) [27]. In addition we find two other important facts not mentioned in [27]: the alignment does not change at the twisting dyon since both modes ϕ_0 and ϕ_1 vanish there and it changes at some other locations outside of the calorons' dyons because ϕ_1 has another zero there [not shown].

For the doublet excited mode, i.e. at smaller $N_3/N_{1,2} = 64/64$, the dyon charge induced vortex is slightly different: again it connects the dyons, but now (for a fixed time) via two lines in the "interior" of the caloron, passing near the center of mass, see Figs. 9 and 10. These lines exist for all times for which the monopole worldline exists, that is for all times if the caloron is large and for some subinterval of x_0 if the caloron is small (and the monopole worldline is a closed loop existing during the

subinterval).

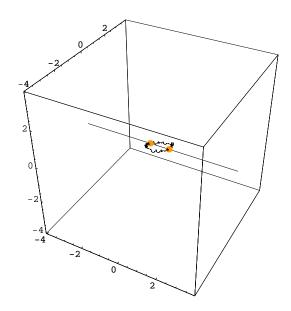


FIG. 10: The dyon charge induced part of the vortex from the doublet first excited state as measured in a caloron with holonomy $\omega = 0.25$ and $\rho = 0.6\beta$ (same as in Fig. 8) at a fixed time slice. Like in Fig. 8 the dots denote points on the vortex where the flux changes. The x_3 -axis has been added to guide the eye, it is not part of the vortex surface here.

These two vortex surfaces spread away from the x_3 -axis which connects the dyons. The axial symmetry around this axis is seemingly broken. However, using other linear combinations of the doublet in the role of the first excited mode (keeping the lowest one) in the procedure of center projection, the vortex surface is rotated around the x_3 axis. The situation is very similar to the "breaking" of spherical symmetry in the hydrogen atom by choosing a state of particular quantum number m out of a multiplet with fixed angular momentum l.

The magnetic flux flips at the dyons, just like in the case with singlet ϕ_1 .

Notice that these vortices are predominantly spacetime like, but have parts that are purely spatial, in particular for small calorons, namely at minimal and maximal x_0 of the dyon charge induced vortex surface (and at other locations in addition, when the smooth continuum surface is approximated by plaquettes).

C. Twist-induced vortex

In this section we will discuss the second part of the LCG vortex surfaces we found for individual calorons. We start again by discussing the singlet case. The twist-induced vortex in the singlet case appears at a fixed time slice and hence is a purely spatial vortex. In contrast to the space-time part, this vortex surface does not contain the monopole/dyon worldlines. Hence it is not obvious that this part of the vortex structure is caused by them.

¹⁴ We have fixed the ambiguity in the winding number described in Sect. III by fixing the asymptotic behaviour of the lowest mode.

¹⁵ In itself, calling ϕ_0 and ϕ_1 parallel is ambiguous as that changes when one of these eigenfunctions is multiplied by -1. The *transition* from parallel to antiparallel or vice versa, however, is an unambiguous statement.

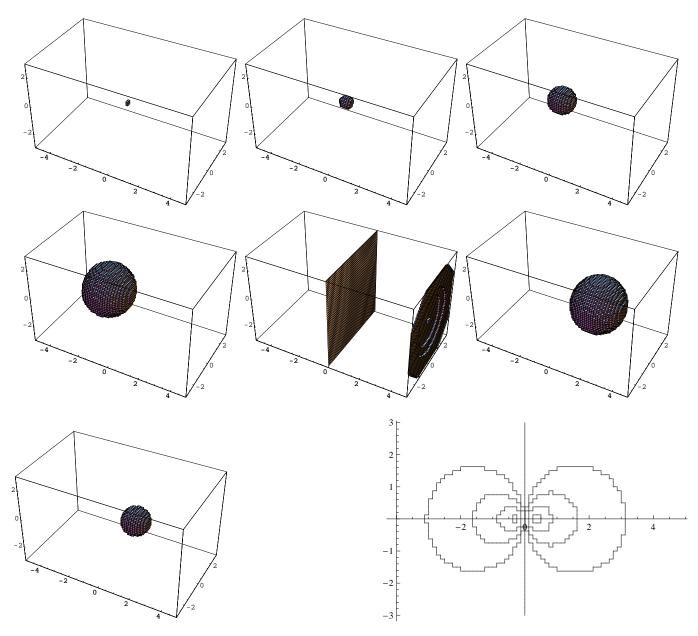


FIG. 11: Twist-induced part of the vortex ("bubble") from singlet first excited modes for calorons of size $\rho = 0.6\beta$ and holonomies from left to right: $\omega = 0.1, 0.12, 0.16$ (upper row) $\omega = 0.2, 0.25, 0.3$ (middle row) and $\omega = 0.34$ (lower row, left panel). The plot in the lower right panel summarises the results for $\omega = 0.1, 0.12, 0.16, 0.2, 0.25, 0.3, 0.34$, at $x_1 = 0$, i.e. the bubbles are cut to circles. The plane near the boundary in the $\omega = 0.25$ picture is an artifact caused by periodic boundary conditions.

The properties of this spatial vortex depend strongly on the holonomy, which will be very important for the percolation of vortices in caloron ensembles in Sect. V.

In short, our finding is that the twist-induced part of the vortex is a closed surface around the twisting dyon as long as the holonomy parameter is $\omega < 1/4$, and becomes a closed surface around the static dyon for $\omega > 1/4$, we will refer to these surfaces as "bubbles". For maximal nontrivial holonomy $\omega = 1/4$ the vortex is the $x_3 = 0$ plane, i.e. the midplane perpendicular to the axis connecting the dyons, we will refer to it as "degenerate bubble".

The bubble depends on the holonomy ω as shown in Fig. 11. For two complementary holonomies $\omega = \omega_0$ and $\omega = \frac{1}{2} - \omega_0$ the bubbles are of same shape just reflected at the origin, thus one of them encloses the static dyon and another encloses the twisting dyon. This is to be expected from the symmetry of the underlying calorons. In the limit of $\omega \to 1/4$ the bubbles grow to become a flat plane which enables to turn over to the other dyon.

In our $\omega = 0.25$ data we find another piece of the vortex near the boundary of the lattice, see Fig. 11. It is an

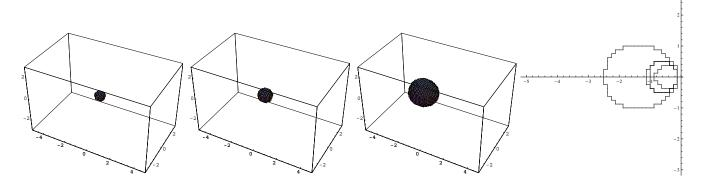


FIG. 12: Spatial part of the vortex ("bubble") for calorons of fixed intermediate holonomy $\omega = 0.12$ and sizes from left to right: $\rho = 0.6\beta$, 0.7β , 0.9β . The panel on the very right shows a summary of the bubbles for $\rho = 0.6\beta$, 0.7β , 0.8β , 0.9β at $x_1 = 0$. That the bubble for $\rho = 0.9\beta$ is much bigger than that for $\rho = 0.7\beta$, 0.8β is probably a finite volume effect. For small sizes ρ (and also in the limiting cases of holonomy ω close to the trivial values 0 and 1/2) we have met difficulties in resolving the corresponding small bubbles in the lattice dicretization.

artefact of the finite periodic volume. Likewise, very large bubbles in our results have deformations since they come close to the boundary of the lattice. The intermediate bubbles shown in these figures are generally free from discretization artefacts and can easily be extrapolated (at least qualitatively) to these limits.

The size of the bubble also depends on the size parameter ρ of the caloron, i.e. the distance between the dyons, as shown in Fig. 12.

The time-coordinate of LCG bubbles in large calorons is always consistent with $x_0 = 0.5\beta$. For small calorons, on the other hand, $x_0 = 0$ is the exclusive time slice: the action density peaks there and the LAG monopoles are circling around it (cf. Fig. 5). However, the bubbles of small calorons are too small to be detected.

In the case of the first excited mode being a doublet, similar bubbles have been found. They also enclose one of the dyons and degenerate to the midplane for $\omega =$ 1/4. Their sizes, however, may be different and they are distributed over several time slices. Considering the collection of all time slices, these fragments add up to full bubbles.

1. Analytic considerations

In the following we present two analytic arguments – relying on the twist – that support the existence of the bubbles (playing the role of spatial vortices) and help to estimate their sizes.

The first one is specific for vortices in LCG. As we have demonstrated in Sect. IV, the lowest mode ϕ_0 twists near the twisting dyon and is static near the static dyon. The same holds for the first excited mode ϕ_1 , see Fig. 6.

Then a topological argument shows that they have to be (anti)parallel somewhere inbetween, cf. Fig. 13. As ϕ_0 , ϕ_1 and the diagonalising gauge transformation V are static around the static dyon, so is $V\phi_1$ and its projection along the third direction (see the right part of Fig. 13). We assume that this projection is nonzero, otherwise the two states are obviously (anti)parallel and the point would belong to the vortex already¹⁶.

In the twisting region called S, the two lowest modes

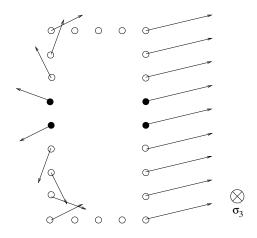


FIG. 13: Behaviour of the nondiagonal elements of V tranformed first excited mode $V\phi_1$ in the twisting region (left) and in the static region (right) with time x_0 evolving upwards. The lattice sites inbetween are indicated only at $x_0 = 0$. On the entire discretised rectangle the field has winding number 1, meaning it contains the twist-induced vortex. More precisely, it is the "plaquette" marked with filled circles that contains the winding (in analogy to Fig. 2) and thus the vortex (in all other plaquettes the field performs a partial winding but then winds back).

 $^{^{16}}$ in particular to the space-time part since then the two modes are (anti)parallel for all x_0

behave like (suppressing arguments \vec{x})

$$\phi_0(x_0) = \mathsf{T}(x_0)\phi_0(x_0 = 0)\mathsf{T}^{\dagger}(x_0) \phi_1(x_0) = \mathsf{T}(x_0)\phi_1(x_0 = 0)\mathsf{T}^{\dagger}(x_0)$$
(29)

with the twisting transformation/rotation from Eq. (17). The time dependence of the diagonalising V can be deduced easily¹⁷,

$$V(x_0) = \mathsf{T}(x_0)V(0)\mathsf{T}^{\dagger}(x_0), \qquad (30)$$

such that

$${}^{V}\phi_{1}(x_{0}) = \mathsf{T}(x_{0}) {}^{V}\phi_{1}(0)\mathsf{T}^{\dagger}(x_{0}).$$
(31)

Again we assume that the two modes are not (anti)parallel at $x_0 = 0$. Then $V\phi_1(0)$ has a nonvanishing component perpendicular to σ_3 . According to Eq. (31) this component then rotates in time x_0 around the third direction (left part of Fig. 13). This immediately implies that there is a space-time "plaquette" (in the sense of Fig. 2, marked in Fig. 13 with filled circles) that contains a point where the two modes are collinear. Notice the similarity of Figs. 13 and 2.

This argument applies to all pairs of points with one point in the twisting region S and one point in the static region (its complement) \overline{S} : on any line connecting the two there exists a point which belongs to the vortex. This results in a closed surface at the boundary between S and \overline{S} (see below). The time-coordinate of this surface is not determined by these considerations.

Our argument can be extended to vortices beyond LCG. For that aim we mimic the caloron gauge field by $A_0 = 0, A_i = 0$ in the static region \bar{S} and $A_0 = -\sigma_3(\pi/\beta), A_i = 0$ in the twisting region S (cf. Eq. (15)) [22]. In this simplified gauge field vortices can be located directly by the definition that -1 Wilson loops are linked with them. Obviously rectangular Wilson loops connecting $(0, \vec{x}_1), (\beta, \vec{x}_1), (\beta, \vec{x}_2), (0, \vec{x}_2)$ and $(0, \vec{x}_1)$ are -1_2 if and only if \vec{x}_1 belongs to S and \vec{x}_2 belongs to \bar{S} (or vice versa). This again predicts spatial vortices at the boundary between the twisting and the static region.

Actually, this argument is exact if one chooses for the points $\vec{x}_{1,2}$ the dyon locations $\vec{z}_{1,2}$: the path ordered exponentials at fixed $\vec{x}_{1,2}$ are the Polyakov loops $\mp 1_2$ and the remaining spatial parts are inverse to each other because of periodicity and cancel. Hence there should always be a spatial vortex between the two dyons.

Thus the twist in the gauge field of the caloron itself gives rise to a spatial vortex. This vortex extends in the two spatial directions perpendicular to lines connecting S and \overline{S} , just like a bubble.

Note that the two arguments above do not work purely within the twisting region or purely within the static region.

 ϵ

It remains to be specified where the boundary between the twisting region S and its complement \bar{S} is. To that end one should consider the competing terms – twisting vs. static – in the relevant function $\tilde{\chi}$, see Eq. (A.3). Actually its derivatives enter the off-diagonal gauge fields, see Eq. (3). In the periodic gauge we have used so far, there is an additional term proportional to $\tilde{\chi}$ itself. To decide whether the static or the twisting part dominates (at a given point) it is better to go over to the algebraic gauge, where this term is absent and where $\tilde{\chi}$ must be replaced by $\chi = \exp(4\pi i \omega x_0/\beta) \tilde{\chi}$ [3]. The two competing terms become

$$e^{4\pi i\omega x_0/\beta} \frac{\sinh(4\pi\bar{\omega}r/\beta)}{\psi r} \equiv f_{\text{static}}$$
 (32)

$$e^{-4\pi i \bar{\omega} x_0 / \beta} \frac{\sinh(4\pi \omega s / \beta)}{\psi s} \equiv f_{\text{twist}}$$
(33)

with ψ given in Eqn. (A.1). Note that the time dependence of these functions still differs by a factor $\exp(2\pi i x_0/\beta)$.

We finally define the twisting region S as where the gradient of f_{twist} dominates

$$|\partial_{\mu} f_{\text{twist}}|^2 \ge |\partial_{\mu} f_{\text{static}}|^2$$
. (34)

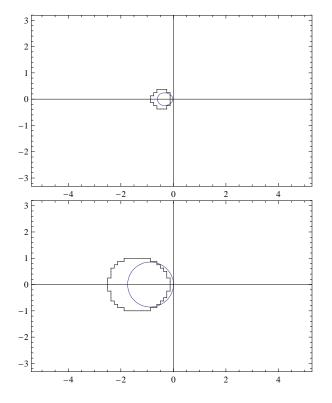


FIG. 14: The bubbles measured for calorons with holonomy $\omega = 0.12$, size $\rho = 0.6\beta$ (top) and $\rho = 0.9\beta$ (bottom) respectively as a function of x_2 (vertically) and x_3 (horizontally) at $x_1 = 0$ compared to the boundary of the twisting region S, the smooth curve computed from the equality in Eq. (34).

 $^{^{17}\,}$ The first factor is necessary, otherwise V is singular around the north pole and nonperiodic.

and its boundary where the equality holds.

In two particular cases this can be determined analytically. For the case of maximally nontrivial holonomy $\omega = \bar{\omega} = 1/4$, the two functions $f_{\text{static,twist}}$ only differ by the arguments r vs. s. Then the boundary of S is obviously r = s, which gives the midplane between the dyons. This indeed amounts to our numerical finding, the degenerate bubble for $\omega = 1/4$.

In the large caloron limit and if we further assume the solutions of the equality in Eq. (34) to obey $\omega r/\beta, \bar{\omega}s/\beta \gg 1$, it is enough to compare in $f_{\text{static,twist}}$ the exponentially large terms in sinh and ψ . This yields for the boundary of S the equation $\bar{\omega}r = \omega s$, which can be worked out to give

$$x_1^2 + x_2^2 + (x_3 - \Omega d)^2 = (\Omega d)^2, \quad \Omega \equiv \frac{2\omega\bar{\omega}}{\omega - \bar{\omega}} \qquad (35)$$

Thus, the boundary of the twisting region S is a sphere with midpoint $(0, 0, \Omega d)$ and radius $|\Omega|d$. This sphere always touches the origin, is centered at negative and positive x_3 for $\omega < 1/4$ and $\omega > 1/4$, respectively, and again degenerates to the midplane of the dyons for maximally nontrivial holonomy $\omega = \bar{\omega} = 1/4$.

In Fig. 14 we compare the boundary of S obtained from the equality in Eq. (34) to the numerically obtained bubbles in LCG for two different values of the caloron parameter ρ . The graphs agree qualitatively.

One could also think of characterising the locations \vec{x} of the twist-induced vortex by a fixed value of the traced Polyakov loop, say tr $\mathcal{P}(\vec{x}) = 0$. This also encloses one of the dyons and becomes the midplane for $\omega = 1/4$. In the large separation limit, however, this surface is that of a single dyon of fixed size set by β and ω (just like the topological density). It does not grow with the separation d, which however seems to be the case for the measured vortices as well as for the boundary of S using the far field limit, Eq. (35). Hence the local Polyakov loop seems not a perfect pointer to the spatial vortex.

D. Intersection and topological charge

To a good approximation the dyon charge induced vortex extends in space and time connecting the dyons twice, whereas the twist induced vortex is purely spatial around one of the dyons. This results in two intersection points generating topological charge as we will describe now.

The notion of topological charge also exists for (singular) vortex sheets. In order to illustrate that let us choose a local coordinate system and denote the two directions perpendicular to the vortex sheet, in which a Wilson loop is -1, by μ and ν . The Wilson loop can be generated by a circular Abelian gauge field decaying with the inverse distance, which generates a gauge field $F_{\mu\nu}$ (the magnetic field, say $B_3 \propto F_{12}$ for a static vortex in the x_3 -direction, is tangential to the vortex, respectively). The corresponding flux is via an Abelian Stokes' Theorem connected to the Wilson loop and is nothing but the winding number used in LCG to detect the vortex.

In order to generate topological charge proportional to $\epsilon^{\mu\nu\rho\sigma}F_{\mu\nu}F_{\rho\sigma}$, the vortex thus needs to "extend in all directions". This is made more precise by the geometric objects called writhe and self-intersection. The relation to the topological charge including example configurations has been worked out for vortices consisting of hypercubes in [34] and for smooth vortices in [35]. The result is that a (self)intersection point – where two branches of the vortex meet such that the combined tangential space is four-dimensional – contributes $\pm 1/2$ to the topological charge. The contribution of the writhe is related to gradients of the vortex' tangential and normal space w.r.t. the two coordinates parametrising the vortex. Two trivial examples are important for vortices in a caloron: a two-dimensional plane as well as a twodimensional sphere embedded in four-dimensional space have no writhe. Since the two parts of our vortex are of these topologies, we immediately conclude that the topological charge of vortices in calorons comes exclusively from intersection points.

We first discuss the position of the intersection points in the singlet case, cf. Fig. 15 top panel. The twist induced bubble occurs at a fixed time slice and so does any intersection point. The dyon induced vortex consists of two static straight lines from one of the dyon to another and therefore intersects the bubble twice on the x_3 -axis.

There are two exceptions to this fact: for small calorons (small ρ) the dyon induced vortex exists in some time slices only and the number of intersection points depends on whether the time-coordinate of the bubble is

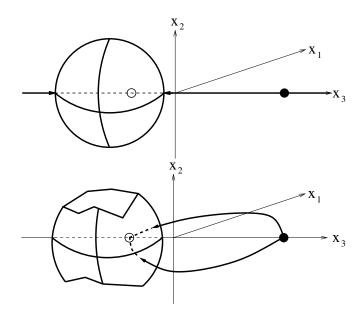


FIG. 15: The intersection of the spatial bubble (at fixed $x_0 = \beta/2$) for $\omega < 1/4$ with the space-time part of the vortex from the singlet (top) and the doublet (bottom) excited mode (in the doublet case the bubble is distributed over several time slices).

within that time-interval (but the bubble is usually too small to detect when ρ is small).

The case of maximal nontrivial holonomy is particular because for the corresponding degenerate bubble there is only one intersection point at the center of mass of the caloron, the other one moved to $x_3 \to \pm \infty$ as $\omega \to 1/4\pm 0$ in infinite volume.

Concerning the sign of the contributions, it is essential that the relative sign of the vortex flux is determined: the magnetic flux of the dyon induced vortex flips at the dyons and hence is of opposite sign at the intersection points on the bubble. One can depict the flux on the bubble by an electric field normal to the bubble (i.e. hedgehog-like). It follows that in LCG the contributions of the intersection points to the topological charge of the vortex are both +1/2.

The vortex in the caloron is thus an example for a general statement, that a non-orientable vortex surface is needed for a nonvanishing total topological charge. In our case the two branches of the dyon charge induced vortex have been glued together at the dyons in a non-orientable way: the magnetic fluxes start or end at the dyons as LAG-monopoles (this construction is impossible for the bubble as the dyons are not located on them). Thus, vortices without monopoles on them possess trivial total topological charge.

In the doublet case with its fragmented bubbles there are still two intersection points (cf. Fig. 15 bottom panel) which again contribute topological charges of +1/2 each.

To sum up this section we have demonstrated that the vortex has unit topological charge like the caloron background gauge field. This result is not completely trivial as there is to our knowledge no general proof that the topological charge from the gauge field persists for its vortex "skeleton" after center projection (P-vortices). Moreover, the topological density of the caloron is not maximal at the two points where the topological density of the vortex is concentrated and the total topological charge of the caloron is split into fractions of 2ω and $2\bar{\omega}$ whereas that of the vortex always comes in equal fractions 1/2 from two intersection points, close to the static dyon if $\omega < 1/4$ and close to the twisting dyon if $\omega > 1/4$.

E. Results from Maximal Center Gauges

We have performed complementary studies of vortices both in the Direct and in the Indirect Maximal Center Gauges (DMCG [36] and IMCG [37], respectively). The DMCG in SU(2) is defined by the maximization of the functional

$$F_{\rm DMCG}[U] = \sum_{\mu,x} ({\rm tr}\,^g U_\mu(x))^2 ,$$
 (36)

with respect to gauge transformations $g(x) \in SU(2)$. $U_{\mu}(x)$ are the lattice links and ${}^{g}U_{\mu}(x) = g^{\dagger}(x)U_{\mu}(x)g(x+\hat{\mu})$ the gauge transformed ones. Maximization of (36) minimizes the distance to center elements and fixes the gauge up to a Z(2) gauge transformations. The corresponding, projected Z(2) links are defined as

$$Z_{\mu}(x) = \operatorname{sign}\left(\operatorname{tr}^{g}U_{\mu}(x)\right) \,. \tag{37}$$

The Gribov copy problem is known to spoil gauges with maximizations such as DMCG. In practice we also applied random SU(2) gauge transformations before maximizing $F_{\rm DMCG}$ and selected the configuration with the largest value of that functional.

The IMCG goes an indirect way. At first, one fixes the maximal Abelian gauge (MAG [38]) by maximizing the functional

$$F_{\text{MAG}}[U] = \sum_{\mu,x} \text{tr} \left({}^g U_\mu(x) \sigma_3 ({}^g U_\mu(x))^{\dagger} \sigma_3\right) , \qquad (38)$$

with respect to gauge transformations $g \in SU(2)$. The MAG minimizes the off-diagonal elements of the links and fixes the gauge up to U(1). Therefore, the following projection to a U(1) gauge field through the phase of the diagonal elements of the links, $\theta_{\mu}(x) = \arg\left(({}^{g}U_{\mu}(x))^{11}\right)$, is not unique. Exploiting the remaining U(1) gauge freedom, which amounts to a shift $\theta_{\mu}(x) \to {}^{\alpha}\theta_{\mu}(x) =$ $-\alpha(x) + \theta_{\mu}(x) + \alpha(x + \hat{\mu})$, one maximize the IMCG functional

$$F_{\rm IMCG}[U] = \sum_{\mu,x} \left(\cos(^{\alpha}\theta_{\mu}(x)) \right)^2 , \qquad (39)$$

that serves the same purpose as F_{DMCG} in (36). Finally, the projected Z(2) gauge links are defined as

$$Z_{\mu}(x) = \operatorname{sign}\left(\cos(^{\alpha}\theta_{\mu}(x))\right) . \tag{40}$$

Finally, the Z(2) links are used to form Z(2) plaquettes. All dual plaquettes of the negative Z(2) plaquettes form closed two dimensional surfaces – the vortex surfaces.

In the background of calorons we tried to confirm both dyon charge induced and twist-induced vortices seen in LCG. In DMCG, the dyon charge induced vortices are observed and the twist induced part splits into several parts in adjacent time slices. Choosing the best among random gauge copies, the dyon charge induced part disappears and the twist-induced vortex bubble occurs at fixed time slice. In both cases, the bubble is much smaller than that found in LCG.

In IMCG, the situation for dyon charge induced vortices is rather stable: we find always a space-time vortex connecting the dyons or better to say the Abelian monopoles representing the dyons in MAG [8, 32]. Similar to the LCG doublet case two vortex lines pass near the center of mass of the caloron. This structure propagates either statically or nonstatically in time, depending on the distance between dyons in the caloron.

Straight lines through the center of mass and through the outer space, as found in the LCG singlet case, were never observed. One can convince oneself, that it is actually impossible to get such vortex structures from Z(2) link configurations.

The situation with twist-induced vortices is unstable, as a rule they do not appear in IMCG. The reason for this could be partially understood in IMCG considerations. Let us consider two gauge equivalent Abelian configurations that generate local Polyakov loops $\frac{1}{2}$ tr $\mathcal{P}(\vec{x}) = \cos(a(\vec{x}))$ and how their temporal links contribute to the Abelian gauge functional $F_{\rm IMCG}$ given in Eq. (39). In the quasi-temporal gauge when all subsequent temporal links are the same, they give a contribution equal to $N_0 \cos(a(\vec{x})/N_0)^2$ to the corresponding part of the functional. When, on the other hand, all but one temporal links are trivial, the contribution is equal to $N_0 - 1 + \cos(a(\vec{x}))^2$. For $\cos(a(\vec{x})) \neq -1$ and for sufficiently large N_0 we have $N_0 \cos(a(\vec{x})/N_0)^2 \simeq$ $N_0 - a(\vec{x})^2 / N_0 > N_0 - \sin(a(\vec{x}))^2$. This means that after maximizing the functional (39) and projecting onto Z(2), we get all temporal links trivial in all points \vec{x} where the Polyakov loop is not equal to -1. So, the twist-induced vortex shrinks to one point where the (untraced) Polyakov loop is equal to -1_2 .

Maximization of the functional (39) is equivalent to the minimization of the functional

$$F[U] = \sum_{\mu,x} \left(\sin(^{\alpha}\theta_{\mu}(x)) \right)^2 \,. \tag{41}$$

If we would replace it by the functional

$$F'[U] = \sum_{\mu,x} \sqrt{(\sin(\alpha \theta_{\mu}(x)))^2}.$$
 (42)

the situation with the Z(2) projected Polyakov loop would change because $N_0 \sqrt{\sin(a(\vec{x})/N_0)^2} > \sqrt{\sin(a(\vec{x}))^2}$ on points where $\cos(a(\vec{x})) < 0$ and now we would have -1_2 temporal links in some time slice and trivial temporal links in all other time slices in the spatial region where the Polyakov loop is negative as well as trivial temporal Z(2) links in all time slices in the region where the Polyakov loop is positive. Numerical studies support the appearance of twist-induced vortex on the boundary where initial Polyakov loop changes the sign from negative to positive.

One may conclude from this section that the Gribov copy problems of DMCG and IMCG persist for the smooth caloron backgrounds. The basic features of the vortices can be reproduced, but for clarity we stick to the vortices obtained in the Laplacian Center gauge.

V. VORTICES IN CALORON ENSEMBLES

In this section we present the vortex content of ensembles of calorons. The generation of the latter has been described in Sect. II D. We superposed 6 calorons and 6 anticalorons with an average size of $\bar{\rho} = 0.6\beta$ on a 8×64^3 lattice.

The most important feature of these ensembles is their holonomy $\mathcal{P}_{\infty} = \exp(2\pi i\omega\sigma_3)$. Under the conjecture mentioned in the introduction we will use $\frac{1}{2} \operatorname{tr} \mathcal{P}_{\infty} = \cos(2\pi\omega)$ as equivalent to the order parameter $\langle \frac{1}{2} \operatorname{tr} \mathcal{P} \rangle$. In particular, caloron ensembles with maximally nontrivial holonomy $\omega = 1/4$ mimic the confined phase with $\langle \frac{1}{2} \operatorname{tr} \mathcal{P} \rangle = 0$.

For each of the holonomy parameters $\omega = \{0.0625, 0.0125, 0.01875, 0.25\}$ we considered one caloron ensemble with otherwise equal parameters. Again we computed the lowest adjoint modes in these backgrounds and used the routines based on winding numbers to detect the LCG vortex content.

In Figs. 16 and 17 we show the space-time part respectively the purely spatial part of the corresponding vortices as a function of the holonomy ω . One can clearly see that with holonomy approaching the confining value 1/4 the vortices grow in size, especially the spatial vortices start to percolate, which will be quantified below.

Fig. 18 shows another view on this property. In these plots we have fixed one of the spatial coordinates to a particular value, such that vortices become line-like or remain surfaces (and may appear to be non-closed, when they actually close through other slices than the fixed one). These plots should be compared to Fig. 7 of Ref. [17], which however does not show a particular vortex configuration, but the authors' interpretation of measurements (in addition, the authors of [17] seem to have overlooked that vortices cut at fixed spatial coordinate still have surface-like parts, i.e. dual plaquettes).

We find that vortices in the deconfined phase tend to align in the time-like direction, while in the confined phase vortices percolate in the spatial directions. We remind the reader that we distinguish the different phases by the values of the holonomy, $\omega \simeq 0$, $\omega \simeq 1/2$ vs. $\omega = 1/4$, and not by different temperatures, which would lead to different caloron density and size distribution.

We start our interpretation of these results by the fact that the caloron background is dilute in the sense that the topological density is well approximated by the sum over the constituent dyons of individual calorons (of course, the long-range $A_{\mu}^{a=3}$ components still "interact" with the short-range $A_{\mu}^{a=1,2}$ components inside other dyon cores). Therefore it is permissible and helpful to interpret the vortices in caloron ensembles as approximate *recombination of vortices from individual calorons* presented in the previous sections.

Indeed, the space-time vortices resemble the dyoninduced vortices which are mostly space-time like and therefore line-like at fixed x_0 . The spatial vortices, on the other hand, resemble the twist-induced bubbles in individual calorons.

Following the recombination interpretation, the bubbles should become larger and larger when the holonomy approaches the confining holonomy $\omega = 1/4$, where they degenerate to flat planes. This is indeed the case in caloron ensembles: towards $\omega = 1/4$ the individual vortices merge to from one big vortex, see also the schematic

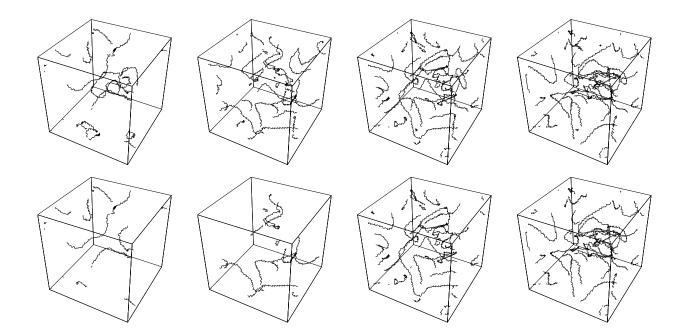


FIG. 16: The space-time part of vortices in caloron ensembles in a fixed time slice. Only the holonomy varies from left to right: $\omega = \{0.0625, 0.0125, 0.01875, 0.25\}$ (from deconfined phase to confined phase). The upper row shows the entire vortex content in each caloron ensemble, the lower row shows the corresponding biggest vortex cluster.

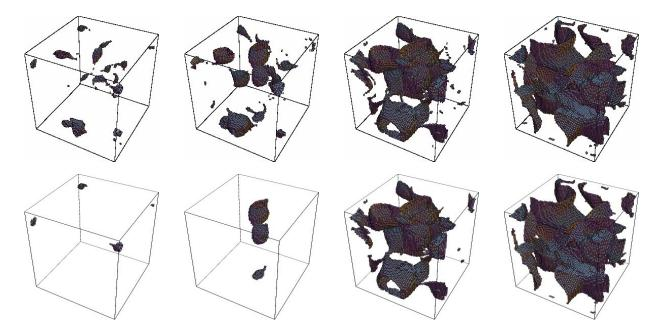


FIG. 17: The spatial part of vortices in the caloron ensembles of Fig. 16 (with the same values of the holonomy ω) summed over all time slices. Again the upper row shows the entire vortex content and the lower row the corresponding biggest vortex cluster.

plot Fig. 7 in [22]. In other words, the maximal nontrivial holonomy has the effect of forcing the spatial vortices to percolate. Consequently the vortices yield exponentially decaying Polyakov loop correlators, the equivalent of the Wilson loop area law at finite temperature (see below). space-time vortices. The dyon-induced vortices in each caloron are either always as large as the lattice (in the singlet case) or are always confined to the interior of the caloron (in the doublet case). This is consistent with the physical picture, that spatial Wilson loops do not change much across the phase transition.

Note also that there is no similar scenario for the



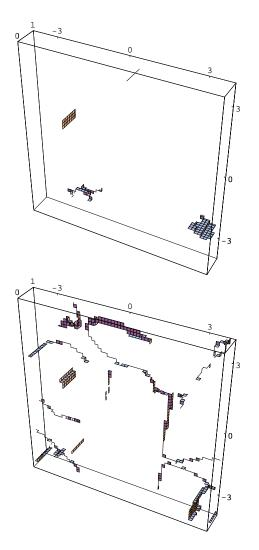


FIG. 18: The vortex content of a caloron ensemble in the deconfined phase (upper panel, mimicked by holonomy $\omega = 0.0625$ close to trivial) and in the confined phase (lower panel, maximal nontrivial holonomy $\omega = 0.25$) in a lattice slice at fixed spatial coordinate. The short direction is x_0 while the other directions are the remaining spatial ones, all given in units of β .

In order to quantify the percolation we measured two observables. The first one concerns the spatial and spacetime extensions of the largest vortices. We have included plots of them in the second row of Figs. 16 and 17, respectively.

For the spatial extension we superpose the purely spatial vortex plaquettes of all time slices in one 3d lattice, whereas for the space-time extension we remove all purely spatial vortex plaquettes. Then we pick the largest connected cluster in the remaining vortex structure.

Table I shows the extension of largest spatial and space-time vortex clusters for different holonomy parameters of otherwise identical caloron ensembles. The spatial-spatial vortex cluster extension changes drasti-

holonomy parameter	0.0625	0.125	0.1875	0.25
space-time extension	47	56	56	56
spatial extension	20	35	56	56

TABLE I: Extensions of the largest vortex cluster (see text) in the caloron ensembles of Figs.16 and 17. Note that the largest extension on a $8 \cdot 64^3$ lattice is $\sqrt{(8/2)^2 + 3 \cdot (32/2)^2} = 55.6$.

cally with the holonomy parameter ω whereas the spacetime one almost keeps to percolate.

The second row in Table I is related to confinement generated by vortices. If center vortices penetrate a Wilson loop with extensions T and L randomly, the probability to find n vortices penetrating the area A = TL is given by the Poisson distribution

$$P_r(n;T,L) = \frac{(pA)^n}{n!} e^{-pA}$$
(43)

where p is the density of (spatial) vortices. The index r characterizes the perfect randomness of this distribution, in order to distinguish it from an arbitrary empirical distribution. The average Wilson loop in such a center configuration is given by an alternating sum

$$\langle W(T,L)\rangle = \sum_{n} (-1)^{n} P(n;T,L)$$
(44)

Obviously, for the Poisson distribution P_r one obtains an area law, $\log \langle W \rangle \propto TL$, with a string tension $\sigma = 2p$.

We explore space-time Wilson loops $\langle W(L,\beta)\rangle$, which amount to Polyakov loop correlators at distance L and probe confinement, as well as purely spatial Wislon loops as a function of their area, $\langle W(L,L')\rangle \equiv \langle W(A = LL')\rangle$. As Fig. 19 clearly shows, the values of $\log \langle W(L,\beta) \rangle$ show a confining linear behaviour (like from random vortices) reaching larger and larger distances L when the holonomy approaches the confinement value $\omega = 1/4$. At the same time the corresponding string tensions also grow by an order of magnitude.

One can also explain the deviation from the confining behaviour in holonomies far from 1/4. The probability $P(2; L, \beta)$ for two vortices penetrating the Wilson loop is found much larger than in the case of Poisson distribution [not shown]. This comes from small bubbles, which very likely penetrate a given rectangular twice.

The behaviour of $\log \langle W(A) \rangle$ on the other hand changes only slightly for different holonomies, see Fig. 20. The corresponding slopes ("string tensions") vary by a factor of approximately 2. For holonomy $\omega = 0.25$ we find an exponential decay stronger than proportional to the area. A quantitative analysis of this effect needs to include suitable caloron densities and size distributions around the critical temperature.

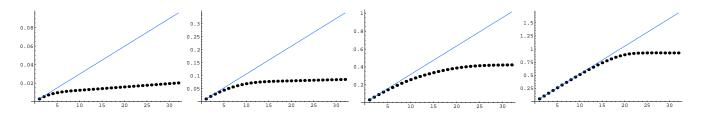


FIG. 19: The observable $-\log \langle W(L,\beta) \rangle$ as a function of L in units of lattice spacing $a = \beta/8$ from vortices in caloron ensembles with holonomies as in Figs. 16 and 17 (from left to right: $\omega = \{0.0625, 0.0125, 0.01875, 0.25\}$). Note the very different scales. Percolating vortices, i.e. random penetrations, would give a linear behavior. The line shown here is a linear extrapolation of the first data point. The caloron vortices follow this line for higher and higher distances L when the holonomy approaches the confinement value 1/4, thus inducing confinement in the Polyakov loop correlator (see text).

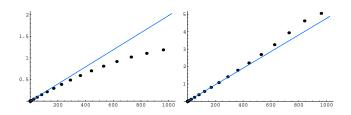


FIG. 20: The observable $-\log \langle W(A) \rangle$ as a function of the area A in lattice units $a^2 = \beta^2/64$ from vortices in caloron ensembles with holonomy parameters $\omega = 0.0625$ (left) and $\omega = 0.25$ (right). Percolating vortices, i.e. random penetrations, would give a linear behavior. The line shown here is a linear extrapolation of the first data point.

VI. SUMMARY AND OUTLOOK

In this paper we have extracted the vortex content of SU(2) calorons and ensembles made of them, mainly with the help of the Laplacian Center Gauge, and studied the properties of the emerging vortices. Our main results are

(1) The constituent dyons of calorons induce zeroes of the lowest adjoint mode and therefore appear as monopoles in the Laplacian Abelian Gauge. The corresponding worldlines are either two static lines or one closed loop for large and small calorons, respectively.

(2) One part of the caloron's vortex surface contains the dyon/monopole worldlines. The vortex changes its flux there (hence the surface should be viewed as non-orientable). These are general properties of LCG vortices. The specific shapes of these dyon-induced vortices depend on the caloron size as well as on the lattice extensions. These vortices are predominantly space-time like.

(3) Another part of the vortex surface consists of a "bubble" around one of the dyons, depending on the holonomy. The bubble degenerates into the midplane of the dyon "molecule" in the case of maximal nontrivial holonomy $\omega = 1/4$. This part is predominantly spatial. We have argued that it is induced by the relative twist

between different dyons in the caloron.

(4) Both parts of the vortex together reproduce the unit topological charge of the caloron by 2 intersection points with contributions 1/2.

(5) In dilute caloron ensembles – that differ only in the holonomy mimicking confined and deconfined phase – the vortices can be described to a good approximation by recombination of vortices from individual calorons. The spatial vortices in ensembles with deconfining holonomies $\omega \simeq 0$ form small bubbles. With the holonomy approaching the confinement value $\omega = 1/4$, the spatial bubbles grow and merge with each other, i.e. they percolate in spatial directions. We have quantified this by the extension of the largest cluster on one hand and by the quark-antiquark potential revealed by the Polyakov loop correlator on the other.

In particular the last finding is in agreement with the (de)confinement mechanism based on the percolation of center vortices.

We postpone a more detailed analysis of this mechanism as well as working out the picture for the more physical case of gauge group SU(3) to a later paper.

Acknowledgements

We are grateful to Michael Müller-Preussker, Stefan Olejnik and Pierre van Baal for useful comments and to Philippe de Forcrand for discussions in an early stage of the project. We also thank Philipp Gerhold for making his code for the generation of caloron ensembles available. FB and BZ have been supported by DFG (BR 2872/4-1) and BM by RFBR grant 09-02-00338-a.

Appendix

A. Caloron gauge fields

Here we give the functions necessary for the gauge fields of calorons [3] including β and their form in the limits described in Sect. II. The first set of two auxiliary

dimensionless functions are

$$\psi = -\cos(2\pi x_0/\beta) + \cosh(4\pi\bar{\omega}r/\beta)\cosh(4\pi\omega s/\beta) + \frac{r^2 + s^2 + d^2}{2rs}\sinh(4\pi\bar{\omega}r/\beta)\sinh(4\pi\omega s/\beta)$$
$$+ d\left(\sinh(4\pi\bar{\omega}r/\beta)\cosh(4\pi\omega s/\beta)\right)$$
(A.1)

$$+d\left(\frac{\sin(4\pi\omega r/\beta)}{r}\cosh(4\pi\omega s/\beta) + \cosh(4\pi\bar{\omega}r/\beta)\frac{\sin(4\pi\omega s/\beta)}{s}\right)$$
(A.1)

$$\hat{\psi} = -\cos(2\pi x_0/\beta) + \cosh(4\pi\bar{\omega}r/\beta)\cosh(4\pi\omega s/\beta) + \frac{r^2 + s^2 - d^2}{2rs}\sinh(4\pi\bar{\omega}r/\beta)\sinh(4\pi\omega s/\beta).$$
(A.2)

We remind the reader that $r = |\vec{x} - \vec{z_1}|$ and $s = |\vec{x} - \vec{z_2}|$ are the distances to the dyon locations and $d = |\vec{z_1} - \vec{z_2}| = \pi \rho^2 / \beta$ is the distance between the dyon locations, the "size of the caloron". The next set of two auxiliary functions entering Eqn. (3) are

$$\phi = \frac{\psi}{\hat{\psi}}, \qquad \tilde{\chi} = \frac{1}{\psi} d \left(\frac{\sinh(4\pi\bar{\omega}r/\beta)}{r} + e^{-2\pi i x_0/\beta} \frac{\sinh(4\pi\omega s/\beta)}{s} \right)$$
(A.3)

For the twist we have analyzed the limit of large size $d \gg \beta$ in Sect. II. For points $\vec{x} = \vec{z}_1 + \vec{\delta}$ near the location of the first dyon, $r = |\vec{\delta}|$ is small and $s = d - \delta_3 + O(\delta^2/d)$ is large. Hence the argument $4\pi\omega s/\beta$ is much larger than 1 (unless trivial holonomy $\omega = 0$) and the hyperbolic functions can be replaced by exponential functions with exponentially small corrections. On the other hand, no manipulations are made in all functions with argument $4\pi\omega r/\beta$, such that we get the exact expressions in terms of the distance r,

$$\psi = e^{4\pi\omega s/\beta} \frac{d}{r} \sinh(4\pi\bar{\omega}r/\beta)$$
(A.4)
$$\hat{\psi} = \frac{1}{2} e^{4\pi\omega s/\beta} \left(\cosh(4\pi\bar{\omega}r/\beta) - \frac{\delta_3}{r} \sinh(4\pi\bar{\omega}r/\beta) \right)$$

The exponentially large prefactors cancel in the functions ϕ and $\tilde{\chi}$:

$$\phi(\vec{x} = \vec{z}_1 + \vec{\delta}) = \frac{2d}{\delta \coth(4\pi\bar{\omega}\delta/\beta) - \delta_3}$$
(A.5)

$$\tilde{\chi}(\vec{x} = \vec{z}_1 + \vec{\delta}) = e^{-2\pi i x_0/\beta} \frac{1}{2d} \frac{\delta}{\sinh(4\pi \bar{\omega} \delta/\beta)}$$
(A.6)

- B. J. Harrington and H. K. Shepard, Phys. Rev. D 17 (1978) 2122.
- [2] K. M. Lee and C. h. Lu, Phys. Rev. D 58 (1998) 025011, hep-th/9802108.
- [3] T. C. Kraan and P. van Baal, Nucl. Phys. B 533 (1998) 627, hep-th/9805168.
- [4] F. Bruckmann, D. Nogradi and P. van Baal, Acta Phys. Polon. B **34** (2003) 5717, hep-th/0309008;
 F. Bruckmann, Eur. Phys. J. ST **152** (2007) 61, 0706.2269 [hep-th];
 D. Diakonov, 0906.2456 [hep-ph].
- [5] P. Y. Boyko et al., Nucl. Phys. B 756 (2006) 71, hep-

where we have replaced r by $|\vec{\delta}|$.

For points $\vec{x} = \vec{z}_2 + \vec{\delta}$ near the location of the second dyon, $s = |\vec{\delta}|$ is small and $r = d + \delta_3 + O(\delta^2/d)$ is large leading to

$$\psi = e^{4\pi\bar{\omega}r/\beta} d \frac{\sinh(4\pi\omega s/\beta)}{s}$$
(A.7)
$$\hat{\psi} = \frac{1}{2} e^{4\pi\bar{\omega}r/\beta} \left(\cosh(4\pi\omega s/\beta) + \frac{\delta_3}{s} \sinh(4\pi\omega s/\beta) \right)$$

and

$$\phi(\vec{x} = \vec{z}_2 + \vec{\delta}) = \frac{2d}{\delta \coth(4\pi\omega\delta/\beta) + \delta_3} \quad (A.8)$$

$$\tilde{\chi}(\vec{x} = \vec{z}_2 + \vec{\delta}) = \frac{1}{2d} \frac{\delta}{\sinh(4\pi\omega\delta/\beta)}$$
(A.9)

lat/0607003;

- V. G. Bornyakov, E. M. Ilgenfritz, B. V. Martemyanov, S. M. Morozov, M. Müller-Preussker and A. I. Veselov, Phys. Rev. D **77** (2008) 074507, 0708.3335 [hep-lat].
- [6] I. Horvath *et al.*, Phys. Rev. D 68 (2003) 114505, heplat/0302009.
- [7] E. M. Ilgenfritz, K. Koller, Y. Koma, G. Schierholz, T. Streuer and V. Weinberg, Phys. Rev. D 76 (2007) 034506, 0705.0018 [hep-lat].
- [8] E. M. Ilgenfritz, B. V. Martemyanov, M. Müller-Preussker and A. I. Veselov, Phys. Rev. D 71 (2005) 034505, hep-lat/0412028.

- [9] D. Diakonov, N. Gromov, V. Petrov and S. Slizovskiy, Phys. Rev. D 70 (2004) 036003, hep-th/0404042.
- [10] T. C. Kraan and P. van Baal, Phys. Lett. B 428 (1998) 268, hep-th/9802049;
 D. Diakonov and N. Gromov, Phys. Rev. D 72 (2005) 025003, hep-th/0502132;
 - D. Nogradi, arXiv:hep-th/0511125;
- [11] M. Garcia Perez, A. Gonzalez-Arroyo, C. Pena and P. van Baal, Phys. Rev. D 60 (1999) 031901, hep-th/9905016.
- [12] V.G. Bornyakov, E.V. Luschevskaya, S.M. Morozov, M.I. Polikarpov, E.-M. Ilgenfritz and M. Müller-Preussker, Phys. Rev. D **79** (2009) 054505, 0807.1980 [hep-lat];
 V.G. Bornyakov, E.-M. Ilgenfritz, B.V. Martemyanov and M. Müller-Preussker, Phys. Rev. D **79** (2009) 034506, 0809.2142 [hep-lat];
 - F. Bruckmann, PoS (CONFINEMENT8) (2008) 179, 0901.0987 [hep-ph].
- [13] D. Diakonov and V. Petrov, Phys. Rev. D 76 (2007) 056001, 0704.3181 [hep-th].
- [14] F. Bruckmann, S. Dinter, E.-M. Ilgenfritz, M. Müller-Preussker and M. Wagner, Phys. Rev. D **79** (2009) 116007, 0903.3075 [hep-ph].
- [15] K. Langfeld, H. Reinhardt and O. Tennert, Phys. Lett. B **419** (1998) 317, hep-lat/9710068;
 M. Engelhardt, K. Langfeld, H. Reinhardt and O. Tennert, Phys. Lett. B **431** (1998) 141, hep-lat/9801030.
- [16] K. Langfeld, O. Tennert, M. Engelhardt and H. Reinhardt, Phys. Lett. B 452 (1999) 301, hep-lat/9805002.
- [17] M. Engelhardt, K. Langfeld, H. Reinhardt and O. Tennert, Phys. Rev. D 61 (2000) 054504, hep-lat/9904004].
- [18] C. Alexandrou, M. D'Elia and P. de Forcrand, Nucl. Phys. Proc. Suppl. 83 (2000) 437, hep-lat/9907028.
- [19] C. Alexandrou, P. de Forcrand and M. D'Elia, Nucl. Phys. A 663 (2000) 1031, hep-lat/9909005;
- H. Reinhardt and T. Tok, Phys. Lett. B 505 (2001) 131.[20] K. Langfeld, H. Reinhardt and A. Schafke, Phys. Lett. B
- **504** (2001) 338, hep-lat/0101010. [21] P. Gerhold, E. M. Ilgenfritz and M. Müller-Preussker,
- Nucl. Phys. B **760** (2007) 1, hep-ph/0607315.
 B. Zhang, F. Bruckmann and E. M. Ilgenfritz, PoS
- **LAT2009** (2009) 235, 0911.0320 [hep-lat]. [23] M. Garcia Perez, A. Gonzalez-Arroyo, A. Montero and
- P. van Baal, JHEP **9906** (1999) 001, hep-lat/9903022.
- [24] H. Reinhardt, Nucl. Phys. B 503 (1997) 505, hep-

th/9702049; C. Ford, U. G. Mitreuter, T. Tok, A. Wipf and J. M. Pawlowski, Annals Phys. **269** (1998) 26, hepth/9802191; O. Jahn and F. Lenz, Phys. Rev. D **58** (1998) 085006, hep-th/9803177.

- [25] E.-M. Ilgenfritz, B. V. Martemyanov, M. Müller-Preussker, S. Shcheredin and A. I. Veselov, Phys. Rev. D 66 (2002) 074503, hep-lat/0206004.
- [26] P. Gerhold, E.-M. Ilgenfritz and M. Müller-Preussker, Nucl. Phys. B 774 (2007) 268, hep-ph/0610426.
- [27] P. de Forcrand and M. Pepe, Nucl. Phys. B 598 (2001) 557, hep-lat/0008016.
- [28] "http://www.caam.rice.edu/software/ARPACK/".
- [29] A. J. van der Sijs, Nucl. Phys. Proc. Suppl. 53 (1997) 535, hep-lat/9608041;
 A. J. van der Sijs, Prog. Theor. Phys. Suppl. 131 (1998) 149, hep-lat/9803001.
- [30] F. Bruckmann, T. Heinzl, T. Vekua and A. Wipf, Nucl. Phys. B **593** (2001) 545, hep-th/0007119.
- [31] F. Bruckmann and E.-M. Ilgenfritz, Phys. Rev. D 72 (2005) 114502, hep-lat/0509020.
- [32] R. C. Brower, D. Chen, J. W. Negele, K. Orginos and C. I. Tan, Nucl. Phys. Proc. Suppl. **73** (1999) 557, heplat/9810009;
 E.-M. Ilgenfritz, B. V. Martemyanov, M. Müller-Preussker and A. I. Veselov, Phys. Rev. D **73** (2006) 094509, hep-lat/0602002.
- [33] M. Garcia Perez, A. Gonzalez-Arroyo and A. Sastre, JHEP 0906 (2009) 065, 0905.0645 [hep-th].
- [34] M. Engelhardt, Nucl. Phys. B 585 (2000) 614, heplat/0004013;
 H. Reinhardt, Nucl. Phys. B 628 (2002) 133, hepth/0112215.
- [35] M. Engelhardt and H. Reinhardt, Nucl. Phys. B 567 (2000) 249, hep-th/9907139;
 F. Bruckmann and M. Engelhardt, Phys. Rev. D 68 (2003) 105011, hep-th/0307219.
- [36] L. Del Debbio, M. Faber, J. Giedt, J. Greensite and S. Olejnik, Phys. Rev. D 58 (1998) 094501, heplat/9801027.
- [37] L. Del Debbio, M. Faber, J. Greensite and S. Olejnik, Phys. Rev. D 55 (1997) 2298, hep-lat/9610005.
- [38] G. 't Hooft, Nucl. Phys. B **190** (1981) 455,
 A. S. Kronfeld, M. L. Laursen, G. Schierholz and
 U. J. Wiese, Phys. Lett. B **198**, 516 (1987).