Maximal width of the separatrix chaotic layer

S.M. Soskin^{1,2,3} and R. Mannella⁴

¹Institute of Semiconductor Physics, National Academy of Sciences of Ukraine, 03028 Kiev, Ukraine

²Abdus Salam ICTP, 34100 Trieste, Italy

³Physics Department, Lancaster University, Lancaster LA1 4YB, UK

⁴Dipartimento di Fisica, Università di Pisa, 56127 Pisa, Italy

The main goal of the paper is to find the absolute maximum of the width of the separatrix chaotic layer as function of the frequency of the time-periodic perturbation of a one-dimensional Hamiltonian system possessing a separatrix, which is one of the major unsolved problems in the theory of separatrix chaos. For a given small amplitude of the perturbation, the width is shown to possess sharp peaks in the range from logarithmically small to moderate frequencies. These peaks are universal, being the consequence of the involvement of the nonlinear resonance dynamics into the separatrix chaotic motion. Developing further the approach introduced in the recent paper by Soskin et al. $(PRE\,77,\,036221\,(2008))$, we derive leading-order asymptotic expressions for the shape of the low-frequency peaks. The maxima of the peaks, including in particular the absolute maximum of the width, are proportional to the perturbation amplitude times either a logarithmically large factor or a numerical, still typically large, factor, depending on the type of system. Thus, our theory predicts that the maximal width of the chaotic layer may be much larger than that predicted by former theories. The theory is verified in simulations. An application to the facilitation of global chaos onset is discussed.

PACS numbers: 05.45.Ac, 05.40.-a, 05.45.Pq.

I. INTRODUCTION

Separatrix chaotic layers (SCLs) play a fundamental role for Hamiltonian chaos and may be important in a broad variety of subjects in physics and astronomy [1, 2, 3, 4, 5, 6, 7, 8, 9, 10, 11]. One of the most important characteristics of the layer is its width in energy or in related quantities. It can be easily found numerically by means of integration of the Hamiltonian equations with a set of initial conditions in the vicinity of the separatrix. But it is important also to be able to find it theoretically. There is a long and rich history of the corresponding studies. The results may be classified as follows.

1. Heuristic analytic results.

Consider a 1D Hamiltonian system perturbed by a weak time-periodic perturbation:

$$H = H_0(p, q) + hV(p, q, t),$$

$$V(p, q, t + 2\pi/\omega_f) = V(p, q, t),$$

$$h \ll 1,$$
(1)

where $H_0(p,q)$ possesses a separatrix and, for the sake of notation compactness, all relevant parameters of H_0 and V, except possibly ω_f , are assumed to be ~ 1 .

There were a few heuristic criteria set by physicists (see e.g. [1, 2, 3, 4, 5, 6]) which gave qualitatively similar results for the SCL width ΔE in terms of energy $E \equiv H_0(p,q)$:

$$\Delta E \equiv \Delta E(\omega_f) \sim \omega_f \delta, \tag{2}$$

$$\delta \equiv h|\epsilon|,$$

$$|\epsilon| \stackrel{<}{\sim} 1 \qquad \text{for } \omega_f \stackrel{<}{\sim} 1,$$

$$|\epsilon| \propto \exp(-a\omega_f) \ll 1 \qquad (a \sim 1) \qquad \text{for } \omega_f \gg 1.$$

The quantity $\delta \equiv h|\epsilon|$ is called the *separatrix split* [5] (see also Eq. (4) below): it determines the maximum distance between the perturbed incoming and outgoing separatrices [1, 2, 3, 4, 5, 6, 7, 8, 9].

It follows from (2) that the maximum of ΔE lies in the frequency range $\omega_f \sim 1$ while the maximum itself is $\sim h$:

$$\Delta E_{\max} \equiv \max_{\omega_f} \{\Delta E(\omega_f)\} \sim h, \qquad \omega_f^{(\max)} \sim 1. \quad (3)$$

2. Mathematical and accurate physical results. Many papers studied the SCL by mathematical and accurate physical methods.

For the range $\omega_f \gg 1$, there were many works studying the separatrix splitting (see the review [8] and references therein) and the SCL width in terms of the normal coordinates (see the review [9] and references therein). Though quantities studied in these works typically differ from those studied by physicists [1, 2, 3, 4, 5, 6], they implicitly confirm the main qualitative conclusion from the heuristic formula (2) in the high frequency range: if $\omega_f \gg 1$ the SCL width is exponentially small.

There were also several works studying the SCL in the opposite (i.e. adiabatic) limit $\omega_f \to 0$: see e.g. [12, 13, 14, 15, 16] and references therein. In the context of the SCL width, it is most important that $\Delta E(\omega_f \to 0) \sim h$ for most of the systems [12, 13, 14]. For a particular class of systems, namely for ac-driven spatially periodic systems (e.g. the ac-driven pendulum), the width of the SCL part above the separatrix diverges in the adiabatic limit [15, 16]: the divergence develops for $\omega_f \ll 1/\ln(1/h)$.

Finally, there is a qualitative estimation of the SCL width for the range $\omega_f \sim 1$ within the Kolmogorov-Arnold-Moser (KAM) theory [9] while the quantitative

estimation within the KAM theory appears to be very difficult for this frequency range [17]. It follows from the results in [9] that the width in this range is of the order of the separatratrix split while the latter is of the order of h.

Thus, from the above results, it could seem to follow that, for all systems except the ac-driven spatially periodic systems, the maximum of the SCL width is $\sim h$ and occurs in the range $\omega_f \sim 1$, quite in agreement with the heuristic result (3). Even for the ac-driven spatially periodic systems, this conclusion could seem to apply to the width of the SCL part below the separatrix, for the whole frequency range, and to the width of the SCL part above the separatrix, for $\omega_f \gtrsim 1/\ln(1/h)$.

3. Numerical evidences of high peaks in $\Delta E(\omega_f)$ and their rough estimates.

The above conclusion does not agree with several numerical studies carried out during the last decade (see e.g. [15, 16, 18, 19, 20, 21, 22, 23]) which have revealed the existence of sharp peaks in $\Delta E(\omega_f)$ in the frequency range $1/\ln(1/h) \stackrel{<}{\sim} \omega_f \stackrel{<}{\sim} 1$ the heights of which greatly exceed h (see also Figs. 2, 3, 5, 6 below). Thus, the peaks represent the general dominant feature of the function $\Delta E(\omega_f)$. The peaks were related by the authors of [18, 19, 20, 21, 22, 23] to the absorption of nonlinear resonances by the SCL. For some partial case, rough analytic estimates for the position and magnitude of the peaks were made in [18, 23].

4. Approach to an accurate description of the peaks.

Accurate analytic estimates for the peaks were lacking. It is explicitly stated in the review [21] that the search for the mechanism of the involvement of resonances into the separatrix chaos and an accurate analytic description of the peaks are being among the most important and challenging tasks in the study of separatrix chaos. The first step towards this accomplishment was done in the recent papers [24, 25], where a new approach to the theoretical treatment of the separatrix chaos for the relevant frequency range was developed and applied to the problem of the onset of global chaos between two close separatrices. An application of the approach to the, more common, single-separatrix cases was only discussed in [24, 25].

The present paper formulates the basic ideas of the approach in terms more general than [24, 25] and, on the basis of this approach, develops the first ever accurate theoretical description of the peaks i.e. of the SCL width as a function of frequency in the range of the maximum of the width, which is the most important range from the physical point of view. In particular, we show that the maximal width of the separatrix chaotic layer may be much larger than it was assumed before. In the latter context, all systems are classified by us into two different types: for systems of type I, the ratio between the maximal width and the perturbation amplitude h logarithmically diverges in the asymptotic limit $h \to 0$ while,

for systems of type II, it asymptotically approaches a *constant* (still large, typically).

Though the form of our treatment differs from typical forms of mathematical theorems in this subject (cf. [8, 9]), the results yield the *exact* leading-order term in the asymptotic expansion of the width in the parameter of smallness $\alpha \equiv 1/\ln(1/h)$. Our theory is in excellent agreement with the results of numerical integration of the equations of motion.

Sec. II describes the basic ideas of the approach. Sec. III presents the classification into two types of systems, using rough estimates. Sec. IV develops the leading-order asymptotic theory for an archetypal example of type I and compares it with the numerical integration of Hamiltonian equations of motion. Sec. V develops the leading-order asymptotic theory for two archetypal examples of type II and compares it with the numerical integration. Next-order corrections are estimated in Sec. VI. Discussion of a few other issues, including in particular an application to the global chaos onset, is presented in Sec. VII. Conclusions are drawn in Sec. VIII.

II. BASIC IDEAS OF THE APPROACH

The new approach, which is developed in [24, 25] and here, may be briefly formulated as the matching between the discrete chaotic dynamics of the separatrix map in the immediate vicinity of the separatrix and the continuous regular-like dynamics of the resonance Hamiltonian beyond the close vicinity of the separatrix. The present section describes the general features of the approach in more details.

The motion near the separatrix may be approximated by the separatrix map (SM) [1, 2, 3, 4, 5, 6, 7, 9, 18, 23, 24, 25, 26]. It was introduced for the first time in [1] and its various modifications were used in many studies afterwards, sometimes being called as the whisker map. It was re-derived in [26] rigorously, as the leading-order approximation of the motion near the separatrix in the asymptotic limit $h \to 0$, and an estimate of the errors was carried out too (see also [9] and references therein).

We remind the main ideas which allow one to introduce the SM [1, 2, 3, 4, 5, 6, 7, 9, 24, 25, 26]. For the sake of simplicity, let us consider a perturbation V that does not depend on the momentum: $V \equiv V(q,t)$. A system with an energy close to the separatrix value spends most of the time in the vicinity of the saddle(s), where the velocity is exponentially small. Differentiating $E \equiv H_0(p,q)$ with respect to time and allowing for the equations of motion of the system (1), we can show that $\dot{E} = \dot{q}\partial V/\partial q \propto \dot{q}$. Thus, the perturbation can significantly change the energy only when the velocity is not small i.e. during the relatively short intervals while the system is away from the saddle(s): these intervals correspond to pulses of velocity as a function of time. Consequently, it is possible to approximate the continuous Hamiltonian dynamics by a discrete dynamics which maps the energy E, the perturbation angle $\varphi \equiv \omega_f t$ and the velocity sign $\sigma \equiv \operatorname{sgn}(\dot{q})$ from pulse to pulse.

The actual form of the SM may vary, depending on the system under study, but its features, relevant in the present context, are similar for all systems. For the sake of clarity, let us consider the explicit case when the separatrix of $H_0(p,q)$ possesses a single saddle and two symmetric loops while $V=q\cos(\omega_f t)$. Then the SM reads [24]:

$$E_{i+1} = E_i + \sigma_i h \epsilon \sin(\varphi_i), \qquad (4)$$

$$\varphi_{i+1} = \varphi_i + \frac{\omega_f \pi (3 - \operatorname{sgn}(E_{i+1} - E_s))}{2\omega(E_{i+1})},$$

$$\sigma_{i+1} = \sigma_i \operatorname{sgn}(E_s - E_{i+1}), \quad |\sigma_i| = 1,$$

$$\epsilon \equiv \epsilon(\omega_f) =$$

$$\operatorname{sgn}\left(\frac{\partial H_0}{\partial p}\Big|_{t \to -\infty}\right) \int_{-\infty}^{\infty} dt \, \frac{\partial H_0}{\partial p}\Big|_{E_s} \sin(\omega_f t),$$

$$E_i \equiv H_0(p, q)|_{t_i - \Delta},$$

$$\varphi_i \equiv \omega_f t_i,$$

$$\sigma_i \equiv \operatorname{sgn}\left(\frac{\partial H_0}{\partial p}\Big|_{t_i}\right),$$

where E_s is the separatrix energy, $\omega(E)$ is the frequency of oscillation with energy E in the unperturbed case (i.e. for h=0), t_i is the instant corresponding to the i-th turning point in the trajectory q(t), and Δ is an arbitrary value from the range of time intervals which greatly exceed the characteristic duration of the velocity pulse while being much smaller than the interval between the subsequent pulses [1, 2, 3, 4, 5, 6, 7, 9, 26].

Consider the two most general ideas of our approach.

1. If a trajectory of the SM includes a state with $E=E_s$ and an arbitrary φ and σ , then this trajectory is chaotic. Indeed, the angle φ of such a state is not correlated with the angle of the state at the previous step of the map, due to the divergence of $\omega^{-1}(E\to E_s)$. Therefore, the angle at the previous step may deviate from a multiple of 2π by an arbitrary value and, hence, the energy of the state at the previous step may deviate from E_s by an arbitrary value within the interval $[-h|\epsilon|, h|\epsilon|]$. The velocity sign σ is not correlated with that at the previous step either [27]. Given that a regular trajectory of the SM cannot include a step where all three variables of the SM change random-like, we conclude that such a trajectory is chaotic.

Though the above arguments appear to be obvious, they may not be considered as a mathematically rigorous proof, so that the statement about the chaotic nature of the SM trajectory which includes any state with $E=E_s$ should be considered as a conjecture supported by the above arguments and by the results of the numerical iteration of the SM. Possibly, the mathematically rigorous proof should involve an analysis of the Lyapunov exponents for the SM (cf. [3]) but this appears to be a technically difficult problem. We emphasize however that the

rigorous proof of the conjecture is not crucial for the validity of the main results of the present paper, namely of the leading terms in the asymptotic expressions describing the peaks of the SCL width as a function of the perturbation frequency. It will be obvious from the next item that in order to derive the leading term it is sufficient to know that the chaotic trajectory does visit areas of the phase space where the energy deviates from the separatrix by values of the order of the separatrix split $\delta \equiv h |\epsilon|$, which is a widely accepted fact [1, 2, 3, 4, 5, 6, 7, 8, 9].

2. As well known [1, 2, 3, 4, 5, 6, 7, 8, 9, 18, 23, 24, 25], at the leading-order approximation the frequency of eigenoscillation as function of the energy near the separatrix is proportional to the reciprocal of the logarithmic factor

$$\omega(E) = \frac{b\pi\omega_0}{\ln\left(\frac{\Delta H}{|E - E_s|}\right)}, \quad b = \frac{3 - \text{sgn}(E - E_s)}{2}, \quad (5)$$
$$|E - E_s| \ll \Delta H \equiv E_s - E_{st},$$

where E_{st} is the energy of the stable states.

Given that the argument of the logarithm is large in the relevant range of E, the function $\omega(E)$ is nearly constant for a substantial variation of the argument. Therefore, as the SM maps the state $(E_0 = E_s, \varphi_0, \sigma_0)$ onto the state with $E = E_1 \equiv E_s + \sigma_0 h \epsilon \sin(\varphi_0)$, the value of $\omega(E)$ for the given $\operatorname{sgn}(\sigma_0 \epsilon \sin(\varphi_0))$ is nearly the same for most of the angles φ_0 (except in the close vicinity of multiples of π), namely

$$\omega(E) \approx \omega_r^{(\pm)}, \qquad (6)$$

$$\omega_r^{(\pm)} \equiv \omega(E_s \pm h), \qquad \operatorname{sgn}(\sigma_0 \epsilon \sin(\varphi_0)) = \pm 1.$$

Moreover, if the deviation of the SM trajectory from the separatrix increases further, $\omega(E)$ remains close to $\omega_r^{(\pm)}$ provided the deviation is not too large, namely if $\ln(|E-E_s|/h) \ll \ln(\Delta H/h)$. If $\omega_f \lesssim \omega_r^{(\pm)}$, then the evolution of the SM (4) may be regular-like for a long time until the energy returns to the close vicinity of the separatrix, where the trajectory is chaotized. Such a behavior is especially pronounced if the perturbation frequency is close to $\omega_r^{(+)}$ or $\omega_r^{(-)}$ or to one of their multiples of relatively low order: the resonance between the perturbation and the eigenoscillation gives rise to an accumulation of energy changes for many steps of the SM, which results in a deviation of E from E_s that greatly exceeds the separatrix split $h|\epsilon|$. Consider a state at the boundary of the SCL. The deviation of energy of such a state from E_s depends on its position at the boundary. In turn, the maximum deviation is a function of ω_f . The latter function possesses the absolute maximum at ω_f close to $\omega_r^{(+)}$ or $\omega_r^{(-)}$ typically [28], for the upper or lower boundary of the SCL respectively. This corresponds to the absorption of the, respectively upper and lower, 1st-order nonlinear resonance by the SCL.

The above intuitive idea has been explicitly confirmed in [24]: it has been shown in the Appendix of [24] that, in the relevant range of energies, the separatrix map can be reduced to the system of two differential equations which are indentical to the equations of motion of the auxiliary resonance Hamiltonian which describes the resonance dynamics in terms of the conventional canonically conjugate slow variables, action I and slow angle $\tilde{\psi} \equiv n\psi - \omega_f t$ where ψ is the angle variable [2, 3, 4, 5, 6, 7] (see Eq. (16) below) while n is the relevant resonance number i.e. the integer number closest to the ratio $\omega_f/\omega_r^{(\pm)}$.

Thus, the result of the matching between the discrete chaotic dynamics of the SM and the continuous regular-like dynamics of the resonance Hamiltonian is the following [24]. After the chaotic trajectory of the SM visits any state on the separatrix, the system transits in one step of the SM to a given upper or lower curve in the $I-\tilde{\psi}$ plane which has been labelled [24] respectively upper or lower generalized separatrix split (GSS) curve [29]:

$$E = E_{GSS}^{(\pm)}(\tilde{\psi}) \equiv E_s \pm \delta |\sin(\tilde{\psi})|, \qquad \delta \equiv h|\epsilon|, \qquad (7)$$

where δ is the conventional separatrix split [5] while ϵ is the amplitude of the Melnikov-like integral defined in Eq. (4) above (cf. [1, 2, 3, 4, 5, 6, 7, 8, 9, 18, 22, 23, 24, 25]), and the angle $\tilde{\psi}$ may take any value from one of the two ranges: either $[0, \pi]$ or $[\pi, 2\pi]$ [30].

After that, because of the closeness of ω_f to the n-th harmonic of $\omega(E)$ in the relevant range of E [31], for a relatively long time the system follows the nonlinear resonance (NR) dynamics (see Eq. (16) below), during which the deviation of the energy from the separatrix value grows, greatly exceeding δ for most of the trajectory. As time goes on, $\tilde{\psi}$ is moving and, at some point, the deviation in energy from the separatrix value begins to decrease. This decrease lasts until the system hits the GSS curve, after which it returns to the separatrix just for one step of the separatrix map. At the separatrix, the slow angle $\tilde{\psi}$ is chaotized, so that a new stage of evolution similar to the one just described occurs, i.e. the nonlinear resonance dynamics starting from the GSS curve with a new (random) value of $\tilde{\psi}$.

Of course, the SM cannot describe the variation of the energy during the velocity pulses (i.e. in between instants relevant to the SM): in some cases this variation can be comparable with the change within the SM dynamics. This additional variation will be taken into account below, where relevant (see Sec. V below).

One might argue that, even for the instants relevant to the SM, the SM describes the original Hamiltonian dynamics only approximately [26] and may therefore miss some fine details of the motion: for example, the above picture does not include small windows of stability on the very separatrix. However these fine details are irrelevant in the present context, in particular the relative portion of the windows of stability on the separatrix apparently vanishes in the asymptotic limit $h \to 0$.

The boundary of the SM chaotic layer is formed by those parts of the SM chaotic trajectory which deviate from the separatrix more than others. As follows from the structure of the chaotic trajectory described above, the upper/lower boundary of the SM chaotic layer is formed in one of the two following ways [24, 25]: 1) if there exists a self-intersecting resonance trajectory (in other words, the resonance separatrix) the lower/upper part of which (i.e. the part situated below/above the self-intersection) touches or intersects the upper/lower GSS curve while the upper/lower part does not, then the upper/lower boundary of the layer is formed by the upper/lower part of this self-intersecting trajectory (Figs. 1(a) and 1(b)); 2) otherwise the boundary is formed by the resonance trajectory tangent to the GSS curve (Fig. 1(c)). It is shown below that, in both cases, the variation of the energy along the resonance trajectory is larger than the separatrix split δ by a logarithmically large factor $\propto \ln(1/h)$. Therefore, over the boundary of the SM chaotic layer the largest deviation of the energy from the separatrix value, $\Delta E_{sm}^{(\pm)}$, may be taken, in the leadingorder approximation, to be equal to the largest variation of the energy along the resonance trajectory forming the boundary, while the latter trajectory can be entirely described within the resonance Hamiltonian formalism.

Finally, we mention in this section that, as obvious from the above description of the boundary, $\Delta E_{sm}^{(\pm)} \equiv \Delta E_{sm}^{(\pm)}(\omega_f)$ possesses a local maximum $\Delta E_{\max,sm}^{(\pm)}$ at ω_f for which the resonance separatrix just touches the corresponding GSS curve (see Fig. 1(a)).

III. ROUGH ESTIMATES. CLASSIFICATION OF SYSTEMS.

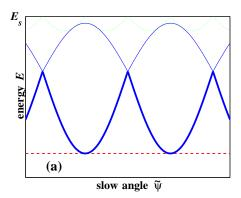
As obvious from Sec. II above, $\Delta E_{\max,sm}^{(\pm)}$ is equal, in the leading order, to the width ΔE_{NR} of the nonlinear resonance which touches the separatrix. Let us make a rough estimate of ΔE_{NR} : it will turn out that it is possible to classify all systems into two different types. With this aim, we expand the perturbation V into a Fourier series in t and a Fourier series in t:

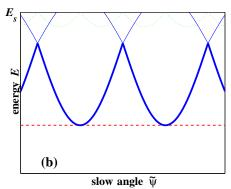
$$V \equiv \frac{1}{2} \sum_{l} V^{(l)}(E, \psi) \exp(-il\omega_f t) + \text{c.c.}$$
$$\equiv \frac{1}{2} \sum_{l,k} V_k^{(l)}(E) \exp(i(k\psi - l\omega_f t)) + \text{c.c.}$$
(8)

As in the standard theory of a nonlinear resonance [2, 3, 4, 5, 6], let us single out the relevant $V_K^{(L)}$ for a given peak, and denote its absolute value by V_0 :

$$V_0(E) \equiv |V_K^{(L)}(E)|.$$
 (9)

Let us now roughly estimate the width of the resonance, using the pendulum approximation of the resonance dynamics [2, 3, 4, 5, 6, 7]:





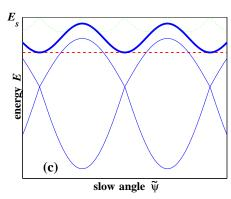


FIG. 1: A schematic figure illustrating the formation of the peak of the function $\Delta E_{sm}^{(-)}(\omega_f)$: (a) $\omega_f = \omega_{\max}$; (b) $\omega_f < \omega_{\max}$; (c) $\omega_f > \omega_{\max}$. The relevant (lower) GSS curve is shown by the dotted line. The relevant trajectories of the resonance Hamiltonian are shown by solid lines. The lower boundary of the layer is marked by a thick solid line: in (a) and (b) the lower boundary is formed by the lower part of the resonance separatrix while, in (c) it is formed by the resonance trajectory tangent to the GSS curve. The dashed line marks, for a given ω_f , the maximal deviation of the lower boundary from the separatrix energy E_s .

$$\Delta E_{NR} \sim \sqrt{\frac{8hV_0\omega_f}{|\mathrm{d}\omega/\mathrm{d}E|}}.$$
 (10)

Of course, this approximation assumes the constancy of $d\omega/dE$ in the resonance range of energies, while it

is not so in our case: $\omega(E) \propto 1/\ln(1/|E-E_s|)$ in the vicinity of the separatrix [1, 2, 3, 4, 5, 6, 7, 9, 18, 22, 23, 24, 25], so that the relevant derivative $|\mathrm{d}\omega/\mathrm{d}E| \sim (\omega_r^{(\pm)})^2/(\omega_0|E-E_s|)$ strongly varies within the resonance range. However, for our rough estimate we may use the maximal value of $|E-E_s|$, which is equal to ΔE_{NR} approximately. If ω_f is of the order of $\omega_r^{(\pm)} \sim \omega_0/\ln(1/h)$, then Eq. (10) reduces to the following rough asymptotic equation for ΔE_{NR} :

$$\Delta E_{NR} \sim V_0(E = E_s \pm \Delta E_{NR}) h \ln(1/h), \quad (11)$$

 $h \to 0.$

The asymptotic solution of Eq. (11) essentially depends on $V_0(E_s \pm \Delta E_{NR})$ as a function of ΔE_{NR} . In this context, all systems can be divided in the following two types.

Type I. The separatrix of the unperturbed system has two or more saddles while the relevant Fourier coefficient $V^{(L)} \equiv V^{(L)}(E,\psi)$ possesses different values on adjacent saddles. Given that, for $E \to E_s$, the system stays most of time near one of the saddles, the coefficient $V^{(L)}(E \to E_s,\psi)$ as a function of ψ is nearly a "square wave": it oscillates between the values at the different saddles. The relevant K is typically odd and, therefore, $V_0(E \to E_s)$ approaches a well defined non-zero value. Substituting it in Eq. (11), we conclude that

$$\Delta E_{NR} \propto h \ln(1/h), \qquad h \to 0.$$
 (12)

Type II. Either (i) the separatrix of the unperturbed system has a *single saddle*, or (ii) it has more than one saddle but the perturbation coefficient $V^{(L)}$ is *identical* for all saddles. Then $V^{(L)}(E \to E_s, \psi)$, as a periodic function of ψ , significantly differs from its value at the saddle(s) only during a small part of the period in ψ : this part is $\sim \omega(E)/\omega_0 \sim 1/\ln(1/|E_s - E|)$. Hence, $V_0(E_s \pm \Delta E_{NR}) \propto 1/\ln(1/\Delta E_{NR})$. Substituting this value in Eq. (11), we conclude that

$$\Delta E_{NR} \propto h, \qquad h \to 0.$$
 (13)

Thus, for systems of type I, the maximal width of the SM chaotic layer is proportional to h times a logarithmically large factor $\propto \ln(1/h)$ while, for systems of type II, it is proportional to h times a numerical factor.

As shown below, the variation of energy in between the instants relevant to the SM is $\sim h$, which thus it is much less than ΔE_{NR} (12) for the systems of type I and it is of the same order of ΔE_{NR} (13) for the systems of type II. Therefore, one may expect that the maximal width of the layer for the original Hamiltonian system (1), $\Delta E^{(\pm)}$, is at least roughly approximated by that for the SM, $\Delta E_{sm}^{(\pm)}$, so that the above classification of systems is relevant to $\Delta E^{(\pm)}$ too. This is confirmed both by the numerical integration of equations of motion of the original Hamiltonian system and by the more accurate theory presented in the next two sections.

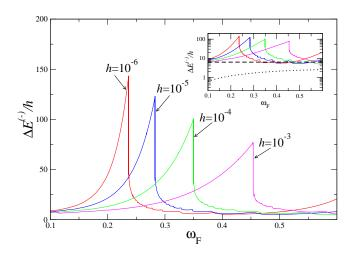


FIG. 2: Computer simulations for the ac driven pendulum (14) (an archetypal example of type I): the deviation $\Delta E^{(-)}$ of the lower boundary of the chaotic layer from the separatrix, normalized by the perturbation amplitude h, as a function of the perturbation frequency ω_f , for various h. The inset presents the same data but in logarithmic vertical scale and with the estimates by the heuristic [4], adiabatic [13] and mathematical moderate-frequency [9] theories: the heuristic estimate is shown by the dotted line [32] while the adiabatic and moderate-frequency estimates are shown by the dashed line [33]. The inset explicitly shows that the simulation results exceed the estimates by the former theories by 1 or 2 orders of magnitude, for a wide range of frequencies.

IV. ASYMPTOTIC THEORY FOR SYSTEMS OF TYPE I.

For the sake of clarity, we consider a concrete example of type I, while the generalization is straightforward.

Let us consider an archetypal example: the ac-driven pendulum (sometimes called as a pendulum subject to a dipole time-periodic perturbation) [4, 15, 16]:

$$H = H_0 + hV,$$

$$H_0 = \frac{p^2}{2} - \cos(q), \qquad V = -q\cos(\omega_f t), \qquad h \ll 1.$$
(14)

Fig. 2 presents the results of computer simulations (i.e. of a numerical integration of the equations of motion) for a few values of h and several values of ω_f . It shows that: 1) the function $\Delta E^{(-)}(\omega_f)$ indeed possesses sharp peaks; their height greatly exceed the estimates by the heuristic [4], adiabatic [13] and mathematical moderate-frequency [9] theories (see the inset); 2) as predicted by the rough estimates in Sec. III, the 1st peak of $\Delta E^{(-)}(\omega_f)$ shifts to smaller values of ω_f while its magnitude grows, as h decreases. Below, we develop the leading-order asymptotic theory and compare it with results of the simulations.

Before moving on, we note that the SM (approximated in the relevant case by the nonlinear resonance dynamics) considers states of the system only at discrete in-

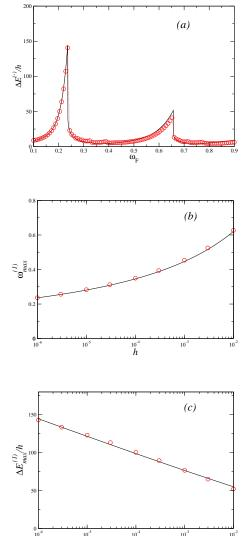


FIG. 3: An archetypal example of type I: ac-driven pendulum (14). Comparison of theory (solid lines) and simulations (circles): (a) the deviation $\Delta E^{(-)}(\omega_f)$ of the lower boundary of the chaotic layer from the separatrix, normalized by the perturbation amplitude h, as a function of the perturbation frequency ω_f , for $h=10^{-6}$; the theory is by Eqs. (26), (31), (32), (38), (39) and (41). (b) the frequency of the 1st maximum in $\Delta E^{(-)}(\omega_f)$ as a function of h; the theory is by Eq. (26). (c) the 1st maximum in $\Delta E^{(-)}(\omega_f)/h$ as a function of h; the theory is by Eqs. (34) and (26).

stants. Apart from the variation of energy within the SM dynamics, the variation of energy in the Hamiltonian system occurs also in between the instants relevant to the SM. Given that $\omega_f \ll 1$, this latter variation may be considered in adiabatic approximation and it is of the order of h [13, 23]. As follows from the rough estimates above and from the accurate consideration below, the variation of energy within the SM dynamics for systems of type I is logarithmically larger i.e. larger by the factor $\ln(1/h)$. Therefore, the variation of energy in be-

tween the instants relevant to the SM may be neglected at the leading-order approximation for systems of type I (the parameter of smallness of the asymptotic theory is $1/\ln(1/h)$): $\Delta E^{(-)} \simeq \Delta E_{sm}^{(-)}$. For the sake of notational compactness, we shall omit the subscript "sm" further in this section.

For the system (14), the separatrix energy is equal to 1, while the asymptotic (for $E \to E_s$) dependence $\omega(E)$ is [4]:

$$\omega(E) \simeq \frac{\pi}{\ln(32/|E_s - E|)},$$

$$E_s = 1, \quad |E_s - E| \ll 1.$$
(15)

Let us consider the range of energies below E_s (the range above E_s may be considered analogously) and assume that ω_f is close to one of the odd multiples of $\omega_r^{(-)}$. The nonlinear resonance dynamics of the slow variables in the range of the approximately resonant energies may be described as follows [24, 34] (cf. also [2, 3, 4, 5, 6, 7]):

$$\frac{\mathrm{d}I}{\mathrm{d}t} = -\frac{\partial \tilde{H}(I,\tilde{\psi})}{\partial \tilde{\psi}}, \quad \frac{\mathrm{d}\tilde{\psi}}{\mathrm{d}t} = \frac{\partial \tilde{H}(I,\tilde{\psi})}{\partial I}, \tag{16}$$

$$\tilde{H}(I,\tilde{\psi}) = \int_{I(E_s)}^{I} \mathrm{d}\tilde{I} (n\omega - \omega_f) - nhq_n \cos(\tilde{\psi})$$

$$\equiv n(E - E_s) - \omega_f (I - I(E_s)) - nhq_n \cos(\tilde{\psi}),$$

$$I \equiv I(E) = \int_{E_{\min}}^{E} \frac{\mathrm{d}\tilde{E}}{\omega(\tilde{E})}, \quad E \equiv H_0(p,q),$$

$$\tilde{\psi} = n\psi - \omega_f t,$$

$$\psi = \pi + \mathrm{sign}(p)\omega(E) \int_{q_{\min}(E)}^{q} \frac{\mathrm{d}\tilde{q}}{\sqrt{2(E - U(\tilde{q}))}} + 2\pi l,$$

$$q_n \equiv q_n(E) = \frac{1}{2\pi} \int_{0}^{2\pi} \mathrm{d}\psi \ q(E,\psi) \cos(n\psi),$$

$$|n\omega - \omega_f| \ll \omega, \quad n \equiv 2j - 1, \quad j = 1, 2, 3, \dots,$$

where I and ψ are the canonical variables action and angle respectively [2, 3, 4, 5, 6, 7]; E_{\min} is the minimal energy over all $q, p, E \equiv H_0(p, q)$; $q_{\min}(E)$ is the minimal coordinate of the conservative motion with a given value of energy E; l is the number of right turning points in the trajectory $[q(\tau)]$ of the conservative motion with energy E and given initial state (q_0, p_0) .

The resonance Hamiltonian $\tilde{H}(I,\tilde{\psi})$ is obtained from the original Hamiltonian H transforming to action-angle variables $I-\psi$, with a further multiplication by n; extracting the term $\omega_f I$ (that corresponds to the transformation $\psi \to \tilde{\psi} \equiv n\psi - \omega_f t$); and neglecting all the fast-oscillating terms (their effect on the dynamics of slow variables is small: see the estimate of the corrections in Sec. VI below) i.e. keeping only the resonance term in the double Fourier expansion of the perturbation.

Let us derive the asymptotic expression for I(E), substituting the asymptotic expression (15) for $\omega(E)$ into the definition of I(E) (16) and carrying out the integration:

$$I(E) \simeq I(E_s) - \frac{E_s - E}{\pi} \left(\ln \left(\frac{32}{E_s - E} \right) + 1 \right).$$
 (17)

As for the asymptotic value $q_n(E \to E_s)$, it is easy to see that $q(E \to E_s, \psi)$, as a function of ψ , asymptotically approaches a "square wave", oscillating between $-\pi$ and π , so that, for sufficiently small j,

$$q_{2j-1}(E \to E_s) \simeq (-1)^{j+1} \frac{2}{2j-1},$$
 (18)
 $q_{2j} = 0,$
 $j = 1, 2, \dots \ll \frac{\pi}{2\omega(E)}.$

The next issue is the analysis of the phase space of the resonant Hamiltonian (16). Substituting \tilde{H} (16) into the equations of motion (16), it is easy to see that their stationary points have the following values of the slow angle

$$\tilde{\psi}_{+} = \pi, \qquad \tilde{\psi}_{-} = 0, \tag{19}$$

while the corresponding action is determined by the equation $% \left(1\right) =\left(1\right) \left(1\right) =\left(1\right) \left(1\right$

$$n\omega - \omega_f \mp nh \frac{\mathrm{d}q_n}{\mathrm{d}I} = 0, \qquad n \equiv 2j - 1,$$
 (20)

where the sign " \mp " corresponds to $\tilde{\psi}_{\mp}$ (19).

As usual (cf. [2, 3, 4, 5, 6, 7, 24, 34]), the term $\propto h$ in (20) may be neglected in the leading-order approximation, and Eq. (20) reduces to the resonance condition

$$(2j-1)\omega(E_r^{(j)}) = \omega_f, \tag{21}$$

the lowest-order solution of which is

$$E_s - E_r^{(j)} \simeq 32 \exp\left(-\frac{(2j-1)\pi}{\omega_f}\right).$$
 (22)

Eqs. (19) and (22) together with (17) explicitly determine the elliptic and hyperbolic points of the Hamiltonian (16). The hyperbolic point is often called "saddle" and corresponds to $\tilde{\psi}_+$ or $\tilde{\psi}_-$ in (19) for even or odd j respectively. The saddle point generates the resonance separatrix. Using the asymptotic relations (17) and (18), we obtain that the resonance Hamiltonian (16) takes the following asymptotic value in the saddle:

$$\tilde{H}_{saddle} \simeq \frac{E_s - E_r^{(j)}}{\pi} \omega_f - 2h$$

$$\simeq \frac{\omega_f}{\pi} 32 \exp\left(-\frac{\pi(2j-1)}{\omega_f}\right) - 2h. \quad (23)$$

The second asymptotic equality in (23) takes into account the relation (22).

As explained in Sec. II above, $\Delta E^{(-)}(\omega_f)$ possesses a local maximum at ω_f for which the resonance separatrix is tangent to the lower GSS curve (Fig. 1(a)). For the relevant frequency range $\omega_f \to 0$, the separatrix split (which represents the maximum deviation of the energy along the GSS curve from E_s) approaches the following value [4], in the asymptotic limit $h \to 0$

$$\delta \simeq 2\pi h, \qquad \omega_f \ll 1.$$
 (24)

As it is shown further down, the variation of energy along the relevant resonance trajectories is much larger. Therefore, in the leading-order approximation, the GSS curve may be simply replaced by the separatrix of the unperturbed system i.e. by the horizontal line $E=E_s$ or, equivalently, $I=I(E_s)$. Then the tangency occurs at $\tilde{\psi}$ shifted from the saddle by π , so that the condition of tangency is written as

$$\tilde{H}_{saddle} = \tilde{H}(I = I(E_s), \tilde{\psi} = \tilde{\psi}_{saddle} + \pi) \equiv 2h.$$
 (25)

Substituting here \tilde{H}_{saddle} (23), we finally obtain the following transcendental equation for $\omega_{\max}^{(j)}$:

$$x \exp(x) = \frac{8(2j-1)}{h}, \qquad x \equiv \frac{(2j-1)\pi}{\omega_{\max}^{(j)}}.$$
 (26)

Fig. 3(b) demonstrates the excellent agreement between Eq. (26) and the results of simulations for the Hamiltonian system in a wide range of h.

In the asymptotic limit $h \to 0$, the lowest-order explicit solution of Eq. (26) is

$$\omega_{\max}^{(j)} \simeq \frac{(2j-1)\pi}{\ln\left(\frac{8(2j-1)}{h}\right)}, \qquad j=1,2,\dots \ll \ln\left(\frac{1}{h}\right). \quad (27)$$

As follows from Eq. (26), the value of $E_s - E_r^{(j)}$ (22) for $\omega_f = \omega_{\text{max}}^{(j)}$ is

$$E_s - E_r^{(j)}(\omega_f = \omega_{\text{max}}^{(j)}) = \frac{4\pi h}{\omega_{\text{max}}^{(j)}}.$$
 (28)

Its leading-order expression is:

$$E_s - E_r^{(j)}(\omega_f = \omega_{\text{max}}^{(j)}) \simeq \frac{4h}{2j-1} \ln\left(\frac{8(2j-1)}{h}\right),$$

 $h \to 0.$ (29)

If $\omega_f \leq \omega_{\text{max}}^{(j)}$, then, in the chaotic layer, the largest deviation of energy from the separatrix value corresponds to the minimum energy $E_{\text{min}}^{(j)}$ on the nonlinear resonance

separatrix (Fig. 1(a,b)), which occurs at $\tilde{\psi}$ shifted by π from the saddle. The condition of equality of \tilde{H} at the saddle and at the minimum of the resonance separatrix is written as

$$\tilde{H}_{saddle} = \tilde{H}(I(E_{\min}^{(j)}), \tilde{\psi}_{saddle} + \pi).$$
 (30)

Let us seek its asymptotic solution in the form

$$E_s - E_{\min}^{(j)} \equiv \Delta E_l^{(j)} = (1+y)(E_s - E_r^{(j)})$$

$$\simeq (1+y)32 \exp\left(-\frac{\pi(2j-1)}{\omega_f}\right),$$

$$y \gtrsim 1. \tag{31}$$

Substituting (31) and (23) into Eq. (30), we obtain for y the following transcendental equation:

$$(1+y)\ln(1+y) - y = \frac{h}{8(2j-1)}x_f \exp(x_f), (32)$$

 $x_f \equiv \frac{\pi(2j-1)}{\omega_f}, \qquad \omega_f \le \omega_{\max}^{(j)}, \qquad y > 0,$

where $\omega_{\max}^{(j)}$ is given by Eq. (26).

Eqs. (31) and (32) describe the left wing of the j-th peak of $\Delta E^{(-)}(\omega_f)$. Fig. 3(a) demonstrates the good agreement between our analytic theory and simulations for the Hamiltonian system.

As follows from Eq. (26), Eq. (32) for $\omega_f = \omega_{\text{max}}^{(j)}$ reduces to the relation $\ln(1+y) = 1$, i.e.

$$1 + y(\omega_{\text{max}}^{(j)}) = e. \tag{33}$$

As follows from Eqs. (33), (31) and (28), the maximum for a given peak is:

$$\Delta E_{\text{max}}^{(j)} \equiv E_s - E_{\text{min}}^{(j)}(\omega_{\text{max}}^{(j)}) = \frac{4\pi e h}{\omega_{\text{max}}^{(j)}}.$$
 (34)

Fig. 3(c) shows the excellent agreement of this expression with the results of simulations for the Hamiltonian system in a wide range of h.

The leading-order expression for $\Delta E_{\max}^{(j)}$ is:

$$\Delta E_{\text{max}}^{(j)} \simeq \frac{4eh}{2i-1} \ln(8(2j-1)/h), \qquad h \to 0,$$
 (35)

that confirms the rough estimate (12).

As ω_f decreases, y increases exponentially sharply, as follows from Eq. (32). In order to understand how $\Delta E_l^{(j)}$ decreases upon decreasing ω_f , it is convenient to rewrite Eq. (31) expressing the exponent by means of Eq. (32):

$$\Delta E_l^{(j)}(\omega_f) = \frac{4\pi h}{\omega_f(\ln(1+y) - y/(1+y))}.$$
 (36)

It follows from Eqs. (32) and (36) that $\Delta E_l^{(j)}$ decreases power-like rather than exponentially when ω_f is decreased. In particular, $\Delta E_l^{(j)} \propto 1/(\omega_{\rm max}^{(j)} - \omega_f)$ for the far part of the wing.

As for the right wing of the peak, i.e. for $\omega_f > \omega_{\rm max}^{(j)}$, over the chaotic layer the largest deviation of energy from the separatrix value corresponds to the minimum of the resonance trajectory tangent to the GSS curve (Fig. 1(c)). The value of $\tilde{\psi}$ in the minimum coincides with $\tilde{\psi}_{saddle}$. In the leading-order approximation, the GSS curve may be replaced by the horizontal line $I = I(E_s)$, so that the tangency occurs at $\tilde{\psi} = \tilde{\psi}_{saddle} + \pi$. Then the energy at the minimum $E_{\min}^{(j)}$ can be found from the equation

$$\tilde{H}(I(E_s), \tilde{\psi}_{saddle} + \pi) = \tilde{H}(I(E_{\min}^{(j)}), \tilde{\psi}_{saddle})$$
 (37)

Let us seek its asymptotic solution in the form

$$E_s - E_{\min}^{(j)} \equiv \Delta E_r^{(j)} = z(E_s - E_r^{(j)})$$

$$\simeq z32 \exp\left(-\frac{\pi(2j - 1)}{\omega_f}\right)$$

$$0 < z < 1, \qquad z \sim 1. \tag{38}$$

Substituting (38) into Eq. (37), we obtain for z the following transcendental equation:

$$z(1 + \ln(1/z)) = \frac{h}{8(2j-1)} x_f \exp(x_f)$$

$$x_f \equiv \frac{\pi(2j-1)}{\omega_f}, \qquad \omega_f > \omega_{\text{max}}^{(j)}, \qquad 0 < z < 1,$$
(39)

where $\omega_{\max}^{(j)}$ is given by Eq. (26).

Eqs. (38) and (39) describe the right wing of the *j*-th peak of $\Delta E^{(-)}(\omega_f)$. Fig. 3(a) shows the good agreement between our analytic theory and simulations.

As follows from Eq. (26), the solution of Eq. (39) for $\omega_f \to \omega_{\rm max}^{(j)}$ is $z \to 1$, so the right wing starts from the value given by Eq. (28) (or, approximately, by Eq. (29)).

Expressing the exponent in (38) from (39), we obtain the following equation

$$\Delta E_r^{(j)}(\omega_f) = \frac{4\pi h}{\omega_f (1 + \ln(1/z))}.$$
 (40)

It follows from Eqs. (39) and (40) that $\Delta E_r^{(j)}$ decreases power-like rather than exponentially for increasing ω_f . In particular, $\Delta E_r^{(j)} \propto 1/(\omega_f - \omega_{\rm max}^{(j)})$ in the far part of the wing.

The further analysis of the asymptotic shape of the peak is done in Sec. VII below.

Beyond the peaks, the function $\Delta E^{(-)}(\omega_f)$ is logarithmically small in comparison with the maxima of the peaks. The functions $\Delta E_l^{(j)}(\omega_f)$ and $\Delta E_r^{(j)}(\omega_f)$ in the ranges beyond the peaks are also logarithmically small. Hence, nearly any combination of the functions $\Delta E_r^{(j)}(\omega_f)$ and $\Delta E_l^{(j+1)}(\omega_f)$ which is close to $\Delta E_r^{(j)}(\omega_f)$ in the vicinity of $\omega_{\max}^{(j)}$ and to $\Delta E_l^{(j+1)}(\omega_f)$ in the vicinity of $\omega_{\max}^{(j+1)}$ may be considered as an approximation of the function $\Delta E^{(-)}(\omega_f)$ with a logarithmic accuracy with respect to the maxima of the peaks, $\Delta E_{\max}^{(j)}$ and $\Delta E_{\max}^{(j+1)}$, in the whole range $[\omega_{\max}^{(j)}, \omega_{\max}^{(j+1)}]$. One of the easiest combinations is the following:

$$\Delta E^{(-)}(\omega_f) = \Delta E_l^{(1)}(\omega_f) \quad \text{for} \quad \omega_f < \omega_{\text{max}}^{(1)},$$

$$\Delta E^{(-)}(\omega_f) = \max\{\Delta E_r^{(j)}(\omega_f), \Delta E_l^{(j+1)}(\omega_f)\} \quad \text{for} \quad \omega_{\text{max}}^{(j)} < \omega_f < \omega_{\text{max}}^{(j+1)},$$

$$j = 1, 2, \dots \ll \frac{\pi}{2\omega_{\text{max}}^{(1)}}. \quad (41)$$

We used this function in Fig. 3(a), and the analogous combination will be also used in the other cases.

In fact, the theory may be generalized in such a way that Eq. (41) would well approximate $\Delta E^{(-)}(\omega_f)$ in the ranges far beyond the peaks with a logarithmic accuracy even with respect to $\Delta E^{(-)}(\omega_f)$ itself rather than to $\Delta E^{(j)}_{\rm max}$ only (cf. the next section). However, we do not do this in the present case, being interested primarily in the leading-order description of the peaks.

Finally, we demonstrate in Fig. 4 that the lowest-order theory describes quite well the layer boundaries even in the Poincaré section rather than only in energy/action.

V. ASYMPTOTIC THEORY FOR SYSTEMS OF TYPE II.

We shall consider two characteristic examples of type II, corresponding to the classification given in Sec. III. As an example of the system where the separatrix of the unperturbed system possesses a single saddle, we shall consider the ac-driven Duffing oscillator [7, 8, 9, 20]. As an example of the system where the separatrix possesses more than one saddle while the perturbation takes equal values at the saddles, we shall consider the pendulum with an oscillating suspension point [7, 8, 9, 18, 23]. The treatment of these cases is similar in many respects to the one presented in Sec. IV above. So, we present it in less details, emphasizing the differences.

A. AC-driven Duffing oscillator.

Consider the following archetypal Hamiltonian [7, 8, 9, 20]:

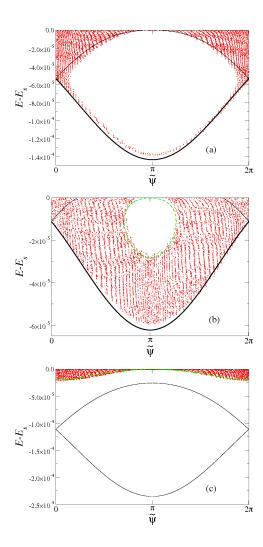


FIG. 4: A few characteristic Poincaré sections in the 2π interval of the energy-angle plane for the system (14) with $h = 10^{-6}$ and ω_f equal to: (a) 0.236 (maximum), (b) 0.21 (left wing), (c) 0.25 (right wing). Results of the numerical integration of the equations of motion for the original Hamiltonian (14) are shown by red dots. The NR separatrix calculated in the leading-order approximation (i.e. by the integration of the resonant equations of motion (16) in which $\omega(E)$, I(E)and $q_1(E)$ are approximated by the explicit formulas (15), (17) and (18) respectively) is drawn by the black solid line. The NR trajectory (calculated in the leading-order approximation) tangent to the line $E = E_s$ is drawn by the blue dashed line. The outer boundary (marked by a thicker line) is approximated by: the lower part of the NR separatrix in the cases (a) and (b), and by the tangent NR trajectory in the case (c) The boundary of the island of stability in the cases (a) and (b) is approximated by the tangent NR trajectory (which coincides in the case (a) with the NR separatrix).

$$H = H_0 + hV,$$
 (42)
 $H_0 = \frac{p^2}{2} - \frac{q^2}{2} + \frac{q^4}{4}, \qquad V = -q\cos(\omega_f t), \qquad h \ll 1.$

The asymptotic dependence of $\omega(E)$ on E for E below

the separatrix energy $E_s = 0$ is the following [7, 35]

$$\omega(E) \simeq \frac{2\pi}{\ln(16/(E_s - E))},$$
 $E_s = 0, \quad 0 < E_s - E \ll 1.$
(43)

Correspondingly, the resonance values of energies (determined by the condition analogous to (21)) are

$$E_s - E_r^{(j)} = 16 \exp\left(-\frac{2\pi j}{\omega_f}\right), \qquad j = 1, 2, 3, \dots$$
 (44)

The asymptotic dependence of I(E) is

$$I(E) \simeq I(E_s) - \frac{E_s - E}{2\pi} \left(\ln \left(\frac{16}{E_s - E} \right) + 1 \right).$$
 (45)

The nonlinear resonance dynamics is described by the resonance Hamiltonian H which is identical to Eq. (16) in form. Obviously, the actual dependencies $\omega(E)$ and I(E) are given by Eq. (43) and (45) respectively. The most important difference is in $q_i(E)$: instead of a nonzero value (see (18)), it approaches 0 as $E \to E_s$. Namely, it is $\propto \omega(E)$ [7, 35]:

$$q_j(E) \simeq \frac{1}{\sqrt{2}}\omega(E), \qquad j = 1, 2, \dots \ll \frac{\pi}{\omega(E)},$$
 (46)

i.e. q_i is much smaller than in systems of type I (cf. (18)). Due to this, the resonance is "weaker". At the same time, the separatrix split δ is also smaller, namely $\sim h\omega_f$ (cf. [24]) rather than $\sim h$ as for the systems of type I. That is why the separatrix chaotic layer is still dominated by the resonance dynamics while the matching of the separatrix map and nonlinear resonance dynamics is still valid in the asymptotic limit $h \to 0$ [24].

Similarly to the previous section, we find the value of \hat{H} in the saddle in the leading-order approximation [36]:

$$\tilde{H}_{saddle} \simeq \omega_f \left(\frac{E_s - E_r^{(j)}}{2\pi} - \frac{h}{\sqrt{2}} \right),$$
 (47)

where $E_s - E_r^{(j)}$ is given in (44). As before, the maximum width of the layer corresponds to ω_f , for which the resonance separatrix is tangent to the GSS curve (Fig. 1(a)). It can be shown [24] that the angle of tangency asymptotically approaches ψ_{saddle} + $\pi = \pi$ while the energy still lies in the resonance range, where $\omega(E) \approx \omega_r^{(-)} \approx \omega_f/j$. Using the expressions for $\tilde{H}(E,\tilde{\psi})$ (cf. (16)), I(E) (45), $q_i(E)$ (46), and taking into account that in the tangency $E < \delta \sim h\omega_f \ll h$, the value of \tilde{H} at the tangency reads, in the leading-order approximation,

$$\tilde{H}_{tangency} \simeq \omega_f \frac{h}{\sqrt{2}}.$$
 (48)

Allowing for Eqs. (47) and (48), the condition for the maximum, $\tilde{H}_{saddle} = \tilde{H}_{tangency}$, reduces to

$$E_s - E_r^{(j)}(\omega_{\text{max}}^{(j)}) \simeq 2\pi\sqrt{2}h. \tag{49}$$

Thus, these values $E_s - E_r^{(j)}$ are logarithmically smaller than the corresponding values (28) for systems of type I.

The values of ω_f corresponding to the maxima of the peaks in $\Delta E^{(-)}(\omega_f)$ are readily obtained from (49) and (44):

$$\omega_{\text{max}}^{(j)} \simeq \frac{2\pi j}{\ln(4\sqrt{2}/(\pi h))}, \qquad j = 1, 2, \dots \ll \ln(1/h).$$
 (50)

The derivation of the shape of the peaks for the chaotic layer of the separatrix map in the leading order, i.e. within the nonlinear resonance (NR) approximation, is similar to that for type I. So, we present only the results, marking them with the subscript "NR".

The left wing of the jth peak of $\Delta E_{NR}^{(-)}(\omega_f)$ is described by the function

$$\Delta E_{l,NR}^{(j)}(\omega_f) = 16(1+y) \exp\left(-\frac{2\pi j}{\omega_f}\right)$$

$$\equiv \frac{2\pi\sqrt{2}h}{\ln(1+y) - y/(1+y)}, \qquad \omega_f \le \omega_{\text{max}}^{(j)},$$
(51)

where y is the positive solution of the transcendental equation

$$(1+y)\ln(1+y) - y = \frac{\pi h}{4\sqrt{2}} \exp\left(\frac{2\pi j}{\omega_f}\right), \quad y > 0.$$
 (52)

Similarly to the type I case, $1 + y(\omega_{\max}^{(j)}) = e$, so that

$$\Delta E_{\max,NR}^{(j)} = e(E_s - E_r^{(j)}(\omega_{\max}^{(j)})) \simeq 2\pi e\sqrt{2}h.$$
 (53)

Eq. (53) confirms the rough estimate (13). The right wing of the peak is described by the function

$$\Delta E_{r,NR}^{(j)}(\omega_f) = 16z \exp\left(-\frac{2\pi j}{\omega_f}\right)$$

$$\equiv \frac{2\pi\sqrt{2}h}{1 + \ln(1/z)}, \qquad \omega_f > \omega_{\text{max}}^{(j)}, \qquad (54)$$

where z < 1 is the solution of the transcendental equation

$$z(1 + \ln(1/z)) = \frac{\pi h}{4\sqrt{2}} \exp\left(\frac{2\pi j}{\omega_f}\right), \quad 0 < z < 1.$$
 (55)

Similarly to the type I case, $z(\omega_f \to \omega_{\max}^{(j)}) \to 1$.

As follows from Eqs. (49) and (53), the typical variation of energy within the nonlinear resonance dynamics (that approximates the separatrix map dynamics) is $\propto h$. For the Hamiltonian system, the variation of energy in between the discrete instants corresponding to the separatrix map [4, 5, 6, 7, 24, 26] is also $\propto h$. Therefore, unlike the case of type I, one needs to take it into account even at the leading-order approximation. Let us consider the right well of the Duffing potential (the results for the left well are identical), and denote by t_k the instant at which the energy E at a given k-th step of the separatrix map is taken: it corresponds to the beginning of the k-th pulse of velocity [4, 24] i.e. the corresponding q is close to a left turning point q_{ltp} in the trajectory $[q(\tau)]$. Let us also take into account that the relevant frequencies are small so that the adiabatic approximation may be used. Thus, the change of energy from t_k up to a given instant t during the following pulse of velocity $(t - t_k \sim 1)$ may be calculated as

$$\Delta E = \int_{t_k}^{t} d\tau \dot{q} h \cos(\omega_f \tau) \simeq h \cos(\omega_f t_k) \int_{t_k}^{t} d\tau \dot{q}$$
$$= h \cos(\omega_f t_k) (q(t) - q_{ltp})$$
(56)

For the motion near the separatrix, the velocity pulse corresponds approximately to $\psi = 0$ (see the definition of ψ (16)). Thus, the corresponding slow angle is $\tilde{\psi} \equiv j\psi - \omega_f t_k \simeq -\omega_f t_k$.

For the left wing of the peak of $\Delta E^{(-)}(\omega_f)$ (including the maximum of the peak too), the boundary of the chaotic layer of the separatrix map is formed by the lower part of the NR separatrix. The minimum energy along this separatrix occurs at $\tilde{\psi} = \pi$. Taking this into account, and also that $\tilde{\psi} \simeq -\omega_f t_k$, we conclude that $\cos(\omega_f t_k) \simeq -1$. So, $\Delta E \leq 0$, i.e. it does lower the minimum energy of the layer of the Hamiltonian system. The maximum lowering occurs at the right turning point q_{rtp} :

$$\max(|\Delta E|) \simeq h(q_{rtp} - q_{ltp}) = \sqrt{2}h. \tag{57}$$

We conclude that the left wing of the j-th peak is described by the following formula:

$$\Delta E_l^{(j)}(\omega_f) \simeq \Delta E_{l,NR}^{(j)}(\omega_f) + \sqrt{2}h, \qquad \omega_f \le \omega_{\max}^{(j)}, \quad (58)$$

where $\Delta E_{l,NR}^{(j)}(\omega_f)$ is given by Eqs. (51)-(52). In particular, the maximum of the peak is:

$$\Delta E_{\text{max}}^{(j)} \simeq (2\pi e + 1)\sqrt{2}h \approx 25.6h.$$
 (59)

For the right wing of the peak, the minimum energy of the layer of the separatrix map occurs at $\tilde{\psi}$ coinciding with $\tilde{\psi}_{saddle}$ (Fig. 1(c)) i.e. equal to 0. As a result, $\cos(\omega_f t_k) \simeq 1$ and, hence, $\Delta E \geq 0$. So, this variation cannot lower the minimal energy of the layer for the main

part of the wing, i.e. for $\omega_f \leq \omega_{bend}^{(j)}$ where $\omega_{bend}^{(j)}$ is defined by the condition $\Delta E_{r,NR}^{(j)} = \max(|\Delta E|) \equiv \sqrt{2}h$. For $\omega_f > \omega_{bend}^{(j)}$, the minimal energy in the layer occurs at $\tilde{\psi} = \pi$, and it is determined exclusively by the variation of energy during the velocity pulse (the NR contribution is close to zero at such $\tilde{\psi}$). Thus, we conclude that there is a bending of the wing at $\omega_f = \omega_{bend}^{(j)}$:

$$\Delta E_r^{(j)}(\omega_f) = \Delta E_{r,NR}^{(j)}(\omega_f), \qquad \omega_{\max}^{(j)} < \omega_f \le \omega_{bend}^{(j)},$$

$$\Delta E_r^{(j)}(\omega_f) = \sqrt{2}h, \qquad \omega_f \ge \omega_{bend}^{(j)},$$

$$\omega_{bend}^{(j)} = \frac{2\pi j}{\ln(8\sqrt{2}/h) + 1 - 2\pi},$$
(60)

where $\Delta E_{r,NR}^{(j)}(\omega_f)$ is given by Eqs. (54) and (55).

Analogously to the previous case, $\Delta E^{(-)}(\omega_f)$ may be approximated in the whole frequency range by Eq. (41) with $\Delta E_l^{(j)}$ and $\Delta E_r^{(j)}$ given by Eqs. (58) and (60) respectively. Moreover, unlike the previous case, now the theory accurately describes also the range far beyond the peaks: $\Delta E^{(-)}$ is dominated in this range by the velocity pulse contribution ΔE , which is accurately taken into account both by Eq. (58) and by Eq. (60).

Fig. 5 shows a very reasonable agreement between theory and simulations, especially for the 1st peak [37].

B. Pendulum with an oscillating suspension point

Consider the archetypal Hamiltonian [7, 8, 9, 18, 23]

$$H = H_0 + hV,$$

$$H_0 = \frac{p^2}{2} + \cos(q), \qquad V = -\cos(q)\cos(\omega_f t),$$

$$h \ll 1.$$
(61)

Though the treatment is similar to the previous case, there are also characteristic differences. One of them is the following: although the resonance Hamiltonian is similar to the Hamiltonian (16), instead of the Fourier component of the coordinate, q_n , there should be the Fourier component of $\cos(q)$, V_n , which can be shown to be:

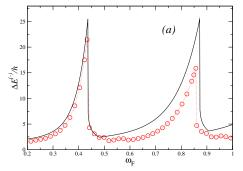
$$V_{2j} \simeq (-1)^{j+1} \frac{4}{\pi} \omega(E), \qquad E_s - E \ll 1, \qquad (62)$$

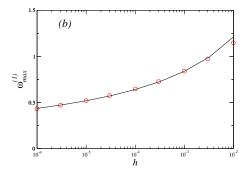
$$V_{2j-1} = 0,$$

$$j = 1, 2, \dots \ll \frac{2\pi}{\omega(E)},$$

$$V_n \equiv \frac{1}{2\pi} \int_0^{2\pi} d\psi \cos(q) \cos(n\psi).$$

The description of the chaotic layer of the separatrix map at the lowest order, i.e. within the NR approximation, is similar to that for the ac-driven Duffing oscillator.





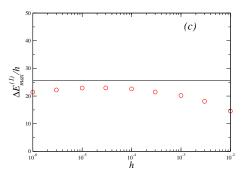


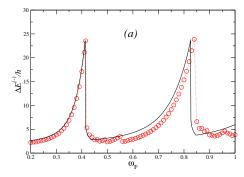
FIG. 5: An archetypal example of type II: ac driven Duffing oscillator (42). Comparison of theory (solid lines) and simulations (circles): (a) the deviation $\Delta E^{(-)}(\omega_f)$ of the lower boundary of the chaotic layer from the separatrix, normalized by the perturbation amplitude h, as a function of the perturbation frequency ω_f , for $h=10^{-6}$; the theory is by Eqs. (41), (50), (51), (52), (54), (55), (58) and (60); (b) the frequency of the 1st maximum in $\Delta E^{(-)}(\omega_f)$ as a function of h; the theory is by Eq. (50); (c) the 1st maximum in $\Delta E^{(-)}(\omega_f)/h$ as a function of h; the theory is by Eq. (59).

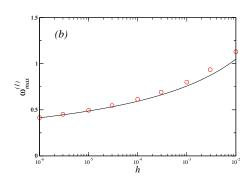
So, we present only the results, marking them with the subscript "NR".

The frequency of the maximum of a given j-th peak is:

$$\omega_{\text{max}}^{(j)} \simeq \frac{2\pi j}{\ln(4/h)}, \qquad j = 1, 2, \dots \ll \ln(4/h).$$
 (63)

This expression well agrees with simulations for the Hamiltonian system (Fig. 6(b)). To logarithmic accuracy, Eq. (63) coincides with the formula following from





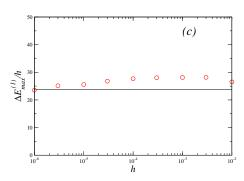


FIG. 6: An archetypal example of type II: pendulum with an oscillating suspension point (61). Comparison of theory (solid lines) and simulations (circles): (a) the deviation $\Delta E^{(-)}(\omega_f)$ of the lower boundary of the chaotic layer from the separatrix, normalized by the perturbation amplitude h, as a function of the perturbation frequency ω_f , for $h=10^{-6}$; the theory is by Eqs. (41), (63), (64), (65), (67), (68), (71) and (73); (b) the frequency of the 1st maximum in $\Delta E^{(-)}(\omega_f)$ as a function of h; the theory is by Eq. (63); (c) the 1st maximum in $\Delta E^{(-)}(\omega_f)/h$ as a function of h; the theory is by Eq. (72).

Eq. (8) of [18] (reproduced in [23] as Eq. (21)) taken in the asymptotic limit $h \to 0$ (or, equivalently, $\omega_{\rm max}^{(j)} \to 0$). However, the numerical factor in the argument of the logarithm in the asymptotic formula following from the result of [18, 23] is half our value: this is because the nonlinear resonance is approximated in [18, 23] by the conventional pendulum model which is not valid near the separatrix (cf. our Sec. III above).

The left wing of the jth peak of $\Delta E_{NR}^{(-)}(\omega_f)$ is described

by the function

$$\Delta E_{l,NR}^{(j)}(\omega_f) = 32(1+y) \exp\left(-\frac{2\pi j}{\omega_f}\right)$$

$$\equiv \frac{8h}{\ln(1+y) - y/(1+y)}, \qquad \omega_f \le \omega_{\text{max}}^{(j)},$$
(64)

where y is the positive solution of the transcendental equation

$$(1+y)\ln(1+y) - y = \frac{h}{4}\exp\left(\frac{2\pi j}{\omega_f}\right), \quad y > 0.$$
 (65)

Similarly to the previous cases, $1+y(\omega_{\max}^{(j)}) = e$. Hence,

$$\Delta E_{\max,NR}^{(j)} = e(E_s - E_r^{(j)}(\omega_{\max}^{(j)})) = 8eh.$$
 (66)

Eq. (66) confirms the rough estimate (13). The right wing of the peak is described by the function

$$\Delta E_{r,NR}^{(j)}(\omega_f) = 32z \exp\left(-\frac{2\pi j}{\omega_f}\right)$$

$$\equiv \frac{8h}{1 + \ln(1/z)}, \qquad \omega_f > \omega_{\text{max}}^{(j)}, \qquad (67)$$

where z < 1 is the solution of the transcendental equation

$$z(1 + \ln(1/z)) = \frac{h}{4} \exp\left(\frac{2\pi j}{\omega_f}\right), \qquad 0 < z < 1.$$
 (68)

Similarly to the previous cases, $z(\omega_f \to \omega_{\max}^{(j)}) \to 1$.

Consider now the variation of energy during the velocity pulse. Though the final result looks quite similar to the case with a single saddle, its derivation has some characteristic differences, and we present it in detail. Unlike the case with a single saddle, the pulse may start close either to the left turning point or to the right turning point, and the sign of the velocity in such pulses is opposite [4, 24]. As concerns the angle ψ in the pulse, it is close to $-\pi/2$ or $\pi/2$ respectively. So, let us calculate the change of energy from the beginning of the pulse, t_k , till a given instant t within the pulse:

$$\Delta E = -\int_{t_k}^t d\tau \dot{q} h \partial V / \partial q = h \int_{t_k}^t d\tau \dot{q} (-\sin(q)\cos(\omega_f \tau))$$

$$\simeq h \cos(\omega_f t_k) \int_{t_k}^t d\tau \dot{q} (-\sin(q)) = h \cos(\omega_f t_k) \cos(q) \Big|_{t_k}^t$$

$$\simeq h \cos(\omega_f t_k) (\cos(q(t)) - 1). \tag{69}$$

Here, the third equality assumes adiabaticity while the last equality takes into account that the turning points are close to the maxima of the potential i.e. close to a multiple of 2π (where the cosine is equal to 1).

The quantity ΔE (69) has the maximal absolute value at $q = \pi$. So, we shall further consider

$$\Delta E_{\text{max}} = -2h\cos(\omega_f t_k) \equiv -2h\cos(2j\psi_k - \tilde{\psi}_k)$$

= $(-1)^{j+1} 2h\cos(\tilde{\psi}_k)$. (70)

The last equality takes into account that, as mentioned above, the relevant ψ_k is either $-\pi/2$ or $\pi/2$.

For the left wing, the value of $\tilde{\psi}$ at which the chaotic layer of the separatrix map possesses a minimal energy corresponds to the minimum of the resonance separatrix. It is equal to π or 0 if the Fourier coefficient V_{2i} is positive or negative, i.e. for odd or even j, respectively: see Eq. (63). Thus $\Delta E_{\text{max}} = -2h$ for any j and, therefore, it does lower the minimal energy of the boundary. We conclude that

$$\Delta E_l^{(j)}(\omega_f) \simeq \Delta E_{l,NR}^{(j)}(\omega_f) + 2h, \qquad \omega_f \le \omega_{\max}^{(j)}, \quad (71)$$

where $\Delta E_{l,NR}^{(j)}(\omega_f)$ is given by Eqs. (64)-(65). In particular, the maximum of the peak is:

$$\Delta E_{\text{max}}^{(j)} \simeq (4e+1)2h \approx 23.7h.$$
 (72)

The expression (72) confirms the rough estimate (13) and well agrees with simulations (Fig. 6(c)). At the same time, it differs from the formula which can be obtained from Eq. (10) of [18] (using also Eqs. (1), (3), (8), (9) of [18]) in the asymptotic limit $h \to 0$: the latter gives for $\Delta E_{\rm max}^{(j)}$ the asymptotic value 32h. Though the result [18] (referred also in [23]) provides for the correct functional dependence on h, it is quantitatively incorrect because (i) it is based on the pendulum approximation of the nonlinear resonance while this approximation is not valid in the vicinity of the separatrix (see the discussion of this issue in Sec. III above), and (ii) it does not take into account the variation of energy during the velocity pulse.

The right wing, analogously to the case of the Duffing oscillator, possesses a bending at $\omega_f = \omega_{bend}^{(j)}$ at which $\Delta E_{r,NR}^{(j)} = |\Delta E_{\rm max}| \equiv 2h$, that corresponds to the switching of the relevant $\tilde{\psi}$ by π . We conclude that:

$$\Delta E_r^{(j)}(\omega_f) = \Delta E_{r,NR}^{(j)}(\omega_f), \qquad \omega_{\max}^{(j)} < \omega_f \le \omega_{bend}^{(j)},$$

$$\Delta E_r^{(j)}(\omega_f) = 2h, \qquad \omega_f \ge \omega_{bend}^{(j)},$$

$$\omega_{bend}^{(j)} = \frac{2\pi j}{\ln(16/h) - 3},$$
(73)

where $\Delta E_{r,NR}^{(j)}(\omega_f)$ is given by Eqs. (66) and (67). Similarly to the previous case, both the peaks and the frequency ranges far beyond the peaks are well approximated by Eq. (41) with $\Delta E_l^{(j)}$ and $\Delta E_r^{(j)}$ given by Eqs. (71) and (73) respectively (Fig. 6(a)).

VI. ESTIMATE OF THE NEXT-ORDER CORRECTIONS

We have explicitly calculated only the leading term ΔE in the asymptotic expansion of the chaotic layer width. The explicit calculation of the next-order term $\Delta E^{(next)}$ is possible but it is rather complicated and cumbersome: see the closely related case with two separatrices [24], where most of the next-order contributions are calculated quantitatively [38]. In the present paper, where the perturbation amplitude h in the numerical examples is 4 orders of magnitude smaller than that in [24], there is no particular need to calculate the next-order correction C quantitatively. Let us estimate it just qualitatively, with the main purpose to demonstrate that its ratio to the lowest-order term does vanish in the asymptotic limit

We shall consider separately the contribution $\Delta E_w^{(next)}$ stemming from the various corrections within the resonance approximation (16) and the contribution $\Delta E_t^{(next)}$ stemming from the corrections to the resonance approximation.

The former contribution may be estimated similarly to the case considered in [24]: it stems from the deviation of the GSS curve from the separatrix (this deviation reaches δ at certain angles: see Eq. (7)), from the difference between the exact resonance condition (20) and the approximate one (21), etc. It can be shown that the absolute value of the ratio between $\Delta E_w^{(next)}$ and the leading term is logarithmically small (cf. [24]):

$$\frac{|\Delta E_w^{(next)}|}{\Delta E} \sim \frac{1}{\ln(1/h)}.$$
 (74)

Let us turn to the analysis of the contribution $\Delta E_t^{(next)}$, i.e. the contribution stemming from the corrections to the resonance Hamiltonian (16). It is convenient to consider separately the cases of the left and right wings of the peak.

As described in Secs. IV and V above, the left wing corresponds in the leading-order approximation to formation of the boundary of the layer by the separatrix of the resonance Hamiltonian (16). The resonance approximation (16) neglects time-periodic terms while the frequencies of oscillation of these terms greatly exceed the frequency of eigenoscillation of the resonance Hamiltonian (16) around its relevant elliptic point i.e. the elliptic point inside the area limited by the resonance separatrix. As is well known [3, 4, 5, 6, 8, 9], fast-oscillating terms acting on a system with a separatrix give rise to the onset of an exponentially narrow chaotic layer in place of the separatrix. In the present context, this means that the correction to the maximal action \tilde{I} stemming from fastoscillating corrections to the resonance Hamiltonian, i.e. $\Delta E_{t}^{(next)}$, is exponentially small, thus being negligible in comparison with the correction $\Delta E_w^{(next)}$ (see (74)).

The right wing, described in Secs. IV and V above, corresponds in leading-order approximation to the formation of the boundary of the layer by the resonance trajectory tangent to the GSS curve. For the part of the right wing exponentially close in frequency to the frequency of the maximum, the tangent trajectory is close to the resonance separatrix, so that the correction stemming from fast-oscillating terms is exponentially small, similarly to the case of the left wing. As the frequency further deviates from the frequency of the maximum, the tangent trajectory further deviates from the resonance separatrix and the correction $\Delta E_t^{(next)}$ differs from the exponentially small correction estimated above. It may be estimated in the following way.

It follows from the second-order approximation of the averaging method [39] that the fast-oscillating terms lead, in the second-order approximation, to the onset of additional terms $h^2T_{\tilde{I}}(\tilde{I},\tilde{\psi})$ and $h^2T_{\tilde{\psi}}(\tilde{I},\tilde{\psi})$ in the dynamic equations for slow variables \tilde{I} and $\tilde{\psi}$ respectively, where $T_{\tilde{I}}(I,\psi)$ and $T_{\tilde{\psi}}(I,\psi)$ are of the order of the powerlaw-like function of $1/\ln(1/h)$ in the relevant range of \tilde{I} . The corresponding correction to the width of the chaotic layer in energy may be expressed as

$$\Delta E_t^{(next)} = \int_{t_{\min}}^{t_{\max}} dt \ h^2 T_{\tilde{I}} \omega(\tilde{I}), \tag{75}$$

where t_{\min} and t_{\max} are instants corresponding to the minimum and maximum deviation of the tangent trajectory from the separatrix of the unperturbed system (cf. Figs. 1(c) and 4(c)). The interval $t_{\text{max}} - t_{\text{min}}$ may be estimated as follows:

$$t_{\text{max}} - t_{\text{min}} \sim \frac{\pi}{|\langle \dot{\tilde{\psi}} \rangle|},\tag{76}$$

where $\langle \tilde{\psi} \rangle$ is the value of $\tilde{\psi}$ averaged over the tangent trajectory. It follows from (16) that

$$|\langle \dot{\tilde{\psi}} \rangle| \sim \omega_f - \omega(E_s - \delta) \sim \frac{\omega(E_s - \delta)}{\ln(1/h)} \sim \frac{\omega_0}{\ln^2(1/h)}.$$
(77)

Taking together Eqs. (75)-(77) and allowing for the fact that $T_{\tilde{I}}$ is of the order of a power-law-like function of $1/\ln(1/h)$, we conclude that

$$\Delta E_t^{(next)} \sim h^2 P(\ln(1/h)),\tag{78}$$

where P(x) is some power-law-like function.

The value $\Delta E_t^{(next)}$ is still asymptotically smaller than the absolute value of the correction within the resonance approximation, $|\Delta E_w^{(next)}|$, which is of the order of h or h/|h|/|h| for any |h|/|h|. $h/\ln(1/h)$ for systems of type I or type II respectively.

Thus, we conclude that, both for the left and right wings of the peak, (i) the correction $\Delta E^{(next)}$ is determined by the correction within the resonance approximation $\Delta E_w^{(next)}$, and (ii) in the asymptotic limit $h \to 0$, the overall next-order correction is negligible in comparison with the leading term:

$$\frac{|\Delta E^{(next)}|}{\Delta E} \equiv \frac{|\Delta E_w^{(next)} + \Delta E_t^{(next)}|}{\Delta E} \approx \frac{|\Delta E_w^{(next)}|}{\Delta E} \sim \frac{1}{\ln(1/h)} \xrightarrow{h \to 0} 0.$$
(79)

This estimate well agrees with results in Figs. 3-6.

VII. DISCUSSION

In this section, we briefly discuss the following issues: 1) the scaled asymptotic shape of the peaks, 2) peaks in the range of moderate frequencies, 3) steps in the amplitude dependence of the layer width, 4) an application to the global chaos onset.

1. Let us analyse the scaled asymptotic shape of the peaks. Consider first systems of type I. Then the peaks are described in the leading-order approximation exclusively within the separatrix map dynamics (approximated, in turn, by the NR dynamics). As follows from Eqs. (32), (34), (36), (39) and (40), most of the peak with a given j can be written in the universal scaled form:

$$\Delta E^{(j)}(\omega_f) = \Delta E_{\text{max}}^{(j)} S\left(\frac{\pi(2j-1)}{(\omega_{\text{max}}^{(j)})^2} (\omega_f - \omega_{\text{max}}^{(j)})\right), \quad (80)$$

where the universal function $S(\alpha)$ is strongly asymmetric:

$$S(\alpha) = \begin{cases} S_{l}(\alpha) & \text{for } \alpha \leq 0, \\ S_{r}(\alpha) & \text{for } \alpha > 0, \end{cases}$$

$$S_{l}(\alpha) = \frac{1}{e(\ln(1+y) - y/(1+y))},$$

$$(1+y)\ln(1+y) - y = \exp(-\alpha),$$

$$S_{r}(\alpha) = \frac{1}{e(1+\ln(1/z))},$$

$$z(1+\ln(1/z)) = \exp(-\alpha).$$

$$(81)$$

It is not difficult to show that

$$S_l(\alpha = 0) = 1,$$
 $S_r(\alpha \to +0) = e^{-1},$ (82)
 $\frac{dS_l(\alpha = 0)}{d\alpha} = 1 - e^{-1},$ $\frac{dS_r(\alpha \to +0)}{d\alpha} \to -\infty,$
 $S_l(\alpha \to -\infty) \propto \frac{1}{|\alpha|},$ $S_r(\alpha \to \infty) \propto \frac{1}{\alpha}.$

Thus, the function $S(\alpha)$ is discontinuous at the maximum. To the left of the maximum, the function relatively slowly approaches the far part of the wing (which falls down power-like) while, to the right of the maximum, the function first drops jump-wise by a factor e and then sharply approaches the far part of the wing (which falls down power-like).

As follows from Eqs. (80), (81), (82) and (27), the peaks are logarithmically narrow, i.e. the ratio of the half-width of the peak, $\Delta\omega^{(j)}$, to $\omega_{\rm max}^{(j)}$ is logarithmically small:

$$\frac{\Delta\omega^{(j)}}{\omega_{\max}^{(j)}} \sim \frac{1}{\ln(8(2j-1)/h)}.$$
 (83)

We emphasize that the shape (81) is not restricted to the example (14): it is valid for any system of type I.

For systems of type II, the contributions from the NR and from the variation of energy during the pulse of velocity, as concerns the h dependence, are formally of the same order but, numerically, the latter contribution is typically much smaller than the former one. Thus, typically, the function (81) well approximates the properly scaled shape of the major part of the peak for systems of type II too.

- 2. The quantitative theory presented in the paper relates only to the peaks of small order n i.e. in the range of logarithmically small frequencies. At the same time, the magnitude of the peaks is still significant up to the frequencies of the order of one. This occurs because, for the motion close to the separatrix, the order of magnitude of the Fourier coefficients remains the same up to logarithmically large numbers n. The shape of the peaks remains the same but their magnitude decreases typically (but, in some cases, it may even increase in some range of frequencies). The quantitative description of this decrease as well as the analysis of more sophisticated cases requires a generalization of our theory, that will be presented elsewhere.
- 3. Apart from the frequency dependence of the layer width, our theory is also relevant for the amplitude dependence: it describes the jumps [20] in the dependence of the width on h and the transition between the jumps and the linear dependence. The values of h at which the jumps occur, $h_{jump}^{(j)}$, are determined by the same condition which determines $\omega_{\max}^{(j)}$ in the frequency dependence of the width. The formulas relevant to the left wings of the peaks in the frequency dependence describe the ranges $h > h_{jump}^{(j)}$ while the formulas relevant to the right wings describe the ranges $h < h_{jump}^{(j)}$.

4. Finally we note that, apart from systems with a separatrix, our work may be relevant to nonlinear resonances in any system. If the system is perturbed by a weak time-periodic perturbation, then nonlinear resonances arise and their dynamics is described by the model of the auxiliary timeperiodically perturbed pendulum [2, 3, 4, 5, 6, 7, 8]. If the original perturbation has a single harmonic, then the effective perturbation of the auxiliary pendulum is necessarily a high-frequency one, and chaotic layers associated with the resonances are exponentially narrow [2, 3, 4, 5, 6, 7, 8] while our results are irrelevant. But, if either the amplitude or the angle of the original perturbation is slowly modulated, or if there is an additional harmonic of a slightly shifted frequency, then the effective perturbation of the auxiliary pendulum is a lowfrequency one [24] and the layers become much wider [40] while our theoretical approach becomes relevant. It may allow to find optimal parameters of the perturbation for the facilitation of the onset of global chaos associated with the overlap in energy between different-order nonlinear resonances [2]: the overlap may be expected to occur at a much smaller amplitude of perturbation in comparison with that one required for the overlap in case of a single-harmonic perturbation.

VIII. CONCLUSIONS

We have further developed the new [24] approach to the treatment of the separatrix chaos in the range of logarithmically small and moderate frequencies, where the chaos takes the largest possible area in phase space. The approach is based on the matching between the discrete chaotic dynamics of the SM and the continuous regular-like dynamics of the resonance Hamiltonian. Using this approach and taking also into account the dynamics in between instants corresponding to the SM, we have presented the first ever accurate asymptotic description of high sharp peaks of the width of the separatrix chaotic layer in energy as function of the frequency of a weak time-periodic perturbation, including in particular the absolute maximum of the function. Our work provides the accurate base to explain former numerical and heuristic results and intuitive assumptions [18, 20, 22, 23, 24, 25], corrects the errors of a previous heuristic theory [18, 23], discovers new important features, and opens up new horizons for future studies and applications.

The observed peaks arise due to the involvement of the nonlinear resonance dynamics into the separatrix chaotic motion. In the context of the magnitude of the peaks, all systems are classified into *two types*: the magnitude of the peaks is proportional to the perturbation amplitude h times either a *logarithmically large* factor $\propto \ln(1/h)$ (for systems of type I) or a *numerical* factor (for systems

of type II). Type I includes systems for which the separatrix of their unperturbed Hamiltonian has more than one saddle while the perturbation is not identical on adjacent saddles (an example is an ac-driven pendulum). All other systems belong to type II. The latter type includes, in particular, a pendulum with an oscillating suspension point, for which our result differs from the result [18] since the latter (i) is based on the conventional approximation of the nonlinear resonance (not valid near the separatrix), and (ii) does not take into account the variation of energy during the velocity pulse (i.e. in between the instants relevant to the separatrix map). Our theory is verified by computer simulations.

The shape of the peaks is strongly asymmetric. In the asymptotic limit of small amplitudes, the shape of the peaks for type I is *universal*. For type II, the shape is quite similar, differing only by a typically small contribution stemming from the variation of energy during the velocity pulse.

Our theory describes the *jumps* of the width as a function of the perturbation amplitude h as well as the tran-

sition between the jumps and the linear dependence.

Finally, our work suggests a new method for the *facilitation of global chaos onset* due to the enhanced overlap of nonlinear resonances. The theoretical approach developed by us may be used to derive the optimal choice of parameters of the perturbation leading to the facilitation.

Acknowledgments

This work was partly supported by the grant within the Convention between the Institute of Semiconductor Physics and University of Pisa for 2008 and by the Royal Society grant 2007/R2-IJP. We acknowledge discussions with Vassili Gelfreich, Igor Khovanov and Oleg Yevtushenko. We especially appreciate numerous stimulating discussions with George Zaslavsky and his role for the subject of Hamiltonian chaos on the whole. We dedicate this paper to the memory of George Zaslavsky who recently passed away.

- G.M. Zaslavsky and N.N. Filonenko, Sov. Phys. JETP 27, 851 (1968).
- [2] B.V. Chirikov, Phys. Rep. **52**, 263 (1979).
- [3] A.J. Lichtenberg and M.A. Lieberman, Regular and Stochastic Motion (Springer, New York, 1992).
- [4] G.M. Zaslavsky, R.D. Sagdeev, D.A. Usikov and A.A. Chernikov, Weak Chaos and Quasi-Regular Patterns (Cambridge University Press, 1991).
- [5] G.M. Zaslavsky, Physics of Chaos in Hamiltonian systems (Imperial Colledge Press, 2007).
- [6] G.M. Zaslavsky, Hamiltonian Chaos and Fractional Dynamics (Oxford University Press, 2008).
- [7] S.S. Abdullaev, Construction of Mappings for Hamiltonian Systems and Their Applications (Springer, Berlin, Heidelberg, 2006).
- [8] V.G. Gelfreich, V.F. Lazutkin, Russian Math. Surveys 56, 499 (2001).
- [9] G. N. Piftankin, D.V. Treschev, Russian Math. Surveys 62, 219 (2007).
- [10] L.E. Reichl, The transition to chaos in conservative classical systems: quantum manifestations (Springer, New York, 1992).
- [11] Chaos and Stability in Planetary Systems, Lecture Notes in Physics, v. 683, eds. R. Dvorak, F. Freistetter, and J. Kurths (Springer, Berlin, 2005).
- [12] A.I. Neishtadt, Sov. J. Plasma Phys. 12, 568 (1986).
- [13] Y. Elskens and D.F. Escande, Nonlinearity 4, 615 (1991).
- [14] A.I. Neishtadt, V.V. Sidorenko, and D.V. Treschev, Chaos 7, 2 (1997).
- [15] S.M. Soskin, O.M. Yevtushenko, R. Mannella, Phys. Rev. Lett. 95, 224101 (2005).
- [16] S.M. Soskin, O.M. Yevtushenko and R. Mannella, Commun. Nonlinear Sci. Numer. Simulat., in press; doi:10.1016/j.cnsns.2008.06.025.
- [17] V. Gelfreich, private communication.
- [18] I.I. Shevchenko, Phys. Scr. 57, 185 (1998).
- [19] A.C.J. Luo, K. Gu, R.P.S. Han, Nonlinear Dyn. 19, 37

- (1999).
- [20] S.M. Soskin, R. Mannella, M. Arrayás and A.N. Silchenko, Phys. Rev. E 63, 051111 (2001).
- [21] A.C.J. Luo, Appl. Mech. Rev. 57, 161 (2004).
- [22] V.V. Vecheslavov, Tech. Phys. 49, 521 (2004).
- [23] I.I. Shevchenko, Phys. Lett. A 372, 808 (2008).
- [24] S.M. Soskin, R. Mannella, O.M. Yevtushenko, *Phys. Rev. E* 77, 036221 (2008).
- [25] S.M. Soskin, R. Mannella, O.M. Yevtushenko, in *Chaos, Complexity and Transport: Theory and Applications*, Proceedings of the CCT-07, eds. C. Chandre, X. Leoncini, and G. Zaslavsky (World Scientific, Singapore, 2008), pp. 119-128.
- [26] V. Rom-Kedar, Physica D 43, 229 (1990).
- [27] Formally, $\operatorname{sgn}(E E_s)$ is not defined for $E = E_s$ but, if to shift E from E_s for an infinitesemal value, $\operatorname{sgn}(E E_s)$ acquires the value equal to either +1 or -1, dependently on the sign of the shift. Given that σ_{i+1} is proportional to $\operatorname{sgn}(E_s E_{i+1})$ while the latter is random-like (as it has been shown above), σ_{i+1} is not correlated with σ_i if $E_{i+1} = E_s \pm 0$.
- [28] For the SM relating to the ac-driven spatially periodic systems, the time during which the SM undergoes a regular-like evolution above the separatrix diverges in the adiabatic limit $\omega_f \to 0$ [16], and the width of the part of the SM layer above the separatrix diverges too. However, we do not consider this case here since it is irrelevant to the main subject of the present paper i.e. to to the involvement of the resonance dynamics into the separatrix chaotic motion.
- [29] The GSS curve corresponds to the step of the SM which follows the state with $E=E_s$, as described above.
- [30] Namely, that of these two intervals is relevant in which the derivative dE/dt in the nonlinear resonance equations (see Eq. (16) below) is positive or negative, for the case of the upper or lower GSS curve respectively.
- [31] I.e. E determined by Eq. (7) for any ψ except from the

- close vicinity of multiples of π . As shown in [24], Eq. (7) is irrelevant to the boundary of the chaotic layer in the range of $\tilde{\psi}$ close to multiples of π while the boundary in this range of $\tilde{\psi}$ still lies in the resonance range of energies, where $\omega(E) \approx \omega^{(\pm)}$.
- [32] As an example of the heuristic estimate, we use the formula from [4]: $\Delta E^{(-)}/h = 2\pi\omega_f/\cosh(\pi\omega_f/2)$.
- [33] The adiabatic estimate for $\Delta E^{(-)}(\omega_f)$ is equal approximately to 2π . The estimate following from the results of the mathematical work [9] for $\omega_f \sim 1$ is of the same order, so that it is conditionally represented in the inset in Fig. 2 by the same line as for the adiabatic estimate (dashed line).
- [34] S.M. Soskin, R. Mannella and P.V.E. McClintock, *Phys. Rep.* 373, 247 (2003).
- [35] M.I. Dykman, S.M. Soskin, M.A. Krivoglaz, *Physica A* 133, 53 (1985).
- [36] The only essential difference consists in that q_n at the saddle is described by Eq. (46) rather than by Eq. (18).
- [37] The disagrement between the theory and simulations for the magnitude of the 2nd peak is about three times larger than that for the 1st peak, so that the height of the 2nd peak is about 30% smaller than that by the asymp-

- to tic theory. This occurs because, for energies relevant to the 2nd peak, the deviation from the separatrix is much higher than that for the 1st peak. Due to the latter, the Fourier coefficient $q_2(E)$ for the relevant E is significantly smaller than that by the asymptotic formula (42). Besides, the velocity pulse contribution ΔE also significantly decreases while the separatrix split increases as ω_f becomes ~ 1 . The generalization of the theory for $\omega_f \sim 1$ will be presented elsewhere.
- [38] The paper [24] quantitatively calculates all contributions into the next-order correction, except the contribution stemming from the second-order approximation of the averaging method [39], i.e. from the next-order correction to the resonance Hamiltonian.
- [39] N.N. Bogolyubov, Yu. A. Mitropolsky, Asymptotic Methods in the Theory of Nonlinear Oscillators (Gordon and Breach, New York, 1961).
- [40] This should not be confused with the widening occurring with the separatrix chaotic layer in the *original* pendulum if an originally single-harmonic perturbation of a high frequency is completed by one more harmonic of a slightly shifted frequency: see [22] and references therein.