# Adaptive estimation of qubits by symmetry measurements

Christof J. Happ and Matthias Freyberger Institut für Quantenphysik, Universität Ulm, D-89069 Ulm, Germany

We analyze quantum state estimation for finite samples based on symmetry information. The used measurement concept compares an unknown qubit to a reference state. We describe explicitly an adaptive strategy, that enhances the estimation fidelity of these measurements.

PACS numbers: 03.67.-a, 03.65.Wj

# I. INTRODUCTION

The concept of a measurement lies at the heart of quantum mechanics. For a long time this has been a topic of fundamental discussion [1]. Quantum information science [2] has transformed it to a basic technical issue, at the core of many applications [3]. Of particular importance are quantum state measurements, since they can reveal complete information about a quantum system, or more precisely about its preparation process [4, 5]. In this sense such measurement schemes attach a certain operational meaning to a quantum state.

Full tomography [6] of an unknown state requires infinitely many identical copies of a quantum system. The no-cloning theorem [7], however, prevents to produce them from a single system. Hence we always encounter the typical situation of an estimation approach [8, 9]: It is only possible to collect a *limited* amount of information from a *finite* sample of identical systems. Using the corresponding finite set of measurement data, we then have to deliver an estimate for the underlying quantum state. The benchmark for the quality of such a procedure is the optimal average fidelity of a joint measurement [10, 11, 12] on all systems of the finite sample. On the other hand, the needed physical principles for such collective measurements are not simple to realize.

Hence this optimal approach has been approximated by various local measurement schemes [13, 14, 15, 16, 17, 18] combined with suitable classical communication. The physics of the related measurements on single systems has a rather simple operational meaning, while the obtained estimation fidelities can be close to the optimal ones.

The present contribution aims at the estimation of a pure qubit of which only a limited number N of identically prepared copies is available. Our aim is not to optimize a certain fidelity. We rather examine how a basic measurement concept can be used for estimation of quantum states. We investigate measurements that compare the unknown copies, one by one, to a known reference state, a "quantum ruler". For these comparisons we restrict ourselves to measurements that yield symmetry information only. Such measurements have been used in [19] for state comparison, and based on this work applied to programmable unambiguous state discrimination [20]. Moreover these symmetry measurements are a simple realization of a quantum "multimeter" [21], where the ruler state is "quantum software" that defines what measurement is performed.

#### **II. BASIC CONCEPTS**

## A. Symmetry measurements

To be more specific, our comparison is done by symmetry measurements. In contrast to a spin measurement such a comparison is close to classical concepts of measurement: We determine the agreement between the unknown system and a known ruler. Therefore, it will be interesting to see how successful this ansatz can be in the quantum domain.

In order to define this in more detail, we write the unknown qubit state

$$|\psi\rangle = \cos\frac{\theta}{2}|0\rangle + e^{i\phi}\sin\frac{\theta}{2}|1\rangle \tag{1}$$

in a computational basis  $\{|0\rangle, |1\rangle\}$ . It is assumed that N identically prepared copies of this qubit are available, i. e. they all stem from the same but unknown preparation process. Each copy is compared to a reference state

$$|r_{\nu}\rangle = \cos\frac{\vartheta_{\nu}}{2}|0\rangle + e^{i\varphi_{\nu}}\sin\frac{\vartheta_{\nu}}{2}|1\rangle, \qquad (2)$$

with  $\nu = 1, ..., N$ . Hence for each measurement step  $\nu$  the corresponding two-particle system is in the product state  $|\psi\rangle |r_{\nu}\rangle$ . Our measurement concept now consists in determining the symmetry of this state with respect to particle exchange. The results will be dichotomic: either we obtain a "symmetric (s)" or an "antisymmetric (a)" signature.

The probability of finding the product state in the antisymmetric subspace, spanned by the antisymmetric state  $|\Psi^{-}\rangle = \frac{1}{\sqrt{2}} (|01\rangle - |10\rangle)$ , reads

$$p_a(|\psi\rangle, |r_\nu\rangle) = \frac{1}{4} \left(1 - \cos\theta\cos\vartheta_\nu - \cos\left(\phi - \varphi_\nu\right)\sin\theta\sin\vartheta_\nu\right). \quad (3)$$

We denote the complementary probability, i. e. the probability of finding the product state in the symmetric subspace, by  $p_s(|\psi\rangle, |r_{\nu}\rangle) = 1 - p_a(|\psi\rangle, |r_{\nu}\rangle)$ .

Before discussing how to utilize this kind of measurement for quantum state estimation, we mention a simple realization by linear optics [22]. Let us assume, that the unknown and the reference qubit are prepared as superpositions of single photon polarizations. These photons impinge on a 50:50 beam splitter that is perfectly balanced concerning the two polarizations in each of its input ports. That is, the unknown photon enters one input port, the reference photon the other one. The probability of finding a single photon with arbitrary polarization in each output port is then equivalent to  $p_a$ , Eq. (3). We therefore can measure it with efficient detectors that simply distinguish the vacuum from any finite number of photons. This measurement scheme has already been experimentally utilized for measuring the overlap of quantum states [23].

#### B. Estimation method

We perform symmetry measurements on N copies of the qubit  $|\psi\rangle$  and the corresponding reference states. For each single reference  $|r_{\nu}\rangle$  we obtain a measurement result  $\alpha_{\nu}$ , which is either a, for the antisymmetric subspace, or s, for the symmetric subspace, respectively. According to Bayes' rule [24, 25] we can calculate the probability of this sequence  $\mathbb{S}_N = \{\alpha_{\nu}, |r_{\nu}\rangle; \nu \in [1, N]\}$  of results and references, and use it as a likelihood function [8, 26]

$$L_N = \prod_{\nu=1}^N p_{\alpha_\nu}(|\psi\rangle, |r_\nu\rangle) \tag{4}$$

for the unknown qubit  $|\psi\rangle$ . Note that  $L_N$  is given as a function of the parameters  $\theta$  and  $\phi$ , according to Eq. (1). Their values at the maximum of  $L_N$  determine the estimated state  $|\psi_N^{\text{est}}\rangle$  for one specific measurement sequence  $\mathbb{S}_N$  [27].

So far we still have no rule how to choose the reference states. The first reference  $|r_1\rangle$  is always arbitrary, since we have no information about the state  $|\psi\rangle$  before the first measurement. We therefore always choose  $|r_1\rangle = |0\rangle$ . But at a later measurement stage we already have the results of the preceding measurements. Then an adaptive strategy for choosing the new references using the already obtained data is possible and will be described in the next section. After fixing the next reference according to a chosen adaption strategy, we perform the next symmetry measurement. Then we repeat this cycle until all copies of the unknown state are used up.

To quantify how well the unknown state  $|\psi\rangle$  and its final estimate  $|\psi_N^{\text{est}}\rangle$  coincide, we apply the corresponding fidelity  $F_N = |\langle \psi_N^{\text{est}} |\psi\rangle|^2$ . This value of course depends on  $|\psi\rangle$  as well as on the probabilistic outcomes  $\{\alpha_\nu\}$  in the measurement sequence  $\mathbb{S}_N$ . To arrive at a measure for the quality of the used adaptive measurement strategy we have to average over all unknown states  $|\psi\rangle$  on the Bloch sphere, and all measurement outcomes. This leads

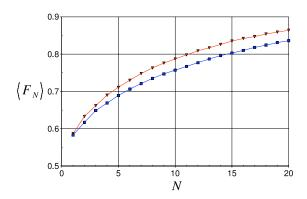


Figure 1: Fidelities from symmetry measurements. The achieved mean estimation fidelity  $\langle F_N \rangle$ , Eq. (5), is plotted over the number N of performed measurements, i.e. the number of copies of the unknown qubit. Using an adaptive method (symbols  $\checkmark$ ) gives fidelities which are up to 5% above those obtained with random references (symbols  $\blacksquare$ ). Note that these numerically simulated data points have a small error due to the finite amount of Monte Carlo runs. However, this error is smaller than the size of the symbols, as can be seen for the N = 1 data points, which should in principle coincide

to the mean expected estimation fidelity

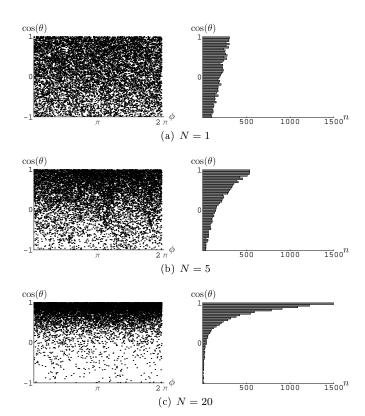
$$\langle F_N \rangle = \int \left\langle \left| \left\langle \psi_N^{\text{est}} \middle| \psi \right\rangle \right|^2 \right\rangle_{\mathbb{S}_N} \mathrm{d}\Omega_\psi, \tag{5}$$

where the integration  $\int d\Omega_{\psi} = \frac{1}{4\pi} \int_{0}^{2\pi} d\phi \int_{0}^{\pi} d\theta \sin \theta$  denotes a Bloch sphere average and  $\langle \dots \rangle_{\mathbb{S}_N}$  is the average over all measurement sequences possible within the chosen adaption strategy.

## **III. ADAPTION STRATEGY**

The simplest way to construct an estimation scheme, which achieves equal average fidelities for all possible unknown states, is to use equally distributed random reference states. Of course this is not an adaption, but a lower bound to which adaptive schemes can be compared in order to assess their quality. To calculate the corresponding fidelity, Eq. (5), we use Monte Carlo techniques. That means the result of a measurement is simulated by a random number generator, in such a way that the results follow the distribution Eq. (3). From these randomized results we calculate  $F_N$ , and by averaging over 10<sup>4</sup> runs we arrive at a reliable value for  $\langle F_N \rangle$ , Eq. (5). The results obtained with random references are depicted in Fig. 1.

As one can see, the average fidelity  $\langle F_N \rangle$  grows with the length N of the measurement sequence. Hence in principle an estimation based on a symmetry comparison with reference states works. However, the average fidelities are quite low. Therefore, we ask whether this quantum estimation method allows for adaption, which



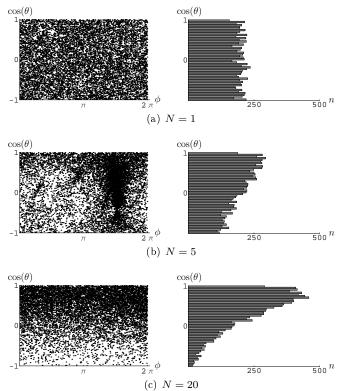


Figure 2: Estimated states on the Bloch sphere. On the left hand side we depict the Bloch sphere distribution of estimated states for  $10^4$  different runs and three sizes N of the finite ensemble. Each point  $(\theta_N^{\text{est}}, \phi_N^{\text{est}})$  corresponds to one simulated measurement run, where the prepared, unknown state has been chosen randomly. In order to see the convergence, the coordinate frame has been rotated after the estimation such that the unknown state would lie on the north pole, i. e.  $\cos \theta = 1$ . On the right hand side the same data sets are shown as histograms for  $\cos \theta$ . The convergence of the estimated states towards the correct state can be clearly seen.

means choosing appropriate references  $|r_{\nu}\rangle$  from one measurement step to the next.

Our goal is to maximize the fidelity of the finally estimated state. We can directly use this as a quality measure for finding adapted reference states. An optimal way to do this would be to calculate the fidelity of the last estimated state and maximize it with respect to the reference state we want to adapt. In order to keep the computational effort reasonable, we restrict ourselves to the maximization of the fidelity  $F_{\nu+1}$  after the next measurement.

To explain this in detail, let us assume that we have already performed  $\nu$  measurements. Then we can calculate an *expected* fidelity for the next measurement step  $\nu + 1$ *before* we perform it. Here "expected" means to average over the possible measurement outcomes. Such a quantity is a function of the next reference state  $|r_{\nu+1}\rangle$ . To get the best possible fidelity after the next measurement we have to choose a reference that maximizes it.

To quantify this expected fidelity, we have to determine

Figure 3: Reference states on the Bloch sphere. Here we show distributions of reference states, Eq. (2), over the Bloch sphere and corresponding histograms, again rotated as described in the caption of Fig. 2. Due to this rotation the first reference states  $|r_1\rangle = |0\rangle$  (in the calculational basis) are randomly distributed (a) with respect to the unknown state. It can be seen, that for higher numbers of measurements the references tend to be close to the prepared state, but they do not become completely parallel. Also, in comparison to Fig. 2 the convergence is weaker. The azimuthal asymmetry in (b) is due to the small number of possible adaptions for the reference state  $|r_5\rangle$ . After four steps we can obtain one of 2<sup>4</sup> possible sets of measurement data. Therefore, there are only 16 possibilities for the orientation of the reference  $|r_5\rangle$  relative to  $|r_1\rangle$ . As can be seen, this breaks the equipartition over the  $\varphi_5$  coordinate.

the states  $|\psi_{\nu+1,a}^{\text{est}}\rangle$  and  $|\psi_{\nu+1,s}^{\text{est}}\rangle$  that we would estimate if we got the outcomes *a* or *s*, respectively. Note that these states themselves depend on  $|r_{\nu+1}\rangle$ . Then we average over the corresponding fidelities  $|\langle\psi_{\nu+1,a}^{\text{est}}|\psi\rangle|^2$  and  $|\langle\psi_{\nu+1,s}^{\text{est}}|\psi\rangle|^2$ . Moreover, since we do not know  $|\psi\rangle$ , we have to average over it too, and hence arrive at the condition

$$\int \mathrm{d}\Omega_{\psi} \Big\{ p_a \left( |r_{\nu+1}\rangle, |\psi\rangle \right) \cdot \left| \left\langle \psi_{\nu+1,a}^{\mathrm{est}} |\psi\rangle \right|^2 + p_s \left( |r_{\nu+1}\rangle, |\psi\rangle \right) \cdot \left| \left\langle \psi_{\nu+1,s}^{\mathrm{est}} |\psi\rangle \right|^2 \Big\} \longrightarrow \mathrm{max.} \quad (6)$$

for the next reference state  $|r_{\nu+1}\rangle$ .

Note that we have neglected the information on the distribution of  $|\psi\rangle$ , we had already obtained in the preceding steps, namely the likelihood  $L_{\nu}$ , Eq. (4). In other words, the  $\nu$  measurement outcomes and their corresponding reference states, i. e. the sequence  $\mathbb{S}_{\nu}$ , enter implicitly via the adaption of the reference states but not explicitly in a weight factor for  $d\Omega_{\psi}$ . We gain the advantage that all expressions to be integrated are known functions of the involved quantum states. Hence we can easily perform the integration and arrive at an analytical expression depending on  $|r_{\nu+1}\rangle$ . Nevertheless, here might be room for further improvements of a quantum adaption. To assess this adaption strategy, we again simulate the corresponding estimation scheme, and compare it to the random reference strategy. As one can see from Fig. 1, application of the adaptive scheme gives significantly better fidelities than a random selection of reference states.

To further elucidate the convergence of the adaptive scheme, the evolution of estimated states on the Bloch sphere is depicted in Fig. 2. As expected for an adaption, the estimated states accumulate near the unknown state. The simulation shows, that in doing so, they follow, within the numerical errors, an exponential distribution.

Another interesting question is the distribution of reference states. If they would prefer a certain alignment relative to the unknown state, e.g. parallel to them, an experimentalist would not have to use the quite involved adaption procedure described above, but could simply aim for this alignment. As can be seen from Fig. 3, this is not the case. The reference states have a clear tendency to be on the same hemisphere as the unknown states, but they show a rather broad distribution and do not become completely parallel.

# IV. CONCLUSIONS

Symmetry measurements have been discussed in the context of quantum state estimation. This measurement

concept, based on a comparison, was inspired by those used in classical physics. It was shown that such a basic measurement scheme leads to a converging estimation of pure qubits. Furthermore, a corresponding adaptive scheme has been formulated and numerically simulated.

However, the achievable fidelities do not reach the fidelity maximum  $\langle F_N^{\rm opt} \rangle = \frac{N+1}{N+2}$  for collective spin measurements [10, 11]. This is due to the restriction on simple symmetry considerations. In principle it would be possible to achieve higher fidelities by further discriminating between basis states of the symmetric subspace. However, by using such an extension of our scheme, we would sacrifice the concept of symmetry considerations. On the other hand it would not surpass the adaptive schemes reported in [14] for standard projection measurements, that already are quite close to  $\langle F_N^{\rm opt} \rangle$ . Therefore, the presented measurement concept is not challenging the mentioned quantum estimation methods in any practical application. Our aim rather was to demonstrate explicitly the simple principle of a symmetry comparison in quantum estimation problems.

# Acknowledgments

We thank Igor Jex and Ferdinand Gleisberg for various discussions. This work was supported by the Marie Curie Research Training Network EMALI and by a grant from the state of Baden-Württemberg (LGFG).

- [1] J. Wheeler and W. Zurek, *Quantum Theory and Measurement* (Princeton University Press, Princeton 1983).
- M. Nielsen and I. Chuang, Quantum Computation and Quantum Information (Cambridge University Press, Cambridge 2000); S. Stenholm and K. Suominen, Quantum Approach to Informatics (Wiley, Hoboken 2005);
  V. Vedral, Introduction to Quantum Information Science (Oxford University Press, Oxford 2006).
- [3] A famous example for this utilization of the measurement process is quantum teleportation, see C. H. Bennett, G. Brassard, C. Crépeau, R. Jozsa, A. Peres, and W. K. Wootters, Phys. Rev. Lett. 70, 1895 (1993).
- [4] U. Fano, Rev. Mod. Phys. 29, 74 (1957).
- [5] A. Peres, Am. J. Phys. **52**, 644 (1984).
- [6] See the Special Issue on Quantum State Preparation and Measurement, edited by W. P. Schleich and M. G. Raymer, J. Mod. Opt. 44, number 11 and 12, (1997).
- [7] D. Dieks, Phys. Lett. A 92, 271 (1982); W. Wootters and W. Zurek, Nature 299, 802 (1982).

- [8] Quantum State Estimation, edited by M. G. A. Paris and J. Řeháček (Springer, Berlin 2004).
- [9] A. van den Bos: Parameter Estimation for Scientists and Engineers (Wiley, Hoboken 2007).
- [10] S. Massar and S. Popescu, Phys. Rev. Lett. 74, 1259 (1995).
- [11] R. Derka, V. Bužek, and A. K. Ekert, Phys. Rev. Lett. 80, 1571 (1998).
- [12] D. Bruß and C. Macchiavello, Phys. Lett. A 253, 249 (1999).
- [13] K. R. W. Jones, Phys. Rev. A 50, 3682 (1994).
- [14] D. G. Fischer, S. H. Kienle, and M. Freyberger, Phys. Rev. A 61, 032306 (2000).
- [15] R. D. Gill and S. Massar, Phys. Rev. A 61, 042312 (2000).
- [16] T. Hannemann, D. Reiss, C. Balzer, W. Neuhauser, P. E. Toschek, and C. Wunderlich, Phys. Rev. A 65, 050303(R) (2002).
- [17] E. Bagan, M. Baig, and R. Muñoz-Tapia, Phys. Rev.

Lett. 89, 277904 (2002); E. Bagan, A. Monras, and R. Muñoz-Tapia, Phys. Rev. A 71, 062318 (2005).

- [18] F. Embacher and H. Narnhofer, Ann. Phys. (N.Y.) 311, 220 (2004).
- [19] S. Barnett, A. Chefles, and I. Jex, Phys. Lett. A 307, 189 (2003).
- [20] J. A. Bergou and M. Hillery, Phys. Rev. Lett. 94, 160501 (2005).
- [21] J. Fiurášek, M. Dušek, and R. Filip, Phys. Rev. Lett. 89, 190401 (2002).
- [22] Such realizations have been discussed also in S. L. Braunstein and A. Mann, Phys. Rev. A 51, R1727 (1995) and N. Lütkenhaus, J. Calsamiglia, and K. A. Suominen,

Phys. Rev. A 59, 3295 (1999).

- [23] M. Hendrych, M. Dušek, R. Filip, and J. Fiurášek, Phys. Lett. A **310**, 95 (2003).
- [24] H. Harney, Bayesian Inference, (Springer, Berlin 2003).
- [25] R. Schack, T. A. Brun, and C. M. Caves, Phys. Rev. A 64, 014305 (2001).
- [26] Z. Hradil, Phys. Rev. A 55, R1561 (1997).
- [27] Note that this is a restricted optimization. The reason for allowing only pure states, instead of mixed states, is that we want to use the a priori knowledge that the unknown state is pure.