## Magnetism Localization in Spin-Polarized One-Dimensional Anderson–Hubbard Model

M. Okumura,<sup>1,2,\*</sup> S. Yamada,<sup>1,2,†</sup> N. Taniguchi,<sup>3,‡</sup> and M. Machida<sup>1,2,§</sup>

<sup>1</sup>CCSE, Japan Atomic Energy Agency, 6–9–3 Higashi-Ueno, Taito-ku, Tokyo 110–0015, Japan

<sup>2</sup>CREST (JST), 4–1–8 Honcho, Kawaguchi, Saitama 332–0012, Japan

<sup>3</sup>Institute of Physics, University of Tsukuba, Tennodai, Tsukuba 305–8571, Japan

(Dated: September 9, 2021)

In order to study an interplay of disorder, correlation, and spin imbalance on antiferromagnetism, we systematically explore the ground state of one-dimensional spin-imbalanced Anderson–Hubbard model by using the density-matrix renormalization group method. We find that disorders localize the antiferromagnetic spin density wave induced by imbalanced fermions and the increase of the disorder magnitude shrinks the areas of the localized antiferromagnetized regions. Moreover, the antiferromagnetism finally disappears above a large disorder. These behaviors are observable in atomic Fermi gases loaded on optical lattices and disordered strongly-correlated chains under magnetic field.

PACS numbers: 71.10.Fd, 71.10.Pm, 71.23.-k, 03.75.Ss

An atomic Fermi gas loaded on an optical lattice (FGOL) has been one of the most active target in the atomic gas field [1] since the successful observation of the superfluid-insulator transition in the Bose counterpart [2]. In FGOL, its interaction tunability associated with the Feshbach resonance and lattice formation flexibility due to optical operations offer a great opportunity to systematically study the Hubbard model [3] and its extended versions [4, 5]. Thus, FGOL is expected to be a promising experimental reality to resolve a wide range of controversial issues in condensed matter physics [6].

The pairing mechanism in High- $T_c$  superconductors has been one of the mostly debated issues for the latest two decades. The superconductivity emerges by doping holes via chemical substitutions on the Mott-insulator mother phase [7]. This drastically complicates theoretical studies because the pairing occurs on the stronglycorrelated stage influenced by disorders. This fact stimulates systematic studies for the Anderson–Hubbard (AH) model [8, 9, 10, 11]. FGOL is an good experimental testbed to solve the complicated problem [4, 5].

In addition to such a practical motivation from the condensed matter side, FGOL inspires its own unique interests which lead to new frontiers. Its typical example is an arbitrary spin imbalance, which has been the most intensive target for a recent few years in atomic Fermi gases [12]. Therefore, in this paper, we investigate the spin imbalance effects on the AH model. This will be one of the most fruitful target as well as the balanced case for the future FGOL experiments. Moreover, we point out that its weak imbalance case has a real counterpart, which corresponds to disordered strongly-correlated materials under magnetic field [13]. Thus, we examine the model from the weak imbalance side.

The spin imbalance is believed to bring about a spatially inhomogeneous pairing like Fulde–Ferrel–Larkin– Ovchinikov state [14] in attractive Hubbard model [15].

This is a widely spread idea, while the imbalance effects have been very little investigated in the repulsive case. We therefore concentrate on antiferromagnetic phases characteristic to the repulsive Hubbard model and study how not only the imbalance but also the disorder magnitude affect the phases. In this paper, we focus on one-dimensional (1D) repulsive polarized AH model at the half-filling by using the density matrix renormalization group (DMRG) method [16, 17]. The highlight in this paper is that disorders localize antiferromagnetic phases accompanied by a phase separation from the nonmagnetized one and finally eliminate the antiferromagnetism in a strong disorder range. These results are directly observable in FGOL's by using the atomic-density profile probe which is presently the most standard technique (for the experimental setup, see Ref. [5]).

The Hamiltonian of the 1D AH model is given by

$$H_{\rm AH} = -t \sum_{\langle i,j \rangle,\sigma} c^{\dagger}_{\sigma i} c_{\sigma j} + \sum_{i,\sigma} \epsilon_i n_{\sigma i} + \sum_i U n_{\uparrow i} n_{\downarrow i} \,, \quad (1)$$

where  $\langle i, j \rangle$  refers to the nearest neighbors i and  $j = i \pm 1$ , t is the hopping parameter between the nearest neighbor lattice sites, U is the on-site repulsion,  $c_{\sigma i}$   $(c_{\sigma i}^{\dagger})$  is the annihilation- (creation-) operator and  $n_{\sigma i} (\equiv c_{\sigma i}^{\dagger} c_{\sigma i})$  is the site density operator with spin index  $\sigma = \uparrow, \downarrow$ , and the random on-site potential  $\epsilon_i$  is chosen by a box probability distribution  $\mathcal{P}(\epsilon_i) = \theta(W/2 - |\epsilon_i|)/W$ , where  $\theta(x)$  is the step function and the parameter W the disorder strength magnitude. In DMRG calculations, the number of states kept (m) is 500–700 and these numbers  $(m \ge 500)$  are enough for the most cases. In the calculations, we apply the open boundary condition except for the comparison with the periodical condition and measure the site matter and spin density of fermions as  $n_{\uparrow i} \pm n_{\downarrow i}$ .

Let us show DMRG calculation results on the spin imbalanced AH model (1). Figure 1 displays a randomness amplitude (W/t) dependence of the on-site matter and spin density profile for the number of the total sites L = 100, the number of the spin-up and spin-down fermions  $(N_{\uparrow}, N_{\downarrow}) = (51, 49)$  (half-filling), and U/t = 10. In this case, two up-spin fermions do not have their (down-spin) partners. The matter density profile is almost flat for  $W \leq U$  as seen in Figs. 1(a)–1(c), while it is drastically disturbed for  $W \ge U$ . This is completely the same as that of the well-known balanced case. However, the spin density profile is significantly different. Firstly, in the clean case as shown in Fig. 1(a)(W/t = 0), one finds an antiferromagnetic spin density wave (ASDW) whose periodicity is found to be inversely proportional to  $N_{\uparrow} - N_{\downarrow}$  [e.g., see Figs. 3(h) and 3(i), in which  $N_{\uparrow} - N_{\downarrow} = 2$  and 4, respectively]. Here, it is noted that any ASDW phases are never observed in the perfectly balanced cases irrespective of the presence of randomness [18]. This clearly indicates that the imbalance is responsible for the ASDW phase. Secondly, as one increases the disorder strength, a part of the ASDW (amplitude) "locally" vanishes and the depressed regions expand as seen in Figs. 1(b) and 1(c). This tendency becomes remarkable when W exceeds over U as seen in Figs. 1(d) and 1(e), in which two ASDW phases are localized and isolated each other. This isolation can be explained by the complete localization of two excess upspin fermions for W > U since the ASDW can be created only at the localized spots of the excess up-spin particles. In fact, the change in the up and down spin profiles in Fig. 1(c)-1(e) supports the idea. The further increase of W diminishes the antiferromagnetic structure as seen in Fig. 1(f), in which the localized structure is characterized by positive peaks instead of the staggered (plus-minus) moment alternation. This is because the strong randomness fully dominates over the other effects. However, we note here that it is difficult in this large disorder range to judge whether the result [Fig. 1(f)] is the true groundstate or not. The reason is that in this strong W range tiny changes of W (e.g.,  $W + \delta W$ ) give entirely different spin-density distributions in non-continuous manner, which is not observed when 0 < W/t < 14. Generally, it is well-known in strongly glassy situations that a tiny change in calculation parameters results in a drastic different consequence. Thus, we expect that there are a lot of local minima in this strong disorder range. Fig. 1(f) is a localization profile selected among those minima.

In order to characterize the spin density profile in a wide range of U and W, we define the following function,

$$S(U,W) = \left\langle \sum_{i=1}^{L} \frac{|n_{\uparrow i}(\epsilon, U, W) - n_{\downarrow i}(\epsilon, U, W)|}{L} \right\rangle_{\epsilon}, \quad (2)$$

where  $n_{\sigma i}(\epsilon, U, W)$  is the local site density under a random potential symbolically specified by  $\epsilon$  at a certain set of U and W, and  $\langle \cdot \rangle_{\epsilon}$  means an algebraic average for various random realizations. From the expression, it is found that S(U, W) gives an indicator how large the spin

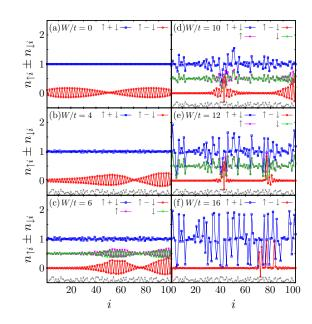


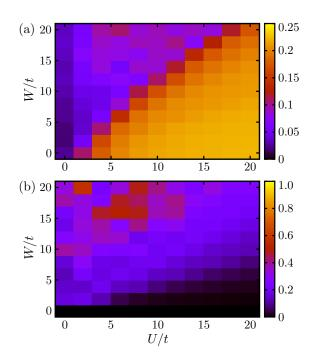
FIG. 1: The randomness magnitude W dependence of the matter and spin density profiles  $(n_{\uparrow i} \pm n_{\downarrow i}$  respectively) at the half-filling for U/t = 10 with  $(N_{\uparrow}, N_{\downarrow}) = (51, 49)$ . A profile of the selected random potential is depicted on the bottom of each figure in an arbitrary unit (grey dashed line). In figures (c)–(e), up and down spin density profiles are shown. For all calculations, m is 500.

moment develops on each site. If the staggered moment widely grows, then S(U, W) gives a relatively large value. Thus, a map of S(U, W) in a wide range of U and W is expected to clarify an interplay of U and W on the ASDW phase localization. Figure 2(a) shows a contour plot of S(U, W), which is averaged over ten realizations of random potentials for L = 100 and  $(N_{\uparrow}, N_{\downarrow}) = (51, 49)$ . In this figure, when one increases W along a fixed U/t line (e.g., U/t = 10 line) from W/t = 0 to 20, it is found that the averaged moment of ASDW very slowly decreases inside the region W < U. This is consistent with the spin density profile as seen in Figs. 1(a)-1(c) in which the areas of ASDW phases slowly diminish with increasing W. When W exceeds over U, the variation of S(U, W)suddenly changes to a fast suppression. This reflects the change in the localization of the excess up-spin particles as seen in Figs. 1(c) and 1(d).

In order to qualify the present randomness averaging on Fig. 2(a), we introduce the following function

$$D(U,W) = \sqrt{\left\langle \left\{ \left[S_{\epsilon}(U,W)/S(U,W)\right] - 1\right\}^{2} \right\rangle_{\epsilon}}.$$
 (3)

This corresponds to a standard deviation on the randomness average. Fig. 2(b) is a contour map of D(U, W) in the same range as Fig. 2(a). One finds that in a small W/trange D(U, W) shows a very small value (almost zero) and D(U, W) reaches about 0.2 around  $W = U + 3t \sim 4t$ line when increasing W/t at a constant U/t. Thus, the



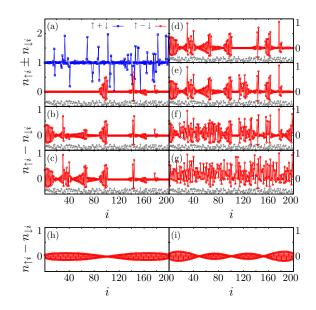


FIG. 2: Contour plots of the value of (a) S(U, W) [Eq. (2)] and (b) D(U, W) [Eq. (3)] with L = 100 and  $(N_{\uparrow}, N_{\downarrow}) = (101, 99)$  at the half-filling in a range of U ( $0 \le U \le 20$ ) and W ( $0 \le W \le 20$ ). The step value for both U/t and W/t is 2. For all calculations, m is 500.

averaged values in Fig. 2(a) are sufficiently qualified except for above W = U + 3t line. This result means that the qualitative change as observed around W = U in Fig. 2(a) is not a side effect associated with the averaging but an essential feature in this system.

Next, we investigate the polarization strength dependence of the spin density profile. Figures 3(a)-3(g) display the correspondent results made at the half-filling in L = 200, U/t = 18 and W/t = 20. In the range of these parameters, clear localization of the ASDW phases can be observed with the phase separation from the nonmagnetized phases in a slight polarized case [e.g., see Fig. 1(d)]. Firstly, Fig. 3(a) displays the charge and spin density distributions in  $(N_{\uparrow}, N_{\downarrow}) = (101, 99)$ . One finds two magnetized regions, in ASDW phases are localized with the localization of two extra fermions. The slight increase of the polarization  $[(N_{\uparrow}, N_{\downarrow}) = (102, 98)]$ increases the number of the magnetized regions as seen in Fig. 3(b). Here, we note that the magnetized regions formed in the less polarized case as Fig. 3(a) are kept. This is in contrast to the clean systems (W/t = 0) as shown in Figs. 3(h) and 3(i) whose polarizations are the same as Figs. 3(a) and 3(b), respectively. This is a typical feature characteristic to disordered systems, in which memory effects can be frequently observed. The further increase of the polarization extends the magnetized regions as shown in Figs. 3(c)-3(g). In Fig. 3(g), the magnetized (ASDW) regions cover all sites, which are almost

FIG. 3: The polarization dependence of the spin density profiles [(a)–(g)] with U/t = W/t = 20 and that without random potential [(h) and (i)] at U/t = 20. The last two figures (h) and (i) without the randomness are displayed for a comparison with disordered cases (a) and (b) respectively. The number of up and down spin particles  $(N_{\uparrow}, N_{\downarrow})$  are (a) (101,99), (b) (102,98), (c) (103,97), (d) (104,96), (e) (105,95), (f) (110,90), (g) (120,80), (h) (101,99), and (i) (102,98), respectively. The random potential shape are displayed on the bottom of the figures (a)–(g) (gray dashed lines). For all calculations, *m* is 600.

positively polarized although the alternation profile still remains.

We investigate a system size dependence of this magnetism localization to confirm that it is not a small size effect. In Figures 4(a)-4(c), we show the charge and spin density distributions at U/t = W/t = 20 in L = 100, 200, and 300 with  $(N_{\uparrow}, N_{\downarrow}) = (51, 49)$ , (102, 98), and (153, 147), respectively. We clearly find that these all cases exhibit the same qualitative behavior, i.e., the magnetized regions are localized with the separation from the non-magnetized regions. From these figures, we find that the observed magnetism localization is an intrinsic effect.

Finally, we re-examine the model (1) under the periodic boundary condition to check the effect of the boundary condition. Figures 5(a)-5(f) show the W dependent charge and spin density profiles in the periodic condition. In Fig. 5(a) (W/t = 0), we find complete flat distributions in both the charge and spin densities. They are characteristic to the periodic boundary condition in which the excess fermions fully distribute homogeneously. This is in contrast to the open boundary condition [compare it with Fig. 1(a)]. When the randomness is added into the system, the ASDW phases are induced as seen in Figs. 5(b) and 5(c). Thus, one finds that the ASDW phase requires two conditions, i.e., the imbalance and the translational symmetry breaking. When the randomness

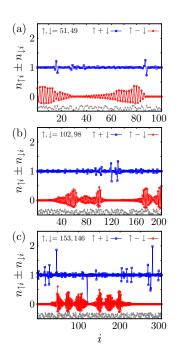


FIG. 4: The size dependence of the matter and spin density profiles. The same polarization ratio is kept. (a) L = 100 case with  $(N_{\uparrow}, N_{\downarrow}) = (51, 49)$ , (b) L = 200 case with  $(N_{\uparrow}, N_{\downarrow}) =$ (102, 98), and (c) L = 300 case with  $(N_{\uparrow}, N_{\downarrow}) = (153, 147)$ , respectively. U/t = W/t = 20 in all cases. The random potential profiles are shown on the bottom of each figure (grey dashed lines). For all calculations, m is 600.

strength increases, one finds that the amplitude of the ASDW increases [see Figs. 5(b) and 5(c)]. This implies that the localization of extra two fermions proceeds with increasing W/t. At W/t = 12 and 14 [see Figs. 5(d) and 5(e) for W > U], we find the phase separation from the non-magnetized phases, which is the same as the open boundary case. Further increase of W/t brings about more tight localization [Fig. 5(e)] and disappearance of the staggered moment profile [Fig. 5(f)]. This is also the same as the open boundary case.

In conclusion, we systematically studied the polarized AH model at the half-filling and found that the disorder localizes the ASDW phases induced by the excess fermions. As the randomness strength increases, the areas of the localized ASDW phases shrink with the expansion of the non-magnetized areas, and the antiferromagnetism finally vanishes. These novel disorder effects on polarized strongly-correlated systems are observable in not only 1D FGOL's [5] but also strongly-correlated disordered chains under the magnetic field.

The authors wish to thank H. Aoki, T. Deguchi, K. Iida, T. Koyama, H. Matusmoto, Y. Ohashi, T. Oka, S. Tsuchiya, and Y. Yanase for illuminating discussion. The work was partially supported by Grant-in-Aid for Scientific Research (Grant No. 18500033) and one on Priority Area "Physics of new quantum phases in superclean materials" (Grant No. 18043022) from MEXT, Japan.

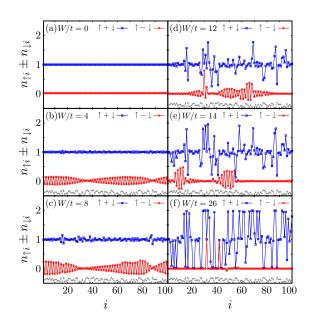


FIG. 5: The randomness W dependent matter and spin density profiles  $(n_{\uparrow i} \pm n_{\downarrow i} \text{ respectively})$  with  $L = 100, (N_{\uparrow}, N_{\downarrow}) =$ (51, 49), and U/t = 10, under a random potential depicted on the bottom of each figure in arbitrary unit (grey dashed line). The periodic boundary condition is employed. For all calculations, m is 700.

- \* Electronic address: okumura.masahiko@jaea.go.jp
- <sup>†</sup> Electronic address: yamada.susumu@jaea.go.jp
- <sup>‡</sup> Electronic address: taniguch@sakura.cc.tsukuba.ac.jp
- <sup>§</sup> Electronic address: machida.masahiko@jaea.go.jp
- For the latest advancement, see, e.g., U. Schneider *et al.*, arXiv:0809.1464.
- [2] M. Greiner et al., Nature 415, 39 (2002).
- [3] M. Machida, M. Okumura, and S. Yamada, Phys. Rev. A 77, 033619 (2008).
- [4] X. Gao et al., Phys. Rev. B 73, 161103 (2006); X. Gao, ibid 78, 085108 (2008).
- [5] M. Okumura *et al.*, Phys. Rev. Lett. **101**, 016407 (2008).
- [6] For a review, see, e.g., M. Lewenstein *et al.*, Adv. Phys. 56, 243 (2007), and references therein.
- [7] See for a review, P.A. Lee, N. Nagaosa, and X.-G. Wen, Rev. Mod. Phys. 78, 17 (2006), and references therein.
- [8] P.W. Anderson, Phys. Rev. 109, 1492 (1958).
- [9] J. Hubbard, Proc. R. Soc. London, Ser. A 240, 539 (1957); *ibid* 243, 336 (1958).
- [10] M. Ma, Phys. Rev. B 26, 5097 (1982); A.W. Sandvik, D.J. Scalapino, and P. Henelius, *ibid* 50, 10474 (1994); R.V. Pai, A. Punnoose, and R.A. Römer, cond-mat/9704027; Y. Otsuka, Y. Morita, and Y. Hatsugai, Phys. Rev. B 58, 15314 (1998).
- [11] Another context is the persistent current in mesoscopic rings, which is not cited in this paper. For its recent progress, see, e.g., E. Gambetti, Phys. Rev. B 72, 165338 (2005), and references therein.
- M.W. Zwierlein *et al.*, Science **311**, 492 (2006); G.B. Partridge *et al.*, *ibid* **311**, 503 (2006); M.W. Zwierlein *et al.*, Nature **442**, 54 (2006); Y. Shin *et al.*, Phys. Rev. Lett.

**97**, 030401 (2006); G.B. Partridge *et al.*, *ibid* **97**, 190407 (2006); C.H. Schunck *et al.*, Science **316**, 867 (2007).

- [13] M. Machida et al., arXiv:0805.4261.
- [14] P. Fulde and R.A. Ferrell, Phys. Rev. 135, A550 (1964);
  A.I. Larkin and Y.N. Ovchinnikov, Zh. Eksp. Teor. Fiz.
  47, 1136 (1964) [Sov. Phys. JETP, 20, 762 (1965)].
- [15] A.E. Feiguin and F. Heidrich-Meisner, Phys. Rev. B 76, 220508(R) (2007); M. Tezuka, and M. Ueda, Phys. Rev. Lett. 100, 110403 (2008); G.G. Batrouni et al., ibid 100, 116405 (2008); M. Rizzi et al., Phys. Rev. B 77, 245105 (2008); X. Gao and R. Asgari, Phys. Rev. A 77, 033604 (2008); M. Machida et al., ibid 77, 053614 (2008); A. Lüscher, R.M. Noack, and A.M. Läuchli,

*ibid* **78**, 013637 (2008); M. Casula, D.M. Ceperley, and E.J. Mueller, arXiv:0806.1747; A.E. Feiguin and F. Heidrich-Meisner, arXiv:0809.1539; A.E. Feiguin and D.A. Huse, arXiv:0809.3024.

- [16] S.R. White, Phys. Rev. Lett. 69, 2863 (1992); Phys. Rev. B 48, 10345 (1993).
- [17] For recent reviews, see e.g., U. Schollwöck, Rev. Mod. Phys. 77, 259 (2005); K.A. Hallberg, Adv. Phys. 55, 477 (2006), and references therein.
- [18] In this system,  $N_{\uparrow}$  and  $N_{\downarrow}$  are noted to be conserved respectively. They are also essentially conserved in FGOL.